#### **Electronic Edition**

This file is part of the electronic edition of *The Unicode Standard*, *Version 5.0*, provided for online access, content searching, and accessibility. It may not be printed. Bookmarks linking to specific chapters or sections of the whole Unicode Standard are available at

http://www.unicode.org/versions/Unicode5.0.0/bookmarks.html

#### **Purchasing the Book**

For convenient access to the full text of the standard as a useful reference book, we recommend purchasing the printed version. The book is available from the Unicode Consortium, the publisher, and booksellers. Purchase of the standard in book format contributes to the ongoing work of the Unicode Consortium. Details about the book publication and ordering information may be found at

http://www.unicode.org/book/aboutbook.html

#### Joining Unicode

You or your organization may benefit by joining the Unicode Consortium: for more information, see Joining the Unicode Consortium at

http://www.unicode.org/consortium/join.html

This PDF file is an excerpt from *The Unicode Standard*, *Version 5.0*, issued by the Unicode Consortiumand published by Addison-Wesley. The material has been modified slightly for this electronic editon, however, the PDF files have not been modified to reflect the corrections found on the Updates and Errata page (http://www.unicode.org/errata/). For information on more recent versions of the standard, see http://www.unicode.org/versions/enumeratedversions.html.

Many of the designations used by manufacturers and sellers to distinguish their products are claimed as trademarks. Where those designations appear in this book, and the publisher was aware of a trademark claim, the designations have been printed with initial capital letters or in all capitals.

The Unicode<sup>®</sup> Consortium is a registered trademark, and Unicode<sup>™</sup> is a trademark of Unicode, Inc. The Unicode logo is a trademark of Unicode, Inc., and may be registered in some jurisdictions.

The authors and publisher have taken care in the preparation of this book, but make no expressed or implied warranty of any kind and assume no responsibility for errors or omissions. No liability is assumed for incidental or consequential damages in connection with or arising out of the use of the information or programs contained herein.

The *Unicode Character Database* and other files are provided as-is by Unicode<sup>®</sup>, Inc. No claims are made as to fitness for any particular purpose. No warranties of any kind are expressed or implied. The recipient agrees to determine applicability of information provided. *Dai Kan-Wa Jiten*, used as the source of reference Kanji codes, was written by Tetsuji Morohashi and published by Taishukan Shoten.

Cover and CD-ROM label design: Steve Mehallo, www.mehallo.com

The publisher offers excellent discounts on this book when ordered in quantity for bulk purchases or special sales, which may include electronic versions and/or custom covers and content particular to your business, training goals, marketing focus, and branding interests. For more information, please contact U.S. Corporate and Government Sales, (800) 382-3419, corpsales@pearsontechgroup.com. For sales outside the United States please contact International Sales, international@pearsoned.com

Visit us on the Web: www.awprofessional.com

Library of Congress Cataloging-in-Publication Data

The Unicode Standard / the Unicode Consortium ; edited by Julie D. Allen ... [et al.]. — Version 5.0. p. cm. Includes bibliographical references and index.

ISBN 0-321-48091-0 (hardcover : alk. paper) 1. Unicode (Computer character set) I. Allen, Julie D. II. Unicode Consortium. QA268.U545 2007 005.7'22—dc22

2006023526

Copyright © 1991–2007 Unicode, Inc.

All rights reserved. Printed in the United States of America. This publication is protected by copyright, and permission must be obtained from the publisher prior to any prohibited reproduction, storage in a retrieval system, or transmission in any form or by any means, electronic, mechanical, photocopying, recording, or likewise. For information regarding permissions, write to Pearson Education, Inc., Rights and Contracts Department, 75 Arlington Street, Suite 300, Boston, MA 02116. Fax: (617) 848-7047

ISBN 0-321-48091-0 Text printed in the United States on recycled paper at Courier in Westford, Massachusetts. First printing, October 2006

# Chapter 8 *Middle Eastern Scripts*

The scripts in this chapter have a common origin in the ancient Phoenician alphabet. They include

Hebrew	Syriac
Arabic	Thaana

The Hebrew script is used in Israel and for languages of the Diaspora. The Arabic script is used to write many languages throughout the Middle East, North Africa, and certain parts of Asia. The Syriac script is used to write a number of Middle Eastern languages. These three also function as major liturgical scripts, used worldwide by various religious groups. The Thaana script is used to write Dhivehi, the language of the Republic of Maldives, an island nation in the middle of the Indian Ocean.

The Middle Eastern scripts are mostly abjads, with small character sets. Words are demarcated by spaces. Except for Thaana, these scripts include a number of distinctive punctuation marks. In addition, the Arabic script includes traditional forms for digits, called "Arabic-Indic digits" in the Unicode Standard.

Text in these scripts is written from right to left. Implementations of these scripts must conform to the Unicode Bidirectional Algorithm (see Unicode Standard Annex #9, "The Bidirectional Algorithm"). For more information about writing direction, see *Section 2.10, Writing Direction.* There are also special security considerations that apply to bidirectional scripts, especially with regard to their use in identifiers. For more information about these issues, see Unicode Technical Report #36, "Unicode Security Considerations."

Arabic and Syriac are cursive scripts even when typeset, unlike Hebrew and Thaana, where letters are unconnected. Most letters in Arabic and Syriac assume different forms depending on their position in a word. Shaping rules for the rendering of text are specified in *Section 8.2, Arabic*, and *Section 8.3, Syriac*. Shaping rules are not required for Hebrew because only five letters have position-dependent final forms, and these forms are separately encoded.

Historically, Middle Eastern scripts did not write short vowels. Nowadays, short vowels are represented by marks positioned above or below a consonantal letter. Vowels and other marks of pronunciation ("vocalization") are encoded as combining characters, so support for vocalized text necessitates use of composed character sequences. Yiddish, Syriac, and

Thaana are normally written with vocalization; Hebrew and Arabic are usually written unvocalized.

### 8.1 Hebrew

#### *Hebrew: U+0590–U+05FF*

The Hebrew script is used for writing the Hebrew language as well as Yiddish, Judezmo (Ladino), and a number of other languages. Vowels and various other marks are written as *points*, which are applied to consonantal base letters; these marks are usually omitted in Hebrew, except for liturgical texts and other special applications. Five Hebrew letters assume a different graphic form when they occur last in a word.

*Directionality.* The Hebrew script is written from right to left. Conformant implementations of Hebrew script must use the Unicode Bidirectional Algorithm (see Unicode Standard Annex #9, "The Bidirectional Algorithm").

*Cursive.* The Unicode Standard uses the term *cursive* to refer to writing where the letters of a word are connected. A handwritten form of Hebrew is known as cursive, but its rounded letters are generally unconnected, so the Unicode definition does not apply. Fonts based on cursive Hebrew exist. They are used not only to show examples of Hebrew handwriting, but also for display purposes.

*Standards.* ISO/IEC 8859-8—Part 8. *Latin/Hebrew Alphabet*. The Unicode Standard encodes the Hebrew alphabetic characters in the same relative positions as in ISO/IEC 8859-8; however, there are no points or Hebrew punctuation characters in that ISO standard.

**Vowels and Other Marks of Pronunciation.** These combining marks, generically called *points* in the context of Hebrew, indicate vowels or other modifications of consonantal letters. General rules for applying combining marks are given in *Section 2.11, Combining Characters*, and *Section 3.11, Canonical Ordering Behavior*. Additional Hebrew-specific behavior is described below.

Hebrew points can be separated into four classes: *dagesh*, *shin dot* and *sin dot*, vowels, and other marks of punctuation.

Dagesh, U+05BC HEBREW POINT DAGESH OR MAPIQ, has the form of a dot that appears inside the letter that it affects. It is not a vowel but rather a diacritic that affects the pronunciation of a consonant. The same base consonant can also have a vowel and/or other diacritics. *Dagesh* is the only element that goes inside a letter.

The dotted Hebrew consonant *shin* is explicitly encoded as the sequence U+05E9 HEBREW LETTER SHIN followed by U+05C1 HEBREW POINT SHIN DOT. The *shin dot* is positioned on the upper-right side of the undotted base letter. Similarly, the dotted consonant *sin* is explicitly encoded as the sequence U+05E9 HEBREW LETTER SHIN followed by U+05C2 HEBREW POINT SIN DOT. The *sin dot* is positioned on the upper-left side of the base letter.

The two dots are mutually exclusive. The base letter *shin* can also have a *dagesh*, a vowel, and other diacritics. The two dots are not used with any other base character.

*Vowels* all appear below the base character that they affect, except for *holam*, U+05B9 HEBREW POINT HOLAM, which appears above left. The following points represent vowels: U+05B0..U+05B9, U+05BB.

The remaining three points are *marks of pronunciation*: U+05BD HEBREW POINT METEG, U+05BF HEBREW POINT RAFE, and U+FB1E HEBREW POINT JUDEO-SPANISH VARIKA. *Meteg*, also known as *siluq*, goes below the base character; *rafe* and *varika* go above it. The varika, used in Judezmo, is a glyphic variant of *rafe*.

**Shin and Sin.** Separate characters for the dotted letters *shin* and *sin* are not included in this block. When it is necessary to distinguish between the two forms, they should be encoded as U+05E9 HEBREW LETTER SHIN followed by the appropriate dot, either U+05C1 HEBREW POINT SHIN DOT or U+05C2 HEBREW POINT SIN DOT. (See preceding discussion.) This practice is consistent with Israeli standard encoding.

*Final (Contextual Variant) Letterforms.* Variant forms of five Hebrew letters are encoded as separate characters in this block, as in Hebrew standards including ISO/IEC 8859-8. These variant forms are generally used in place of the nominal letterforms at the end of words. Certain words, however, are spelled with nominal rather than final forms, particularly names and foreign borrowings in Hebrew and some words in Yiddish. Because final form usage is a matter of spelling convention, software should not automatically substitute final forms for nominal forms at the end of words. The positional variants should be coded directly and rendered one-to-one via their own glyphs—that is, without contextual analysis.

**Yiddish Digraphs.** The digraphs are considered to be independent characters in Yiddish. The Unicode Standard has included them as separate characters so as to distinguish certain letter combinations in Yiddish text—for example, to distinguish the digraph *double vav* from an occurrence of a consonantal *vav* followed by a vocalic *vav*. The use of digraphs is consistent with standard Yiddish orthography. Other letters of the Yiddish alphabet, such as *pasekh alef*, can be composed from other characters, although alphabetic presentation forms are also encoded.

**Punctuation.** Most punctuation marks used with the Hebrew script are not given independent codes (that is, they are unified with Latin punctuation) except for the few cases where the mark has a unique form in Hebrew—namely, U+05BE HEBREW PUNCTUATION MAQAF, U+05C0 HEBREW PUNCTUATION PASEQ (also known as *legarmeh*), U+05C3 HEBREW PUNCTUATION SOF PASUQ, U+05F3 HEBREW PUNCTUATION GERESH, and U+05F4 HEBREW PUNCTUATION GERSHAYIM. For paired punctuation such as parentheses, the glyphs chosen to represent U+0028 LEFT PARENTHESIS and U+0029 RIGHT PARENTHESIS will depend on the direction of the rendered text. See Section 4.7, Bidi Mirrored—Normative, for more information. For additional punctuation to be used with the Hebrew script, see Section 6.2, General Punctuation.

*Cantillation Marks.* Cantillation marks are used in publishing liturgical texts, including the Bible. There are various historical schools of cantillation marking; the set of marks included in the Unicode Standard follows the Israeli standard SI 1311.2.

*Positioning.* Marks may combine with vowels and other points, and complex typographic rules dictate how to position these combinations.

The vertical placement (meaning above, below, or inside) of points and marks is very well defined. The horizontal placement (meaning left, right, or center) of points is also very well defined. The horizontal placement of marks, by contrast, is not well defined, and convention allows for the different placement of marks relative to their base character.

When points and marks are located below the same base letter, the point always comes first (on the right) and the mark after it (on the left), except for the marks *yetiv*, U+059A HEBREW ACCENT YETIV, and *dehi*, U+05AD HEBREW ACCENT DEHI. These two marks come first (on the right) and are followed (on the left) by the point.

These rules are followed when points and marks are located above the same base letter:

- If the point is *holam*, all cantillation marks precede it (on the right) except *pashta*, U+0599 HEBREW ACCENT PASHTA.
- Pashta always follows (goes to the left of) points.
- *Holam* on a *sin* consonant (*shin* base + *sin dot*) follows (goes to the left of) the *sin dot*. However, the two combining marks are sometimes rendered as a single assimilated dot.
- *Shin dot* and *sin dot* are generally represented closer vertically to the base letter than other points and marks that go above it.

**Meteg.** Meteg, U+05BD HEBREW POINT METEG, frequently co-occurs with vowel points below the consonant. Typically, *meteg* is placed to the left of the vowel, although in some manuscripts and printed texts it is positioned to the right of the vowel. The difference in positioning is not known to have any semantic significance; nevertheless, some authors wish to retain the positioning found in source documents.

The alternate *vowel-meteg* ordering can be represented in terms of alternate ordering of characters in encoded representation. However, because of the fixed-position canonical combining classes to which *meteg* and vowel points are assigned, differences in ordering of such characters are not preserved under normalization. The *combining grapheme joiner* can be used within a *vowel-meteg* sequence to preserve an ordering distinction under normalization. For more information, see the description of U+034F COMBINING GRAPHEME JOINER in *Section 16.2, Layout Controls.* 

For example, to display *meteg* to the left of (after, for a right-to-left script) the vowel point *sheva*, U+05B0 HEBREW POINT SHEVA, the sequence of *meteg* following *sheva* can be used:

<sheva, meteg>

Because these marks are canonically ordered, this sequence is preserved under normalization. Then, to display *meteg* to the right of the *sheva*, the sequence with *meteg* preceding *sheva* with an intervening CGJ can be used:

<meteg, CGJ, sheva>

A further complication arises for combinations of *meteg* with *hataf* vowels: U+05B1 HEBREW POINT HATAF SEGOL, U+05B2 HEBREW POINT HATAF PATAH, and U+05B3 HEBREW POINT HATAF QAMATS. These vowel points have two side-by-side components. *Meteg* can be placed to the left or the right of a *hataf* vowel, but it also is often placed between the two components of the *hataf* vowel. A three-way positioning distinction is needed for such cases.

The *combining grapheme joiner* can be used to preserve an ordering that places *meteg* to the right of a *hataf* vowel, as described for combinations of *meteg* with non-*hataf* vowels, such as *sheva*.

Placement of *meteg* between the components of a *hataf* vowel can be conceptualized as a ligature of the *hataf* vowel and a nominally positioned *meteg*. With this in mind, the ligation-control functionality of U+200D ZERO WIDTH JOINER and U+200C ZERO WIDTH NON-JOINER can be used as a mechanism to control the visual distinction between a nominally positioned *meteg* to the left of a *hataf* vowel versus the medially positioned *meteg* within the *hataf* vowel. That is, *zero width joiner* can be used to request explicitly a medially positioned *meteg*, and *zero width non-joiner* can be used to request explicitly a left-positioned *meteg*. Just as different font implementations may or may not display *meteg* in a medial position when combined with *hataf* vowels by default. As a result, authors who want to ensure left-position versus medial-position display of *meteg* with *hataf* vowels across all font implementations may use joiner characters to distinguish these cases.

Thus the following encoded representations can be used for different positioning of *meteg* with a *hataf* vowel, such as *hataf patah*:

left-positioned meteg: <hataf patah, ZWNJ, meteg>

medially positioned meteg: <hataf patah, ZWJ, meteg>

right-positioned *meteg*: <meteg, CGJ, hataf patah>

In no case is use of ZWNJ, ZWJ, or CGJ *required* for representation of *meteg*. These recommendations are simply provided for interoperability in those instances where authors wish to preserve specific positional information regarding the layout of a *meteg* in text.

**Atnah Hafukh and Qamats Qatan.** In some older versions of Biblical text, a distinction is made between the accents U+05A2 HEBREW ACCENT ATNAH HAFUKH and U+05AA HEBREW ACCENT YERAH BEN YOMO. Many editions from the last few centuries do not retain this distinction, using only *yerah ben yomo*, but some users in recent decades have begun to reintroduce this distinction. Similarly, a number of publishers of Biblical or other religious texts have introduced a typographic distinction for the vowel point *qamats* corresponding to two different readings. The original letterform used for one reading is referred to as

*qamats* or *qamats gadol*; the new letterform for the other reading is *qamats qatan*. Not all users of Biblical Hebrew use *atnah hafukh* and *qamats qatan*. If the distinction between accents *atnah hafukh* and *yerah ben yomo* is not made, then only U+05AA HEBREW ACCENT YERAH BEN YOMO is used. If the distinction between vowels *qamats gadol* and *qamats qatan* is not made, then only U+05B8 HEBREW POINT QAMATS is used. Implementations that support Hebrew accents and vowel points may not necessarily support the special-usage characters U+05A2 HEBREW ACCENT ATNAH HAFUKH and U+05C7 HEBREW POINT QAMATS QATAN.

Holam Male and Holam Haser. The vowel point holam represents the vowel phoneme /o/. The consonant letter vav represents the consonant phoneme /w/, but in some words is used to represent a vowel, /o/. When the point *holam* is used on *vav*, the combination usually represents the vowel /o/, but in a very small number of cases represents the consonantvowel combination /wo/. A typographic distinction is made between these two in many versions of Biblical text. In most cases, in which *vav* + *holam* together represents the vowel /o/, the point *holam* is centered above the *vav* and referred to as *holam male*. In the less frequent cases, in which the *vav* represents the consonant /w/, some versions show the point holam positioned above left. This is referred to as holam haser. The character U+05BA HEBREW POINT HOLAM HASER FOR VAV is intended for use as holam haser only in those cases where a distinction is needed. When the distinction is made, the character U+05B9 HEBREW POINT HOLAM is used to represent the point holam male on vav. U+05BA HEBREW POINT HOLAM HASER FOR VAV is intended for use only on *vav*; results of combining this character with other base characters are not defined. Not all users distinguish between the two forms of *holam*, and not all implementations can be assumed to support U+05BA HEBREW POINT HOLAM HASER FOR VAV.

**Puncta Extraordinaria.** In the Hebrew Bible, dots are written in various places above or below the base letters that are distinct from the vowel points and accents. These dots are referred to by scholars as *puncta extraordinaria*, and there are two kinds. The *upper punc-tum*, the more common of the two, has been encoded since Unicode 2.0 as U+05C4 HEBREW MARK UPPER DOT. The *lower punctum* is used in only one verse of the Bible, Psalm 27:13, and is encoded as U+05C5 HEBREW MARK LOWER DOT. The *puncta* generally differ in appearance from dots that occur above letters used to represent numbers; the number dots should be represented using U+0307 COMBINING DOT ABOVE and U+0308 COMBINING DIAERESIS.

*Nun Hafukha.* The *nun hafukha* is a special symbol that appears to have been used for scribal annotations, although its exact functions are uncertain. It is used a total of nine times in the Hebrew Bible, although not all versions include it, and there are variations in the exact locations in which it is used. There is also variation in the glyph used: it often has the appearance of a rotated or reversed *nun* and is very often called *inverted nun*; it may also appear similar to a *half tet* or have some other form.

*Currency Symbol.* The NEW SHEQEL SIGN (U+20AA) is encoded in the currency block.

#### Alphabetic Presentation Forms: U+FB1D–U+FB4F

The Hebrew characters in this block are chiefly of two types: variants of letters and marks encoded in the main Hebrew block, and precomposed combinations of a Hebrew letter or digraph with one or more vowels or pronunciation marks. This block contains all of the vocalized letters of the Yiddish alphabet. The *alef lamed* ligature and a Hebrew variant of the plus sign are included as well. The Hebrew plus sign variant, U+FB29 HEBREW LETTER ALTERNATIVE PLUS SIGN, is used more often in handwriting than in print, but it does occur in school textbooks. It is used by those who wish to avoid cross symbols, which can have religious and historical connotations.

U+FB20 HEBREW LETTER ALTERNATIVE AYIN is an alternative form of *ayin* that may replace the basic form U+05E2 HEBREW LETTER AYIN when there is a diacritical mark below it. The basic form of *ayin* is often designed with a descender, which can interfere with a mark below the letter. U+FB20 is encoded for compatibility with implementations that substitute the alternative form in the character data, as opposed to using a substitute glyph at rendering time.

*Use of Wide Letters.* Wide letterforms are used in handwriting and in print to achieve even margins. The wide-form letters in the Unicode Standard are those that are most commonly "stretched" in justification. If Hebrew text is to be rendered with even margins, justification should be left to the text-formatting software.

These alphabetic presentation forms are included for compatibility purposes. For the preferred encoding, see the Hebrew presentation forms, U+FB1D..U+FB4F.

For letterlike symbols, see U+2135..U+2138.

## 8.2 Arabic

#### Arabic: U+0600–U+06FF

The Arabic script is used for writing the Arabic language and has been extended to represent a number of other languages, such as Persian, Urdu, Pashto, Sindhi, and Kurdish, as well as many African languages. Urdu is often written with the ornate Nastaliq script variety. Some languages, such as Indonesian/Malay, Turkish, and Ingush, formerly used the Arabic script but now employ the Latin or Cyrillic scripts.

The Arabic script is cursive, even in its printed form (see *Figure 8-1*). As a result, the same letter may be written in different forms depending on how it joins with its neighbors. Vowels and various other marks may be written as combining marks called *harakat*, which are applied to consonantal base letters. In normal writing, however, these harakat are omitted.

*Directionality.* The Arabic script is written from right to left. Conformant implementations of Arabic script must use the Unicode Bidirectional Algorithm to reorder the memory

representation for display (see Unicode Standard Annex #9, "The Bidirectional Algorithm").

#### Figure 8-1. Directionality and Cursive Connection

Memory representation:	<u> </u>
After reordering:	క్ర
After joining:	ھە_ە

*Standards.* ISO/IEC 8859-6—Part 6. *Latin/Arabic Alphabet*. The Unicode Standard encodes the basic Arabic characters in the same relative positions as in ISO/IEC 8859-6. ISO/IEC 8859-6, in turn, is based on ECMA-114, which was based on ASMO 449.

**Encoding Principles.** The basic set of Arabic letters is well defined. Each letter receives only one Unicode character value in the basic Arabic block, no matter how many different contextual appearances it may exhibit in text. Each Arabic letter in the Unicode Standard may be said to represent the inherent semantic identity of the letter. A word is spelled as a sequence of these letters. The representative glyph shown in the Unicode character chart for an Arabic letter is usually the form of the letter when standing by itself. It is simply used to distinguish and identify the character in the code charts and does not restrict the glyphs used to represent it.

**Punctuation.** Most punctuation marks used with the Arabic script are not given independent codes (that is, they are unified with Latin punctuation), except for the few cases where the mark has a significantly different appearance in Arabic—namely, U+060C ARABIC COMMA, U+061B ARABIC SEMICOLON, U+061E ARABIC TRIPLE DOT PUNCTUATION MARK, U+061F ARABIC QUESTION MARK, and U+066A ARABIC PERCENT SIGN. For paired punctuation such as parentheses, the glyphs chosen to represent U+0028 LEFT PARENTHESIS and U+0029 RIGHT PARENTHESIS will depend on the direction of the rendered text.

**The Non-joiner and the Joiner.** The Unicode Standard provides two user-selectable formatting codes: U+200C ZERO WIDTH NON-JOINER and U+200D ZERO WIDTH JOINER (see *Figure 8-2, Figure 8-3,* and *Figure 8-4*). The use of a non-joiner between two letters prevents those letters from forming a cursive connection with each other when rendered. Examples include the Persian plural suffix, some Persian proper names, and Ottoman Turkish vowels. The use of a joiner adjacent to a suitable letter permits that letter to form a cursive connection without a visible neighbor. This provides a simple way to encode some special cases, such as exhibiting a connecting form in isolation. For further discussion of joiners and non-joiners, see *Section 16.2, Layout Controls*.

*Harakat (Vowel) Nonspacing Marks. Harakat* are marks that indicate vowels or other modifications of consonant letters. The code charts depict a character in the harakat range in relation to a dashed circle, indicating that this character is intended to be applied via some process to the character that precedes it in the text stream (that is, the base character).

#### Figure 8-2. Using a Joiner

Memory representation:	ఠంరౖ <mark>్ర</mark> ుత
After reordering:	٥ <u>٢</u> ٥٥٥
After joining:	ههه

Figure 8-3. Using a Non-joiner

Memory representation:	ర <mark>్జ</mark> ురిందిం
After reordering:	<b>ర</b> ౖరర[ <sup>zw</sup> ర
After joining:	دهه

#### Figure 8-4. Combinations of Joiners and Non-joiners

Memory representation:	٥ <u>xw</u> zw ٥٥ ٥
After reordering:	5ౖరర[౽ౢౢౢౢౢ∏ౖ౽ౢౢౢ
After joining:	٥_٩٩٥

General rules for applying nonspacing marks are given in *Section 7.9, Combining Marks*. The few marks that are placed after (to the left of) the base character are treated as ordinary spacing characters in the Unicode Standard. The Unicode Standard does not specify a sequence order in case of multiple harakat applied to the same Arabic base character, as there is no possible ambiguity of interpretation. For more information about the canonical ordering of nonspacing marks, see *Section 2.11, Combining Characters*, and *Section 3.11, Canonical Ordering Behavior*.

The placement and rendering of vowel and other marks in Arabic strongly depends on the typographical environment or even the typographical style. For example, in *Chapter 17, Code Charts*, the default position of U+0651  $\circ$  ARABIC SHADDA is with the glyph placed above the base character, whereas for U+064D  $\bigcirc$  ARABIC KASRATAN the glyph is placed below the base character, as shown in the first example in *Figure 8-5*. However, computer fonts often follow an approach that originated in metal typesetting and combine the *kasratan* with *shadda* in a ligature placed above the text, as shown in the second example in *Figure 8-5*.

#### Figure 8-5. Placement of Harakat



once again the forms of the digits changed greatly (European 0123...). The European forms were later adopted widely around the world and are used even in many Arabic-speaking countries in North Africa. In each case, the interpretation of decimal numbers remained the same. However, the forms of the digits changed to such a degree that they are no longer recognizably the same characters. Because of the origin of these characters, the European decimal numbers are widely known as "Arabic numerals" or "Hindi-Arabic numerals," whereas the decimal numbers in use in the Arabic world are widely known there as "Hindi numbers."

The Unicode Standard includes *Indic* digits (including forms used with different Indic scripts), *Arabic* digits (with forms used in most of the Arabic world), and *European* digits (now used internationally). Because of this decision, the traditional names could not be retained without confusion. In addition, there are two main variants of the Arabic digits: those used in Iran, Pakistan, and Afghanistan (here called *Eastern Arabic-Indic*) and those used in other parts of the Arabic world. In summary, the Unicode Standard uses the names shown in *Table 8-1*.

Name	<b>Code Points</b>	Forms
European	U+0030U+0039	0123456789
Arabic-Indic	U+0660U+0669	. 178207889
Eastern Arabic-Indic	U+06F0U+06F9	• 1 7 4 4 5 4 1 4
Indic (Devanagari)	U+0966U+096F	०१२३४५६७८९

 Table 8-1.
 Arabic Digit Names

There is substantial variation in usage of glyphs for the Eastern Arabic-Indic digits, especially for the digits four, five, six, and seven. *Table 8-2* illustrates this variation with some example glyphs for digits in languages of Iran, Pakistan, and India. While some usage of the Persian glyph for U+06F7 EXTENDED ARABIC-INDIC DIGIT SEVEN can be documented for Sindhi, the form shown in *Table 8-2* is predominant.

The Unicode Standard provides a single, complete sequence of digits for Persian, Sindhi, and Urdu to account for the differences in appearance and directional treatment when rendering them. (For a complete discussion of directional formatting of numbers in the Unicode Standard, see Unicode Standard Annex #9, "The Bidirectional Algorithm.")

Code Point	Digit	Persian	Sindhi	Urdu
U+06F4	4	۴	۴	۴
U+06F5	5	۵	۵	۵
U+06F6	6	6	بر	۲
U+06F7	7	٧	L	L

Table 8-2. Glyph Variation in Eastern Arabic-Indic Digits

*Extended Arabic Letters.* Arabic script is used to write major languages, such as Persian and Urdu, but it has also been used to transcribe some lesser-used languages, such as Baluchi and Lahnda, which have little tradition of printed typography. As a result, the Unicode Standard encodes multiple forms of some Extended Arabic letters because the character forms and usages are not well documented for a number of languages. For additional extended Arabic letters, see the Arabic Supplement block, U+0750..U+077F.

*Koranic Annotation Signs.* These characters are used in the Koran to mark pronunciation and other annotation. The enclosing mark U+06DE is used to enclose a digit. When rendered, the digit appears in a smaller size.

**Additional Vowel Marks.** When the Arabic script is adopted as the writing system for a language other than Arabic, it is often necessary to represent vowel sounds or distinctions not made in Arabic. In some cases, conventions such as the addition of small dots above and/or below the standard Arabic *fatha*, *damma*, and *kasra* signs have been used.

Classical Arabic has only three canonical vowels (/a/, /i/, /u/), whereas languages such as Urdu and Persian include other contrasting vowels such as /o/ and /e/. For this reason, it is imperative that speakers of these languages be able to show the difference between /e/ and / i/ (U+0656 ARABIC SUBSCRIPT ALEF), and between /o/ and /u/ (U+0657 ARABIC INVERTED DAMMA). At the same time, the use of these two diacritics in Arabic is redundant, merely emphasizing that the underlying vowel is long.

*Honorifics.* Marks known as honorifics represent phrases expressing the status of a person and are in widespread use in the Arabic-script world. Most have a specifically religious meaning. In effect, these marks are combining characters at the word level, rather than being associated with a single base character. Depending on the letter shapes present in the name and the calligraphic style in use, the honorific mark may be applied to a letter somewhere in the middle of the name. The normalization algorithm does not move such word-level combining characters to the end of the word.

**Date Separator.** U+060D ARABIC DATE SEPARATOR is used in Pakistan and India between the numeric date and the month name when writing out a date. This sign is distinct from U+002F solidus, which is used, for example, as a separator in currency amounts.

*Full Stop.* U+061E ARABIC TRIPLE DOT PUNCTUATION MARK is encoded for traditional orthographic practice using the Arabic script to write African languages such as Hausa, Wolof, Fulani, and Mandinka. These languages use ARABIC TRIPLE DOT PUNCTUATION MARK as a full stop.

**Currency Symbols.** U+060B AFGHANI SIGN is a currency symbol used in Afghanistan. The symbol is derived from an abbreviation of the name of the currency, which has become a symbol in its own right. U+FDFC RIAL SIGN is a currency symbol used in Iran. Unlike the AFGHANI SIGN, U+FDFC RIAL SIGN is considered a compability character, encoded for compatibility with Iranian standards. Ordinarily in Persian "rial" is simply spelled out as the sequence of letters, <0631, 06CC, 0627, 0644>.

**End of Ayah.** U+06DD ARABIC END OF AYAH graphically encloses a sequence of zero or more digits (of General Category Nd) that follow it in the data stream. The enclosure terminates with any non-digit. For behavior of a similar prefixed formatting control, see the discussion of U+070F SYRIAC ABBREVIATION MARK in *Section 8.3, Syriac*.

**Other Signs Spanning Numbers.** Several other special signs are written in association with numbers in the Arabic script. U+0600 ARABIC NUMBER SIGN signals the beginning of a number; it is written below the digits of the number.

U+0601 ARABIC SIGN SANAH indicates a year (that is, as part of a date). This sign is rendered below the digits of the number it precedes. Its appearance is a vestigial form of the Arabic word for *year*, /sanatu/ (*seen noon teh-marbuta*), but it is now a sign in its own right and is widely used to mark a numeric year even in non-Arabic languages where the Arabic word would not be known. The use of the year sign is illustrated in *Figure 8-6*.

Figure 8-6. Arabic Year Sign

51912

U+0602 ARABIC FOOTNOTE MARKER is another of these signs; it is used in the Arabic script in conjunction with the footnote number itself. It also precedes the digits in logical order and is written to extend underneath them.

Finally, U+0603 ARABIC SIGN SAFHA functions as a page sign, preceding and extending under a sequence of digits for a page number.

Like U+06DD ARABIC END OF AYAH, all of these signs can span multiple-digit numbers, rather than just a single digit. They are not formally considered *combining marks* in the sense used by the Unicode Standard, although they clearly interact graphically with the sequence of digits that follows them. They *precede* the sequence of digits that they span, rather than following a base character, as would be the case for a combining mark. Their General Category value is Cf (format control character). Unlike most other format control characters, however, they should be rendered with a visible glyph, even in circumstances where no suitable digit or sequence of digits follows them in logical order.

**Poetic Verse Sign.** U+060E ARABIC POETIC VERSE SIGN is a special symbol often used to mark the beginning of a poetic verse. Although it is similar to U+0602 ARABIC FOOTNOTE MARKER in appearance, the poetic sign is simply a symbol. In contrast, the footnote marker

is a format control character that has complex rendering in conjunction with following digits. U+060F ARABIC SIGN MISRA is another symbol used in poetry.

#### Arabic Cursive Joining

*Minimum Rendering Requirements.* A rendering or display process must convert between the logical order in which characters are placed in the backing store and the visual (or physical) order required by the display device. See Unicode Standard Annex #9, "The Bidirectional Algorithm," for a description of the conversion between logical and visual orders.

The cursive nature of the Arabic script imposes special requirements on display or rendering processes that are not typically found in Latin script-based systems. At a minimum, a display process must select an appropriate glyph to depict each Arabic letter according to its immediate *joining* context; furthermore, it must substitute certain ligature glyphs for sequences of Arabic characters. The remainder of this section specifies a minimum set of rules that provide legible Arabic joining and ligature substitution behavior.

**Joining Classes.** Each Arabic letter must be depicted by one of a number of possible contextual glyph forms. The appropriate form is determined on the basis of its joining class and the joining class of adjacent characters. Each Arabic character falls into one of the classes shown in *Table 8-3*. (See ArabicShaping.txt in the Unicode Character Database for a complete list.) In this table, *right* and *left* refer to visual order. The characters of the rightjoining class are exemplified in more detail in *Table 8-8*, and those of the dual-joining class are shown in *Table 8-7*. When characters do not join or cause joining (such as DAMMATAN), they are classified as transparent.

Joining Class	Symbols	Members
Right-joining	R	ALEF, DAL, THAL, REH, ZAIN
Left-joining	L	None
Dual-joining	D	ВЕН, ТЕН, ТНЕН, ЈЕЕМ
Join-causing	С	ZERO WIDTH JOINER (200D) and TATWEEL (0640). These characters are distinguished from the dual-joining characters in that they do not change shape themselves.
Non-joining	U	ZERO WIDTH NON-JOINER (200C) and all spacing char- acters, except those explicitly mentioned as being one of the other joining classes, are non-joining. These include HAMZA (0621), HIGH HAMZA (0674), spaces, digits, punctuation, non-Arabic letters, and so on. Also, U+0600 ARABIC NUMBER SIGNU+0603 ARABIC SIGN SAFHA and U+06DD ARABIC END OF AYAH.

Joining Class	Symbols	Members
Transparent	Τ	All nonspacing marks (General Category Mn or Me) and most format control characters (General Category Cf) are transparent to cursive joining. These include FATHATAN (064B) and other Arabic <i>harakat</i> , HAMZA BELOW (0655), SUPERSCRIPT ALEF (0670), combining Koranic annota- tion signs, and nonspacing marks from other scripts. Also U+070F SYRIAC ABBREVIATION MARK.

Table 8-3.	Primar	y Arabic	Joining	Classes	(Continued)
------------	--------	----------	---------	---------	-------------

*Table 8-4* defines derived superclasses of the primary Arabic joining classes; those superclasses are used in the cursive joining rules. In this table, *right* and *left* refer to visual order.

Table 8-4.	Derived An	rabic Joining	Classes
------------	------------	---------------	---------

Joining Class	Members
Right join-causing	Superset of dual-joining, left-joining, and join-causing
Left join-causing	Superset of dual-joining, right-joining, and join-causing

*Joining Rules.* The following rules describe the joining behavior of Arabic letters in terms of their display (visual) order. In other words, the positions of letterforms in the included examples are presented as they would appear on the screen *after* the Bidirectional Algorithm has reordered the characters of a line of text.

An implementation may choose to restate the following rules according to logical order so as to apply them *before* the Bidirectional Algorithm's reordering phase. In this case, the words *right* and *left* as used in this section would become *preceding* and *following*.

In the following rules, if X refers to a character, then various glyph types representing that character are referred to as shown in *Table 8-5*.

Glyph Types	Description
X <sub>n</sub>	Nominal glyph form as it appears in the code charts
X <sub>r</sub>	Right-joining glyph form (both right-joining and dual-joining characters may employ this form)
X <sub>1</sub>	Left-joining glyph form (both left-joining and dual-joining characters may employ this form)
X <sub>m</sub>	Dual-joining (medial) glyph form that joins on both left and right (only dual- joining characters employ this form)

 Table 8-5.
 Arabic Glyph Types

#### R1 Transparent characters do not affect the joining behavior of base (spacing) characters. For example:

MEEM.N + SHADDA.N + LAM.N  $\rightarrow$  MEEM.R + SHADDA.N + LAM.L

R2 A right-joining character X that has a right join-causing character on the right will adopt the form  $X_r$ . For example:

ALEF.N + TATWEEL.N  $\rightarrow$  ALEF.R + TATWEEL.N

 $|+ \_ \rightarrow |+ \_ \rightarrow |$ 

- R3 A left-joining character X that has a left join-causing character on the left will adopt the form  $X_{l}$ .
- R4 A dual-joining character X that has a right join-causing character on the right and a left join-causing character on the left will adopt the form X<sub>m</sub>. For example:

TATWEEL.N + MEEM.N + TATWEEL.N  $\rightarrow$  TATWEEL.N + MEEM.M + TATWEEL.N

R5 A dual-joining character X that has a right join-causing character on the right and no left join-causing character on the left will adopt the form X<sub>r</sub>. For example:

MEEM.N + TATWEEL.N  $\rightarrow$  MEEM.R + TATWEEL.N

 $\neg \uparrow \leftarrow - + \neg \leftarrow - + \neg$ 

**R6** A dual-joining character X that has a left join-causing character on the left and no right join-causing character on the right will adopt the form X<sub>1</sub>. For example:

TATWEEL.N + MEEM.N  $\rightarrow$  TATWEEL.N + MEEM.L

 $- + \circ \rightarrow - + \circ \rightarrow - \circ$ 

## **R7** If none of the preceding rules applies to a character X, then it will adopt the nominal form $X_{n}$ .

As just noted, the ZERO WIDTH NON-JOINER may be used to prevent joining, as in the Persian plural suffix or Ottoman Turkish vowels.

#### Arabic Ligatures

*Ligature Classes.* Certain types of ligatures are obligatory in Arabic script regardless of font design. Many other optional ligatures are possible, depending on font design. Because they are optional, those ligatures are not covered in this discussion.

For the purpose of describing the obligatory Arabic ligatures, certain Unicode characters fall into the following classes (see *Table 8-7* and *Table 8-8* for a complete list):

Alef-types:	MADDA-ON-ALEF, HAMZA ON ALEF,
Lam-types:	lam, lam with small V, lam with dot above,

These two classes are designated in the joining type tables as ALEF and LAM, respectively.

*Ligature Rules.* The following rules describe the formation of ligatures. They are applied after the preceding joining rules. As for the joining rules just discussed, the following rules describe ligature behavior of Arabic letters in terms of their display (visual) order.

In the ligature rules, if X and Y refer to characters, then various glyph types representing combinations of these characters are referred to as shown in *Table 8-6*.

Symbol	Description
(X.Y) <sub>n</sub>	Nominal ligature glyph form representing a combination of an $\rm X_r$ form and a $\rm Y_l$ form
(X.Y) <sub>r</sub>	Right-joining ligature glyph form representing a combination of an $\rm X_r$ form and a $\rm Y_m$ form
(X.Y) <sub>1</sub>	Left-joining ligature glyph form representing a combination of an $\rm X_m$ form and a $\rm Y_l$ form
(X.Y) <sub>m</sub>	Dual-joining (medial) ligature glyph form representing a combination of an $\rm X_m$ form and a $\rm Y_m$ form

 Table 8-6.
 Arabic Ligature Notation

L1 Transparent characters do not affect the ligating behavior of base (nontransparent) characters. For example:

ALEF.R + FATHA.N + LAM.L  $\rightarrow$  LAM-ALEF.N + FATHA.N

**L2** Any sequence with  $ALEF_r$  on the left and  $LAM_m$  on the right will form the ligature  $(LAM-ALEF)_r$ . For example:

$$l + l \rightarrow \chi \pmod{1}$$

L3 Any sequence with  $ALEF_r$  on the left and  $LAM_l$  on the right will form the ligature  $(LAM-ALEF)_n$ . For example:

$$(\mathsf{not} \ \mathsf{V}) \rightarrow \mathsf{V} \quad (\mathsf{not} \ \mathsf{V})$$

**Optional Features.** Many other ligatures and contextual forms are optional, depending on the font and application. Some of these presentation forms are encoded in the ranges FB50..FDFB and FE70..FEFE. However, these forms should *not* be used in general interchange. Moreover, it is not expected that every Arabic font will contain all of these forms, nor that these forms will include all presentation forms used by every font.

More sophisticated rendering systems will use additional shaping and placement. For example, contextual placement of the nonspacing vowels such as *fatha* will provide better appearance. The justification of Arabic tends to stretch words instead of adding width to spaces. Basic stretching can be done by inserting *tatweel* between characters shaped by rules R2, R4, R5, R6, L2, and L3; the best places for inserting tatweel will depend on the font and rendering software. More powerful systems will choose different shapes for characters such as *kaf* to fill the space in justification.

**Arabic Character Joining Groups.** The Arabic characters with the joining class of dualjoining (formally, Joining\_Type=Dual\_Joining) and those with the joining class of rightjoining (Joining\_Type=Right\_Joining) can each be subdivided into shaping groups, based on the behavior of their letter skeletons when shaped in context. The Unicode character property that specifies these groups is called Joining\_Group.

The Joining\_Type and Joining\_Group values for all Arabic characters are explicitly specified in ArabicShaping.txt in the Unicode Character Database. For convenience in reference, the Joining\_Type values are extracted and listed in DerivedJoiningType.txt and the Joining\_Group values are extracted and listed in DerivedJoiningGroup.txt.

Table 8-7 exemplifies dual-joining Arabic characters and illustrates the forms taken by the letter skeletons in context. Dual-joining characters have four distinct forms, for isolated, final, medial, and initial contexts, respectively. The name for each joining group is based on the name of a representative letter that is used to illustrate the shaping behavior. Most extended Arabic characters are merely variations on these basic shapes, with additional or different diacritic marks applied above or below the letter skeletons. For instance, the BEH joining group applies not only to U+0628 ARABIC LETTER BEH, which has a single dot below the skeleton, but also to U+062A ARABIC LETTER TEH, which has two dots above the skeleton, and to U+062B ARABIC LETTER THEH, which has three dots above the skeleton, as well as to the Persian and Urdu letter U+067E ARABIC LETTER PEH, which has three dots below the skeleton. The joining groups in the table are organized by shape and not by standard Arabic alphabetical order.

Group	X <sub>n</sub>	X <sub>r</sub>	X <sub>m</sub>	Xl	Notes
BEH	ب	ŗ	1.	۲.	Includes тен and тнен.
NOON	ن	ن	L.	<b>۲</b> ۰	
ҮЕН	ي	ي	7:	1:	Includes alef maksura.

 Table 8-7.
 Dual-Joining Arabic Characters

Group	X <sub>n</sub>	Xr	Xm	Xl	Notes
НАН	С	ど	4	1	Includes кнан and јеем.
SEEN	س	س		ىبىر	Includes sheen.
SAD	ص	ص	Ą	صد	Includes dad.
ТАН	لم	ہـ	ہـ	ط	Includes zан.
AIN	ع	ځ	٤	ع	Includes GHAIN.
FEH	ف	6.	'ব	ف	
QAF	ق	ق	গব	ق	
MEEM	2	4	þ	þ	
нен	٥	ব	<b></b>	ৰ	
KNOTTED HEH	Ą	લ	ଣ୍ଣ	ھ	
HEH GOAL	٥	~	r	τ	Excludes hamza on heh goal.
KAF	ك	ك	М	2	
SWASH KAF	ſ	ſ	J	5	
GAF	گ	گ	Ś	5	
LAM	J	ل	1	1	

 Table 8-7.
 Dual-Joining Arabic Characters (Continued)

*Table 8-8* exemplifies right-joining Arabic characters, illustrating the forms they take in context. Right-joining characters have only two distinct forms, for isolated and final contexts, respectively.

Group	X <sub>n</sub>	X <sub>r</sub>	Notes
ALEF	1	ι	
WAW	رە	م	
DAL	C	2	Includes thal.
REH	ر	ر	Includes zain.
TEH MARBUTA	\$ <i>Q</i>	<u>ئ</u> م	Includes hamza on heh.
HAMZA ON HEH GOAL	<b>۵</b> ۵	4	
YEH WITH TAIL	ۍ	J J	
YEH BARREE	2	ل	

Table 8-8. Right-Joining Arabic Characters

In some cases, characters occur only at the end of words in correct spelling; they are called *trailing characters*. Examples include TEH MARBUTA, ALEF MAKSURA, and DAMMATAN. When trailing characters are joining (such as TEH MARBUTA), they are classified as right-joining, even when similarly shaped characters are dual-joining.

In the case of U+0647 ARABIC LETTER HEH, the glyph  $\clubsuit$  is shown in the code charts. This form is often used to reduce the chance of misidentifying *heh* as U+0665 ARABIC-INDIC DIGIT FIVE, which has a very similar shape. The isolate forms of U+0647 ARABIC LETTER HEH and U+06C1 ARABIC LETTER HEH GOAL both look like U+06D5 ARABIC LETTER AE.

**Jawi.** U+06BD ARABIC LETTER NOON WITH THREE DOTS ABOVE is used for Jawi, which is Malay written using the Arabic script. Malay users know the character as *Jawi Nya*. Contrary to what is suggested by its Unicode character name, U+06BD displays with the three dots *below* the letter when it is in the initial or medial position. This is done to avoid confusion with U+062B ARABIC LETTER THEH, which appears in words of Arabic origin, and which has the same base letter shapes in initial or medial position, but with three dots above in all positions.

#### Arabic Supplement: U+0750–U+077F

The Arabic Supplement block contains additional extended Arabic letters mainly for the languages used in Northern and Western Africa, such as Fulfulde, Hausa, Songhoy, and Wolof. In the second half of the twentieth century, the use of the Arabic script was actively promoted for these languages. Characters used for other languages are annotated in the character names list. Additional vowel marks used with these languages are found in the main Arabic block.

*Marwari.* U+076A ARABIC LETTER LAM WITH BAR is used to represent a flapped retroflexed lateral in the Marwari language in southern Pakistan. It has also been suggested for use in the Gawri language of northern Pakistan but it is unclear how widely it has been adopted there. Contextual shaping for this character is similar to that of U+0644 ARABIC LETTER LAM, including the requirement to form ligatures with ALEF and related characters.

#### Arabic Presentation Forms-A: U+FB50–U+FDFF

This block contains a list of presentation forms (glyphs) encoded as characters for compatibility. At the time of publication, there are no known implementations of all of these presentation forms. As with most other compatibility encodings, these characters have a preferred encoding that makes use of noncompatibility characters.

The presentation forms in this block consist of contextual (positional) variants of Extended Arabic letters, contextual variants of Arabic letter ligatures, spacing forms of Arabic diacritic combinations, contextual variants of certain Arabic letter/diacritic combinations, and Arabic phrase ligatures. The ligatures include a large set of presentation forms. However, the set of ligatures appropriate for any given Arabic font will generally not match this set precisely. Fonts will often include only a subset of these glyphs, and they may also include glyphs outside of this set. These glyphs are generally not accessible as characters and are used only by rendering engines.

**Ornate Parentheses.** The alternative, ornate forms of parentheses (U+FD3E ORNATE LEFT PARENTHESIS and U+FD3F ORNATE RIGHT PARENTHESIS) for use with the Arabic script are considered traditional Arabice punctuation, rather than compatibility characters. These ornate parentheses are exceptional in rendering in bidirectional text; for legacy reasons, they do not have the Bidi\_Mirrored property. Thus, unlike other parentheses, they do not automatically mirror when rendered in a bidirectional context.

#### Arabic Presentation Forms-B: U+FE70–U+FEFF

This block contains additional Arabic presentation forms consisting of spacing or *tatweel* forms of Arabic diacritics, contextual variants of primary Arabic letters, and the obligatory LAM-ALEF ligature. They are included here for compatibility with preexisting standards and legacy implementations that use these forms as characters. They can be replaced by letters from the Arabic block (U+0600...U+06FF). Implementations can handle contextual glyph shaping by rendering rules when accessing glyphs from fonts, rather than by encoding contextual shapes as characters.

*Spacing and Tatweel Forms of Arabic Diacritics.* For compatibility with certain implementations, a set of spacing forms of the Arabic diacritics is provided here. The tatweel forms are combinations of the joining connector tatweel and a diacritic.

*Zero Width No-Break Space.* This character (U+FEFF), which is not an Arabic presentation form, is described in *Section 16.8, Specials*.

## 8.3 Syriac

#### Syriac: U+0700-U+074F

*Syriac Language.* The Syriac language belongs to the Aramaic branch of the Semitic family of languages. The earliest datable Syriac writing dates from the year 6 CE. Syriac is the active liturgical language of many communities in the Middle East (Syrian Orthodox, Assyrian, Maronite, Syrian Catholic, and Chaldaean) and Southeast India (Syro-Malabar and Syro-Malankara). It is also the native language of a considerable population in these communities.

Syriac is divided into two dialects. West Syriac is used by the Syrian Orthodox, Maronites, and Syrian Catholics. East Syriac is used by the Assyrians (that is, Ancient Church of the East) and Chaldaeans. The two dialects are very similar and have almost no differences in grammar and vocabulary. They differ in pronunciation and use different dialectal forms of the Syriac script.

*Languages Using the Syriac Script.* A number of modern languages and dialects employ the Syriac script in one form or another. They include the following:

- 1. Literary Syriac. The primary usage of Syriac script.
- 2. *Neo-Aramaic dialects*. The Syriac script is widely used for modern Aramaic languages, next to Hebrew, Cyrillic, and Latin. A number of Eastern Modern Aramaic dialects known as *Swadaya* (also called vernacular Syriac, modern Syriac, modern Assyrian, and so on, and spoken mostly by the Assyrians and Chaldaeans of Iraq, Turkey, and Iran) and the Central Aramaic dialect, *Turoyo* (spoken mostly by the Syrian Orthodox of the Tur Abdin region in southeast Turkey), belong to this category of languages.
- 3. *Garshuni* (Arabic written in the Syriac script). It is currently used for writing Arabic liturgical texts by Syriac-speaking Christians. Garshuni employs the Arabic set of vowels and overstrike marks.
- 4. *Christian Palestinian Aramaic* (also known as Palestinian Syriac). This dialect is no longer spoken.
- 5. *Other languages.* The Syriac script was used in various historical periods for writing Armenian and some Persian dialects. Syriac speakers employed it for

writing Arabic, Ottoman Turkish, and Malayalam. Six special characters used for Persian and Sogdian were added in Version 4.0 of the Unicode Standard.

*Shaping.* The Syriac script is cursive and has shaping rules that are similar to those for Arabic. The Unicode Standard does not include any presentation form characters for Syriac.

*Directionality.* The Syriac script is written from right to left. Conformant implementations of Syriac script must use the Unicode Bidirectional Algorithm (see Unicode Standard Annex #9, "The Bidirectional Algorithm").

*Syriac Type Styles.* Syriac texts employ several type styles. Because all type styles use the same Syriac characters, even though their shapes vary to some extent, the Unicode Standard encodes only a single Syriac script.

- 1. *Estrangela type style*. Estrangela (a word derived from Greek *strongulos*, meaning "rounded") is the oldest type style. Ancient manuscripts use this writing style exclusively. Estrangela is used today in West and East Syriac texts for writing headers, titles, and subtitles. It is the current standard in writing Syriac texts in Western scholarship.
- 2. *Serto or West Syriac type style*. This type style is the most cursive of all Syriac type styles. It emerged around the eighth century and is used today in West Syriac texts, Turoyo (Central Neo-Aramaic), and Garshuni.
- 3. *East Syriac type style.* Its early features appear as early as the sixth century; it developed into its own type style by the twelfth or thirteenth century. This type style is used today for writing East Syriac texts as well as Swadaya (Eastern Neo-Aramaic). It is also used today in West Syriac texts for headers, titles, and subtitles alongside the Estrangela type style.
- 4. *Christian Palestinian Aramaic*. Manuscripts of this dialect employ a script that is akin to Estrangela. It can be considered a subcategory of Estrangela.

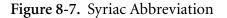
The Unicode Standard provides for usage of the type styles mentioned above. It also accommodates letters and diacritics used in Neo-Aramaic, Christian Palestinian Aramaic, Garshuni, Persian, and Sogdian languages. *Examples are supplied in the Serto type style, except where otherwise noted.* 

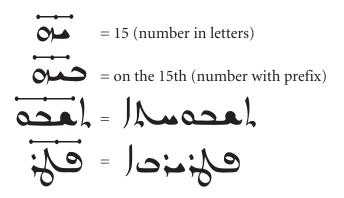
*Character Names.* Character names follow the East Syriac convention for naming the letters of the alphabet. Diacritical points use a descriptive naming—for example, SYRIAC DOT ABOVE.

*Syriac Abbreviation Mark.* U+070F SYRIAC ABBREVIATION MARK (SAM) is a zero-width formatting code that has no effect on the shaping process of Syriac characters. The SAM specifies the beginning point of a *Syriac abbreviation*, which is a line drawn horizontally above one or more characters, at the end of a word or of a group of characters followed by a character other than a Syriac letter or diacritic mark. A Syriac abbreviation may contain Syriac diacritics.

Ideally, the Syriac abbreviation is rendered by a line that has a dot at each end and the center, as shown in the examples. While not preferable, it has become acceptable for computers to render the Syriac abbreviation as a line without the dots. The line is acceptable for the presentation of Syriac in plain text, but the presence of dots is recommended in liturgical texts.

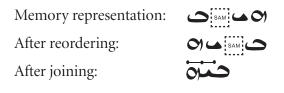
The Syriac abbreviation is used for letter numbers and contractions. A Syriac abbreviation generally extends from the last tall character in the word until the end of the word. A common exception to this rule is found with letter numbers that are preceded by a preposition character, as seen in *Figure 8-7*.





A SAM is placed before the character where the abbreviation begins. The Syriac abbreviation begins over the character following the SAM and continues until the end of the word. Use of the SAM is demonstrated in *Figure 8-8*.





Note: Modern East Syriac texts employ a punctuation mark for contractions of this sort.

*Ligatures and Combining Characters.* Only one ligature is included in the Syriac block: U+071E SYRIAC LETTER YUDH HE. This combination is used as a unique character in the same manner as an "æ" ligature. A number of combining diacritics unique to Syriac are encoded, but combining characters from other blocks are also used, especially from the Arabic block.

*Diacritic Marks and Vowels.* The function of the diacritic marks varies. They indicate vowels (as in Arabic and Hebrew), mark grammatical attributes (for example, verb versus noun, interjection), or guide the reader in the pronunciation and/or reading of the given text.

"The reader of the average Syriac manuscript or book is confronted with a bewildering profusion of points. They are large, of medium size and small, arranged singly or in twos and threes, placed above the word, below it, or upon the line."

There are two vocalization systems. The first, attributed to Jacob of Edessa (633–708 CE), utilizes letters derived from Greek that are placed above (or below) the characters they modify. The second is the more ancient dotted system, which employs dots in various shapes and locations to indicate vowels. East Syriac texts exclusively employ the dotted system, whereas West Syriac texts (especially later ones and in modern times) employ a mixture of the two systems.

Diacritic marks are nonspacing and are normally centered above or below the character. Exceptions to this rule follow:

- 1. U+0741 SYRIAC QUSHSHAYA and U+0742 SYRIAC RUKKAKHA are used only with the letters *beth*, *gamal* (in its Syriac and Garshuni forms), *dalath*, *kaph*, *pe*, and *taw*.
  - The *qushshaya* indicates that the letter is pronounced hard and unaspirated.
  - The *rukkakha* indicates that the letter is pronounced soft and aspirated. When the *rukkakha* is used in conjunction with the *dalath*, it is printed slightly to the right of the *dalath*'s dot below.
- 2. In Modern Syriac usage, when a word contains a *rish* and a *seyame*, the dot of the *rish* and the *seyame* are replaced by a *rish* with two dots above it.
- 3. The *feminine dot* is usually placed to the left of a final *taw*.

*Punctuation.* Most punctuation marks used with Syriac are found in the Latin-1 and Arabic blocks. The other marks are encoded in this block.

*Digits.* Modern Syriac employs European numerals, as does Hebrew. The ordering of digits follows the same scheme as in Hebrew.

**Harklean Marks.** The Harklean marks are used in the Harklean translation of the New Testament. U+070B SYRIAC HARKLEAN OBELUS and U+070D SYRIAC HARKLEAN ASTERISCUS mark the beginning of a phrase, word, or morpheme that has a marginal note. U+070C SYRIAC HARKLEAN METOBELUS marks the end of such sections.

**Dalath and Rish.** Prior to the development of pointing, early Syriac texts did not distinguish between a *dalath* and a *rish*, which are distinguished in later periods with a dot below the former and a dot above the latter. Unicode provides U+0716 SYRIAC LETTER DOTLESS DALATH RISH as an ambiguous character.

**Semkath.** Unlike other letters, the joining mechanism of *semkath* varies through the course of history from right-joining to dual-joining. It is necessary to enter a U+200C ZERO WIDTH NON-JOINER character after the *semkath* to obtain the right-joining form where required. Two common variants of this character exist: U+0723 SYRIAC LETTER SEMKATH and U+0724 SYRIAC LETTER FINAL SEMKATH. They occur interchangeably in the same document, similar to the case of Greek sigma.

*Vowel Marks.* The so-called Greek vowels may be used above or below letters. As West Syriac texts employ a mixture of the Greek and dotted systems, both versions are accounted for here.

*Miscellaneous Diacritics.* Miscellaneous general diacritics are used in Syriac text. Their usage is explained in *Table 8-9*.

Code Points	Use
U+0303, U+0330	These are used in Swadaya to indicate letters not found in Syriac.
U+0304, U+0320	These are used for various purposes ranging from phonological to grammatical to orthographic markers.
U+0307, U+0323	These points are used for various purposes—grammatical, phono- logical, and otherwise. They differ typographically and semantically from the <i>qushshaya</i> , <i>rukkakha</i> points, and the dotted vowel points.
U+0308	This is the plural marker. It is also used in Garshuni for the Arabic <i>teh marbuta</i> .
U+030A, U+0325	These are two other forms for the indication of <i>qushshaya</i> and <i>rukka-kha</i> . They are used interchangeably with U+0741 SYRIAC QUSHS-HAYA and U+0742 SYRIAC RUKKAKHA, especially in West Syriac grammar books.
U+0324	This diacritic mark is found in ancient manuscripts. It has a gram- matical and phonological function.
U+032D	This is one of the <i>digit markers</i> .
U+032E	This is a mark used in late and modern East Syriac texts as well as in Swadaya to indicate a fricative <i>pe</i> .

Table 8-9. Miscellaneous Syriac Diacritic Use

**Use of Characters of the Arabic Block.** Syriac makes use of several characters from the Arabic block, including U+0640 ARABIC TATWEEL. Modern texts use U+060C ARABIC COMMA, U+061B ARABIC SEMICOLON, and U+061F ARABIC QUESTION MARK. The *shadda* (U+0651) is also used in the core part of literary Syriac on top of a *waw* in the word "O". Arabic *harakat* are used in Garshuni to indicate the corresponding Arabic vowels and diacritics.

#### Syriac Shaping

*Minimum Rendering Requirements.* Rendering requirements for Syriac are similar to those for Arabic. The remainder of this section specifies a minimum set of rules that provides legible Syriac joining and ligature substitution behavior.

*Joining Classes.* Each Syriac character is represented by a maximum of four possible contextual glyph forms. The form used is determined by its joining class and the joining class of the letter on each side. These classes are identical in behavior to those outlined for Arabic, with the addition of three extra classes that determine the behavior of final *alaphs*. See *Table 8-10*.

Table 8-10. Additional Syriac Joining Classes

Joining Class	Description
Afj	Final joining (alaph only)
Afn	Final non-joining <i>except</i> following dalath and rish (alaph only)
Afx	Final non-joining following dalath and rish (alaph only)

R1 An alaph that has a left-joining character to its right and a word breaking character to its left will take the form of  $A_{ff}$ .

$$c \downarrow + c \rightarrow \downarrow + c \rightarrow + i$$

R2 An alaph that has a non-left-joining character to its right, except for a dalath or rish, and a word breaking character to its left will take the form of  $A_{fn}$ .

$$\langle + \circ \rangle \rightarrow ] + \circ \rangle \rightarrow ] \circ \rangle$$

R3 An alaph that has a dalath or rish to its right and a word breaking character to its left will take the form of  $A_{fx}$ .

The above example is in the East Syriac font style.

#### Syriac Cursive Joining

*Table 8-11, Table 8-12,* and *Table 8-13* provide listings of how each character is shaped in the appropriate joining type. Syriac characters not shown are non-joining. These tables are in the Serto (West Syriac) font style, whereas the code charts in *Chapter 17, Code Charts,* are in the Estrangela font style. The shaping classes are included in ArabicShaping.txt in the Unicode Character Database.

Character	X <sub>n</sub>	Xr	Xm	$\mathbf{X}_{\mathbf{l}}$
BETH	Q	þ	2	2
PERSIAN BHETH	ک	ک	ъ	۲
GAMAL	Í	Ŕ	Ø	$\checkmark$
GAMAL GARSHUNI	ſ	Ŕ	Ŕ	1
PERSIAN GHAMAL	Þ	Æ	4	4
НЕТН	<b>~~</b>	\$	* 20 20	4
ТЕТН	22	\$ 4 4	5	2
TETH GARSHUNI	2	4	4	2
YUDH	<b>ب</b>	•	~	
КАРН	7	7	ລ	٩
SOGDIAN KHAPH	ک	শ	구	ج
LAMADH	1	¢	7	7
MIM	q	p	$\boldsymbol{\omega}$	مد
NUN	N	۲	T	ر
SEMKATH	B	β	в	B
SEMKATH FINAL	<del>ç</del>	8	B	B
E	~	~	2	~
PE	٩	6	ସ	೨
REVERSED PE	ಲ	Q	٩	ಲ
SOGDIAN FE	ګ	٢	2	ያ
QAPH	٩	b	٩	٩
SHIN	٩	۹	*	▲

Table 8-11. Dual-Joining Syriac Characters

Character	X <sub>n</sub>	X <sub>r</sub>
DALATH	?	:
DOTLESS DALATH RISH	9	+
PERSIAN DHALATH	.?	↓:
HE	δ	б
WAW	0	d
ZAIN	J	١
SOGDIAN ZHAIN	>	*
YUDH HE	6	0
SADHE	C	3
RISH	ý	÷
TAW	1	N

Table 8-12. Right-Joining Syriac Characters

Table 8-13. Alaph-Joining Syriac Characters

Type Style	A <sub>n</sub>	A <sub>r</sub>	A <sub>fj</sub>	A <sub>fn</sub>	A <sub>fx</sub>
Estrangela	٢	て	አ	٢	ሊ
Serto (West Syriac)	3	L	L	J	J
East Syriac	2	2	7	7	2

#### Syriac Ligatures

*Ligature Classes.* As in other scripts, ligatures in Syriac vary depending on the font style. *Table 8-14* identifies the principal valid ligatures for each font style. When applicable, these ligatures are obligatory, unless denoted with an asterisk (\*).

Characters	Estrangela	Serto (West Syriac)	East Syriac	Sources
ALAPH LAMADH	N/A	Dual-joining	N/A	Beth Gazo
GAMAL LAMADH	N/A	Dual-joining*	N/A	Armalah
GAMAL E	N/A	Dual-joining*	N/A	Armalah
HE YUDH	N/A	N/A	Right-joining*	Qdom
YUDH TAW	N/A	Right-joining*	N/A	Armalah*
KAPH LAMADH	N/A	Dual-joining*	N/A	Sh <u>h</u> imo
KAPH TAW	N/A	Right-joining*	N/A	Armalah
LAMADH SPACE ALAPH	N/A	Right-joining*	N/A	Nomocanon
LAMADH ALAPH	Right-joining*	Right-joining	Right-joining*	BFBS
LAMADH LAMADH	N/A	Dual-joining*	N/A	Sh <u>h</u> imo
NUN ALAPH	N/A	Right-joining*	N/A	Sh <u>h</u> imo
SEMAKATH TETH	N/A	Dual-joining*	N/A	Qurobo
SADHE NUN	Right-joining*	Right-joining*	Right-joining*	Mush <u>h</u> otho
RISH SEYAME	Right-joining	Right-joining	Right-joining	BFBS
TAW ALAPH	Right-joining*	N/A	Right-joining*	Qdom
TAW YUDH	N/A	N/A	Right-joining*	

Table 8-14. Syriac Ligatures

## 8.4 Thaana

#### *Thaana:* U+0780–U+07BF

The Thaana script is used to write the modern Dhivehi language of the Republic of Maldives, a group of atolls in the Indian Ocean. Like the Arabic script, Thaana is written from right to left and uses vowel signs, but it is not cursive. The basic Thaana letters have been extended by a small set of dotted letters used to transcribe Arabic. The use of modified Thaana letters to write Arabic began in the middle of the twentieth century. Loan words from Arabic may be written in the Arabic script, although this custom is not very prevalent today. (See *Section 8.2, Arabic.*)

While Thaana's glyphs were borrowed in part from Arabic (letters *haa* through *vaavu* were based on the Arabic-Indic digits, for example), and while vowels and *sukun* are marked with combining characters as in Arabic, Thaana is properly considered an alphabet, rather than an abjad, because writing the vowels is obligatory.

*Directionality.* The Thaana script is written from right to left. Conformant implementations of Thaana script must use the Unicode Bidirectional Algorithm (see Unicode Standard Annex #9, "The Bidirectional Algorithm").

*Vowels.* Consonants are always written with either a vowel sign (U+07A6..U+07AF) or the null vowel sign (U+07B0 THAANA SUKUN). U+0787 THAANA LETTER ALIFU with the null vowel sign denotes a glottal stop. The placement of the Thaana vowel signs is shown in *Table 8-15*.

Syllable	Display
tha	\$
thaa	ŇŔ
thi	ę,
thee	<b>Q</b> ,11
thu	e , e
thoo	" \$
the	à
they	دد م
tho	× ¢
thoa	C R
th	ŝ

 Table 8-15.
 Thaana Glyph Placement

*Numerals.* Both European (U+0030..U+0039) and Arabic digits (U+0660..U+0669) are used. European numbers are used more commonly and have left-to-right display directionality in Thaana. Arabic numeric punctuation is used with digits, whether Arabic or European.

**Punctuation.** The Thaana script uses spaces between words. It makes use of a mixture of Arabic and European punctuation, though rules of usage are not clearly defined. Sentence-final punctuation is now generally shown with a single period (U+002E "." FULL STOP) but may also use a sequence of two periods (U+002E followed by U+002E). Phrases may be separated with a comma (usually U+060C ARABIC COMMA) or with a single period (U+002E). Colons, dashes, and double quotation marks are also used in the Thaana script. In addition, Thaana makes use of U+061F ARABIC QUESTION MARK and U+061B ARABIC SEMICOLON.

*Character Names and Arrangement.* The character names are based on the names used in the Republic of Maldives. The character name at U+0794, *yaa*, is found in some sources as *yaviyani*, but the former name is more common today. Characters are listed in Thaana alphabetical order from *haa* to *ttaa* for the Thaana letters, followed by the extended characters in Arabic alphabetical order from *hhaa* to *waavu*.