# Re: [Viruses] Special Issue "MERS-CoV "-Workload

From:	Allison Yang/MDPI <allison.yang@mdpi.com></allison.yang@mdpi.com>
To:	Du, Lanying <ldu@nybc.org>, lifang@umn.edu</ldu@nybc.org>
Cc:	viruses@mdpi.com
Sent:	November 29, 2018 12:03:43 AM CST
Received:	November 29, 2018 12:03:49 AM CST

Thank you very much, Lanying.

As an alternative, we can also extend the deadline by 2-3 months, so that the submissions may come in at a steady pace. What do you think?

I look forward to your reply.

Best, Allison

On 11/29/2018 10:55 AM, Du, Lanying wrote:

OK Allison.

I will do my best to handle these manuscripts.

Best regards, Lanying

From: Allison Yang/MDPI <allison.yang@mdpi.com> Sent: Wednesday, November 28, 2018 12:50 AM To: Du, Lanying; lifang@umn.edu Cc: viruses@mdpi.com Subject: [Viruses] Special Issue "MERS-CoV "-Workload

Dear Fang, dear Lanying,

I just heard from Esber that Fang might be busy during this period time and the current workload for this special issue might be too much for you.

As we have about 11 papers to be received, most of them may submit in December and January, I am wondering if you can handle 1-2 papers every month. Lanying, could you handle the rest (about 3-4 papers every month)? In addition, we will invite the associate editor/Editor in Chief to handle the paper from guest editor, so Lanying's paper will not be assigned to both of you.

I hope it would be fine with you and our special issue will run smoothly in the last few months.

Thanks for your understanding, please feel free to let me know if you have any questions.

## Best,

Allison

[New York Blood Center]<http://www.nybloodcenter.org>

LIFESAVING INNOVATION SINCE 1964

[New York Blood Center]<https://www.facebook.com/newyorkbloodcenter> [New York Blood Center]<https://twitter.com/NYBloodCenter> [New York Blood Center] <https://instagram.com/newyorkbloodcenter/> [New York Blood Center] <https://www.youtube.com/user/NewYorkBloodCenter> [New York Blood Center]</https://www.linkedin.com/company/new-york-blood-center>

Donate Blood<http://www.nybloodcenter.org/donate-blood/> | Volunteer<http://nybloodcenter.org/support-us/volunteer-nybc/> | Support NYBC<http://nybloodcenter.org/support-us/financial-contribution/>

This email transmission and any documents, files or previous email messages attached to it may contain information that is confidential or legally privileged. If you are not the intended recipient or a person responsible for delivering this transmission to the intended recipient, you are hereby notified that you must not read this transmission and that any disclosure, copying, printing, distribution or use of this transmission is strictly prohibited. If you have received this transmission in error, please immediately notify the sender by telephone or return email and delete the original transmission and its attachments without reading or saving in any manner.

# Re: Fw: Nature Reviews Microbiology: Article PDF and Online Survey

From:	Jie Cui <jiecui@wh.iov.cn></jiecui@wh.iov.cn>	
To:	zlshi <zlshi@wh.iov.cn></zlshi@wh.iov.cn>	
Cc:	lifang <lifang@umn.edu></lifang@umn.edu>	
Sent: Received:	December 10, 2018 7:04:01 PM CST	
	December 10, 2018 7:04:11 PM CST	
石老师好,		
Great news! !		
祝好,		
崔杰		
Prof. Jie Cui		
Principal Investigator		
Virus Bioinformatics Group		
Wuhan Institute of Virology, CAS		
Tel: +86 (27)87199895		
ORCID ID: http://orcid.org/0000-00	<u>01-8176-9951</u>	
原始邮件		
发件人:zlshi <zlshi@wh.iov.cn></zlshi@wh.iov.cn>		
发送时间:2018-12-11 08:44:04 (星期二)		
收件人: lifang <lifang@umn.edu>, "崔杰" <jiecui@wh.iov.cn></jiecui@wh.iov.cn></lifang@umn.edu>		
抄送:		
主题: Fw: Nature Reviews Microbiology: Article PDF and Online Survey		
李放、崔杰,		

我们的综述文章发表了。

如果你们发现有些文献的引用有点奇怪,我在这里向你们道歉。在我最后校稿的时候我发现有些 文献的引用"掉包了",我猜想应该是我用EndNote重新组织文献的时候出现的失误。我虽然做了补救,但可能还有一些引用不是百分之百和你们最初提交的稿件相对应。

谢谢你们对这篇文章的贡献,希望有机会继续合作!

正丽

SHI Zhengli, Ph. D Senior Scientist & Professor Wuhan Institute of Virology, Chinese Academy of Sciences 44 Xiao Hong Shan 430071 Wuhan, Hubei China Tel & Fax: (0086) 27 87197240 Email: <u>zlshi@wh.iov.cn</u>

From: Georgia Francis Date: 2018-12-10 23:16 To: zlshi@wh.iov.cn Subject: Nature Reviews Microbiology: Article PDF and Online Survey Dear Zheng-Li,

I hope you're well? I am delighted to inform you that the article you wrote for Nature Reviews Microbiology has now been published online. It can be accessed by our online subscribers.

Please find a PDF of the final paper attached. A print copy in which the article appears will be sent to you by post.

To thank you for contributing to our journal, we will be proceeding to set you up with a complimentary one year online subscription to our journal. You will receive details regarding this soon.

As we value contributions such as yours, we are always looking for ways to improve our editorial and production practice. Therefore we would be most grateful if you could do feedback on your experience from your manuscript's acceptance, right through to publication via our online survey at: https://springernature.eu.qualtrics.com/SE/?SID=SV\_3rQyjqgyxE7pSrH&Source=4&MS=NRMICRO-17-293

If you missed the first survey, which addressed your experience of working with the editorial and art teams up to the point of article acceptance, please find it here: https://springernature.eu.qualtrics.com/SE/?SID=SV\_bqJMEU7RAZMQaBn&Source=4&MS=NRMICRO-17-293

If you wish to order reprints of your article, please visit our online ordering page at: <a href="http://www.nature.com/reprints/index.html">http://www.nature.com/reprints/index.html</a>

Once again, thank you for all your efforts in preparing the article. I hope that you are pleased with the final version.

If you have any questions, please don't hesitate to get in touch.

Best wishes, Georgia

Georgia Francis Senior Editorial Assistant Nature Reviews | BioPharma Dealmakers Nature Research 4 Crinan Street London N1 9XW T: +44 207 0144294 E: georgia.francis@nature.com nature.com

---

---

Visitor address: Porters Gate Reception, Wharfdale Road, London, UK

Nature Research is a flagship portfolio of journals, products and services, including *Nature* and the Nature-branded journals. Nature Research is part of Springer Nature, one of the world's leading global research, educational and professional publishers.

DISCLAIMER: This e-mail is confidential and should not be used by anyone who is not the original intended recipient. If you have received this e-mail in error please inform the sender and delete it from your mailbox or any other storage mechanism. Springer Nature Limited does not accept liability for any statements made which are clearly the sender's own and not expressly made on behalf of Springer Nature Ltd or one of their agents.

Please note that Springer Nature Limited and their agents and affiliates do not accept any responsibility for viruses or malware that may be contained in this e-mail or its attachments and it is your responsibility to scan the e-mail and attachments (if any).

## Re: Fw: Nature Reviews Microbiology: Article PDF and Online Survey

From:	Fang Li <lifang@umn.edu></lifang@umn.edu>
То:	Zhengli Shi <zlshi@wh.iov.cn></zlshi@wh.iov.cn>
Cc:	jiecui <jiecui@wh.iov.cn></jiecui@wh.iov.cn>
Sent:	December 11, 2018 9:07:38 AM CST

Thanks, Zhengli.

Cheers, Fang

On Mon, Dec 10, 2018 at 6:44 PM zlshi <<u>zlshi@wh.iov.cn</u>> wrote: 李放、崔杰,

我们的综述文章发表了。

如果你们发现有些文献的引用有点奇怪,我在这里向你们道歉。在我最后校稿的时候我发现有些 文献的引用"掉包了",我猜想应该是我用EndNote重新组织文献的时候出现的失误。我虽然做了补救,但可能还有一些引用不是百分之百和你们最初提交的稿件相对应。

谢谢你们对这篇文章的贡献,希望有机会继续合作!

正丽

SHI Zhengli, Ph. D
Senior Scientist & Professor
Wuhan Institute of Virology, Chinese Academy of Sciences
44 Xiao Hong Shan
430071 Wuhan, Hubei
China
Tel & Fax: (0086) 27 87197240
Email: zlshi@wh.iov.cn

From: <u>Georgia Francis</u> Date: 2018-12-10 23:16 To: <u>zlshi@wh.iov.cn</u> Subject: Nature Reviews Microbiology: Article PDF and Online Survey Dear Zheng-Li,

I hope you're well? I am delighted to inform you that the article you wrote for Nature Reviews Microbiology has now been published online. It can be accessed by our online subscribers.

Please find a PDF of the final paper attached. A print copy in which the article appears will be sent to you by post.

To thank you for contributing to our journal, we will be proceeding to set you up with a complimentary one year online subscription to our journal. You will receive details regarding this soon.

As we value contributions such as yours, we are always looking for ways to improve our editorial and production practice. Therefore we would be most grateful if you could do feedback on your experience from your manuscript's acceptance, right through to publication via our online survey at: <a href="https://springernature.eu.qualtrics.com/SE/?SID=SV\_3rQyjqgyxE7pSrH&Source=4&MS=NRMICRO-17-293">https://springernature.eu.qualtrics.com/SE/?SID=SV\_3rQyjqgyxE7pSrH&Source=4&MS=NRMICRO-17-293</a>

If you missed the first survey, which addressed your experience of working with the editorial and art teams up to the point of article acceptance, please find it here: <u>https://springernature.eu.qualtrics.com/SE/?SID=SV\_bqJMEU7RAZMQaBn&Source=4&MS=NRMICRO-17-293</u>

If you wish to order reprints of your article, please visit our online ordering page at: <a href="http://www.nature.com/reprints/index.html">http://www.nature.com/reprints/index.html</a>

Once again, thank you for all your efforts in preparing the article. I hope that you are pleased with the final version.

If you have any questions, please don't hesitate to get in touch.

Best wishes, Georgia

Georgia Francis Senior Editorial Assistant Nature Reviews | BioPharma Dealmakers Nature Research

4 Crinan Street London N1 9XW T: +44 207 0144294 E: georgia.francis@nature.com nature.com

----

Visitor address: Porters Gate Reception, Wharfdale Road, London, UK

Nature Research is a flagship portfolio of journals, products and services, including *Nature* and the Nature-branded journals. Nature Research is part of Springer Nature, one of the world's leading global research, educational and professional publishers.

DISCLAIMER: This e-mail is confidential and should not be used by anyone who is not the original intended recipient. If you have received this e-mail in error please inform the sender and delete it from your mailbox or any other storage mechanism. Springer Nature Limited does not accept liability for any statements made which are clearly the sender's own and not expressly made on behalf of Springer Nature Ltd or one of their agents.

Please note that Springer Nature Limited and their agents and affiliates do not accept any responsibility for viruses or malware that may be contained in this e-mail or its attachments and it is your responsibility to scan the e-mail and attachments (if any).

Fang Li, Ph.D. Associate Professor Department of Veterinary and Biomedical Sciences University of Minnesota Twin Cities 612-625-6149, <u>lifang@umn.edu</u> <u>http://www.msi.umn.edu/~lifang</u>

# RE: New York Blood Center, Inc.; Your Ref. NYBC684; Our Ref. 44682-0005P01; Request for Assignments

From:	Du, Lanying <ldu@nybc.org></ldu@nybc.org>
То:	Edelmann, Lambert <ledelmann@nybc.org></ledelmann@nybc.org>
Cc:	Fang Li <lifang@umn.edu></lifang@umn.edu>
Sent:	December 12, 2018 2:56:43 PM CST
Received:	December 12, 2018 2:56:57 PM CST
Attachments:	Fang Li Assignment.pdf

Thanks Lambert. We will do soon.

I have cc'ed Fang in this email. He will sign the attached assignment and send it to you.

Best, Lanying

From: Edelmann, Lambert
Sent: Wednesday, December 12, 2018 3:50 PM
To: Du, Lanying <LDu@nybc.org>; Tai, Wanbo <WTai@nybc.org>
Subject: FW: New York Blood Center, Inc.; Your Ref. NYBC684; Our Ref. 44682-0005P01; Request for Assignments

### Lanying,

Can you please sign with Channet the attached assignment and please have Wanbo and Fang do the same. I do not see Fang Li's email, please forward it for me. Thank you.

Let me know if you have questions,

### Lambert

From: Cathy O'Brien <<u>OBrien@fr.com</u>>
Sent: Wednesday, December 12, 2018 3:41 PM
To: Edelmann, Lambert <<u>LEdelmann@nybc.org</u>>
Cc: Vasily Ignatenko <<u>ignatenko@fr.com</u>>; Teresa Lavoie <<u>lavoie@fr.com</u>>; APS Outgoing <<u>APSO@fr.com</u>>
Subject: New York Blood Center, Inc.; Your Ref. NYBC684; Our Ref. 44682-0005P01; Request for Assignments

Re: SUBUNIT VACCINESApplicant:New York Blood Center, Inc. et al.Application No.:62/751,470Filing Date:October 26, 2018Country:United StatesYour Ref.:NYBC684Our Ref.:44682-0005P01

Dear Lambert:

This is a follow-up to my message of November 16, 2018.

Attached are additional copies of the Assignments regarding the above-referenced application. The Assignments should be signed and dated by each inventor in the presence of two witnesses, who should sign and date where indicated. The company official should also sign at the bottom of the form where indicated.

Kindly return the Assignments to us by email at your earliest opportunity for recordation in the U.S. Patent and Trademark Office.

If you have any questions, please do not hesitate to contact us.

Best regards, Cathy

Cathy O'Brien :: US & Foreign Patent Paralegal/Case Manager :: Fish & Richardson P.C. One Marina Park Drive, Boston, MA 02210-1878 Direct: 617 956 5982 :: Main: 617 542 5070 :: Fax: 617 542 8906 :: fr.com

Please copy apsi@fr.com on all patent and trademark email correspondence.

## LIFESAVING INNOVATION SINCE 1964

Donate Blood | Volunteer | Support NYBC

This email transmission and any documents, files or previous email messages attached to it may contain information that is confidential or legally privileged. If you are not the intended recipient or a person responsible for delivering this transmission to the intended recipient, you are hereby notified that you must not read this transmission and that any disclosure, copying, printing, distribution or use of this transmission is strictly prohibited. If you have received this transmission in error, please immediately notify the sender by telephone or return email and delete the original transmission and its attachments without reading or saving in any manner.

# Re: New York Blood Center, Inc.; Your Ref. NYBC684; Our Ref. 44682-0005P01; Request for Assignments

From:	Fang Li <lifang@umn.edu></lifang@umn.edu>
To:	Du, Lanying <ldu@nybc.org></ldu@nybc.org>
Sent:	December 14, 2018 3:48:13 PM CST
又要签什么字啊?	

On Wed, Dec 12, 2018 at 2:56 PM Du, Lanying <<u>LDu@nybc.org</u>> wrote:

Thanks Lambert. We will do soon.

I have cc'ed Fang in this email. He will sign the attached assignment and send it to you.

Best,

Lanying

From: Edelmann, Lambert Sent: Wednesday, December 12, 2018 3:50 PM To: Du, Lanying <<u>LDu@nybc.org</u>>; Tai, Wanbo <<u>WTai@nybc.org</u>> Subject: FW: New York Blood Center, Inc.; Your Ref. NYBC684; Our Ref. 44682-0005P01; Request for Assignments

Lanying,

Can you please sign with Channet the attached assignment and please have Wanbo and Fang do the same. I do not see Fang Li's email, please forward it for me. Thank you.

Let me know if you have questions,

Lambert

From: Cathy O'Brien <<u>OBrien@fr.com</u>>

Sent: Wednesday, December 12, 2018 3:41 PM

To: Edelmann, Lambert <<u>LEdelmann@nybc.org</u>>

**Cc:** Vasily Ignatenko <<u>ignatenko@fr.com</u>>; Teresa Lavoie <<u>lavoie@fr.com</u>>; APS Outgoing <<u>APSO@fr.com</u>>

**Subject:** New York Blood Center, Inc.; Your Ref. NYBC684; Our Ref. 44682-0005P01; Request for Assignments

## Re: SUBUNIT VACCINES

Applicant: New York Blood Center, Inc. et al.

Application No.: 62/751,470

Filing Date: October 26, 2018

Country: United States

Your Ref.: NYBC684

Our Ref.: 44682-0005P01

Dear Lambert:

This is a follow-up to my message of November 16, 2018.

Attached are additional copies of the Assignments regarding the above-referenced application. The Assignments should be signed and dated by each inventor in the presence of two witnesses, who should sign and date where indicated. The company official should also sign at the bottom of the form where indicated.

Kindly return the Assignments to us by email at your earliest opportunity for recordation in the U.S. Patent and Trademark Office.

If you have any questions, please do not hesitate to contact us.

Best regards,

Cathy

**Cathy O'Brien ::** US & Foreign Patent Paralegal/Case Manager **::** Fish & Richardson P.C. One Marina Park Drive, Boston, MA 02210-1878 Direct: 617 956 5982 **::** Main: 617 542 5070 **::** Fax: 617 542 8906 **::** <u>fr.com</u>

Please copy apsi@fr.com on all patent and trademark email correspondence.

#### 

This email message is for the sole use of the intended recipient(s) and may contain confidential and privileged information. Any unauthorized use or disclosure is prohibited. If you are not the intended recipient, please contact the sender by reply email and destroy all copies of the original message.

## LIFESAVING INNOVATION SINCE 1964

#### Donate Blood | Volunteer | Support NYBC

This email transmission and any documents, files or previous email messages attached to it may contain information that is confidential or legally privileged. If you are not the intended recipient or a person responsible for delivering this transmission to the intended recipient, you are hereby notified that you must not read this transmission and that any disclosure, copying, printing, distribution or use of this transmission is strictly prohibited. If you have received this transmission in error, please immediately notify the sender by telephone or return email and delete the original transmission and its attachments without reading or saving in any manner.

--

Fang Li, Ph.D. Associate Professor Department of Veterinary and Biomedical Sciences University of Minnesota Twin Cities 612-625-6149, <u>lifang@umn.edu</u> <u>http://www.msi.umn.edu/~lifang</u>

# Re: New York Blood Center, Inc.; Your Ref. NYBC684; Our Ref. 44682-0005P01; Request for Assignments

From:Fang Li fang@umn.edu>To:Du, Lanying <LDu@nybc.org>Sent:December 14, 2018 4:00:08 PM CST

"Signed by two witnesses and your university"什么意思?

On Fri, Dec 14, 2018 at 3:51 PM Du, Lanying <<u>LDu@nybc.org</u>> wrote:

Patent for ZIKV vaccines. Signed by two witnesses and your university.

From: Fang Li <<u>lifang@umn.edu</u>> Sent: Friday, December 14, 2018 4:48 PM To: Du, Lanying <<u>LDu@nybc.org</u>> Subject: Re: New York Blood Center, Inc.; Your Ref. NYBC684; Our Ref. 44682-0005P01; Request for Assignments

又要签什么字啊?

On Wed, Dec 12, 2018 at 2:56 PM Du, Lanying <<u>LDu@nybc.org</u>> wrote:

Thanks Lambert. We will do soon.

I have cc'ed Fang in this email. He will sign the attached assignment and send it to you.

Best,

Lanying

From: Edelmann, Lambert
Sent: Wednesday, December 12, 2018 3:50 PM
To: Du, Lanying <<u>LDu@nybc.org</u>>; Tai, Wanbo <<u>WTai@nybc.org</u>>
Subject: FW: New York Blood Center, Inc.; Your Ref. NYBC684; Our Ref. 44682-0005P01; Request for Assignments

Lanying,

Can you please sign with Channet the attached assignment and please have Wanbo and Fang do the same. I do not see Fang Li's email, please forward it for me. Thank you.

Let me know if you have questions,

Lambert

From: Cathy O'Brien <<u>OBrien@fr.com</u>> Sent: Wednesday, December 12, 2018 3:41 PM To: Edelmann, Lambert <<u>LEdelmann@nybc.org</u>> Cc: Vasily Ignatenko <<u>ignatenko@fr.com</u>>; Teresa Lavoie <<u>lavoie@fr.com</u>>; APS Outgoing <<u>APSO@fr.com</u>> Subject: New York Blood Center, Inc.; Your Ref. NYBC684; Our Ref. 44682-0005P01; Request for Assignments

**Re: SUBUNIT VACCINES** 

Applicant: New York Blood Center, Inc. et al.

Application No.: 62/751,470

Filing Date: October 26, 2018

Country: United States

Your Ref.: NYBC684

Our Ref.: 44682-0005P01

Dear Lambert:

This is a follow-up to my message of November 16, 2018.

Attached are additional copies of the Assignments regarding the above-referenced application. The Assignments should be signed and dated by each inventor in the presence of two witnesses, who should sign and date where indicated. The company official should also sign at the bottom of the form where indicated.

Kindly return the Assignments to us by email at your earliest opportunity for recordation in the U.S. Patent and Trademark Office.

If you have any questions, please do not hesitate to contact us.

Best regards,

Cathy

## Cathy O'Brien :: US & Foreign Patent Paralegal/Case Manager :: Fish & Richardson P.C. One Marina Park Drive, Boston, MA 02210-1878 Direct: 617 956 5982 :: Main: 617 542 5070 :: Fax: 617 542 8906 :: fr.com

Please copy apsi@fr.com on all patent and trademark email correspondence.

# LIFESAVING INNOVATION SINCE 1964



#### Donate Blood | Volunteer | Support NYBC

This email transmission and any documents, files or previous email messages attached to it may contain information that is confidential or legally privileged. If you are not the intended recipient or a person responsible for delivering this transmission to the intended recipient, you are hereby notified that you must not read this transmission and that any disclosure, copying, printing, distribution or use of this transmission is strictly prohibited. If you have received this transmission in error, please immediately notify the sender by telephone or return email and delete the original transmission and its attachments without reading or saving in any manner.

--

Fang Li, Ph.D. Associate Professor Department of Veterinary and Biomedical Sciences University of Minnesota Twin Cities 612-625-6149, <u>lifang@umn.edu</u> <u>http://www.msi.umn.edu/~lifang</u>

# RE: New York Blood Center, Inc.; Your Ref. NYBC684; Our Ref. 44682-0005P01; Request for Assignments

From:	Du, Lanying <ldu@nybc.org></ldu@nybc.org>
То:	Fang Li <lifang@umn.edu></lifang@umn.edu>
Sent:	December 14, 2018 4:02:52 PM CST
Received:	December 14, 2018 4:03:03 PM CST
Attachments:	Signed assignment_Du.pdf

See attached example. The bottom part needs to be signed by your university.

From: Fang Li Friday, December 14, 2018 5:00 PM
To: Du, Lanying <LDu@nybc.org>
Subject: Re: New York Blood Center, Inc.; Your Ref. NYBC684; Our Ref. 44682-0005P01; Request for Assignments

"Signed by two witnesses and your university"什么意思?

On Fri, Dec 14, 2018 at 3:51 PM Du, Lanying <<u>LDu@nybc.org</u>> wrote:

Patent for ZIKV vaccines. Signed by two witnesses and your university.

From: Fang Li <<u>lifang@umn.edu</u>>
Sent: Friday, December 14, 2018 4:48 PM
To: Du, Lanying <<u>LDu@nybc.org</u>>
Subject: Re: New York Blood Center, Inc.; Your Ref. NYBC684; Our Ref. 44682-0005P01; Request for Assignments

又要签什么字啊?

On Wed, Dec 12, 2018 at 2:56 PM Du, Lanying <<u>LDu@nybc.org</u>> wrote:

Thanks Lambert. We will do soon.

I have cc'ed Fang in this email. He will sign the attached assignment and send it to you.

Best, Lanying

From: Edelmann, Lambert

Sent: Wednesday, December 12, 2018 3:50 PM
To: Du, Lanying <<u>LDu@nybc.org</u>>; Tai, Wanbo <<u>WTai@nybc.org</u>>
Subject: FW: New York Blood Center, Inc.; Your Ref. NYBC684; Our Ref. 44682-0005P01; Request for Assignments

Lanying,

Can you please sign with Channet the attached assignment and please have Wanbo and Fang do the same. I do not see Fang Li's email, please forward it for me. Thank you.

Let me know if you have questions,

#### Lambert

From: Cathy O'Brien <<u>OBrien@fr.com</u>> Sent: Wednesday, December 12, 2018 3:41 PM To: Edelmann, Lambert <<u>LEdelmann@nybc.org</u>> **Cc:** Vasily Ignatenko <<u>ignatenko@fr.com</u>>; Teresa Lavoie <<u>lavoie@fr.com</u>>; APS Outgoing <<u>APSO@fr.com</u>> **Subject:** New York Blood Center, Inc.; Your Ref. NYBC684; Our Ref. 44682-0005P01; Request for Assignments

**Re: SUBUNIT VACCINES** 

Applicant:New York Blood Center, Inc. et al.Application No.:62/751,470Filing Date:October 26, 2018Country:United StatesYour Ref.:NYBC684

Our Ref.: 44682-0005P01

Dear Lambert:

This is a follow-up to my message of November 16, 2018.

Attached are additional copies of the Assignments regarding the above-referenced application. The Assignments should be signed and dated by each inventor in the presence of two witnesses, who should sign and date where indicated. The company official should also sign at the bottom of the form where indicated.

Kindly return the Assignments to us by email at your earliest opportunity for recordation in the U.S. Patent and Trademark Office.

If you have any questions, please do not hesitate to contact us.

Best regards, Cathy

Cathy O'Brien :: US & Foreign Patent Paralegal/Case Manager :: Fish & Richardson P.C. One Marina Park Drive, Boston, MA 02210-1878 Direct: 617 956 5982 :: Main: 617 542 5070 :: Fax: 617 542 8906 :: <u>fr.com</u>

Please copy <u>apsi@fr.com</u> on all patent and trademark email correspondence.

## LIFESAVING INNOVATION SINCE 1964

Donate Blood | Volunteer | Support NYBC

This email transmission and any documents, files or previous email messages attached to it may contain information that is confidential or legally privileged. If you are not the intended recipient or a person responsible for delivering this transmission to the intended recipient, you are hereby notified that you must not read this transmission and that any disclosure, copying, printing, distribution or use of this transmission is strictly prohibited. If you have received this transmission in error, please

immediately notify the sender by telephone or return email and delete the original transmission and its attachments without reading or saving in any manner.

Fang Li, Ph.D. Associate Professor Department of Veterinary and Biomedical Sciences University of Minnesota Twin Cities 612-625-6149, <u>lifang@umn.edu</u> <u>http://www.msi.umn.edu/~lifang</u>

Fang Li, Ph.D. Associate Professor Department of Veterinary and Biomedical Sciences University of Minnesota Twin Cities 612-625-6149, <u>lifang@umn.edu</u> <u>http://www.msi.umn.edu/~lifang</u>

# Re: New York Blood Center, Inc.; Your Ref. NYBC684; Our Ref. 44682-0005P01; Request for Assignments

From:Fang Li <lifang@umn.edu>To:Du, Lanying <LDu@nybc.org>Sent:December 14, 2018 4:03:45 PM CST

学校随便找两个人就可以?

On Fri, Dec 14, 2018 at 4:03 PM Du, Lanying <<u>LDu@nybc.org</u>> wrote:

See attached example. The bottom part needs to be signed by your university.

From: Fang Li <<u>lifang@umn.edu</u>> Sent: Friday, December 14, 2018 5:00 PM To: Du, Lanying <<u>LDu@nybc.org</u>> Subject: Re: New York Blood Center, Inc.; Your Ref. NYBC684; Our Ref. 44682-0005P01; Request for Assignments

"Signed by two witnesses and your university"什么意思?

On Fri, Dec 14, 2018 at 3:51 PM Du, Lanying <<u>LDu@nybc.org</u>> wrote:

Patent for ZIKV vaccines. Signed by two witnesses and your university.

From: Fang Li <<u>lifang@umn.edu</u>> Sent: Friday, December 14, 2018 4:48 PM To: Du, Lanying <<u>LDu@nybc.org</u>> Subject: Re: New York Blood Center, Inc.; Your Ref. NYBC684; Our Ref. 44682-0005P01; Request for Assignments

又要签什么字啊?

On Wed, Dec 12, 2018 at 2:56 PM Du, Lanying <<u>LDu@nybc.org</u>> wrote:

Thanks Lambert. We will do soon.

I have cc'ed Fang in this email. He will sign the attached assignment and send it to you.

Best,

Lanying

From: Edelmann, Lambert Sent: Wednesday, December 12, 2018 3:50 PM To: Du, Lanying <<u>LDu@nybc.org</u>>; Tai, Wanbo <<u>WTai@nybc.org</u>> Subject: FW: New York Blood Center, Inc.; Your Ref. NYBC684; Our Ref. 44682-0005P01; Request for Assignments

Lanying,

Can you please sign with Channet the attached assignment and please have Wanbo and Fang do the same. I do not see Fang Li's email, please forward it for me. Thank you.

Let me know if you have questions,

Lambert

From: Cathy O'Brien <<u>OBrien@fr.com</u>>

Sent: Wednesday, December 12, 2018 3:41 PM To: Edelmann, Lambert <<u>LEdelmann@nybc.org</u>> Cc: Vasily Ignatenko <<u>ignatenko@fr.com</u>>; Teresa Lavoie <<u>lavoie@fr.com</u>>; APS Outgoing <<u>APSO@fr.com</u>> Subject: New York Blood Center, Inc.; Your Ref. NYBC684; Our Ref. 44682-0005P01; Request for Assignments

Re: SUBUNIT VACCINES

Applicant: New York Blood Center, Inc. et al.

Application No.: 62/751,470

Filing Date: October 26, 2018

Country: United States

Your Ref.: NYBC684

Our Ref.: 44682-0005P01

Dear Lambert:

This is a follow-up to my message of November 16, 2018.

Attached are additional copies of the Assignments regarding the above-referenced application. The Assignments should be signed and dated by each inventor in the presence of two witnesses, who should sign and date where indicated. The company official should also sign at the bottom of the form where indicated.

Kindly return the Assignments to us by email at your earliest opportunity for recordation in the U.S. Patent and Trademark Office.

If you have any questions, please do not hesitate to contact us.

Best regards,

Cathy

Cathy O'Brien :: US & Foreign Patent Paralegal/Case Manager :: Fish & Richardson P.C. One Marina Park Drive, Boston, MA 02210-1878 Direct: 617 956 5982 :: Main: 617 542 5070 :: Fax: 617 542 8906 :: fr.com

Please copy <u>apsi@fr.com</u> on all patent and trademark email correspondence.

## LIFESAVING INNOVATION SINCE 1964



#### Donate Blood | Volunteer | Support NYBC

This email transmission and any documents, files or previous email messages attached to it may contain information that is confidential or legally privileged. If you are not the intended recipient or a person responsible for delivering this transmission to the intended recipient, you are hereby notified that you must not read this transmission and that any disclosure, copying, printing, distribution or use of this transmission is strictly prohibited. If you have received this transmission in error, please immediately notify the sender by telephone or return email and delete the original transmission and its attachments without reading or saving in any manner.

\*\*\*\*\*

Fang Li, Ph.D. Associate Professor Department of Veterinary and Biomedical Sciences University of Minnesota Twin Cities 612-625-6149, <u>lifang@umn.edu</u> <u>http://www.msi.umn.edu/~lifang</u>

---

--

Fang Li, Ph.D. Associate Professor Department of Veterinary and Biomedical Sciences University of Minnesota Twin Cities 612-625-6149, <u>lifang@umn.edu</u> <u>http://www.msi.umn.edu/~lifang</u>

Fang Li, Ph.D. Associate Professor Department of Veterinary and Biomedical Sciences University of Minnesota Twin Cities 612-625-6149, <u>lifang@umn.edu</u> <u>http://www.msi.umn.edu/~lifang</u>

# RE: New York Blood Center, Inc.; Your Ref. NYBC684; Our Ref. 44682-0005P01; Request for Assignments

From:	Du, Lanying <ldu@nybc.org></ldu@nybc.org>		
То:	Fang Li <lifang@umn.edu></lifang@umn.edu>		
Sent:	December 14, 2018 4:07:44 PM CST		
Received:	December 14, 2018 4:07:51 PM CST		

But our forms were signed under Notarization of our center. Anyway, this form does not mention it has to be notarized.

From: Du, Lanying
Sent: Friday, December 14, 2018 5:05 PM
To: Fang Li <lifang@umn.edu>
Subject: RE: New York Blood Center, Inc.; Your Ref. NYBC684; Our Ref. 44682-0005P01; Request for Assignments

YES

From: Fang Li <<u>lifang@umn.edu</u>>
Sent: Friday, December 14, 2018 5:04 PM
To: Du, Lanying <<u>LDu@nybc.org</u>>
Subject: Re: New York Blood Center, Inc.; Your Ref. NYBC684; Our Ref. 44682-0005P01; Request for Assignments

## 学校随便找两个人就可以?

On Fri, Dec 14, 2018 at 4:03 PM Du, Lanying <<u>LDu@nybc.org</u>> wrote:

See attached example. The bottom part needs to be signed by your university.

From: Fang Li <<u>lifang@umn.edu</u>>
Sent: Friday, December 14, 2018 5:00 PM
To: Du, Lanying <<u>LDu@nybc.org</u>>
Subject: Re: New York Blood Center, Inc.; Your Ref. NYBC684; Our Ref. 44682-0005P01; Request for Assignments

"Signed by two witnesses and your university"什么意思?

On Fri, Dec 14, 2018 at 3:51 PM Du, Lanying <<u>LDu@nybc.org</u>> wrote:

Patent for ZIKV vaccines. Signed by two witnesses and your university.

From: Fang Li <<u>lifang@umn.edu</u>>
Sent: Friday, December 14, 2018 4:48 PM
To: Du, Lanying <<u>LDu@nybc.org</u>>
Subject: Re: New York Blood Center, Inc.; Your Ref. NYBC684; Our Ref. 44682-0005P01; Request for
Assignments

又要签什么字啊?

On Wed, Dec 12, 2018 at 2:56 PM Du, Lanying <<u>LDu@nybc.org</u>> wrote:

Thanks Lambert. We will do soon.

I have cc'ed Fang in this email. He will sign the attached assignment and send it to you.

Best, Lanying From: Edelmann, Lambert
Sent: Wednesday, December 12, 2018 3:50 PM
To: Du, Lanying <<u>LDu@nybc.org</u>>; Tai, Wanbo <<u>WTai@nybc.org</u>>
Subject: FW: New York Blood Center, Inc.; Your Ref. NYBC684; Our Ref. 44682-0005P01; Request for
Assignments

### Lanying,

Can you please sign with Channet the attached assignment and please have Wanbo and Fang do the same. I do not see Fang Li's email, please forward it for me. Thank you.

Let me know if you have questions,

### Lambert

From: Cathy O'Brien <<u>OBrien@fr.com</u>>
Sent: Wednesday, December 12, 2018 3:41 PM
To: Edelmann, Lambert <<u>LEdelmann@nybc.org</u>>
Cc: Vasily Ignatenko <ignatenko@fr.com
; Teresa Lavoie <<u>lavoie@fr.com</u>>; APS Outgoing <<u>APSO@fr.com</u>>
Subject: New York Blood Center, Inc.; Your Ref. NYBC684; Our Ref. 44682-0005P01; Request for Assignments

### **Re: SUBUNIT VACCINES**

Applicant:	New York Blood Center, Inc. et al.
Application No.:	62/751,470
Filing Date:	October 26, 2018
Country:	United States
Your Ref.:	NYBC684
Our Ref.:	44682-0005P01

Dear Lambert:

This is a follow-up to my message of November 16, 2018.

Attached are additional copies of the Assignments regarding the above-referenced application. The Assignments should be signed and dated by each inventor in the presence of two witnesses, who should sign and date where indicated. The company official should also sign at the bottom of the form where indicated.

Kindly return the Assignments to us by email at your earliest opportunity for recordation in the U.S. Patent and Trademark Office.

If you have any questions, please do not hesitate to contact us.

Best regards, Cathy

Cathy O'Brien :: US & Foreign Patent Paralegal/Case Manager :: Fish & Richardson P.C. One Marina Park Drive, Boston, MA 02210-1878 Direct: 617 956 5982 :: Main: 617 542 5070 :: Fax: 617 542 8906 :: fr.com Please copy apsi@fr.com on all patent and trademark email correspondence.

# LIFESAVING INNOVATION SINCE 1964

#### Donate Blood | Volunteer | Support NYBC

This email transmission and any documents, files or previous email messages attached to it may contain information that is confidential or legally privileged. If you are not the intended recipient or a person responsible for delivering this transmission to the intended recipient, you are hereby notified that you must not read this transmission and that any disclosure, copying, printing, distribution or use of this transmission is strictly prohibited. If you have received this transmission in error, please immediately notify the sender by telephone or return email and delete the original transmission and its attachments without reading or saving in any manner.

Fang Li, Ph.D. Associate Professor Department of Veterinary and Biomedical Sciences University of Minnesota Twin Cities 612-625-6149, <u>lifang@umn.edu</u> <u>http://www.msi.umn.edu/~lifang</u>

Fang Li, Ph.D. Associate Professor Department of Veterinary and Biomedical Sciences University of Minnesota Twin Cities 612-625-6149, <u>lifang@umn.edu</u> <u>http://www.msi.umn.edu/~lifang</u>

Fang Li, Ph.D. Associate Professor Department of Veterinary and Biomedical Sciences University of Minnesota Twin Cities 612-625-6149, <u>lifang@umn.edu</u> <u>http://www.msi.umn.edu/~lifang</u>

# Re: Subaward NYBC to University of Minnesota PO NYB1001719 for Dr. Li

From:	Brett Carlson <carls234@umn.edu></carls234@umn.edu>
То:	Walton, Theresa <twalton@nybc.org></twalton@nybc.org>
Cc:	Fang Li <lifang@umn.edu>, Du, Lanying <ldu@nybc.org>, Anne M Mockovak-1 <a-mock@umn.edu>, Mathis, Kenneth <kmathis@nybc.org>, Ross, Deborah <dross2@nybc.org>, Greene, Barry <bgreene@nybc.org></bgreene@nybc.org></dross2@nybc.org></kmathis@nybc.org></a-mock@umn.edu></ldu@nybc.org></lifang@umn.edu>
Sent:	December 19, 2018 11:57:38 AM CST
Received:	December 19, 2018 11:57:45 AM CST
Attachments:	Purchase Order -NYB1001719- University of Minnesota - Dec. 2018.pdf

Hi Theresa,

The terms of the subaward agreement were agreed to by both parties, not the terms of this PO which conflict with the agreement. $i_{i_1}i_{i_2}$  The PO should be referencing the terms of the agreement. $i_{i_2}i_{i_2}$  Please amend the PO and send it to my attention.

Thanks,

#### Brett

```
Brett Carlson
Sr. Grant & Contract Administrator
University of Minnesota
Office of Sponsored Projects Administration
450 McNamara Alumni Center
200 Oak Street SE
Minneapolis, MN 55455
Phone: 612-626-7441
Fax: 612-624-4843
```

On 12/19/2018 9:51 AM, Walton, Theresa wrote:

```
Good Morning Brett,
```

ïż½

The Purchase Order for subaward from NYBC to University of Minnesota under NIH grant 1R01AI139092-01 entitled "Structure-based design of coronavirus subunit vaccines" with Dr Li �is attached. Please be sure to reference PO NYB1001719 on all vouchers specifically linked to project period 05/21/2018-04/30/2019 to avoid any processing delays. All vouchers are to **be submitted no later than 30 days after the last day of the month** and shall be sent to APINVOICES@nybc.org.

Please let us know if you have any questions at this time.

ii الع ii الع ii الع Thanks, Theresa R. Walton, MPA Manager, Grants & Contract Proposals ii الع Office of Sponsored Programs New York Blood Center 310 East 67th Street New York, NY 10065 T: 212-570-3150 twalton@nybc.org

ïż½

## LIFESAVING INNOVATION SINCE 1964

 $\vec{i}_{\dot{\xi}}^{1/2}\vec{i}_{\dot{\xi}}^{1/2} = \vec{i}_{\dot{\xi}}^{1/2} \vec{i}_{\dot{\xi}}^{1/2} = \vec{i}_{\dot{\xi}}^{1/2} \vec{i}_{\dot{\xi}}^{1/2} = \vec{i}_{\dot{\xi}}^{1/2} \vec{i}_{\dot{\xi}}^{1/2}$ Donate Blood | Volunteer | Support NYBC

This email transmission and any documents, files or previous email messages attached to it may contain information that is confidential or legally privileged. If you are not the intended recipient or a person responsible for delivering this transmission to the intended recipient, you are hereby notified that you must not read this transmission and that any disclosure, copying, printing, distribution or use of this transmission is strictly prohibited. If you have received this transmission in error, please immediately notify the sender by telephone or return email and delete the original transmission and its attachments without reading or saving in any manner.

## 1. Purchase Order -NYB1001719- University of Minnesota - Dec. 2018.pdf

Type:application/pdfSize:65 KB (67,539 bytes)

# ▲ New York Blood Center

# Purchase Order NYB1001719

Supplier Details:

Company REGENTS OF THE UNIVERSITY OF MINNESOTA Contact Address 450 McNAMARA ALUMNI CENTER 200 Oak St SEOffice of Sponsored ProjectsADMINISTRATION MINNEAPOLIS, MN 554552070 Inside Deliveries Only 9 A.M-5 P.M MON THRU FRIDAY

Submit your response to:

Company	New York Blood Center	
Contact	Migdali Gonzalez	
Address	310 East 67 Street	
	New York, NY	
	10065	
Phone	212-570-3297	
Fax	212-879-0979	
E-mail	MGonzalez@nybc.org	

Please review the Purchase Order attached and the associated Terms of Sale.

r NYB1001719	Order
18-DEC-2018	Order Date
r 0	Change Order
18-DEC-2018	Change Order Date
ו 0	Revision
184,600.00 USD	Ordered

Sold To	New York Blood Center 310 East 67 Street New York, NY 10065	Supplier	REGENTS OF THE UNIVERSITY OF MINNESOTA 450 MCNAMARA ALUMNI CENTER 200 Oak St SEOffice of Sponsored ProjectsADMINISTRATION MINNEAPOLIS, MN 554552070
Bill To	New York Blood Center EMAIL: <u>apinvoices@nybc.org</u>	Ship To	310 EAST 67TH. STREET NEW YORK, NY 10065 United States

Notes USD = US Dollar

Customer Account Number Payment Terms Freight Terms FOB Supplier Number **Shipping Method** 12275 Immediate Confirm To **Deliver To Contact** Migdali Gonzalez **Deborah Ross** E-mailDRoss2@nybc.org Line Item Price Quantity UOM Ordered Taxable Subcontract Agreement 184,600.00 184,600.00 1 between - University of Minnesota and NYBC. NIH grant 1R01AI139092-01. Project Period: May 21, 2018 to April 30, 2019. Amount: \$184,600. NYBC No. VIM-NIH554. Notes VIM-NIH554 -This Subcontract Agreement between the New York Blood Center, Inc. and University of Minnesota for work and services to be performed under NIH grant 1R01Al139092-01 entitled "Structure-based design of coronavirus subunit vaccines". Dr. Fang Li of University of Minnesota will collaborate with NYBC's Dr. Lanying Du. Performance Period: 5/21/2018 through 4/30/2019. The total cost authorized is \$184,600 which includes indirect cost. Vouchers are to be submitted monthly referencing this Purchase Order Number and shall be sent to APINVOICES@nybc.org. NYBC Number: VIM-NIH554. Attn: Accounts Payable, New York Blood Center, 310 E. 67th Street, New York, NY 10065 Promised 12/24/18 Requested 12/24/18 Requested and Promised Dates correspond to the date of arrival at the Ship-to Location. Line Total 184,600.00

Line Item	Price	Quantity	UOM	Ordered Taxable
			Total	184,600.00

PLEASE NOTE: The Terms of Sale set forth at the conclusion hereof apply to this Purchase Order. If, for any reason, the face of this Purchase Order has been transmitted or otherwise supplied to you without the Terms of Sale, you are nonetheless charged with notice thereof and such Terms of Sale nonetheless apply to this Purchase Order. Please contact New York Blood Center at the Telephone number indicated to obtain a copy of such Terms of Sale.

ل س ال

Authorized Signature

#### TERMS OF SALE

NEW YORK BLOOD CENTER, INC. ("Buyer") hereby offers to purchase the goods, products, work and/or services specified on the face of this Purchase Order (such goods, products, work and/or services, collectively, the "Goods", and this Purchase Order, the "Order") from the person, firm or entity specified on the face of this Order ("Seller") on the specific terms and conditions set forth on the face hereof and the general provisions contained herein below.

1. Purchase Order. Buyer agrees to purchase the Goods only upon the terms and conditions set forth in this Order; acceptance of Buyer's offer to purchase the Goods is hereby expressly limited to the terms of this Order. Without limitation of the foregoing, Buyer hereby objects to any different and/or additional terms that Seller may heretofore have proposed and/or hereafter may propose with respect to this Order (in each case other than additional warranties of Seller) except as Buyer may expressly accept in writing. If this Order is issued pursuant to a master agreement between Seller and Buyer, the provisions of such master agreement shall apply to the Order but only to the extent so specified in such master agreement and such provisions do not contradict and are not inconsistent with this Order.

2. Acceptance Of Purchase Order. This Order is an offer to purchase, not an acceptance of any offer to sell. Such offer (and this Order) shall expire without liability unless Buyer has received written acceptance thereof by Seller within [five] ([5]) business days of the date of this Order (or within such shorter period of time as may be specified on the face of this Order). Acceptance is limited to the terms stated herein.

3. Cancellation. This Order may be cancelled at any time in part or in full prior to the acceptance by Buyer of any of the Goods, at no cost or obligation.

4. Packing And Marking. Seller shall securely and adequately pack the Goods (to the extent applicable, in conformance with Buyer's instructions and the requirements of the carrier). Seller shall separately number all packages or containers, showing the corresponding numbers on the invoices. An itemized packing slip bearing this Order number shall be placed in each package or container.

5. Risk Of Loss, Shipping. Unless otherwise specified on the face of this Order, the Goods shall be delivered to Buyer F.O.B. Buyer's facility at the address (and otherwise in accordance with the delivery instructions) specified on the face of this Order. Seller shall retain title to and risk of loss or damage to all Goods to be delivered hereunder until completion of delivery of the Goods to Buyer at such specified delivery point (at which time such title and risk of loss shall (subject to clause (4) of Section 2-401, and clauses (1) and (2) of Section 2-510, of the New York Uniform Commercial Code – Sales ("New York UCC")) pass to Buyer. Timely delivery of Goods is of the essence of this Order. If any Goods are not delivered by the delivery date specified on the face of this Order (or within a reasonable period of time if no such date is specified), Buyer may (without limiting any of its other rights or remedies) refuse to accept the Goods and cancel this Order. In the event this Order involves deliveries in installments, Seller's failure to deliver one installment at the time and place specified herein shall be deemed a breach with respect to the remaining installments. Acceptance of late deliveries shall not be deemed a waiver of Buyer's right to hold Seller liable for any loss or damage resulting therefrom, nor shall such acceptance act as a modification of Seller's obligation to make future deliveries in accordance with the delivery schedule. Buyer reserves the right to refuse acceptance of deliveries made (i) prior to the delivery date specified on the face of this Order, or (ii) other than during the regular business hours specified on the face of this Order.

6. Inspection And Acceptance Of Delivery. All Goods will be received subject to Buyer's right of inspection and testing, and acceptance or rejection, within a reasonable period of time (in any event, not less than three (3) business days) after delivery. Payment for Goods will not in any event constitute acceptance thereof. Buyer may reject any Goods which do not fully conform to this Order (including without limitation conformance to all warranties of Seller set forth in or otherwise applicable to this Order) or which are otherwise defective and may return such rejected Goods to Seller at Seller's risk and expense and, in addition to other rights, Buyer may charge Seller all expenses of unpacking, examining, repacking and reshipping such Goods. Seller shall not have the right to send any replacements for, or otherwise cure, rejected Goods unless approved in advance by Buyer in writing, but Seller shall promptly do so upon Buyer's request. No delay or failure to inspect or test or failure to discover any defect or non-conformance shall relieve Seller of any of its warranties set forth in or otherwise applicable to this Order calls for delivery in installments, Buyer's rights of rejection set forth under this Order, or otherwise provided under the New York UCC, shall apply in relation to each installment regardless of whether or not the non-conformity substantially impairs the value of such installment and regardless of whether or not the non-conformity substantially impairs the value of such installment and regardless of whether or not the non-conformity substantially impairs the value of such installment and regardless of whether or not the non-conformity substantially impairs the value of such installment and regardless of whether or not the non-conformity can be cured. Nothing in this Order limits Buyer's right under the New York UCC to revoke any acceptance of the Goods or any portion thereof.

7. Prices, Invoicing. Unless (and except only to the extent) otherwise provided on the face of this Order, the pricing for the Goods set forth on the face of this Order is a delivered, all-inclusive price and, without limitation of the foregoing, includes (i) any federal, state or local sales tax or other tax or duty which is imposed upon the sale, performance and/or delivery of the Goods to Buyer and (ii) all charges for packaging, storage, shipping and (to the extent applicable) insurance. A separate invoice shall be issued for each shipment. 8. Payment. Invoices must be emailed to apinvoices@nybc.org referencing the purchase order number. Seller will not invoice Buyer for any goods prior to delivery thereof (or, if later, the delivery date specified on the face of this order). Unless and to the extent otherwise specified on the face of this order, payment will be made in US dollars and payment will be due (subject to the other terms of this order) within 60 days (measured from the Invoice date to the date invoice is due (or Buyer otherwise makes payment). Alternatively, seller may choose to participate in NYBC's American Express Buyer Initiated Payments ("BIP") program for expedited invoice payment in 30 Days. For information on enrolling in the BIP program. Seller should contact NYBC's Account Payable

invoice payment in 30 Days. For information on enrolling in the BIP program. Seller should contact NYBC's Account Payable Department at 212-699-5170

9. Certain Warranties. In addition to, and without limitation of, Seller's standard warranty and/or service guarantee and all express and/or implied warranties pursuant to the New York UCC (all of which cumulatively shall apply), Seller warrants that the Goods will be of good and merchantable quality and free from defect in material or workmanship, will conform strictly to any specifications, drawings and/or samples specified and/or furnished by Buyer and (to the extent including any work and/or services other than the furnishing of goods) will be performed in a professional and workmanlike manner and in accordance with good commercial practice; that to the extent not manufactured pursuant to specific designs furnished by Buyer, the Goods will be free from all defects in design and will properly serve their ordinary, and any specified, purpose; that all materials, components, parts and other items incorporated in the Goods are new and of suitable quality for their ordinary, and any specified, purpose. All of the warranties specified or mentioned above

in this paragraph shall survive delivery, inspection, acceptance and payment and shall inure to the benefit of Buyer and its successors and assigns.

10. Title Warranty. Seller warrants that it will convey to Buyer good and merchantable title to the Goods supplied hereunder, free and clear of all security interests, liens or encumbrances. Seller further warrants that the sale, use, modification and/or re-sale of the Goods furnished hereunder (other than those parts of the Goods supplied or designed by Buyer) will not infringe or contribute to infringement of any intellectual property (including without limitation patent, copyright, trademark or trade secret) or intellectual property rights of any third party.

11. Compliance With Law. Seller shall, in the performance of this Order, comply with, and Seller warrants and certifies that the Goods shall meet or exceed, have been or shall be manufactured and/or performed in accordance with, and otherwise comply with, all applicable federal and state statutes, rules, regulations, standards and orders, including without limitation federal and state wage and hour and employment discrimination laws, laws relating to prices and unfair competition (including without limitation the Robinson Patman Act), the Occupational Safety and Health Act of 1970, as amended ("OSHA"), Federal Child Labor Laws, 29 CFR part 470, the Equal Employment Opportunity Provisions of Executive Order 11246, as amended, Section 503 of the Rehabilitation Act of 1973, as amended, and the Vietnam Era Veterans Readjustment Assistance Act of 1974, as amended, 38 USC 4212 (formerly 2012). All electrical equipment and/or goods must have UL as well as OSHA approval. Seller will provide, when applicable, a list of product ingredients, a Hazardous Materials Data Sheet and/or drawings and specifications of the Goods. Prior to any delivery of the Goods, Seller will advise Buyer in writing (i) of any special hazards associated with handling, storage, and use of the Goods and (ii) if the Goods or any ingredient of the Goods appears on the U.S. Department of Labor's Carcinogen List or Hazardous Data Sheet. This contractor and subcontractor shall abide by the requirements of 41 CFR 60-300.5(a). This regulation prohibits discrimination against qualified protected veterans, and requires affirmative action by covered prime contractors and subcontractors to employ and advance in employment qualified protected veterans. Federal contractors are permitted to combine all of the Equal Opportunity (EO) clauses required by 41 CFR § 60-300.5(a), 41 CFR § 60-741.5(a), and 41 CFR § 60-1.4(a) into a single, consolidated "incorporation by reference" clause (must be in bold letters) as follows: This contractor and subcontractor shall abide by the requirements of 41 CFR §§ 60-1.4(a), 60-300.5(a) and 60-741.5(a). These regulations prohibit discrimination against gualified individuals based on their status as protected veterans or individuals with disabilities, and prohibit discrimination against all individuals based on their race, color, religion, sex, or national origin. Moreover, these regulations require that covered prime contractors and subcontractors take affirmative action to employ and advance in employment individuals without regard to race, color, religion, sex, national origin, protected veteran status or disability.

12. Indemnification. Seller shall indemnify, hold harmless and defend each of Buyer, Buyer's affiliated companies, and Buyer's and Buyer's affiliated companies' respective agents, servants, successors and assigns, against any and all claims, suits, losses, damages, liabilities, costs and expenses (including without limitation reasonable attorney's fees) incurred and/or suffered by any of them attributable (in whole or in part) to, or otherwise arising out of, (i) the purchase, and/or any use and/or consumption (by any such indemnitee and/or any third party), of the Goods (or any portion thereof) and/or the performance of any work and/or services included in the Goods and/or (ii) without limitation of clause (i), (x) any breach or violation by Seller of its representations, warranties or obligations under Paragraph 10 ("Title Warranty") or 11 ("Compliance With Law") hereof and/or (y) any Recall (as defined herein below).

13. Recall of Goods. "Recall" means any recall, market withdrawal, stock recovery, product correction and/or advisory safety communication, and/or any action similar to any of the foregoing, regarding any of the Goods that is announced, initiated, implemented, recommended or required by (directly or indirectly) Seller (or any of Seller's suppliers or subcontractors), any governmental agency or authority (including without limitation any court) or (acting in good faith) Buyer. Buyer will have the right to take such further action as it in good faith determines is necessary or appropriate in respect of any Recall that is announced, initiated, implemented, recommended or required by Seller or any governmental agency or authority (including without limitation any court). In the event a Recall is announced, initiated or implemented by Buyer, Seller shall fully cooperate and take all such steps as are reasonably requested by Buyer to implement the Recall in a timely and complete manner. Any and all action to be taken in connection with a Recall will be in accordance with all applicable federal and state laws and regulations. This paragraph is in addition to, and not in limitation of, Paragraph 12 ("Indemnification") hereof.

14. Insurance. Seller will provide at Buyer's request evidence of its liability insurance applicable to the Goods. Seller's liability insurance shall protect Buyer, to the extent permitted under applicable law, recognizing the indemnification agreement set forth in Paragraph 12 ("Indemnification") hereof.

15. Services on Buyer's Property. For work and/or services performed on Buyer's property pursuant to or in connection with this Order, Seller agrees to comply with Buyer's safety and insurance requirements (a copy of which will be made available on request to Seller).

16. General Provisions. Entire Agreement: This Order, together with all documents attached hereto or expressly incorporated herein, constitutes the final and entire agreement between the parties with respect to the subject matter hereof and may not be amended or supplemented except in a writing signed by the parties hereto, provided that this sentence does not limit or modify the provision set forth at "Remedies" below in this paragraph. Waivers: No party hereto shall be deemed to have waived any provision herein or right hereunder unless that party has executed a writing setting forth the item waived. Severability: To the fullest extent that it effectively may do so, each of Buyer and Seller hereby waives any provision of applicable law that otherwise would render any provision of this Order void, voidable or otherwise unenforceable to any extent. If (after giving effect to the preceding sentence) any provision of this Order shall be found to be unenforceable by a court or other competent body, this Order shall be interpreted as though that provision, to the extent that it is found to be unenforceable, were not contained herein. Relationship: The relationship between the parties shall be that of independent contractors, and nothing contained herein shall make either party the partner, joint venture, employee or agent of the other. Assignment; Delegation. Seller shall not (in whole or in part) assign this Order or delegate its performance hereunder without the prior written consent of Buyer, but this provision shall not restrict Seller in the procurement of component parts or materials. "Delivery" of Services: Unless the context does not permit such construction, all references herein to "delivery" of Goods means, with respect to any work and/or services (other than the furnishing of goods) comprising part of the "Goods", the completion of such work and/or services and certification of such completion to Buyer by Seller (and the words "deliver" and "delivered" shall be analogously construed). Setoffs: All claims for moneys due or to become due from Buyer shall be subject to deduction by Buyer for any setoff or counterclaim arising out of this or any other Buyer agreement with Seller, whether such setoff or counterclaim arose before or after any assignment by Seller. Venue: Any dispute arising out of or in connection with this Order will be finally resolved in (and only in) the Supreme Court of the State of New York, County of New York or County of Westchester, or the U.S. District Court for the Southern District of New York (and appellate courts from any of the foregoing). Each party (i) consents, for itself and its assets, to the jurisdiction

of such courts for the purpose of any proceeding pursuant to the preceding sentence, (ii) agrees that service of all writs, process and summonses in any such proceeding may (without limitation) be effected in the manner specified at "Remedies" below in this paragraph, and (iii) waives any objection or claim which it may now or hereafter have to the laying of venue of any such proceeding or that such proceeding has been brought in an inconvenient forum and agrees not to plead or claim either of the foregoing. Notices: Any notices required by this Order shall be given in a writing sent by hand (including without limitation by courier) or by certified or registered mail to the address set forth on the reverse side hereof and shall be effective on the earlier of the date of receipt or the seventh (7th) day after the mailing thereof. Without limitation, notice of cancellation, rejection or revocation of acceptance may be made telephonically, by facsimile transmission and/or by electronic mail if confirmed with a notice delivered in the manner specified in the preceding sentence. Remedies: Any term of this Order to the contrary notwithstanding, the representations, warranties, rights (including without limitation to all, and do in any way limit any of, the representations, warranties, rights and remedies afforded to Buyer under the law governing this Order (including without limitation the representations, warranties, rights and remedies with respect to this Order afforded to Buyer under the laws of the State of New York UCC). Governing Law: This Order shall be governed by and construed in accordance with the laws of the State of New York exclusive of its choice of law provisions (other than, if applicable, Section 5-1401 of the New York General Obligations Law). The United Nations Convention on Contracts for the International Sale of Goods will not apply to this Order.

# Re: Subaward NYBC to University of Minnesota PO NYB1001719 for Dr. Li

From:	Brett Carlson <carls234@umn.edu></carls234@umn.edu>
То:	Walton, Theresa <twalton@nybc.org></twalton@nybc.org>
Cc:	Fang Li <lifang@umn.edu>, Du, Lanying <ldu@nybc.org>, Anne M Mockovak-1 <a-mock@umn.edu>, Mathis, Kenneth <kmathis@nybc.org>, Ross, Deborah <dross2@nybc.org>, Greene, Barry <bgreene@nybc.org></bgreene@nybc.org></dross2@nybc.org></kmathis@nybc.org></a-mock@umn.edu></ldu@nybc.org></lifang@umn.edu>
Sent:	December 19, 2018 1:12:49 PM CST
Received: Attachments:	December 19, 2018 1:13:06 PM CST 3888_001.pdf

Hi Theresa,

I understand that the PO is the mechanism used to pay invoices but there should not be additional terms to the agreement. $\ddot{i}_{2}\frac{1}{2}$  Whether or not certain terms supersede others is not the issue. $\ddot{i}_{2}\frac{1}{2}$  I have modified the PO on page 3 and initialed the change. $\ddot{i}_{2}\frac{1}{2}$  Please counter-initial the change if acceptable.

Thanks,

### Brett

```
Brett Carlson
Sr. Grant & Contract Administrator
University of Minnesota
Office of Sponsored Projects Administration
450 McNamara Alumni Center
200 Oak Street SE
Minneapolis, MN 55455
Phone: 612-626-7441
Fax: 612-624-4843
On 12/19/2018 12:21 PM, Walton, Theresa wrote:
```

Hi Brett, ïż½ The language on the Purchase Order does not supersede terms/language specified in the subcontract. The Purchase order is the mechanism we used to pay invoices. Please let me know if you have any more questions. ïż½ ïż½ Thanks, Theresa R. Walton, MPA Manager, Grants & Contract Proposals ïż½ Office of Sponsored Programs New York Blood Center 310 East 67th Street New York, NY 10065 T: 212-570-3150 twalton@nybc.org ïż½ ïż½ From: Brett Carlson <carls234@umn.edu> Sent: Wednesday, December 19, 2018 12:58 PM

To: Walton, Theresa <<u>TWalton@nybc.org</u>>

**Cc:** Fang Li <u><lifang@umn.edu></u>; Du, Lanying <u><LDu@nybc.org></u>; Anne M Mockovak-1 <u><a-</u> <u>mock@umn.edu></u>; Mathis, Kenneth <u><KMathis@nybc.org></u>; Ross, Deborah <u><DRoss2@nybc.org></u>; Greene, Barry <u><BGreene@nybc.org></u>

Subject: Re: Subaward NYBC to University of Minnesota PO NYB1001719 for Dr. Li រដ្ឋ $^{\prime\prime}_{2}$ 

#### Hi Theresa,

Thanks,

Brett

```
Brett Carlson
Sr. Grant & Contract Administrator
University of Minnesota
Office of Sponsored Projects Administration
450 McNamara Alumni Center
200 Oak Street SE
Minneapolis, MN 55455
Phone: 612-626-7441
Fax: 612-624-4843
On 12/19/2018 9:51 AM, Walton, Theresa wrote:
```

Good Morning Brett,

ïż½

The Purchase Order for subaward from NYBC to University of Minnesota under NIH grant 1R01AI139092-01 entitled "Structure-based design of coronavirus subunit vaccines" with Dr Li �is attached. Please be sure to reference PO NYB1001719 on all vouchers specifically linked to project period 05/21/2018-04/30/2019 to avoid any processing delays. All vouchers are to **be submitted no later than 30 days after the last day of the month** and shall be sent to APINVOICES@nybc.org.

%غï

Please let us know if you have any questions at this time.

ïż½

ïż½

Thanks,

Theresa R. Walton, MPA

Manager, Grants & Contract Proposals

ïż½

Office of Sponsored Programs

New York Blood Center

310 East 67th Street

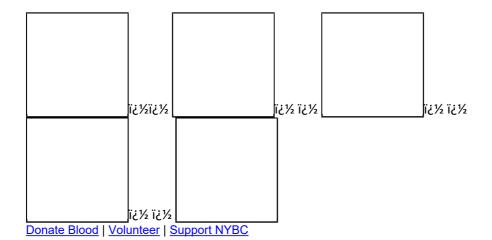
New York, NY 10065

T: 212-570-3150

twalton@nybc.org

ïż½

LIFESAVING INNOVATION SINCE 1964



This email transmission and any documents, files or previous email messages attached to it may contain information that is confidential or legally privileged. If you are not the intended recipient or a person responsible for delivering this transmission to the intended recipient, you are hereby notified that you must not read this transmission and that any disclosure, copying, printing, distribution or use of this transmission is strictly prohibited. If you have received this transmission in error, please immediately notify the sender by telephone or return email and delete the original transmission and its attachments without reading or saving in any manner.

ïż½

## 1. 3888\_001.pdf

Type:application/pdfSize:389 KB (398,806 bytes)

## **A New York** Blood Center

#### Purchase Order NYB1001719

Supplier Details:

Company REGENTS OF THE UNIVERSITY OF MINNESOTA Contact 450 McNAMARA ALUMNI CENTER 200 Oak St SEOffice of Sponsored ProjectsADMINISTRATION MINNEAPOLIS, MN 554552070 Inside Deliveries Only 9 A.M-5 P.M MON THRU FRIDAY

Submit your response to:

Company	New York Blood Center
Contact	Migdali Gonzalez
Address	310 East 67 Street
	New York, NY
	10065
Phone	212-570-3297
Fax	212-879-0979
E-mail	MGonzalez@nybc.org

Please review the Purchase Order attached and the associated Terms of Sale.

NYB1001719	Order
18-DEC-2018	Order Date
0	Change Order
18-DEC-2018	Change Order Date
0	Revision
184,600.00 USD	Ordered

Sold To	New York Blood Center 310 East 67 Street New York, NY 10065	Supplier	REGENTS OF THE UNIVERSITY OF MINNESOTA 450 McNAMARA ALUMNI CENTER 200 Oak St SEOffice of Sponsored ProjectsADMINISTRATION MINNEAPOLIS, MN 554552070
Bill To	New York Blood Center EMAIL: apinvoices@nybc.org Notes USD = US Dollar	Ship To	310 EAST 67TH. STREET NEW YORK, NY 10065 United States

stomer Account Numb	er Supplier Nu 12275	Immediate	Freight Terms	FOB	Shipping Method
nfirm To	12275	inimediate	Delive	er To Conta	ot
gdali Gonzalez				rah Ross IDRoss2@	nybc.org
ine Item		Price	Quantity	UOM	Ordered Taxable
<ol> <li>Subcontract Agre between - Univer Minnesota and N grant 1R01Al139 Project Period: M April 30, 2019. A \$184,600. NYB0 NIH554.</li> </ol>	sity of YBC. NIH 092-01. lay 21, 2018 to mount:	184,600.00			184,600.00
	1R01AI139 Fang Li of Performan which inclu Purchase 0 VIM-NIH55	of Minnesota for work and so 2092-01 entitled "Structure-b University of Minnesota will ce Period: 5/21/2018 throug udes indirect cost. Vouchers Order Number and shall be so of a. unts Payable, New York Blo	ased design of cord collaborate with NYI h 4/30/2019. The to are to be submitted sent to APINVOICES	navirus sut BC's Dr. La otal cost au I monthly re S@nybc.org	ounit vaccines". Dr. nying Du. thorized is \$184,600 eferencing this g. NYBC Number:
		Promised			
		12/24/18			
		Requested			
		12/24/18			
Requested and f	Promised Dates corres	spond to the date of arrival a	t the Ship-to Locatio	on.	
			Line T	otal	184,600.00

Line Item	Price	Quantity	UOM	Ordered	Taxable
B	0	10001	Total	184,600.00	
PLEASE NOTE: The Terms of Sale set forth at the conclusion I	v	- APPLY		~ ^	
Order. If, for any reason, the face of this Purchase Order has b supplied to you without the Terms of Sale, you are nonetheless	s-charged wit	th notice thereof	. C	20-le	ل رم
and such Terms of Sale nonetheless apply to this Purchase Or	der. Please c	ontact New York	tents.		

Blood Center at the Telephone number indicated to obtain a copy of such Terms of Sale.

Authorized Signature

#### TERMS OF SALE

NEW YORK BLOOD CENTER, INC. ("Buyer") hereby offers to purchase the goods, products, work and/or services specified on the face of this Purchase Order (such goods, products, work and/or services, collectively, the "Goods", and this Purchase Order, the "Order") from the person, firm or entity specified on the face of this Order ("Seller") on the specific terms and conditions set forth on the face hereof and the general provisions contained herein below.

1. Purchase Order. Buyer agrees to purchase the Goods only upon the terms and conditions set forth in this Order; acceptance of Buyer's offer to purchase the Goods is hereby expressly limited to the terms of this Order. Without limitation of the foregoing, Buyer hereby objects to any different and/or additional terms that Seller may heretofore have proposed and/or hereafter may propose with respect to this Order (in each case other than additional warranties of Seller) except as Buyer may expressly accept in writing. If this Order is issued pursuant to a master agreement between Seller and Buyer, the provisions of such master agreement shall apply to the Order but only to the extent so specified in such master agreement and such provisions do not contradict and are not inconsistent with this Order.

2. Acceptance Of Purchase Order. This Order is an offer to purchase, not an acceptance of any offer to sell. Such offer (and this Order) shall expire without liability unless Buyer has received written acceptance thereof by Seller within [five] ([5]) business days of the date of this Order (or within such shorter period of time as may be specified on the face of this Order). Acceptance is limited to the terms stated herein.

3. Cancellation. This Order may be cancelled at any time in part or in full prior to the acceptance by Buyer of any of the Goods, at no cost or obligation.

4. Packing And Marking. Seller shall securely and adequately pack the Goods (to the extent applicable, in conformance with Buyer's instructions and the requirements of the carrier). Seller shall separately number all packages or containers, showing the corresponding numbers on the invoices. An itemized packing slip bearing this Order number shall be placed in each package or container.

5. Risk Of Loss, Shipping. Unless otherwise specified on the face of this Order, the Goods shall be delivered to Buyer F.O.B. Buyer's facility at the address (and otherwise in accordance with the delivery instructions) specified on the face of this Order. Seller shall retain title to and risk of loss or damage to all Goods to be delivered hereunder until completion of delivery of the Goods to Buyer at such specified delivery point (at which time such title and risk of loss shall (subject to clause (4) of Section 2-401, and clauses (1) and (2) of Section 2-510, of the New York Uniform Commercial Code – Sales ("New York UCC")) pass to Buyer. Timely delivery of Goods is of the essence of this Order. If any Goods are not delivered by the delivery date specified on the face of this Order (or within a reasonable period of time if no such date is specified), Buyer may (without limiting any of its other rights or remedies) refuse to accept the Goods and cancel this Order. In the event this Order involves deliveries in installments, Seller's failure to deliver one installment at the time and place specified herein shall be deemed a breach with respect to the remaining installments. Acceptance of late deliveries shall not be deemed a waiver of Buyer's right to hold Seller liable for any loss or damage resulting therefrom, nor shall such acceptance act as a modification of Seller's obligation to make future deliveries in accordance with the delivery schedule. Buyer reserves the right to refuse acceptance of deliveries made (i) prior to the delivery date specified on the face of this Order, or (ii) other than during the regular business hours specified on the face of this Order.

6. Inspection And Acceptance Of Delivery. All Goods will be received subject to Buyer's right of inspection and testing, and acceptance or rejection, within a reasonable period of time (in any event, not less than three (3) business days) after delivery. Payment for Goods will not in any event constitute acceptance thereof. Buyer may reject any Goods which do not fully conform to this Order (including without limitation conformance to all warranties of Seller set forth in or otherwise applicable to this Order) or which are otherwise defective and may return such rejected Goods to Seller at Seller's risk and expense and, in addition to other rights, Buyer may charge Seller all expenses of unpacking, examining, repacking and reshipping such Goods. Seller shall not have the right to send any replacements for, or otherwise cure, rejected Goods unless approved in advance by Buyer in writing, but Seller shall promptly do so upon Buyer's request. No delay or failure to inspect or test or failure to discover any defect or non-conformance shall relieve Seller of any of its warranties set forth in or otherwise applicable to this Order calls for delivery in installments, Buyer's rights of rejection set forth under this Order, or otherwise provided under the New York UCC, shall apply in relation to each installment regardless of whether or not the non-conformity substantially impairs the value of such installment and regardless of whether or not the non-conformity substantially impairs right under the New York UCC to revoke any acceptance of the Goods or any portion thereof.

7. Prices, Invoicing. Unless (and except only to the extent) otherwise provided on the face of this Order, the pricing for the Goods set forth on the face of this Order is a delivered, all-inclusive price and, without limitation of the foregoing, includes (i) any federal, state or local sales tax or other tax or duty which is imposed upon the sale, performance and/or delivery of the Goods to Buyer and (ii) all charges for packaging, storage, shipping and (to the extent applicable) insurance. A separate invoice shall be issued for each shipment. 8. Payment. Invoices must be emailed to apinvoices@nybc.org referencing the purchase order number. Seller will not invoice Buyer for any goods prior to delivery thereof (or, if later, the delivery date specified on the face of this order). Unless and to the extent otherwise specified on the face of this order, payment will be made in US dollars and payment will be due (subject to the other terms of this order) within 60 days (measured from the Invoice date to the date invoice is due (or Buyer otherwise makes payment). Alternatively, seller may choose to participate in NYBC's American Express Buyer Initiated Payments ("BIP") program for expedited invoice payment in 30 Days. For information on enrolling in the BIP program. Seller should contact NYBC's Account Payable Department at 212-699-5170

9. Certain Warranties. In addition to, and without limitation of, Seller's standard warranty and/or service guarantee and all express and/or implied warranties pursuant to the New York UCC (all of which cumulatively shall apply), Seller warrants that the Goods will be of good and merchantable quality and free from defect in material or workmanship, will conform strictly to any specifications, drawings and/or samples specified and/or furnished by Buyer and (to the extent including any work and/or services other than the furnishing of goods) will be performed in a professional and workmanlike manner and in accordance with good commercial practice; that to the extent not manufactured pursuant to specific designs furnished by Buyer, the Goods will be free from all defects in design and will properly serve their ordinary, and any specified, purpose; that all materials, components, parts and other items incorporated in the Goods are new and of suitable quality for their ordinary, and any specified, purpose. All of the warranties specified or mentioned above

#### Proprietary and Confidential

in this paragraph shall survive delivery, inspection, acceptance and payment and shall inure to the benefit of Buyer and its successors and assigns.

10. Title Warranty. Seller warrants that it will convey to Buyer good and merchantable title to the Goods supplied hereunder, free and clear of all security interests, liens or encumbrances. Seller further warrants that the sale, use, modification and/or re-sale of the Goods furnished hereunder (other than those parts of the Goods supplied or designed by Buyer) will not infringe or contribute to infringement of any intellectual property (including without limitation patent, copyright, trademark or trade secret) or intellectual property rights of any third party.

11. Compliance With Law. Seller shall, in the performance of this Order, comply with, and Seller warrants and certifies that the Goods shall meet or exceed, have been or shall be manufactured and/or performed in accordance with, and otherwise comply with, all applicable federal and state statutes, rules, regulations, standards and orders, including without limitation federal and state wage and hour and employment discrimination laws, laws relating to prices and unfair competition (including without limitation the Robinson Patman Act), the Occupational Safety and Health Act of 1970, as amended ("OSHA"), Federal Child Labor Laws, 29 CFR part 470, the Equal Employment Opportunity Provisions of Executive Order 11246, as amended, Section 503 of the Rehabilitation Act of 1973, as amended, and the Vietnam Era Veterans Readjustment Assistance Act of 1974, as amended, 38 USC 4212 (formerly 2012). All electrical equipment and/or goods must have UL as well as OSHA approval. Seller will provide, when applicable, a list of product ingredients, a Hazardous Materials Data Sheet and/or drawings and specifications of the Goods. Prior to any delivery of the Goods, Seller will advise Buyer in writing (i) of any special hazards associated with handling, storage, and use of the Goods and (ii) if the Goods or any ingredient of the Goods appears on the U.S. Department of Labor's Carcinogen List or Hazardous Data Sheet. This contractor and subcontractor shall abide by the requirements of 41 CFR 60-300.5(a). This regulation prohibits discrimination against qualified protected veterans, and requires affirmative action by covered prime contractors and subcontractors to employ and advance in employment qualified protected veterans. Federal contractors are permitted to combine all of the Equal Opportunity (EO) clauses required by 41 CFR § 60-300.5(a), 41 CFR § 60-741.5(a), and 41 CFR § 60-1.4(a) into a single, consolidated "incorporation by reference" clause (must be in bold letters) as follows: This contractor and subcontractor shall abide by the requirements of 41 CFR §§ 60-1.4(a), 60-300.5(a) and 60-741.5(a). These regulations prohibit discrimination against qualified individuals based on their status as protected veterans or individuals with disabilities, and prohibit discrimination against all individuals based on their race, color, religion, sex, or national origin. Moreover, these regulations require that covered prime contractors and subcontractors take affirmative action to employ and advance in employment individuals without regard to race, color, religion, sex, national origin, protected veteran status or disability.

12. Indemnification. Seller shall indemnify, hold harmless and defend each of Buyer, Buyer's affiliated companies, and Buyer's and Buyer's affiliated companies' respective agents, servants, successors and assigns, against any and all claims, suits, losses, damages, liabilities, costs and expenses (including without limitation reasonable attorney's fees) incurred and/or suffered by any of them attributable (in whole or in part) to, or otherwise arising out of, (i) the purchase, and/or any use and/or consumption (by any such indemnitee and/or any third party), of the Goods (or any portion thereof) and/or the performance of any work and/or services included in the Goods and/or (ii) without limitation of clause (i), (x) any breach or violation by Seller of its representations, warranties or obligations under Paragraph 10 ("Title Warranty") or 11 ("Compliance With Law") hereof and/or (y) any Recall (as defined herein below).

13. Recall of Goods. "Recall" means any recall, market withdrawal, stock recovery, product correction and/or advisory safety communication, and/or any action similar to any of the foregoing, regarding any of the Goods that is announced, initiated, implemented, recommended or required by (directly or indirectly) Seller (or any of Seller's suppliers or subcontractors), any governmental agency or authority (including without limitation any court) or (acting in good faith) Buyer. Buyer will have the right to take such further action as it in good faith determines is necessary or appropriate in respect of any Recall that is announced, initiated, implemented, recommended or required by Seller or any governmental agency or authority (including without limitation any court). In the event a Recall is announced, initiated or implemented by Buyer, Seller shall fully cooperate and take all such steps as are reasonably requested by Buyer to implement the Recall in a timely and complete manner. Any and all action to be taken in connection with a Recall will be in accordance with all applicable federal and state laws and regulations. This paragraph is in addition to, and not in limitation of, Paragraph 12 ("Indemnification") hereof.

14. Insurance. Seller will provide at Buyer's request evidence of its liability insurance applicable to the Goods. Seller's liability insurance shall protect Buyer, to the extent permitted under applicable law, recognizing the indemnification agreement set forth in Paragraph 12 ("Indemnification") hereof.

15. Services on Buyer's Property. For work and/or services performed on Buyer's property pursuant to or in connection with this Order, Seller agrees to comply with Buyer's safety and insurance requirements (a copy of which will be made available on request to Seller). 16. General Provisions. Entire Agreement: This Order, together with all documents attached hereto or expressly incorporated herein, constitutes the final and entire agreement between the parties with respect to the subject matter hereof and may not be amended or supplemented except in a writing signed by the parties hereto, provided that this sentence does not limit or modify the provision set forth at "Remedies" below in this paragraph. Waivers: No party hereto shall be deemed to have waived any provision herein or right hereunder unless that party has executed a writing setting forth the item waived. Severability: To the fullest extent that it effectively may do so, each of Buyer and Seller hereby waives any provision of applicable law that otherwise would render any provision of this Order void, voidable or otherwise unenforceable to any extent. If (after giving effect to the preceding sentence) any provision of this Order shall be found to be unenforceable by a court or other competent body, this Order shall be interpreted as though that provision, to the extent that it is found to be unenforceable, were not contained herein. Relationship: The relationship between the parties shall be that of independent contractors, and nothing contained herein shall make either party the partner, joint venture, employee or agent of the other. Assignment; Delegation. Seller shall not (in whole or in part) assign this Order or delegate its performance hereunder without the prior written consent of Buyer, but this provision shall not restrict Seller in the procurement of component parts or materials. "Delivery" of Services: Unless the context does not permit such construction, all references herein to "delivery" of Goods means, with respect to any work and/or services (other than the furnishing of goods) comprising part of the "Goods", the completion of such work and/or services and certification of such completion to Buyer by Seller (and the words "deliver" and "delivered" shall be analogously construed). Setoffs: All claims for moneys due or to become due from Buyer shall be subject to deduction by Buyer for any setoff or counterclaim arising out of this or any other Buyer agreement with Seller, whether such setoff or counterclaim arose before or after any assignment by Seller. Venue: Any dispute arising out of or in connection with this Order will be finally resolved in (and only in) the Supreme Court of the State of New York, County of New York or County of Westchester, or the U.S. District Court for the Southern District of New York (and appellate courts from any of the foregoing). Each party (i) consents, for itself and its assets, to the jurisdiction

#### Proprietary and Confidential

of such courts for the purpose of any proceeding pursuant to the preceding sentence, (ii) agrees that service of all writs, process and summonses in any such proceeding may (without limitation) be effected in the manner specified at "Remedies" below in this paragraph, and (iii) waives any objection or claim which it may now or hereafter have to the laying of venue of any such proceeding or that such proceeding has been brought in an inconvenient forum and agrees not to plead or claim either of the foregoing. Notices: Any notices required by this Order shall be given in a writing sent by hand (including without limitation by courier) or by certified or registered mail to the address set forth on the reverse side hereof and shall be effective on the earlier of the date of receipt or the seventh (7th) day after the mailing thereof. Without limitation, notice of cancellation, rejection or revocation of acceptance may be made telephonically, by facsimile transmission and/or by electronic mail if confirmed with a notice delivered in the manner specified in the preceding sentence. Remedies: Any term of this Order to the contrary notwithstanding, the representations, warranties, rights (including without limitation rights) and remedies of or in favor of Buyer specified in this Order are not exclusive but shall be in addition to all, and do in any way limit any of, the representations, warranties, rights and remedies afforded to Buyer under the law governing this Order (including without limitation the representations, warranties, rights and remedies with respect to this Order afforded to Buyer under the laws of the Suyer under the New York UCC). Governing Law: This Order shall be governed by and construed in accordance with the laws of the State of New York exclusive of its choice of law provisions (other than, if applicable, Section 5-1401 of the New York General Obligations Law). The United Nations Convention on Contracts for the International Sale of Goods will not apply to this Order.

## Re: [Viruses] Special Issue "MERS-CoV "- Status Report

Dear Shan-Lu,

Thanks for your email. Yes, actually most of invitations are sent by our guest editors themselves. It usually works well and I really appreciate their help in inviting papers from the major players in the field. Of course, I will help to follow up with the invitees on behalf of GEs or send the invitations on behalf of GEs if they are busy.

Happy Holidays!

Allison

On 12/20/2018 11:09 PM, Liu, Shan-Lu wrote:

Allison,

Thanks for the update.

When you send invites, did you send the invitation on the GE's behalf? I think it would be more effective in this way.

Thanks for Lanying and Fang for the great job.

Shan-Lu

THE OHIO STATE UNIVERSITY

Shan-Lu Liu, M.D., Ph.D. Professor Director, Viruses and Emerging Pathogens Program Infectious Diseases Institute Center for Retrovirus Research Department of Veterinary Biosciences, Microbial Infection and Immunity, and Microbiology The Ohio State University 1900 Coffey Rd, Room 480 VMAB Columbus, Ohio 43210 Phone: (614) 292-8690 Fax: (614) 292-6473 Email: liu.6244@osu.edu; shan-lu.liu@osumc.edu

From: Allison Yang/MDPI <u><allison.yang@mdpi.com></u> Organization: MDPI Date: Thursday, December 20, 2018 at 3:33 AM To: <u>"LDu@nybc.org"</u> <u><LDu@nybc.org></u>, <u>"lifang@umn.edu"</u> <u><lifang@umn.edu></u> Cc: <u>"viruses@mdpi.com"</u> <u><viruses@mdpi.com></u>, Shan-Lu Liu <u><liu.6244@osu.edu></u> Subject: [Viruses] Special Issue "MERS-CoV "- Status Report Dear Lanying, dear Fang,

I am sending you the December update on your Special Issue "MERS-CoV".

Please find below the current status of the SI and attached the "planned papers" file.

Submission deadline: 30 November 2018 (closed) Published papers: 4 Processing papers: 10 Planned papers: 4

Most of our planned papers were submitted this month, I understand you might be busy during this period of time and would like to relieve some workload for you during the coming holiday season.

Please see below the status of the 10 processing papers:

1 (pending final decision, it might be accepted after your final approval);

4 (pending major revisions, it still requires some time before we getting back to you for further decisions);

5 (under review, would you mind we send the review reports to authors for revision first if there is no divergent report? We will also inform you by email once we collect enough review reports). P.S. Two papers are handled by our associate editor.

I really appreciate your time and effort in this busy period. Feel free to let me know if you have any questions.

Happy Holidays and New Year!

Best, Allison

## **Re: Holiday greetings**

From	Waniun Ma cuma@vat k atata adus
From: To: Cc:	Wenjun Ma <wma@vet.k-state.edu> Rong, Lijun <lijun@uic.edu> Liu, Shan-Lu <li>Liu.6244@osu.edu&gt;, zhengzhiming4@gmail.com, haitguo@iupui.edu, tzhou@mail.nih.gov, GCheng@mednet.ucla.edu, liangy@umn.edu, rli@vcu.edu, wjma@ksu.edu, xjmeng@vt.edu, Zhijian.Chen@UTSouthwestern.edu <zhijian.chen@utsouthwestern.edu>, mluo@gsu.edu, zhangyj@umd.edu, xzhu1@umd.edu, jqiu@kumc.edu, fengwei.bai@usm.edu, andyu@iupui.edu, reachxw@vt.edu, gluo@uab.edu, ldu@nybc.org, hxu@tulane.edu, liu_fy@berkeley.edu, shitao.li@okstate.edu, Shan.lu@umassmed.edu, haihu@UTMB.edu <haihu@utmb.edu>, wenzheho@temple.edu, Qfeng4@central.uh.edu, tang@bio.fsu.edu, fengsw@ucr.edu, guohua@missouri.edu, bling@tulane.edu, junwang@pharmacy.arizona.edu, lifang@umn.edu, wang518@umd.edu, gaos8@upmc.edu, pewang@uchc.edu, xiangy@uthscsa.edu, fzhu@bio.fsu.edu, chen.liang@mcgill.ca, lyuan@vt.edu, fgao@duke.edu, wangjw28@163.com, xfyu1@zju.edu.cn, bzhao@partners.org, jianw@musc.edu, zyang@ksu.edu, yu.cong@nih.gov, weiming.yuan@usc.edu, Zongdi.feng@nationwidechildrens.org, juh13@psu.edu, hengx@missouri.edu, lsu@med.unc.edu, ywu8@gmu.edu, jwu@whu.edu.cn, He, Bin <tshuo@uic.edu>, Shibojiang@fudan.edu.cn, sjiang@nybc.org, pinwang@usc.edu, rzhao@som.umaryland.edu, shixia.wang@umassmed.edu, yhe@ipbcams.ac.cn, Pinghui.feng@usc.edu, ju- tao.guo@bblumberg.org, lin.liu@okstate.edu, hua.zhu@rutgers.edu, Jinhong.chang@bblumberg.org, jian.to _ ronghai@ucr.edu,</tshuo@uic.edu></haihu@utmb.edu></zhijian.chen@utsouthwestern.edu></li></lijun@uic.edu></wma@vet.k-state.edu>
	jun.zhu@nih.gov, jliu4@uams.edu, xiangpeng.kong@med.nyu.edu, haoquanwu@outlook.com, Wenjun.liu@defence.gov.au, Liang.shan@wustl.edu, hliao@duke.edu, yuan2@upenn.edu, zxing@umn.edu,
	hongmin.li@health.ny.gov, pzheng@ihv.umaryland.edu,
	yaliu@ihv.umaryland.edu, jxw103@case.edu, xiangguo.qiu@canada.ca, Feng Shao <shaofeng@nibs.ac.cn>, zlshi@wh.iov.cn, klan@whu.edu.cn, zengmsh@mail.sysu.edu.cn, Nan Yan <nan.yan@utsouthwestern.edu>, Zhang,</nan.yan@utsouthwestern.edu></shaofeng@nibs.ac.cn>
	Rong <rongzhang@wustl.edu>, liliwang@upenn.edu, Linheng Li <lil@stowers.org>, Tsan Xiao <xiaot@niaid.nih.gov>, kli1@uthsc.edu, Bing Chen <bchen@crystal.harvard.edu>, Paul Liu <paul06liu@yahoo.com>, Xi He <xi.he@childrens.harvard.edu>, Jianming Xu <jxu@bcm.edu>, Pan Zheng <zhengp01@gmail.com>, Chris Lau <chris.lau@ucsf.edu></chris.lau@ucsf.edu></zhengp01@gmail.com></jxu@bcm.edu></xi.he@childrens.harvard.edu></paul06liu@yahoo.com></bchen@crystal.harvard.edu></xiaot@niaid.nih.gov></lil@stowers.org></rongzhang@wustl.edu>
Sent:	December 24, 2018 9:41:14 AM CST
Received:	December 24, 2018 9:41:26 AM CST
Dear All,	to you and your family, wish you all have a prosperous 2019.
w chjun	

Sent from my iPhone

On Dec 24, 2018, at 9:27 AM, Rong, Lijun <<u>lijun@uic.edu</u>> wrote:

Merry Christmas and Happy New Year to you all! Wish you all a great 2019! Best regards, Lijun

Sent from my iPhone

Dear colleagues and friends,

During this holiday season, a time when we pause, reflect and give thanks, I want to thank each one of you for your contributions to our virology group – a family currently with more than 145 members. I wish to thank you for your care, your participation, your ideas, your cooperation, as well as your tolerance to hear different opinions. I feel honored and privileged to serve and I will continue to do my best.

Now we have our official organization – the Association of Chinese Virologists in America (ACVA), which is a Virology Division of SCBA. We had our first successful meeting in Washington DC in July 2018, and I look forward to seeing you all in Kunming, July 24-28, 2019. Details will follow.

Merry Christmas and Happy New Year to you and your family! 祝大家圣诞节暨新年快乐!

Warmly regards.

Shan-Lu 善虑

<irc><image001.png></r>
Shan-Lu Liu, M.D., Ph.D.
Professor
Director, Viruses and Emerging Pathogens Program
Infectious Diseases Institute
Center for Retrovirus Research
Department of Veterinary Biosciences, Microbial Infection and Immunity, and
Microbiology
The Ohio State University
1900 Coffey Rd, Room 480 VMAB
Columbus, Ohio 43210
Phone: (614) 292-8690
Fax: (614) 292-8690
Fax: (614) 292-6473
Email: <a href="mailto:liu@osumc.edu">iu.6244@osu.edu;</a>; <a href="mailto:shan-lu.liu@osumc.edu">shan-lu.liu@osumc.edu</a>

## **Re: Holiday greetings**

From <sup>.</sup>	Wang Penghua <pewang@uchc.edu></pewang@uchc.edu>
From: To:	Wang,Penghua <pewang@uchc.edu> Liu, Shan-Lu <liu.6244@osu.edu>, zhengzhiming4@gmail.com, haitguo@iupui.edu, tzhou@mail.nih.gov, GCheng@mednet.ucla.edu, liangy@umn.edu, rli@vcu.edu, wjma@ksu.edu, xjmeng@vt.edu, Zhijian.Chen@UTSouthwestern.edu, mluo@gsu.edu, zhangyj@umd.edu, xzhu1@umd.edu, jqiu@kumc.edu, lijun@uic.edu, fengwei.bai@usm.edu, andyu@iupui.edu, reachxw@vt.edu, gluo@uab.edu, ldu@nybc.org, hxu@tulane.edu, liu_fy@berkeley.edu, shitao.li@okstate.edu, Shan.lu@umassmed.edu, haihu@UTMB.edu, wenzheho@temple.edu, Qfeng4@central.uh.edu, tang@bio.fsu.edu, feng.li@sdstate.edu, ruilu@lsu.edu, sxiang2@unl.edu, qiyi.tang@howard.edu, dingsw@ucr.edu, guohua@missouri.edu, bling@tulane.edu, junwang@pharmacy.arizona.edu, lifang@umn.edu, wang518@umd.edu, gaos8@upmc.edu, xiangy@uthscsa.edu, fzhu@bio.fsu.edu, chen.liang@mcgill.ca, lyuan@vt.edu, fgao@duke.edu, wangiw28@163.com, xfyu1@zju.edu.cn, bzhao@partners.org, jianw@musc.edu, zyang@ksu.edu, yu.cong@nih.gov, weiming.yuan@usc.edu, zyang@ksu.edu, yu.cong@nih.gov, weiming.yuan@usc.edu, shibojiang@ntaionwidechildrens.org, jih13@psu.edu.cn, tshuo@uic.edu, Shibojiang@ntain.edu.gi yu@whu.edu.cn, tshuo@uic.edu, Shibojiang@fudan.edu, sjiang@nybc.org, pinwang@usc.edu, rzhao@som.umaryland.edu, yuxingli@som.umaryland.edu, shixia.wang@umassmed.edu, yuxingli@som.umaryland.edu, jun.zhu@nih.gov, jliu4@uams.edu, xiangpeng.kong@med.nyu.edu, haoquanwu@outlook.com, Wenjun.liu@defence.gov.au, Liang.shan@wustl.edu, hlia@duke.edu, yuan2@upenn.edu, xiangguo.qiu@canada.ca, Feng Shao <shaofeng@nibs.ac.cn>, zlshi@wh.iov.cn, klan@whu.edu.cn, zengmsh@mail.sysu.edu.cn, Nan Yan <nan.yan@utsouthwestern.edu>, Zhang, Rong <rongzhang@wustl.edu>, liliwang@upenn.edu, Linheng Li <ll@stowers.org>, Tsan Xiao <xiaot@niaid.nih.gov>, kli1@uthsc.edu, Bing</xiaot@niaid.nih.gov></ll@stowers.org></rongzhang@wustl.edu></nan.yan@utsouthwestern.edu></shaofeng@nibs.ac.cn></liu.6244@osu.edu></pewang@uchc.edu>
Cc:	Chen <bchen@crystal.harvard.edu> Paul Liu <paul06liu@yahoo.com>, Xi He <xi.he@childrens.harvard.edu>,</xi.he@childrens.harvard.edu></paul06liu@yahoo.com></bchen@crystal.harvard.edu>
	Jianming Xu <jxu@bcm.edu>, Pan Zheng <zhengp01@gmail.com>, Chris Lau <chris.lau@ucsf.edu></chris.lau@ucsf.edu></zhengp01@gmail.com></jxu@bcm.edu>
Sent:	December 24, 2018 9:59:42 AM CST
Received:	December 24, 2018 10:00:53 AM CST
	-Lu, for strong leadership and service for the society in 2018. Wish our community go! !

Happy Holidays! Penghua WANG, PhD Department of Immunology School of Medicine, U Conn Health Farmington CT 06030 Tel: 860-679-6393 Fax: 860-679-1868 **From:** Liu, Shan-Lu <liu.6244@osu.edu>

Sent: Monday, December 24, 2018 5:18 AM

To: Liu, Shan-Lu; zhengzhiming4@gmail.com; haitguo@iupui.edu; tzhou@mail.nih.gov; GCheng@mednet.ucla.edu; liangy@umn.edu; rli@vcu.edu; wjma@ksu.edu; xjmeng@vt.edu; Zhijian.Chen@UTSouthwestern.edu; mluo@gsu.edu; zhangyj@umd.edu; xzhu1@umd.edu; jqiu@kumc.edu; lijun@uic.edu; fengwei.bai@usm.edu; andyu@iupui.edu; reachxw@vt.edu; gluo@uab.edu; ldu@nybc.org; hxu@tulane.edu; liu\_fy@berkeley.edu; shitao.li@okstate.edu; Shan.lu@umassmed.edu; haihu@UTMB.edu; wenzheho@temple.edu; Qfeng4@central.uh.edu; tang@bio.fsu.edu; feng.li@sdstate.edu; ruilu@lsu.edu; sxiang2@unl.edu; qiyi.tang@howard.edu; dingsw@ucr.edu; guohua@missouri.edu; bling@tulane.edu; junwang@pharmacy.arizona.edu; lifang@umn.edu; wang518@umd.edu; gaos8@upmc.edu; Wang,Penghua;

grow

xiangy@uthscsa.edu; fzhu@bio.fsu.edu; chen.liang@mcgill.ca; lyuan@vt.edu; fgao@duke.edu; wangjw28@163.com; xfyu1@zju.edu.cn; bzhao@partners.org; jianw@musc.edu; zyang@ksu.edu; yu.cong@nih.gov; weiming.yuan@usc.edu; Zongdi.feng@nationwidechildrens.org; juh13@psu.edu; hengx@missouri.edu; lsu@med.unc.edu; ywu8@gmu.edu; jwu@whu.edu.cn; tshuo@uic.edu; Shibojiang@fudan.edu.cn; sjiang@nybc.org; pinwang@usc.edu; rzhao@som.umaryland.edu; shuylong@mail.sysu.edu.cn; xuefeng.liu@georgetown.edu; yuxingli@som.umaryland.edu; shixia.wang@umassmed.edu; yhe@ipbcams.ac.cn; Pinghui.feng@usc.edu; jutao.guo@bblumberg.org; lin.liu@okstate.edu; hua.zhu@rutgers.edu; Jinhong.chang@bblumberg.org; jianzhu1012@gmail.com; ronghai@ucr.edu; jun.zhu@nih.gov; jliu4@uams.edu; xiangpeng.kong@med.nyu.edu; haoquanwu@outlook.com; Wenjun.liu@defence.gov.au; Liang.shan@wustl.edu; hliao@duke.edu; yuan2@upenn.edu; zxing@umn.edu; hongmin.li@health.ny.gov; pzheng@ihv.umaryland.edu; yaliu@ihv.umaryland.edu; jaw103@case.edu; xiangguo.qiu@canada.ca; Feng Shao; zlshi@wh.iov.cn; klan@whu.edu.cn; zengmsh@mail.sysu.edu.cn; Nan Yan; Zhang, Rong; liliwang@upenn.edu; Linheng Li; Tsan Xiao; kli1@uthsc.edu; Bing Chen Cc: Paul Liu; Xi He; Jianming Xu; Pan Zheng; Chris Lau Subject: Holiday greetings

Dear colleagues and friends,

During this holiday season, a time when we pause, reflect and give thanks, I want to thank each one of you for your contributions to our virology group – a family currently with more than 145 members. I wish to thank you for your care, your participation, your ideas, your cooperation, as well as your tolerance to hear different opinions. I feel honored and privileged to serve and I will continue to do my best.

Now we have our official organization – the Association of Chinese Virologists in America (ACVA), which is a Virology Division of SCBA. We had our first successful meeting in Washington DC in July 2018, and I look forward to seeing you all in Kunming, July 24-28, 2019. Details will follow.

Merry Christmas and Happy New Year to you and your family! 祝大家圣诞节暨新年快乐!

Warmly regards.

Shan-Lu 善虑

THE OHIO STATE UNIVERSITY

Shan-Lu Liu, M.D., Ph.D. Professor Director, Viruses and Emerging Pathogens Program Infectious Diseases Institute Center for Retrovirus Research Department of Veterinary Biosciences, Microbial Infection and Immunity, and Microbiology The Ohio State University 1900 Coffey Rd, Room 480 VMAB Columbus, Ohio 43210 Phone: (614) 292-8690 Fax: (614) 292-6473 Email: liu.6244@osu.edu; shan-lu.liu@osumc.edu

## **RE: Holiday greetings**

From:	ronghai@ucr.edu
From: To:	ronghai@ucr.edu Liu, Shan-Lu <liu.6244@osu.edu>, zhengzhiming4@gmail.com, haitguo@iupui.edu, tzhou@mail.nih.gov, GCheng@mednet.ucla.edu, liangy@umn.edu, rli@vcu.edu, wjma@ksu.edu, zjmeng@vt.edu, Zhijian.Chen@UTSouthwestern.edu, mluo@gsu.edu, zhangyj@umd.edu, xzhu1@umd.edu, iqiu@kumc.edu, lijun@uic.edu, fengwei.bai@usm.edu, andyu@iupui.edu, reachxw@vt.edu, gluo@uab.edu, ldu@nybc.org, hxu@tulane.edu, liu_fy@berkeley.edu, shitao.li@okstate.edu, Shan.lu@umassmed.edu, haihu@UTMB.edu, wenzheho@temple.edu, Qfeng4@ccentral.uh.edu, tang@bio.fsu.edu, feng.li@sdstate.edu, ruilu@lsu.edu, sxiang2@unl.edu, qiyi.tang@howard.edu, dingsw@ucr.edu, guohua@missouri.edu, bling@tulane.edu, junwang@pharmacy.arizona.edu, lifang@umn.edu, wang518@umd.edu, gaos8@upmc.edu, pewang@uchc.edu, xiangy@uthscsa.edu, fzhu@bio.fsu.edu, chen.liang@mcgill.ca, lyuan@vt.edu, fgao@duke.edu, wangiy28@163.com, xfyu1@zju.edu.cn, bzhao@partners.org, jianw@musc.edu, zyang@ksu.edu, yu.cong@nih.gov, weiming.yuan@usc.edu, Zongdi.feng@nationwidechildrens.org, juh13@psu.edu, hengx@missouri.edu, lsu@med.unc.edu, ywu8@gmu.edu, jwu@whu.edu.cn, tshuo@uic.edu, Shibojiang@fudan.edu.cn, sijang@nybc.org, pinwang@usc.edu, rzhao@som.umaryland.edu, shuylong@mail.sysu.edu.cn, xuefeng.liu@georgetown.edu, yuxingli@som.umaryland.edu, shixia.wang@umassmed.edu, yhe@ipbcams.ac.cn, Pinghui.feng@usc.edu, ju- tao.guo@bblumberg.org, jin.liu@okstate.edu, hua.zhu@rutgers.edu, Jinhong.chang@bblumberg.org, jianzhu1012@gmail.com, jun.zhu@nih.gov, jiu4@uams.edu, xiangpeng.kong@med.nyu.edu, haoquanwu@outlook.com, Wenjun.liu@defence.gov.au, Liang.shan@wustl.edu, hiao@duke.edu, yuan2@upenn.edu, zxing@umn.edu, hongmin.li@health.ny.gov, pzheng@ihv.umaryland.edu, yaliu@ihv.umaryland.edu, jxw103@case.edu, xiangguo.qiu@canada.ca, Feng Shao <shaofeng@nibs.ac.cn>, zlshi@wh.iov.cn, klan@whu.edu.cn, zengmsh@mail.sysu.edu.cn, Nan Yan <nan.yan@utsouthwestern.edu>, Zhang, Rong <rongzhang@wustl.edu>, liiwang@upenn.edu, Linheng Li <lll@stowers.org>, Tsan Xiao </lll@stowers.org></rongzhang@wustl.edu></nan.yan@utsouthwestern.edu></shaofeng@nibs.ac.cn></liu.6244@osu.edu>
	<xiaot@niaid.nih.gov>, kli1@uthsc.edu, Bing Chen <bchen@crystal.harvard.edu>, Paul Liu <paul06liu@yahoo.com>, Xi He</paul06liu@yahoo.com></bchen@crystal.harvard.edu></xiaot@niaid.nih.gov>
	<xi.he@childrens.harvard.edu>, Jianming Xu <jxu@bcm.edu>, Pan Zheng <zhengp01@gmail.com>, Chris Lau <chris.lau@ucsf.edu></chris.lau@ucsf.edu></zhengp01@gmail.com></jxu@bcm.edu></xi.he@childrens.harvard.edu>
Cc:	Rong Hai <rong.hai@ucr.edu></rong.hai@ucr.edu>
Sent:	December 24, 2018 12:16:59 PM CST
Received:	December 24, 2018 12:17:21 PM CST
Dear friends	

Dear friends,

May the Christmas Season bring only happiness and joy to you and your family!!! Wishing you all the best for this New Year!!!

祝各位老师, 朋友们,

新年快乐, 吉祥如意!!

Sincerely, Rong (海戎)

From: Liu, Shan-Lu <liu.6244@osu.edu>

Sent: Monday, December 24, 2018 5:18 AM

**To:** Liu, Shan-Lu <liu.6244@osu.edu>; zhengzhiming4@gmail.com; haitguo@iupui.edu; tzhou@mail.nih.gov; GCheng@mednet.ucla.edu; liangy@umn.edu; rli@vcu.edu; wjma@ksu.edu; xjmeng@vt.edu; Zhijian.Chen@UTSouthwestern.edu; mluo@gsu.edu; zhangyj@umd.edu; xzhu1@umd.edu; jqiu@kumc.edu;

lijun@uic.edu; fengwei.bai@usm.edu; andyu@iupui.edu; reachxw@vt.edu; gluo@uab.edu; ldu@nybc.org; hxu@tulane.edu; liu\_fy@berkeley.edu; shitao.li@okstate.edu; Shan.lu@umassmed.edu; haihu@UTMB.edu; wenzheho@temple.edu; Qfeng4@central.uh.edu; tang@bio.fsu.edu; feng.li@sdstate.edu; ruilu@lsu.edu; sxiang2@unl.edu; giyi.tang@howard.edu; dingsw@ucr.edu; guohua@missouri.edu; bling@tulane.edu; junwang@pharmacy.arizona.edu; lifang@umn.edu; wang518@umd.edu; gaos8@upmc.edu; pewang@uchc.edu; xiangy@uthscsa.edu; fzhu@bio.fsu.edu; chen.liang@mcgill.ca; lyuan@vt.edu; fgao@duke.edu; wangjw28@163.com; xfyu1@zju.edu.cn; bzhao@partners.org; jianw@musc.edu; zyang@ksu.edu; yu.cong@nih.gov; weiming.yuan@usc.edu; Zongdi.feng@nationwidechildrens.org; juh13@psu.edu; hengx@missouri.edu; lsu@med.unc.edu; ywu8@gmu.edu; jwu@whu.edu.cn; tshuo@uic.edu; Shibojiang@fudan.edu.cn; sjiang@nybc.org; pinwang@usc.edu; rzhao@som.umaryland.edu; shuylong@mail.sysu.edu.cn; xuefeng.liu@georgetown.edu; yuxingli@som.umaryland.edu; shixia.wang@umassmed.edu; yhe@ipbcams.ac.cn; Pinghui.feng@usc.edu; jutao.guo@bblumberg.org; lin.liu@okstate.edu; hua.zhu@rutgers.edu; Jinhong.chang@bblumberg.org; jianzhu1012@gmail.com; ronghai@ucr.edu; jun.zhu@nih.gov; jliu4@uams.edu; xiangpeng.kong@med.nyu.edu; haoquanwu@outlook.com; Wenjun.liu@defence.gov.au; Liang.shan@wustl.edu; hliao@duke.edu; yuan2@upenn.edu; zxing@umn.edu; hongmin.li@health.ny.gov; pzheng@ihv.umaryland.edu; yaliu@ihv.umaryland.edu; jxw103@case.edu; xiangguo.qiu@canada.ca; Feng Shao <shaofeng@nibs.ac.cn>; zlshi@wh.iov.cn; klan@whu.edu.cn; zengmsh@mail.sysu.edu.cn; Nan Yan <Nan.Yan@UTSouthwestern.edu>; Zhang, Rong <rongzhang@wustl.edu>; liliwang@upenn.edu; Linheng Li <LIL@stowers.org>; Tsan Xiao <xiaot@niaid.nih.gov>; kli1@uthsc.edu; Bing Chen <bchen@crystal.harvard.edu> Cc: Paul Liu <paul06liu@yahoo.com>; Xi He <xi.he@childrens.harvard.edu>; Jianming Xu <jxu@bcm.edu>; Pan Zheng <zhengp01@gmail.com>; Chris Lau <chris.lau@ucsf.edu> Subject: Holiday greetings

Dear colleagues and friends,

During this holiday season, a time when we pause, reflect and give thanks, I want to thank each one of you for your contributions to our virology group – a family currently with more than 145 members. I wish to thank you for your care, your participation, your ideas, your cooperation, as well as your tolerance to hear different opinions. I feel honored and privileged to serve and I will continue to do my best.

Now we have our official organization – the Association of Chinese Virologists in America (ACVA), which is a Virology Division of SCBA. We had our first successful meeting in Washington DC in July 2018, and I look forward to seeing you all in Kunming, July 24-28, 2019. Details will follow.

Merry Christmas and Happy New Year to you and your family! 祝大家圣诞节暨新年快乐!

Warmly regards.

Shan-Lu 善虑



THE OHIO STATE UNIVERSITY

Shan-Lu Liu, M.D., Ph.D. Professor Director, Viruses and Emerging Pathogens Program Infectious Diseases Institute Center for Retrovirus Research Department of Veterinary Biosciences, Microbial Infection and Immunity, and Microbiology The Ohio State University 1900 Coffey Rd, Room 480 VMAB Columbus, Ohio 43210 Phone: (614) 292-8690 Fax: (614) 292-6473 Email: <u>iu.6244@osu.edu</u>; <u>shan-lu.liu@osumc.edu</u>

## 2019 Progress report for R01 Al110700

From:	Sims, Amy C <sims0018@email.unc.edu></sims0018@email.unc.edu>
То:	Caldwell, Chandra <ccaldwel@email.unc.edu>, Fang Li <lifang@umn.edu>, a- mock@umn.edu, fosterd@umn.edu</lifang@umn.edu></ccaldwel@email.unc.edu>
Cc:	Baric, Ralph S <rbaric@email.unc.edu></rbaric@email.unc.edu>
Sent:	January 7, 2019 4:01:08 PM CST
Received:	January 7, 2019 4:01:21 PM CST
Attachments:	2590-fp7_all personnel report.docx, 04_SubBudget_v4.pdf, Subcontractor LOI template per UNC.doc

All,

UNC will need the following information for the R01 Al110700 Progress Report by February 1, 2019.

Please send the required documents to both myself and Chandra Caldwell cc'd above.

Thank you in advance! Please let me know if you have any questions. Thank you!

Documents needed from the University of Minnesota

--current NIH other support for Fang Li

--complete the <u>attached personnel report</u> (\*\*please include eRA username for key personnel, GRAs and postdocs) -- a budget for the total costs of \$372,400 (amount includes direct and indirect costs) using the PDF budget file attached

--budget justification

-- a signed LOI for the budget year of April 1, 2019 – March 31, 2020 using the attached template.

Amy Sims, Ph.D. Associate Professor UNC Chapel Hill Office phone: 919-966-7991 Email: sims0018@ad.unc.edu

## 1. 2590-fp7\_all personnel report.docx

Type:application/vnd.openxmlformats-officedocument.wordprocessingml.documentSize:40 KB (41,474 bytes)

## 2. 04\_SubBudget\_v4.pdf

Туре:	application/pdf
Size:	1005 KB (1,029,538 bytes)

## 3. Subcontractor LOI template per UNC.doc

Туре:	application/vnd.ms-word
Size:	26 KB (26,624 bytes)

Program Director/Principal Investigator (Last, First, Middle):

#### ALL PERSONNEL REPORT

GRANT NUMBER

Place this form at the end of the signed original copy of the application. Do not duplicate.

Always list the PD/PI(s). In addition, list all other personnel who participated in the project during the current budget period for at least one person month or more, regardless of the source of compensation (a person month equals approximately 160 hours or 8.3% of annualized effort). Use the following abbreviated categories for describing Role on Project:

- PD/PI\*
- Co-Investigator
- Faculty
- Postdoctoral (scholar, fellow, or other postdoctoral position)\*
- Technician
- Staff Scientist (doctoral level)

Statistician

- Graduate Student (research assistant)
- Non-student Research Assistant
- Undergraduate Student
- High School Student
- Consultant
- Other (please specify)

If personnel are supported by a Reentry or Diversity Supplement please indicate such after the Role on Project, using the following abbreviations: RS - Reentry Supplement; DS - Diversity Supplement.

\*Commons ID required for any personnel holding this Role on Project and for all individuals supported by a Reenty or Diversity Supplement. The Commons ID will be required in the future for all individuals with a graduate student, or undergraduate role. The Commons ID is strongly encouraged, but not required, for all other Project Personnel.

Use Cal (calendar), Acad, or Summer to enter months devoted to project.

			SSN (last 4 digits)		DoB (MM /YY)			
Commons ID*	Name	Degree(s)	digits)	Role on Project	(MM /YY)	Cal	Acad	Summer

## Please wait...

If this message is not eventually replaced by the proper contents of the document, your PDF viewer may not be able to display this type of document.

You can upgrade to the latest version of Adobe Reader for Windows®, Mac, or Linux® by visiting http://www.adobe.com/go/reader\_download.

For more assistance with Adobe Reader visit http://www.adobe.com/go/acrreader.

Windows is either a registered trademark or a trademark of Microsoft Corporation in the United States and/or other countries. Mac is a trademark of Apple Inc., registered in the United States and other countries. Linux is the registered trademark of Linus Torvalds in the U.S. and other countries.

#### Sample Outgoing Subcontractor Commitment Letter

Instructions: Please provide this letter as a template/guideline to other entities participating as subcontracts under UNC-CH's prime award. Have the subcontractor/organization fill in the blank areas and those areas marked in **BOLD ITALICS**.

Organization Letterhead Organization Name Organization Address

Date

Terry Magnuson Vice Chancellor for Research UNC Office of Sponsored Research (OSR) 104 Airport Drive, Suite 2200, CB 1350 Chapel Hill, NC 27599-1350

Reference: Response to solicitation/RFP/RFA number \_\_\_\_\_, entitled \_\_\_\_\_, dated

Dear\_\_\_\_,

This letter confirms that the appropriate program and administrative personnel at *Organization* have reviewed the above referenced Solicitation/RFP/RFA and are committed to enter into a subcontract with The University of North Carolina at Chapel Hill (UNC-CH) for the performance period of \_\_\_\_\_\_ to \_\_\_\_\_. The work to be performed by *Organization* \_\_\_\_\_\_ does \_\_\_\_\_ does not include \_\_\_\_\_\_ animal and/or \_\_\_\_\_\_ human research subjects. The UNC-CH Principal Investigator on this proposal is \_\_\_\_\_\_. *Organization* \_\_\_\_\_\_ does \_\_\_\_\_ does not maintain an active and enforced conflict of interest policy meeting the requirements of 42 CFR Part 50, Subpart F and 45 CFR Part 94. The organization's DUNS number is

The *Organization's* budget, budget justification and scope of work are provided as separate enclosures to this letter. The estimated cost of the proposed subcontract will not exceed \$\_\_\_\_\_ and includes appropriate direct and indirect costs.

Furthermore, by submission of this commitment letter *Organization* and its Principal Investigator (PI) certify (1) that the information submitted within the application is true, complete and accurate to the best of the *Organization's* and PI's knowledge; (2) that any false, fictitious, or fraudulent statements or claims may subject the *Organization* and PI to criminal, civil, or administrative penalties; and (3) that the PI agrees to accept responsibility for the scientific conduct of the project and to provide the required progress reports if an award is made as a result of UNC-CH's application.

If you have any questions, please contact the undersigned at \_\_\_\_\_.

Sincerely,

Signature of Authorized Organization Official

Signature of Principal Investigator

Enclosed: Budget, Budget Justification, Scope of Work

## Re: 2019 Progress report for R01 Al110700

From:	Sims, Amy C <sims0018@email.unc.edu></sims0018@email.unc.edu>
То:	Anne Mockovak <a-mock@umn.edu>, Melissa Dargay <mdargay@umn.edu></mdargay@umn.edu></a-mock@umn.edu>
Cc:	Caldwell, Chandra <ccaldwel@email.unc.edu>, Fang Li <lifang@umn.edu>, Baric, Ralph S <rbaric@email.unc.edu></rbaric@email.unc.edu></lifang@umn.edu></ccaldwel@email.unc.edu>
Sent:	January 7, 2019 4:15:15 PM CST
Received:	January 7, 2019 4:15:17 PM CST

Thank you very much! The emails for Dawn kept bouncing back.

From: Anne Mockovak <a-mock@umn.edu> Date: Monday, January 7, 2019 at 5:13 PM

To: "Sims, Amy C" <sims0018@email.unc.edu>, Melissa Dargay <mdargay@umn.edu> Cc: "Caldwell, Chandra" <ccaldwel@email.unc.edu>, Fang Li <lifang@umn.edu>, "Baric, Ralph S" <rbaric@email.unc.edu>

Subject: Re: 2019 Progress report for R01 Al110700

Amy,

Melissa Dargay is the new grants contact for our department. I've copied her on this email. Anne

On Mon, Jan 7, 2019 at 4:01 PM Sims, Amy C <<u>sims0018@email.unc.edu</u>> wrote:

All,

UNC will need the following information for the R01 Al110700 Progress Report by February 1, 2019.

Please send the required documents to both myself and Chandra Caldwell cc'd above.

Thank you in advance! Please let me know if you have any questions. Thank you!

#### Documents needed from the University of Minnesota

--current NIH other support for Fang Li

--complete the attached personnel report (\*\*please include eRA username for key personnel, GRAs and postdocs)

-- a budget for the total costs of \$372,400 (amount includes direct and indirect costs) using the PDF budget file attached

--budget justification

-- a signed LOI for the budget year of April 1, 2019 – March 31, 2020 using the attached template.

Amy Sims, Ph.D. Associate Professor UNC Chapel Hill Office phone: 919-966-7991 Email: <u>sims0018@ad.unc.edu</u> Anne Mockovak Accountant Department of Veterinary and Biomedical Sciences 612.301.2143

# RE: New York Blood Center, Inc.; NYBC Ref. NYBC684; Our Ref. 44682-0005P01; Request for Assignments

From:	Du, Lanying <ldu@nybc.org></ldu@nybc.org>
To:	Edelmann, Lambert <ledelmann@nybc.org></ledelmann@nybc.org>
Cc:	Fang Li <lifang@umn.edu></lifang@umn.edu>
Sent:	January 8, 2019 11:24:52 AM CST
Received:	January 8, 2019 11:25:02 AM CST

Hi Lambert,

The patent office of Fang's university would like you to send files to them directly before they can sign the assignment.

Fang,

Can you give Lambert the contact information of your patent office?

Thanks, Lanying

From: Edelmann, Lambert
Sent: Tuesday, January 08, 2019 12:11 PM
To: Du, Lanying <LDu@nybc.org>
Subject: FW: New York Blood Center, Inc.; NYBC Ref. NYBC684; Our Ref. 44682-0005P01; Request for Assignments

Lanying, can you please remind me if Fang Li signed the assignment document? Thank you.

From: Cathy O'Brien <<u>OBrien@fr.com</u>>
Sent: Wednesday, January 02, 2019 2:08 PM
To: Edelmann, Lambert <<u>LEdelmann@nybc.org</u>>
Cc: Leah Randles <<u>randles@fr.com</u>>; Teresa Lavoie <<u>lavoie@fr.com</u>>; <u>otcpatent@umn.edu</u>; APS Outgoing
<<u>APSO@fr.com</u>>
Subject: New York Blood Center, Inc.; NYBC Ref. NYBC684; Our Ref. 44682-0005P01; Request for Assignments

Re: SUBUNIT VACCINESApplicant:New York Blood Center, Inc. et al.Application No.:62/751,470Filing Date:October 26, 2018Country:United StatesYour Ref.:NYBC684Our Ref.:44682-0005P01

Dear Lambert:

Please accept my apologies for the confusion with regards to the Assignment documents for the abovereferenced matter. Attached are updated copies of the Assignments. The Assignments for Wanbo Tai and Lanying Du should be signed in the presence of two witnesses, and the Assignment for Fang Li should be signed and notarized. The company/university officials should also sign at the bottom of the forms where indicated.

Kindly return the Assignments to us by email at your earliest opportunity for recordation in the U.S. Patent and Trademark Office.

If you have any questions, do not hesitate to contact us.

Best regards, Cathy

Cathy O'Brien :: US & Foreign Patent Paralegal/Case Manager :: Fish & Richardson P.C. One Marina Park Drive, Boston, MA 02210-1878 Direct: 617 956 5982 :: Main: 617 542 5070 :: Fax: 617 542 8906 :: fr.com

Please copy <u>apsi@fr.com</u> on all patent and trademark email correspondence.

## LIFESAVING INNOVATION SINCE 1964



This email transmission and any documents, files or previous email messages attached to it may contain information that is confidential or legally privileged. If you are not the intended recipient or a person responsible for delivering this transmission to the intended recipient, you are hereby notified that you must not read this transmission and that any disclosure, copying, printing, distribution or use of this transmission is strictly prohibited. If you have received this transmission in error, please immediately notify the sender by telephone or return email and delete the original transmission and its attachments without reading or saving in any manner.

# RE: New York Blood Center, Inc.; NYBC Ref. NYBC684; Our Ref. 44682-0005P01; Request for Assignments

From:	Edelmann, Lambert <ledelmann@nybc.org></ledelmann@nybc.org>
То:	otcpatent@umn.edu, Fang Li <lifang@umn.edu></lifang@umn.edu>
Cc:	Du, Lanying <ldu@nybc.org></ldu@nybc.org>
Sent:	January 8, 2019 11:39:15 AM CST
Received:	January 8, 2019 11:39:24 AM CST
Attachments:	Updated Fang Li Assignment.pdf

Hi Fang,

Can you please sign the attached patent document in front of a notary who also signs and notarizes and then have your patent office execute the document. Thank you,

Lambert

Lambert Edelmann PhD Director Scientific Business Development

Comprehensive Cell Solutions New York Blood Center

310 East 67<sup>th</sup> Street New York, NY 10065 Phone (office) 212-570-3215

Comprehensive Cell Solutions www.comprehensivecellsolutions.com

From: Du, Lanying
Sent: Tuesday, January 08, 2019 12:25 PM
To: Edelmann, Lambert <LEdelmann@nybc.org>
Cc: 'Fang Li' <lifang@umn.edu>
Subject: RE: New York Blood Center, Inc.; NYBC Ref. NYBC684; Our Ref. 44682-0005P01; Request for Assignments

Hi Lambert,

The patent office of Fang's university would like you to send files to them directly before they can sign the assignment.

Fang,

Can you give Lambert the contact information of your patent office?

Thanks, Lanying

From: Edelmann, Lambert
Sent: Tuesday, January 08, 2019 12:11 PM
To: Du, Lanying <<u>LDu@nybc.org</u>>
Subject: FW: New York Blood Center, Inc.; NYBC Ref. NYBC684; Our Ref. 44682-0005P01; Request for Assignments

Lanying, can you please remind me if Fang Li signed the assignment document? Thank you.

From: Cathy O'Brien <<u>OBrien@fr.com</u>> Sent: Wednesday, January 02, 2019 2:08 PM To: Edelmann, Lambert <<u>LEdelmann@nybc.org</u>> **Cc:** Leah Randles <<u>randles@fr.com</u>>; Teresa Lavoie <<u>lavoie@fr.com</u>>; <u>otcpatent@umn.edu</u>; APS Outgoing <<u>APSO@fr.com</u>>

Subject: New York Blood Center, Inc.; NYBC Ref. NYBC684; Our Ref. 44682-0005P01; Request for Assignments

Re: SUBUNIT VACCINESApplicant:New York Blood Center, Inc. et al.Application No.:62/751,470Filing Date:October 26, 2018Country:United StatesYour Ref.:NYBC684Our Ref.:44682-0005P01

#### Dear Lambert:

Please accept my apologies for the confusion with regards to the Assignment documents for the abovereferenced matter. Attached are updated copies of the Assignments. The Assignments for Wanbo Tai and Lanying Du should be signed in the presence of two witnesses, and the Assignment for Fang Li should be signed and notarized. The company/university officials should also sign at the bottom of the forms where indicated.

Kindly return the Assignments to us by email at your earliest opportunity for recordation in the U.S. Patent and Trademark Office.

If you have any questions, do not hesitate to contact us.

Best regards, Cathy

Cathy O'Brien :: US & Foreign Patent Paralegal/Case Manager :: Fish & Richardson P.C. One Marina Park Drive, Boston, MA 02210-1878 Direct: 617 956 5982 :: Main: 617 542 5070 :: Fax: 617 542 8906 :: fr.com

Please copy apsi@fr.com on all patent and trademark email correspondence.

This email message is for the sole use of the intended recipient(s) and may contain confidential and privileged information. Any unauthorized use or disclosure is prohibited. If you are not the intended recipient, please contact the sender by reply email and destroy all copies of the original message.

### LIFESAVING INNOVATION SINCE 1964

#### Donate Blood | Volunteer | Support NYBC

This email transmission and any documents, files or previous email messages attached to it may contain information that is confidential or legally privileged. If you are not the intended recipient or a person responsible for delivering this transmission to the intended recipient, you are hereby notified that you must not read this transmission and that any disclosure, copying, printing, distribution or use of this transmission is strictly prohibited. If you have received this transmission in error, please immediately notify the sender by telephone or return email and delete the original transmission and its attachments without reading or saving in any manner.

# Re: New York Blood Center, Inc.; NYBC Ref. NYBC684; Our Ref. 44682-0005P01; Request for Assignments

From:	Fang Li <lifang@umn.edu></lifang@umn.edu>
То:	Du, Lanying <ldu@nybc.org></ldu@nybc.org>
Cc:	Edelmann, Lambert <ledelmann@nybc.org></ledelmann@nybc.org>
Sent:	January 9, 2019 1:09:17 PM CST

Paul Savereide <<u>save0003@umn.edu</u>>

is the person who is charge of patents here.

thanks

On Tue, Jan 8, 2019 at 11:25 AM Du, Lanying <<u>LDu@nybc.org</u>> wrote:

Hi Lambert,

The patent office of Fang's university would like you to send files to them directly before they can sign the assignment.

Fang,

Can you give Lambert the contact information of your patent office?

Thanks,

Lanying

From: Edelmann, Lambert Sent: Tuesday, January 08, 2019 12:11 PM To: Du, Lanying <<u>LDu@nybc.org</u>> Subject: FW: New York Blood Center, Inc.; NYBC Ref. NYBC684; Our Ref. 44682-0005P01; Request for Assignments

Lanying, can you please remind me if Fang Li signed the assignment document? Thank you.

**Cc:** Leah Randles <<u>randles@fr.com</u>>; Teresa Lavoie <<u>lavoie@fr.com</u>>; <u>otcpatent@umn.edu</u>; APS Outgoing <<u>APSO@fr.com</u>>

Subject: New York Blood Center, Inc.; NYBC Ref. NYBC684; Our Ref. 44682-0005P01; Request for Assignments

#### **Re: SUBUNIT VACCINES**

Applicant: New York Blood Center, Inc. et al.

Application No.: 62/751,470

Filing Date: October 26, 2018

Country: United States

Your Ref.: NYBC684

Our Ref.: 44682-0005P01

### Dear Lambert:

Please accept my apologies for the confusion with regards to the Assignment documents for the above-referenced matter. Attached are updated copies of the Assignments. The Assignments for Wanbo Tai and Lanying Du should be signed in the presence of two witnesses, and the Assignment for Fang Li should be signed and notarized. The company/university officials should also sign at the bottom of the forms where indicated.

Kindly return the Assignments to us by email at your earliest opportunity for recordation in the U.S. Patent and Trademark Office.

If you have any questions, do not hesitate to contact us.

Best regards,

Cathy

**Cathy O'Brien ::** US & Foreign Patent Paralegal/Case Manager **::** Fish & Richardson P.C. One Marina Park Drive, Boston, MA 02210-1878 Direct: 617 956 5982 **::** Main: 617 542 5070 **::** Fax: 617 542 8906 **::** <u>fr.com</u>

## LIFESAVING INNOVATION SINCE 1964

#### Donate Blood | Volunteer | Support NYBC

This email transmission and any documents, files or previous email messages attached to it may contain information that is confidential or legally privileged. If you are not the intended recipient or a person responsible for delivering this transmission to the intended recipient, you are hereby notified that you must not read this transmission and that any disclosure, copying, printing, distribution or use of this transmission is strictly prohibited. If you have received this transmission in error, please immediately notify the sender by telephone or return email and delete the original transmission and its attachments without reading or saving in any manner.

Fang Li, Ph.D. Associate Professor Department of Veterinary and Biomedical Sciences University of Minnesota Twin Cities 612-625-6149, <u>lifang@umn.edu</u> <u>http://www.msi.umn.edu/~lifang</u>

On Tue, Jan 8, 2019 at 11:39 AM Edelmann, Lambert <<u>LEdelmann@nybc.org</u>> wrote:

Hi Fang,

Can you please sign the attached patent document in front of a notary who also signs and notarizes and then have your patent office execute the document.

Thank you,

Lambert

Director

Scientific Business Development

**Comprehensive Cell Solutions** 

New York Blood Center

Lambert Edelmann PhD

310 East 67th Street

New York, NY 10065

Phone (office) 212-570-3215

**Comprehensive Cell Solutions** 

www.comprehensivecellsolutions.com

From: Du, Lanying Sent: Tuesday, January 08, 2019 12:25 PM To: Edelmann, Lambert <<u>LEdelmann@nybc.org</u>> Cc: 'Fang Li' <<u>lifang@umn.edu</u>> Subject: RE: New York Blood Center, Inc.; NYBC Ref. NYBC684; Our Ref. 44682-0005P01; Request for Assignments

Hi Lambert,

The patent office of Fang's university would like you to send files to them directly before they can sign the assignment.

Fang,

Can you give Lambert the contact information of your patent office?

Thanks,

Lanying

From: Edelmann, Lambert Sent: Tuesday, January 08, 2019 12:11 PM To: Du, Lanying <<u>LDu@nybc.org</u>> Subject: FW: New York Blood Center, Inc.; NYBC Ref. NYBC684; Our Ref. 44682-0005P01; Request for Assignments

Lanying, can you please remind me if Fang Li signed the assignment document? Thank you.

From: Cathy O'Brien <<u>OBrien@fr.com</u>> Sent: Wednesday, January 02, 2019 2:08 PM To: Edelmann, Lambert <<u>LEdelmann@nybc.org</u>> Cc: Leah Randles <<u>randles@fr.com</u>>; Teresa Lavoie <<u>lavoie@fr.com</u>>; <u>otcpatent@umn.edu</u>; APS Outgoing <<u>APSO@fr.com</u>> Subject: New York Blood Center, Inc.; NYBC Ref. NYBC684; Our Ref. 44682-0005P01; Request for Assignments

Re: SUBUNIT VACCINES

Applicant: New York Blood Center, Inc. et al.

Application No.: 62/751,470

Filing Date: October 26, 2018

Country: United States

Your Ref.: NYBC684

Our Ref.: 44682-0005P01

Dear Lambert:

Please accept my apologies for the confusion with regards to the Assignment documents for the above-referenced matter. Attached are updated copies of the Assignments. The Assignments for Wanbo Tai and Lanying Du should be signed in the presence of two witnesses, and the Assignment for Fang Li should be signed and notarized. The company/university officials should also sign at the bottom of the forms where indicated.

Kindly return the Assignments to us by email at your earliest opportunity for recordation in the U.S. Patent and Trademark Office.

If you have any questions, do not hesitate to contact us.

Best regards,

Cathy

Cathy O'Brien :: US & Foreign Patent Paralegal/Case Manager :: Fish & Richardson P.C. One Marina Park Drive, Boston, MA 02210-1878 Direct: 617 956 5982 :: Main: 617 542 5070 :: Fax: 617 542 8906 :: fr.com

Please copy apsi@fr.com on all patent and trademark email correspondence.



## LIFESAVING INNOVATION SINCE 1964



Donate Blood | Volunteer | Support NYBC

This email transmission and any documents, files or previous email messages attached to it may contain information that is confidential or legally privileged. If you are not the intended recipient or a person responsible for delivering this transmission to the intended recipient, you are hereby notified that you must not read this transmission and that any disclosure, copying, printing, distribution or use of this transmission is strictly prohibited. If you have received this transmission in error, please immediately notify the sender by telephone or return email and delete the original transmission and its attachments without reading or saving in any manner.

On Tue, Jan 8, 2019 at 11:39 AM Edelmann, Lambert <<u>LEdelmann@nybc.org</u>> wrote:

Hi Fang,

Can you please sign the attached patent document in front of a notary who also signs and notarizes and then have your patent office execute the document.

Thank you,

Lambert

Lambert Edelmann PhD

Director

Scientific Business Development

**Comprehensive Cell Solutions** 

New York Blood Center

New York, NY 10065

Phone (office) 212-570-3215

Comprehensive Cell Solutions

www.comprehensivecellsolutions.com

From: Du, Lanying Sent: Tuesday, January 08, 2019 12:25 PM To: Edelmann, Lambert <<u>LEdelmann@nybc.org</u>> Cc: 'Fang Li' <<u>lifang@umn.edu</u>> Subject: RE: New York Blood Center, Inc.; NYBC Ref. NYBC684; Our Ref. 44682-0005P01; Request for Assignments

Hi Lambert,

The patent office of Fang's university would like you to send files to them directly before they can sign the assignment.

Fang,

Can you give Lambert the contact information of your patent office?

Thanks,

Lanying

From: Edelmann, Lambert Sent: Tuesday, January 08, 2019 12:11 PM To: Du, Lanying <<u>LDu@nybc.org</u>> Subject: FW: New York Blood Center, Inc.; NYBC Ref. NYBC684; Our Ref. 44682-0005P01; Request for Assignments

Lanying, can you please remind me if Fang Li signed the assignment document? Thank you.

From: Cathy O'Brien <<u>OBrien@fr.com</u>> Sent: Wednesday, January 02, 2019 2:08 PM To: Edelmann, Lambert <<u>LEdelmann@nybc.org</u>> Cc: Leah Randles <<u>randles@fr.com</u>>; Teresa Lavoie <<u>lavoie@fr.com</u>>; <u>otcpatent@umn.edu</u>; APS Outgoing <<u>APSO@fr.com</u>> Subject: New York Blood Center, Inc.; NYBC Ref. NYBC684; Our Ref. 44682-0005P01; Request for Assignments

**Re: SUBUNIT VACCINES** 

Applicant: New York Blood Center, Inc. et al.

Application No.: 62/751,470

Filing Date: October 26, 2018

Country: United States

Your Ref.: NYBC684

Our Ref.: 44682-0005P01

Dear Lambert:

Please accept my apologies for the confusion with regards to the Assignment documents for the above-referenced matter. Attached are updated copies of the Assignments. The Assignments for Wanbo Tai and Lanying Du should be signed in the presence of two witnesses, and the Assignment for Fang Li should be signed and notarized. The company/university officials should also sign at the bottom of the forms where indicated.

Kindly return the Assignments to us by email at your earliest opportunity for recordation in the U.S. Patent and Trademark Office.

If you have any questions, do not hesitate to contact us.

Best regards,

Cathy

Cathy O'Brien :: US & Foreign Patent Paralegal/Case Manager :: Fish & Richardson P.C. One Marina Park Drive, Boston, MA 02210-1878 Direct: 617 956 5982 :: Main: 617 542 5070 :: Fax: 617 542 8906 :: fr.com

Please copy apsi@fr.com on all patent and trademark email correspondence.



# LIFESAVING INNOVATION SINCE 1964



Donate Blood | Volunteer | Support NYBC

This email transmission and any documents, files or previous email messages attached to it may contain information that is confidential or legally privileged. If you are not the intended recipient or a person responsible for delivering this transmission to the intended recipient, you are hereby notified that you must not read this transmission and that any disclosure, copying, printing, distribution or use of this transmission is strictly prohibited. If you have received this transmission in error, please immediately notify the sender by telephone or return email and delete the original transmission and its attachments without reading or saving in any manner.

Fang Li, Ph.D. Associate Professor Department of Veterinary and Biomedical Sciences University of Minnesota Twin Cities 612-625-6149, <u>lifang@umn.edu</u> <u>http://www.msi.umn.edu/~lifang</u>

Fang Li, Ph.D. Associate Professor Department of Veterinary and Biomedical Sciences University of Minnesota Twin Cities 612-625-6149, <u>lifang@umn.edu</u> <u>http://www.msi.umn.edu/~lifang</u>

# Invitation letter for the 8th International Symposium on Emerging Viral Diseases

From:	胡犇 <huben@wh.iov.cn></huben@wh.iov.cn>
То:	lifang@umn.edu
Cc:	石正丽 <zlshi@wh.iov.cn></zlshi@wh.iov.cn>
Sent:	August 27, 2018 8:50:44 AM CDT
Received:	August 27, 2018 8:50:58 AM CDT
Attachments:	Invitation letter Fang Li.pdf

Dear Prof. Li:

Please find the invitation letter for the international symposium held by Wuhan Institute of Virology in October.

We are very glad that you can attend the meeting and give a talk about your recent research work.

I don't know whether you need a letter with the official seal of WIV for China visa application. If so, please let me know and I will prepare it immediately.

Thanks.

Best regards

Ben Hu Ph.D

Research assistant

Wuhan Institute of Virology, CAS

# 1. Invitation letter Fang Li.pdf

Туре:	application/pdf
Size:	143 KB (146,628 bytes)



# ISEVD 第八届新生病毒性疾病控制学术研讨会 The 8th International Symposium on Emerging Viral Diseases

August 27, 2018 Fang Li, Ph.D. Associate Professor Department of Veterinary and Biomedical Sciences University of Minnesota Twin Cities

Dear Dr. Fang Li:

The 8th International Symposium on Emerging Viral Diseases will be held in October 20-22, 2018 in Wuhan, China. The symposium is organized by Wuhan Institute of Virology, Chinese Academy of Sciences, and will cover a variety of topics including pathogen biology of emerging viruses, virus-host interaction, antiviral immunity, etc. This biennial symposium has become an important event for leading Chinese and international virologists to discuss cutting-edge science on emerging viruses, as well as to foster global collaborations.

It is our great pleasure to invite you to attend this symposium and give an oral presentation. As an invited speaker, your accommodation in Wuhan will be covered by the conference and your registration fee will be waived. Due to budget constraint, we are regretfully unable to cover your travel expenses.

If you accept this invitation, please submit the abstract of your presentation to the meeting secretary Dr. Ben Hu (huben@wh.iov.cn) by September 20th. We look forward to seeing you again in Wuhan.

Sincerely Yours,

Xi Thom

Xi Zhou, Ph.D Senior Scientist & Professor Wuhan Institute of Virology, CAS E-mail: zhouxi@wh.iov.cn Tel: 86-27-87197727



Peng Zhou, Ph.D Senior Scientist & Professor Wuhan Institute of Virology, CAS E-mail: peng.zhou@wh.iov.cn Tel: 86-27-87197311



# Re: Invitation letter for the 8th International Symposium on Emerging Viral Diseases

From:	Fang Li <lifang@umn.edu></lifang@umn.edu>
То:	胡犇 <huben@wh.iov.cn></huben@wh.iov.cn>
Cc:	石正丽 <b><zlshi@wh.iov.cn></zlshi@wh.iov.cn></b>
Sent:	August 27, 2018 1:11:57 PM CDT
Received:	August 27, 2018 1:11:57 PM CDT
Thanks, Ben.	

Do you have a copy of the meeting agenda? I will need that to plan my trip.

Best, Fang

On Mon, Aug 27, 2018 at 8:50 AM, 胡犇 <<u>huben@wh.iov.cn</u>> wrote:

Dear Prof. Li:

Please find the invitation letter for the international symposium held by Wuhan Institute of Virology in October.

We are very glad that you can attend the meeting and give a talk about your recent research work.

I don't know whether you need a letter with the official seal of WIV for China visa application. If so, please let me know and I will prepare it immediately.

Thanks.

Best regards

Ben Hu Ph.D

Research assistant

Wuhan Institute of Virology, CAS

Fang Li, Ph.D. Associate Professor Department of Veterinary and Biomedical Sciences University of Minnesota Twin Cities 612-625-6149, <u>lifang@umn.edu</u> <u>http://www.msi.umn.edu/~lifang</u>

# Re: Re: Invitation letter for the 8th International Symposium on Emerging Viral Diseases

From:	胡犇 <huben@wh.iov.cn></huben@wh.iov.cn>
То:	Fang Li <lifang@umn.edu></lifang@umn.edu>
Cc:	石正丽 <zlshi@wh.iov.cn></zlshi@wh.iov.cn>
Sent:	August 27, 2018 11:29:10 PM CDT
Received:	August 27, 2018 11:29:24 PM CDT

Dear Prof Li:

The final program of the meeting has not been decided yet, as we are still collecting abstracts from our speakers.

Generally, 20th October will be date of registration, and the meeting will be on 21st and 22nd. You session will be likely scheduled on 21st afternoon or 22nd morning.

I will update you once the agenda is ready.

Best

Ben

-----原始邮件-----发件人:"Fang Li" <lifang@umn.edu> 发送时间:2018-08-28 02:11:57 (星期二) 收件人: "胡犇" <huben@wh.iov.cn> 抄送: "石正丽" <zlshi@wh.iov.cn> 主题: Re: Invitation letter for the 8th International Symposium on Emerging Viral Diseases

Thanks, Ben.

Do you have a copy of the meeting agenda? I will need that to plan my trip.

Best, Fang

On Mon, Aug 27, 2018 at 8:50 AM, 胡犇 <<u>huben@wh.iov.cn</u>> wrote:

Dear Prof. Li:

Please find the invitation letter for the international symposium held by Wuhan Institute of Virology in October.

We are very glad that you can attend the meeting and give a talk about your recent research work.

I don't know whether you need a letter with the official seal of WIV for China visa application. If so, please let me know and I will prepare it immediately.

Thanks.

Best regards

Ben Hu Ph.D

Research assistant

Wuhan Institute of Virology, CAS

Fang Li, Ph.D. Associate Professor Department of Veterinary and Biomedical Sciences University of Minnesota Twin Cities 612-625-6149, <u>lifang@umn.edu</u> <u>http://www.msi.umn.edu/~lifang</u>

# grant opportunity

From:	Fang Li <lifang@umn.edu></lifang@umn.edu>
То:	Ralph Baric <rbaric@email.unc.edu></rbaric@email.unc.edu>
Sent:	August 31, 2018 9:50:51 AM CDT
Received:	August 31, 2018 9:50:51 AM CDT
Attachments:	nsf18581.pdf
Hi Ralph,	

Please see attached file. Should we submit a proposal on bat CoVs?

Best, Fang --Fang Li, Ph.D. Associate Professor Department of Veterinary and Biomedical Sciences University of Minnesota Twin Cities 612-625-6149, <u>lifang@umn.edu</u> <u>http://www.msi.umn.edu/~lifang</u>

# 1. nsf18581.pdf

Type:application/pdfSize:681 KB (697,833 bytes)

# Ecology and Evolution of Infectious Diseases (EEID)

**PROGRAM SOLICITATION** 

NSF 18-581

# REPLACES DOCUMENT(S): NSF 16-592



National Science Foundation
Directorate for Biological Sciences

Directorate for Social, Behavioral & Economic Sciences



National Institutes of Health

John E. Fogarty International Center

National Institute of General Medical Sciences

National Institute of Allergy and Infectious Diseases



National Institute of Food and Agriculture



U.K. Biotechnology and Biological Sciences Research Council



United States-Israel Binational Science Foundation



National Natural Science Foundation of China

# Full Proposal Deadline(s) (due by 5 p.m. submitter's local time):

November 21, 2018

Third Wednesday in November, Annually Thereafter

# **IMPORTANT INFORMATION AND REVISION NOTES**

This revision adds a new international collaborative partner, the National Natural Science Foundation of China.

Any proposal submitted in response to this solicitation should be submitted in accordance with the revised NSF Proposal & Award Policies & Procedures Guide (PAPPG) (NSF 18-1), which is effective for proposals submitted, or due, on or after January 29, 2018.

# SUMMARY OF PROGRAM REQUIREMENTS

# **General Information**

# Program Title:

#### Ecology and Evolution of Infectious Diseases (EEID)

#### Synopsis of Program:

The multi-agency Ecology and Evolution of Infectious Diseases program supports research on the ecological, evolutionary, and social principles and processes that influence the transmission dynamics of infectious diseases. The central theme of submitted projects must be quantitative or computational understanding of pathogen transmission dynamics. The intent is discovery of principles of infectious disease transmission and testing mathematical or computational models that elucidate infectious disease systems. Projects should be broad, interdisciplinary efforts that go beyond the scope of typical studies. They should focus on the determinants and interactions of transmission among humans, non-human animals, and/or plants. This includes, for example, the spread of pathogens; the influence of environmental factors such as climate; the population dynamics and genetics of reservoir species or hosts; the feedback between ecological transmission and evolutionary dynamics; and the cultural, social, behavioral, and economic dimensions of pathogen transmission. Research may be on zoonotic environmentally-borne, vector-borne, or enteric pathogens of either terrestrial or freshwater systems and organisms, including diseases of animals and plants, at any scale from specific pathogens to inclusive environmental systems. Proposals for research on disease systems of public health concern to developing countries are strongly encouraged, as are disease systems of concern in agricultural systems. Investigators are encouraged to develop the appropriate multidisciplinary team, including for example, modelers, ecologists, bioinformaticians, genomics researchers, social scientists, economists, epidemiologists, evolutionary biologists, entomologists, parasitologists, microbiologists, bacteriologists, virologists, pathologists or veterinarians, with the goal of integrating knowledge across disciplines to enhance our ability to predict and control infectious diseases.

#### Cognizant Program Officer(s):

Please note that the following information is current at the time of publishing. See program website for any updates to the points of contact.

- Katharina Dittmar, Program Director, DEB/NSF, telephone: (703) 292-7799, email: kdittmar@nsf.gov
- Christine Jessup, Program Director, NIH/FIC, telephone: (301) 496-1653, fax: (301) 402-0779, email: christine.jessup@nih.gov
- Peter Johnson, National Program Leader, USDA/NIFA, telephone: (202) 401-1896, email: pjohnson@nifa.usda.gov
- Sadhana Sharma, Strategy and Policy Manager, UKRI-BBSRC, telephone: 44 1793-413099, email: sadhana.sharma@bbsrc.ac.uk
- Rachel (Heni) Haring, Deputy Executive Director, BSF, telephone: 972 2 5828239, email: heni@bsf.org.il
- Xiuping Liu, Division Director, NSFC, telephone: 86 10-62325377, email: liuxp@nsfc.gov.cn
- Jie Shen, Program Manager, NSFC, telephone: 86 10-62327017, email: shenjie@nsfc.gov.cn
- Daniel Janes, Program Director, NIH/NIGMS, telephone: (301) 594-0943, email: daniel.janes@nih.gov
- Stephanie Coomes, Health Scientist Administrator, NIH/NIAID, telephone: (301) 761-6855, email: stephanie.coomes@nih.gov
- Deborah Winslow, Program Director, SBE/NSF, telephone: (703) 292-7315, email: dwinslow@nsf.gov
- Susanna Remold, Program Director, DEB/NSF, telephone: (703) 292-7836, email: sremold@nsf.gov
- Samuel M. Scheiner, Program Director, DEB/NSF, telephone: (703) 292-7175, email: sscheine@nsf.gov
- Colette St. Mary, Program Director, DEB/NSF, telephone: (703) 292-4659, email: cstmary@nsf.gov

#### Applicable Catalog of Federal Domestic Assistance (CFDA) Number(s):

- 10.310 --- USDA-NIFA Agriculture and Food Research Initiative
- 47.074 --- Biological Sciences
- 47.075 --- Social Behavioral and Economic Sciences
- 93.856 --- Microbiology and Infectious Diseases Research
  93.859 --- National Institute of General Medical Sciences
- 93.989 --- John E. Fogarty International Center

# Award Information

Anticipated Type of Award: Standard Grant or Continuing Grant

#### Estimated Number of Awards: 8

#### Anticipated Funding Amount: \$20,000,000

in FY 2019, pending the availability of funds. That amount includes approximately \$7.5M from NSF for new standard or continuing awards, approximately \$7.5M from NIH for new or continuing awards, and \$5M from USDA for new awards. The expected funding from the UKRI-BBSRC for the UK component of the US-UK Collaborative Projects will be a maximum of £2M. The expected funding from the SSF for the Israeli component of the US-Israel Collaborative Projects will be a maximum of \$70,000/year. The expected funding from the NSFC for the Chinese component of the US-China Collaborative Projects will be a maximum of \$49M.

# **Eligibility Information**

#### Who May Submit Proposals:

The categories of proposers eligible to submit proposals to the National Science Foundation are identified in the NSF Proposal & Award Policies & Procedures Guide (PAPPG), Chapter I.E.

#### Who May Serve as PI:

There are no restrictions or limits.

Limit on Number of Proposals per Organization:

There are no restrictions or limits.

#### Limit on Number of Proposals per Pl or Co-Pl: 2

In a given year, an individual may participate as a PI, co-PI, or sub-award lead on no more than **two** proposals submitted in response to this solicitation. **This limit does not include RCN proposals.** In addition, an individual from Israel may participate in no more than **one** US-BSF proposal and an individual from China may participate in no more than **one** US-China proposal. Proposals in excess of the limit for any person will be returned without review in the reverse order received. Participating in a proposal as other senior personnel does not count in this limit. Changes in investigator roles post-submission to meet the eligibility limits will not be allowed. It is the responsibility of the **submitters to confirm that the entire team is within the eligibility guidelines.** 

# **Proposal Preparation and Submission Instructions**

#### A. Proposal Preparation Instructions

- Letters of Intent: Not required
- Preliminary Proposal Submission: Not required
- Full Proposals:
  - Full Proposals submitted via FastLane: NSF Proposal and Award Policies and Procedures Guide (PAPPG) guidelines apply. The complete text of the PAPPG is available electronically on the NSF website at:
  - https://www.nsf.gov/publications/pub\_summ.jsp?ods\_key=pappg.
     Full Proposals submitted via Grants.gov: NSF Grants.gov Application Guide: A Guide for the Preparation and Submission of NSF Applications via Grants.gov guidelines apply (Note: The NSF Grants.gov Application Guide is available on the Grants.gov website and on the NSF website at: https://www.nsf.gov/publications/pub\_summ.jsp?ods\_key=qants.gov/publications/pub\_summ.jsp?

#### **B. Budgetary Information**

• Cost Sharing Requirements:

Inclusion of voluntary committed cost sharing is prohibited.

• Indirect Cost (F&A) Limitations:

Not Applicable

• Other Budgetary Limitations:

Other budgetary limitations apply. Please see the full text of this solicitation for further information.

- C. Due Dates
  - Full Proposal Deadline(s) (due by 5 p.m. submitter's local time):
    - November 21, 2018

Third Wednesday in November, Annually Thereafter

#### **Proposal Review Information Criteria**

#### Merit Review Criteria:

National Science Board approved criteria. Additional merit review considerations apply. Please see the full text of this solicitation for further information.

## **Award Administration Information**

#### Award Conditions:

Additional award conditions apply. Please see the full text of this solicitation for further information.

#### **Reporting Requirements:**

Additional reporting requirements apply. Please see the full text of this solicitation for further information.

#### **TABLE OF CONTENTS**

**Summary of Program Requirements** 

- I. Introduction
- II. Program Description
- **III. Award Information**
- **IV. Eligibility Information**

#### V. Proposal Preparation and Submission Instructions

- A. Proposal Preparation InstructionsB. Budgetary Information
- C. Due Dates
- D. FastLane/Grants.gov Requirements

#### VI. NSF Proposal Processing and Review Procedures

- A. Merit Review Principles and Criteria
- B. Review and Selection Process

#### VII. Award Administration Information

- A. Notification of the Award
- **B.** Award Conditions C. Reporting Requirements
- VIII. Agency Contacts
- **IX. Other Information**

## I. INTRODUCTION

The past twenty years have seen a dramatic increase in our awareness of the need to understand the ecological and evolutionary drivers of disease emergence and transmission dynamics. While our knowledge has increased about specific systems and the basic principles of simple systems, understanding of complex systems and translation of those principles into ecosystem, public health, and agricultural health management tools remains challenging. System complexity includes such factors as multiple interacting species of hosts, pathogens and/or vectors; interactions among pathogenic and non-pathogenic microbes; interactions between biological, cultural and social factors; effects of spatial and temporal structure; and evolutionary dynamics.

The emergence and the re-emergence of numerous infectious diseases around the world have coincided with unprecedented rates of change in the structure and diversity of the environment and human social and economic systems. Nearly all of the world's terrestrial and aquatic ecosystems have undergone dramatic changes due to a variety of human activities such as habitat transformation, human displacement and relocation, urbanization, rapid long-distance transport and increased international trade, species invasions, deliberate introduction of infectious diseases for biological control, wildlife trafficking, chemical waste contamination, use of antimicrobial agents in agriculture and medicine, and climate change. The coincidence of broad scale environmental changes, the expansion of human social and economic networks, and the emergence of infectious diseases may point to underlying predictable ecological and eco-evolutionary relationships

We have improved our ability to define the molecular identity and dynamics of pathogens, and have greatly increased our understanding of host defense systems. We are able to apply genetic knowledge to understand the evolutionary dynamics of infectious diseases. These improvements have contributed significantly to our knowledge of the epidemiology and transmission patterns of diseases. However, the relationship of these factors to the biotic and structural complexity of ecological, agricultural, and social systems in which transmission occurs remains poorly understood. For example, little is known about the transmission dynamics of interacting pathogens and non-pathogens within a common host. In addition, although these dynamics take place over evolutionary time for pathogens and in the context of social systems, insufficient attention has been given to integrating ecological, epidemiological, evolutionary, and socio-economic dynamics.

At present, basic and applied research in infectious disease ecology and evolution are not well integrated. The potential benefits of an interdisciplinary research program in this area include:

development of disease transmission theory,

- improved understanding of how diseases (re)emerge,
- improved understanding of host population and ecosystem effects on disease transmission,
- increased capacity to forecast and respond to outbreaks,
- improved understanding of unintended health effects of development projects affecting terrestrial and freshwater systems,
- enhanced safety of food supplies, and
- improved strategies to control or prevent infectious diseases and enhance biosecurity.

An understudied aspect of disease transmission is the importance of socio-ecological factors and processes. Important new insights into the drivers and control of infectious diseases in humans and other species can only be achieved by integrated approaches that take into account the ways in which the natural and social environments affect the emergence and spread of infectious disease. This concept, often called "one health," links medical, veterinary, social and environmental sciences by drawing on a common pool of knowledge between the three sectors in order to exploit the potential of animal disease research to provide insights into ecosystem, agricultural, and human health.

This activity is a continuation of the previous joint National Science Foundation/National Institutes of Health/United States Department of Agriculture (NSF/NIH/USDA) Ecology of Infectious Disease competition. Information on past awards can be found at EEID Awards. Additional information for NIH can be found at http://www.fic.nih.gov/Programs/Pages/ecology-infectious-diseases.aspx and for USDA at https://nifa.usda.gov/funding-opportunity/ecology-and-evolution-infectious-diseases.

# **II. PROGRAM DESCRIPTION**

The goal of the Ecology and Evolution of Infectious Diseases (EEID) program is to support important and innovative research on the ecological, evolutionary, and socio-ecological principles that influence the transmission dynamics of infectious diseases. The program's focus is on the discovery of general principles and processes and on building and testing models that elucidate these principles. **Projects must address the quantitative or computational understanding of pathogen transmission dynamics**. Research in EEID is expected to be an interdisciplinary effort that goes beyond the scope of typical studies funded by the standing programs of the partner agencies. Projects should bring together such areas as anthropology, bioinformatics, computational science, ecology, economics, epidemiology, evolution, food science, genomics, geography, global health, mathematics, medicine, microbiology, plant science, population biology, sociology, physical environmental sciences, systems science, and veterinary medicine. Research within EEID is expected to generate rigorously characterized and tested models that are of value to the scientific community, but also may be useful in decision making. The history of the EEID program has shown that the most competitive proposals are those that advance broad, conceptual knowledge that reaches beyond the specific system under study and that may be useful for understanding public, agricultural or ecosystem health, natural resource use and wildlife management, and/or economic development. Such proposals are typically interdisciplinary in their approach and/or the nature of the question(s) being addressed.

Infectious disease transmission reflects complex, dynamic relationships that occur on varying spatial and temporal landscapes, are created by both ecological and evolutionary processes, and are revealed in genome architecture, physiological systems, population dynamics, and community structure, as well as behavioral and social dynamics. The interactions between disease-causing organisms, their vectors, and their host(s) are embedded within much larger networks of interacting systems, including other microorganisms that may or may not cause disease, one or more vector species, and multiple host species. Analysis of environmental influences (biological, geophysical, economic, and social) on individual and population susceptibility is fundamental to understanding these complex systems of infectious diseases. Research into the ecology (population, community, evolutionary, and social) of infectious diseases will contribute to a deeper understanding of these complex infectious disease systems, to the development of well characterized and tested models, and to the elucidation of general ecological and evolutionary principles.

Insights into the dynamics of infectious disease systems may require integration across several temporal, spatial, and functional scales including molecular, individual, population, societal, and ecosystem levels. Similarly, they may require integration across biological, socio-economic, and geophysical domains. The field of evolutionary ecology, which focuses on both the importance of ecological context in studies of evolution and the importance of evolutionary change for ecological systems, may also provide important insights into infectious disease systems. The interplay of evolution and ecology has implications for understanding how infectious agents emerge as pathogens, adapt to one or more hosts, interact with other microbial communities (e.g., microbiome), and are transmitted among hosts.

A critical goal of research supported by this program is the generation of principles and conceptual frameworks that organize and inform the research and that lead to mathematical, computational, and statistical models of infectious disease dynamics. Diverse modeling approaches are appropriate, including, but not limited to, mathematical equations, computational simulations, geospatial algorithms, and statistical models. For the EEID program, the most competitive proposals are organized around an overarching conceptual framework that leads to such a model. Models should aim to be explanatory beyond the specific system under study and must be well-characterized and rigorously tested. Proposals must describe how models will be developed, evaluated, and disseminated. Proposals must identify which individual(s) will oversee the quantitative approaches and provide evidence of demonstrated expertise in mathematical, computational, or statistical modeling and/or data analysis. Likewise, strategies for data collection must be well designed to contribute to and test model design. Proposals must include plans for dissemination of data, models, and tools developed by this program.

A variety of *topics, questions, systems and approaches* are appropriate. Among the areas of particular interest are: the role of social influences on the susceptibility of individuals or populations; multiway interactions between pathogenic and non-pathogenic organisms and their mutual hosts; the role of medical, agricultural or environmental practices on pathogen emergence and transmission; emergence of pathogens from non-pathogenic populations; host switching; evolutionary dynamics in an ecological context such as disease control interventions and drug resistance. These topics have significant ecological and evolutionary components that should be studied as a system, not in isolation. Depending on the hypotheses or research questions being addressed, investigations might entail some combination of laboratory experiments, field observations or manipulations, public health interventions (although clinical trials are beyond the scope of the EEID program), analysis of social and cultural processes, or ethnographic studies. Research may also focus on novel analyses of existing data and/or theoretical investigations of ecological and evolutionary dynamics. Investigations may focus on model infectious disease systems in natural (terrestrial or freshwater) or laboratory settings where those systems elucidate general

#### principles.

Research may use a variety of study systems. The organism(s) or system(s) selected for study should be justified with respect to its suitability to study questions of ecology and/or evolutionary ecology. Research may involve a variety of infectious agents, individual diseases, or groups of diseases, and might involve one or more social systems, regions, habitats, or groups of organisms. Proposals may focus on terrestrial or freshwater systems and organisms and may include infectious diseases of humans, non-human animals, or plants. Regardless of the system or approach taken, a proposal must have a significant focus on the ecology of pathogen transmission to be eligible for funding.

Because of the complexity of studies on the ecology and evolutionary ecology of infectious diseases, multidisciplinary teams of domestic and international collaborators with expertise from diverse disciplines are likely to be most effective. Investigators are encouraged to develop collaborations with public health research communities where that is appropriate. Collaborative teams could include, for example: ecologists, epidemiologists, medical scientists, veterinary scientists, evolutionary biologists, social and behavioral scientists, entomologists, food scientists, microbiologists, pathologists, and parasitologists, geologists, hydrologists, geospatial analysts, and mathematicians. The research plan should indicate how multiple disciplines will be integrated and how new investigators in U.S. and collaborating foreign institutions will be prepared to further this research.

The EEID program is not intended to be the only avenue of support by the participating agencies for supporting research on infectious diseases. Specifically, proposals submitted in response to this announcement must address ecological dynamics and among-host transmission, even when evolutionary studies are a substantive part of the proposal. Investigations that are outside the scope of this EEID announcement include:

- those limited solely to genetic patterns of evolutionary change (e.g., comparative genomics),
- those that focus solely on human diseases without considering the broader ecological context,
- those that focus solely on pathogen discovery, those that focus solely on within-host biological processes, .
- those that focus solely on vector species ecology, and
- those that have not pre-identified at least one pathogenic organism that will be the focus of the study.

Projects focusing on **marine systems are not accepted**, except for those dealing with aquacultural systems within the purview of the USDA-National Institute of Food and Agriculture. Projects focused on disease ecology in marine systems, *might* be appropriate for the Biological Oceanography program in the Division of Ocean Sciences. However, projects that primarily investigate the fundamental microbiology, physiology, or molecular biology (i.e., not ecology) of specific marine syndromes/diseases are not appropriate for the Biological Oceanography program. You may contact program officers in the Biological Oceanography program to clarify the suitability of your project before submission.

The EEID competition broadly welcomes, but does not require, that projects include international collaborators. Three specific forms of collaboration (US-UK Collaborative Projects, US-Israel Collaborative Projects, and US-China Collaborative Projects) are described below. These specific activities do not preclude other international collaborations.

#### EEID Partner Interests

#### **Fogarty International Center**

The Fogarty International Center (FIC) is dedicated to advancing the mission of the National Institutes of Health (NIH) by supporting and facilitating global health research conducted by U.S. and international investigators, building partnerships between health research institutions in the U.S. and abroad, and training the next generation of scientists to address global health needs. The FIC is interested in EEID applications that include explicit plans for capacity building in Low- or Middle-Income Countries (LMICs), as defined by the World Bank and encourages applications that are focused on significant and/or emerging infectious disease threats, including zoonotic disease threats, to human health in LMICs. The FIC will consider supporting meritorious EEID research applications that address the above priorities and/or meritorious EEID Research Coordination Network (RCN) applications aimed at capacity building in LMICs.

#### National Institute of General Medical Sciences

The National Institute of General Medical Sciences (NIGMS) supports basic research that improves understanding of biological processes and lays the foundation for advances in disease diagnoses, prevention, and treatment. NIGMS also has a strong interest in training and support of the nation's scientific workforce. NIGMS is interested in EEID applications that address the evolution of hosts, pathogens and their interactions as well as basic biology and population genetics of hosts and pathogens as they relate to disease transmission and prevention. NIGMS will consider supporting meritorious EEID research applications as single-PI or multi-PI research program grants.

#### National Institute of Allergy and Infectious Diseases

The National Institute of Allergy and Infectious Diseases (NIAID) conducts and supports basic and applied research to better understand, treat, and ultimately prevent infectious, immunologic, and allergic diseases. For more than 60 years, NIAID research has led to new therapies, vaccines, diagnostic tests, and other technologies that have improved the health of millions of people in the United States and around the world. NIAID supports research on nearly 300 infectious agents and investigates the biological properties of these pathogens and the immune system's responses to them. Findings from this research are vital to NIAID efforts to create vaccines, drugs, and diagnostic tools to better diagnose, prevent, and treat infectious diseases.

#### **USDA/NIFA**

The National Institute of Food and Agriculture (NIFA) supports research, education, and extension work that addresses key problems of national, regional, and multi-state importance in sustaining all components of food and agriculture, including farm efficiency and profitability, ranching, bioenergy, forestry (both urban and agroforestry), aquaculture, rural communities and entrepreneurship, human nutrition, food safety, physical and social sciences, home economics and rural human ecology, biotechnology, and conventional breeding, and including both conventional and organic food production systems.

Applicants may submit proposals that support one or more of the seven USDA's strategic goals for FY2018-2022 (https://www.usda.gov/our-agency/about-usda/strategic-goals). Any such activity proposed (e.g., partnerships, exchanges, training, and/or travel), must first and foremost support NIFA's domestic program goals. Applicants must clearly describe and demonstrate how international activities proposed in applications will contribute to and support advances in U.S. agriculture.

#### **US-UK Collaborative Projects**

Recognizing the potential for international collaboration to advance EEID research and education objectives, NSF has partnered for this solicitation with the UK Research and Innovation - Biotechnology and Biological Sciences Research Council (UKRI-BBSRC) of the U.K. This partnership will facilitate coordinated funding of U.S. and U.K. research collaboration.

The focus of US-UK Collaborative Projects should be on understanding the ecology, evolution and transmission dynamics of pathogens of farmed animals (including aquaculture), crops, and/or trees in managed forests or the wider environment. The scope also includes broader related issues, e.g., transmission dynamics of antimicrobial and anti-parasitic resistance, animal pathogens with zoonotic potential, and the interactions of pathogens with animal or plant-associated microbiomes. The Collaborative proposals can include both research projects and Research Coordination Networks. The UK component of the Collaborative proposal must fit within UKRI-BBSRC's remit. For further information, please see www.bbsrc.ac.uk/eeid.

UK researchers applying under this heading must meet UKRI-BBSRC eligibility requirements for managed mode calls and must apply through an institution eligible to receive UKRI-BBSRC's funding. Please see UKRI-BBSRC funding rules: https://bbsrc.ukri.org/funding/apply/.

Project are **strongly encouraged** to contact the relevant Cognizant Program Officer to confirm that the UK component fits UKRI-BBSRC's requirements. Applications with non-eligible UK partners will not be considered for funding as a US-UK Collaborative Projects.

#### **US-Israel Collaborative Proposals**

Recognizing the potential for international collaboration to advance EEID research and education objectives, NSF has partnered for this solicitation with the U.S.-Israel Binational Science Foundation (BSF), which is an organization owned by the two governments with the aim of facilitating scientific relations between them. The Israeli component of the US-Israel Collaborative Projects will be funded by the BSF using special funds provided by the Israeli government.

Israeli researchers applying under this heading must meet BSF eligibility requirements, and must apply through an institution eligible to receive BSF funding. Please see BSF eligibility rules: http://www.bsf.org.il/ElectronicSubmission/GatewayFormsAndGuidelines.aspx? PageId=7&innerTextID=0.

#### **US-UK-Israel Collaborative proposals**

Multinational collaborative research projects that involve researchers from the US, UK and Israel are also welcome. Any such projects must meet the requirements of each of the NSF, the UKRI-BBSRC and the BSF.

#### **US-China Collaborative Proposals**

Recognizing the potential for international collaboration to advance EEID research and education objectives, NSF has partnered for this solicitation with the National Natural Science Foundation of China (NSFC). The Chinese component of the US-China Collaborative Projects will be funded by the NSFC using funds provided by the Chinese government.

Chinese researchers applying under this heading must meet NSFC eligibility requirements, and must apply through an institution eligible to receive NSFC funding. Please see NSFC eligibility rules: http://www.nsfc.gov.cn/nsfc/cen/xmzn/2017xmzn/sqxz.html Applications with non-eligible China partners will not be considered for funding as a US-China Collaborative Projects.

#### Research Coordination Network Projects (RCN)

The EEID program will accept proposals to establish Research Coordination Networks that focus on issues involving infectious disease ecology, socio-ecology, and evolution. RCN projects are also eligible to be submitted as US-UK Collaborative Projects. Information on the scope of RCN projects and the format of those proposals can be found at (https://www.nsf.gov/funding/pgm\_summ.jsp? pims\_id=11691&org=BIO&from=home). Such RCN proposals should be submitted under the EEID solicitation and deadline.

## **III. AWARD INFORMATION**

Award size: Under this solicitation, the maximum total (for all years) award size is \$2.5 million, including indirect costs. US-UK Collaborative Projects can request additional funding for the UK component of the project. The minimum award size is \$1.5 million total project costs for all years, or \$1.0 million for the US component of US-UK, US-Israel and US-China Collaborative Projects. For US-Israel Collaborative Projects, the maximum award size for the Israeli portion is \$70,000/year. For US-China Collaborative Projects, the maximum award size for the Chinese portion is ¥4.5M total project costs for all years.

Award duration: The maximum award duration is five years.

**RCN proposals**: The maximum award size for RCN proposals is \$500,000 as per the RCN solicitation. For US-UK Collaborative RCN proposals, the maximum award size for the US component is \$500,000.

Award number: Approximately 8 new awards are anticipated in FY 2019, depending on the quality of submissions and the availability of funds; the expected funding will be \$19 million. That amount includes approximately \$7.5M from the NSF for new standard or continuing awards, approximately \$7.5M from the NIH for new or continuing awards, and \$5M from the USDA for new awards. Of those 8 awards, 2-4 are anticipated to be US-UK Collaborative Projects, depending on the quality of submissions and the availability of funds; the expected funding from the UKRI-BBSRC for this call is up to £2M. This amount reflects 80% of the full economic costs in the U.K. Of those 8 awards, up to 1 is anticipated to be a US-Israel Collaborative Project, depending on the quality of submissions and the availability of funds; the expected funding from the BSF for the Israeli component of the US-Israel Collaborative Projects will be a

maximum of \$70,000/year. Of those 8 awards, up to 2 are anticipated to be US-China Collaborative Projects for a total of ¥9M, depending on the quality of the submissions and the availability of funds.

Upon conclusion of the review process, meritorious proposals may be recommended for funding by either NSF, NIH, or USDA, at the option of the agencies, not the proposing organizations. Proposals selected for funding by NIH or USDA will need to be reformatted and resubmitted to that agency. Subsequent submission and grant administration procedures will be in accordance with the individual policies of the awarding agency. Further information will be provided to these applicants after selection.

Proposals selected for funding consideration by the NIH will be invited to resubmit to the Division of Receipt and Referral (DRR) in NIH's Center for Scientific Review (CSR) (see Section VI.B). PIs submitting to the NIH must be registered in eRA Commons and the applicant's organization must be registered with SAM, Grants.gov and eRA Commons. PIs should therefore ensure that all registrations required for NIH submission are in place before the NIH receipt deadline.

USDA/NIFA Legislative Authority: The USDA authority for this RFA is contained in Section 7406 of the Food, Conservation, and Energy Act of 2008 (FCEA) (Pub. L. 110-246) which amends section 2(b) of the Competitive, Special, and Facilities Research Grant Act (7 U.S.C. 450i(b)) to authorize the Secretary of Agriculture to establish the Agriculture and Food Research Initiative (AFRI); a new competitive grant program to provide funding for fundamental and applied research, extension, and education to address food and agricultural sciences. AFRI is subject to the provision found at 7 CFR Part 3430.

For US-UK Collaborative Projects, the UK component of the collaboration will be awarded through the UKRI-BBSRC in accordance with its policies. If the UKRI-BBSRC selects an application for funding, the applicant will be required to submit the costs for the UK element of the proposal via the Je-S application submission system before final sign-off. UK collaborators should therefore ensure they are registered Je-S users before the proposal is submitted.

For US-Israel Collaborative Projects, the Israeli component of the collaboration will be awarded through the BSF in accordance with its policies and regulations. The collaborative proposal must be submitted to the BSF by the Israeli scientist by the BSF-established deadline.

For US-China Collaborative Projects, the Chinese component of the collaboration will be awarded through the NSFC in accordance with its policies and regulations. The collaborative proposal must be submitted to the NSFC application submission system by the Chinese scientists by the NSFC-established deadline.

## **IV. ELIGIBILITY INFORMATION**

#### Who May Submit Proposals:

The categories of proposers eligible to submit proposals to the National Science Foundation are identified in the NSF Proposal & Award Policies & Procedures Guide (PAPPG), Chapter I.E.

#### Who May Serve as PI:

There are no restrictions or limits.

#### Limit on Number of Proposals per Organization:

There are no restrictions or limits.

#### Limit on Number of Proposals per PI or Co-PI: 2

In a given year, an individual may participate as a PI, co-PI, or sub-award lead on no more than **two** proposals submitted in response to this solicitation. **This limit does not include RCN proposals.** In addition, an individual from Israel may participate in no more than **one** US-BSF proposal and an individual from China may participate in no more than **one** US-BSF proposal and an individual from China may participate in no more than **one** US-BSF proposal and an individual from China may participate in no more than **one** US-BSF proposal and an individual from China may participate in no more than **one** US-BSF proposal and an individual from China may participate in no more than **one** US-China proposal. Proposals in excess of the limit for any person will be returned without review in the reverse order received. Participating in a proposal as other senior personnel does not count in this limit. Changes in investigator roles post-submission to meet the eligibility limits will not be allowed. It is the responsibility of the submitters to confirm that the entire team is within the eligibility guidelines.

#### Additional Eligibility Info:

NIH Eligibility: Clinical trials are not allowed. The NIH will only consider applications that do not propose clinical trials. Individuals who are considering submitting a proposal in response to this solicitation should review https://grants.nih.gov/ct-decision/ in determining whether the project meets the NIH definition of a Clinical Trial. Institutions eligible for awards by the NIH's Fogarty International Center (FIC) include foreign institutions in low- and middle-income countries (LMICs), as defined by the World Bank (foreign institutions in high-income countries are not eligible for FIC awards).

**USDA/NIFA Eligibility:** Eligible entities for award include, (1) State agricultural experiment stations; (2) colleges and universities (including junior colleges offering associate degrees or higher); (3) university research foundations; (4) other research institutions and organizations; (5) Federal agencies, (6) national laboratories; (7) private organizations or corporations; (8) individuals who are U.S. citizens, nations, or permanent residents; and (9) any group consisting of 2 or more entities identified in (1) through (8). Eligible institutions do not include foreign and international organizations.

# V. PROPOSAL PREPARATION AND SUBMISSION INSTRUCTIONS

# **A. Proposal Preparation Instructions**

**Full Proposal Preparation Instructions:** Proposers may opt to submit proposals in response to this Program Solicitation via Grants.gov or via the NSF FastLane system.

- Full proposals submitted via FastLane: Proposals submitted in response to this program solicitation should be prepared and submitted in accordance with the general guidelines contained in the NSF Proposal & Award Policies & Procedures Guide (PAPPG). The complete text of the PAPPG is available electronically on the NSF website at: <a href="https://www.nsf.gov/publications/pub\_summ.jsp?ods\_key=pappg">https://www.nsf.gov/publications/pub\_summ.jsp?ods\_key=pappg</a>. Paper copies of the PAPPG may be obtained from the NSF Publications Clearinghouse, telephone (703) 292-7827 or by e-mail from nsfpubs@nsf.gov. Proposers are reminded to identify this program solicitation number in the program solicitation block on the NSF Cover Sheet For Proposal to the National Science Foundation. Compliance with this requirement is critical to determining the relevant proposal processing guidelines. Failure to submit this information may delay processing.
- Full proposals submitted via Grants.gov: Proposals submitted in response to this program solicitation via Grants.gov should be
  prepared and submitted in accordance with the NSF Grants.gov Application Guide: A Guide for the Preparation and
  Submission of NSF Applications via Grants.gov. The complete text of the NSF Grants.gov Application Guide is available on
  the Grants.gov website and on the NSF website at: (https://www.nsf.gov/publications/pub\_summ.jsp?
  ods\_key=grantsgovguide). To obtain copies of the Application Guide and Application Forms Package, click on the Apply tab
  on the Grants.gov site, then click on the Apply Step 1: Download a Grant Application Package and Application Instructions link
  and enter the funding opportunity number, (the program solicitation number without the NSF prefix) and press the Download
  Package button. Paper copies of the Grants.gov Application Guide also may be obtained from the NSF Publications
  Clearinghouse, telephone (703) 292-7827 or by e-mail from nsfpubs@nsf.gov.

See PAPPG Chapter II.C.2 for guidance on the required sections of a full research proposal submitted to NSF. Please note that the proposal preparation instructions provided in this program solicitation may deviate from the PAPPG instructions.

Special Information and Supplementary Documentation:

- Proposals Involving Multiple Institutions. Of the two types of collaborative proposal formats described in the Proposal & Award Policies & Procedures Guide, this solicitation allows only a single proposal submission with subawards administered by that lead organization. In the case of proposals involving multiple organizations, a single organization must be identified as the lead, and a single proposal describing the entire project must be submitted by that organization. Funds may be distributed among partner organizations via subawards from the lead organization. A budget on the standard NSF budget form should be submitted for each subawardee. The requirement for a single organizations and to avoid difficulties that ensue in funded projects when individuals change organizations and/or cease to fulfill project responsibilities.
- Research Experiences for Undergraduates. Funds to support Research Experiences for Undergraduates (REUs) should be included in the original proposal. A limited number of post-award supplements may be available if such activities were unforeseen at the time of submission and the request broadens participation in STEM fields. Eligibility for post-award educational supplements for REU, RET, RAHSS, and ROA projects is described on the DEB supplement request website: https://www.nsf.gov/bio/deb/suppopp.jsp. Submission Guidance: The descriptions of proposed REU activities should be included in the Supplementary Documents. For REUs, follow the guidelines for "REU supplement requests as part of a proposal" in the REU solicitation. REU projects must involve students in meaningful ways in ongoing research programs or in research projects specifically designed for the REU student. If the intent is to engage students as technicians, then an REU is not the appropriate support mechanism; instead, salary support should be entered on the Undergraduate Students line of the proposal budget. The description of these activities is limited to 3 pages. If multiple institutions on a collaborative proposal are requesting funds for REUs, all REU activities should be included in one supplementary document, limited to 3 pages. All person related costs, including stipends and/or travel should be placed in Participant Support Costs on the budget. Materials and supplies costs should be included under section G1 of the budget. A detailed breakdown of the budget must be included in the budget for REUs are generally \$6,000-8,000 per student.
- Senior Personnel List Spreadsheet. An additional spreadsheet listing all senior personnel involved in the project must be submitted. The spreadsheet template can be found at https://www.nsf.gov/bio/deb/debpersonnellist.xlsx. Please read the instructions carefully. Using the template, compile an Excel file that provides information for all persons identified in the proposal as: "PI or co-PI" (i.e., those listed on the cover page); "Other Senior Personnel/Subawardee"; or "Other Personnel" who have a biosketch included in the proposal, including all international collaborators. Only one spreadsheet should be submitted per project. The file must include the FastLane proposal ID assigned after submission of your proposal (i.e., not the Temporary ID # or Grants.gov ID #). Once completed, the file should be submitted by email to debtemplate@nsf.gov within one business day of proposal submission.
- Letters of Collaboration. Supplementary Documents may include letters of collaboration from individuals or organizations that are integral parts of the proposed project but are not listed as PI, co-PI, or other senior personnel on the main proposal or any subaward. Such involvement may include subsidiary involvement in some aspect of the project, cooperation on outreach efforts, or documentation of permission to access materials or data. Letters of collaboration should focus solely on affirming that the individual or organization is willing to collaborate on the project as specified in the project description. No additional text, especially elaboration of the nature of activities to be undertaken by the collaborator and endorsements of the protential value or significance of the project for the collaborator, may be included. The template that **must** be used for the preparation of letters of collaboration is provided below.

Letters of collaboration should not be provided from any individual designated as a principal investigator, or a senior personnel, nor are letters of collaboration required from any organization that will be a subawardee in the proposal budget.

Each letter of collaboration **must** be signed by the designated collaborator. Requests to collaborators for letters of collaboration should be made by the PI well in advance of the proposal submission deadline, because they **must** be included at the time of proposal submission. Letters deviating from this template will not be accepted and may be grounds for returning the proposal without review.

#### Template to be used for letters of collaboration

To: NSF \_\_\_\_\_ (Program Title) \_\_\_\_\_ Program

From:

(Printed name of the individual collaborator or name of the organization and name and position of the official submitting this memo)

By signing below (or transmitting electronically), I acknowledge that I am listed as a collaborator on this proposal, entitled "\_\_\_\_\_(proposal title)\_\_\_\_\_," with \_\_\_\_\_(PI name)\_\_\_\_\_ as the Principal Investigator. I agree to undertake the tasks assigned to me or my organization, as described in the project description of the proposal, and I commit to provide or make available the resources specified therein.

Signed: \_\_\_\_\_\_
Organization: \_\_\_\_\_\_
Date:

#### Research Coordination Network proposals

These proposals should begin the title with "**RCN**:" and follow the proposal preparation instructions in the RCN solicitation (https://www.nsf.gov/funding/pgm\_summ.jsp?pims\_id=11691&org=BIO&from=home).

#### **US-UK Collaborative proposals**

For full application: These proposals should begin the title with "**US-UK Collab:**". Collaborative RCN proposals should begin the title with "**US-UK Collab:** RCN:"

Information for the UK portion of US-UK Collaborative Proposals should be included as Supplementary Documents. That information should include the following, and only the following:

- Biographical sketches of UK senior personnel: Those biographical sketches must conform to NSF format and limitations.
   UK budget: Costs for the UK component of the project should be entered onto the Je-S system but the completed form SHOULD NOT be submitted electronically to the UKRI-BBSRC at this stage. Instead, a PDF version of the form should be saved and sent to the US lead PI for inclusion as a supplementary document in the proposal. Also, an electronic copy of this document should be sent to UKRI-BBSRC Cognizant Programme Officer no later than the NSF submission deadline. Full details on what is required can be obtained at (http://www.bbsrc.ac.uk/eeid). Applicants should ensure that they contact the main UK Cognizant Programme Officer at UKRI-BBSRC to discuss the remit of their proposal and to confirm whether they should complete a Je-S form. The researchers will be asked to attend a meeting to be held at either the National Science Foundation or an alternate location. Include the necessary travel costs for attendance at the meeting in the proposed budget.
- 3. Letters of collaboration: Letters of collaboration from UK scientists are required. These letters must be restricted to a statement of intent to collaborate only as described above. Additional information on the nature of the collaboration and the roles of the investigators should be included in the Project Description.
- 4. Institutional endorsement: An institutional certification of the submission must be a signed letter from an authorized U.K. institutional representative with the following text:

"I confirm on behalf of [insert name of institution] that the U.S.-U.K. Collaborative proposal between [insert name of US PI and institution] and [insert name of UK PI] is endorsed and has been submitted by [name of Research Office]."

5. Sharing of unattributed reviews: Unattributed reviews will be shared with UKRI-BBSRC. The following text must be included in a Single Copy Document and signed by the lead investigator, confirming that the investigators involved in the proposal acknowledge and confirm this fact.

On behalf of the proposal investigators, I, \_\_\_\_\_ (insert Lead PI Name), consent that the proposal as well as its unattributed reviews will be shared with the EEID partner-funding agencies.

0			-1	
	a			

Organization:

Date: \_

#### **US-Israel Collaborative proposals**

These proposals should begin the title with "**US-Israel Collab**:". Information for the Israel portion of the US-Israel Collaborative Proposals should be included as Supplementary Documents. That information should include the following, and only the following:

- 1. Biographical sketches of Israeli PIs: Those biographical sketches must conform to NSF format and limitations.
- 2. Israeli budget: Costs for the Israeli component should be copied from the BSF submission of the proposal using the BSF format: http://www.bsf.org.il/ElectronicSubmission/GatewayFormsAndGuidelines.aspx?PageId=7&innerTextID=0
- Letters of collaboration: Letters of collaboration from scientists on the Israeli component are required. These letters must be restricted to a statement of intent to collaborate only as described above. Additional information on the nature of the collaboration and the roles of the investigators should be included in the Project Description.
- 4. Institutional endorsement: An institutional certification of the submission must be a signed letter from an authorized Israeli

institutional representative with the following text:

"I confirm on behalf of [insert name of institution] that the U.S.-Israel Collaborative proposal between [insert name of US PI and institution] and [insert name of Israeli PI] is endorsed and has been submitted by [name of Research Office]."

5. Sharing of unattributed reviews: Unattributed reviews will be shared with the BSF. The following text must be included in a Single Copy Document and signed by the lead investigator, confirming that the investigators involved in the proposal acknowledge and confirm this fact.

On behalf of the proposal investigators, I, \_\_\_\_\_ (insert Lead PI Name), consent that the proposal as well as its unattributed reviews will be shared with the EEID partner-funding agencies.

Signed:

Organization:

Date:

Full proposals that include an Israeli collaboration must be also submitted to the BSF by the Israeli partner, using the BSF submission system: http://www.bsf.org.il/ElectronicSubmission/GatewayFormsAndGuidelines.aspx?PageId=7&innerTextID=0. Additional information can be found at: NSF-BSF Ecology and Evolution of Infectious Diseases (EEID) - Call for Proposal.

#### **US-UK-Israel Collaborative proposals**

These proposals should begin the title with "US-UK-Israel Collab:". Information for the UK and Israel portion should be included as Supplementary Documents as described above.

#### **US-China Collaborative proposals**

These proposals should begin the title with "**US-China Collab**:". Information for the China portion of the US-China Collaborative Proposals should be included as Supplementary Documents. That information should include the following, and only the following:

- Biographical sketches of Chinese PIs: Those biographical sketches must conform to NSF format and limitations.
   Chinese budget: Costs for the Chinese component should be copied from the Chinese submission of the proposal using the NSFC format
- 3. Letters of collaboration: Letters of collaboration from Chinese scientists are required. These letters must be restricted to a statement of intent to collaborate only as described above. Additional information on the nature of the collaboration and the roles of the investigators should be included in the Project Description.
- 4. Sharing of unattributed reviews: Unattributed reviews will be shared with the NSFC. The following text must be included in a Single Copy Document and signed by the lead investigator, confirming that the investigators involved in the proposal acknowledge and confirm this fact.

On behalf of the proposal investigators, I, (*insert Lead PI Name*), consent that the proposal as well as its unattributed reviews will be shared with the EEID partner-funding agencies.

Signed: \_\_\_\_\_\_
Organization: \_\_\_\_\_

Date:

Full proposals that include an Chinese collaboration must be also submitted to the NSFC by the Chinese partner as supplementary documents, including the Letters of Collaboration, to their online applications, using the NSFC application submission system: http://isisn.nsfc.gov.cn/egrantweb/.

# **B. Budgetary Information**

#### Cost Sharing:

Inclusion of voluntary committed cost sharing is prohibited.

#### **Other Budgetary Limitations:**

EEID projects must have a minimum budget of \$1,500,000 in total project costs for all years; US-UK Collaborative, US-Israel, and US-China Collaborative projects must have a minimum budget of \$1,000,000 in total project costs for all years. Research that falls within the scope of the EEID initiative but with project aims that do not require budgets of this magnitude should be directed to the appropriate core program.

#### **Budget Preparation Instructions:**

#### Subawards

In accordance with the applicable award terms and conditions, proposers are reminded of their responsibilities with regard to subawardees. Should an award be made, the primary awardee is responsible for ensuring compliance with the appropriate terms and conditions to, as well as the management and oversight of, any subawardees on the project, including any foreign subawardees.

#### **C. Due Dates**

• Full Proposal Deadline(s) (due by 5 p.m. submitter's local time):

November 21, 2018

Third Wednesday in November, Annually Thereafter

# D. FastLane/Grants.gov Requirements

#### For Proposals Submitted Via FastLane:

To prepare and submit a proposal via FastLane, see detailed technical instructions available at: https://www.fastlane.nsf.gov/a1/newstan.htm. For FastLane user support, call the FastLane Help Desk at 1-800-673-6188 or e-mail fastlane@nsf.gov. The FastLane Help Desk answers general technical questions related to the use of the FastLane system. Specific questions related to this program solicitation should be referred to the NSF program staff contact(s) listed in Section VIII of this funding opportunity.

#### For Proposals Submitted Via Grants.gov:

Before using Grants.gov for the first time, each organization must register to create an institutional profile. Once registered, the applicant's organization can then apply for any federal grant on the Grants.gov website. Comprehensive information about using Grants.gov is available on the Grants.gov Applicant Resources webpage: http://www.grants.gov/web/grants/applicants.html. In addition, the NSF Grants.gov Application Guide (see link in Section V.A) provides instructions regarding the technical preparation of proposals via Grants.gov. For Grants.gov user support, contact the Grants.gov Contact Center at 1-800-518-4726 or by email: support@grants.gov. The Grants.gov Contact Center answers general technical questions related to the use of Grants.gov. Specific questions related to this program solicitation should be referred to the NSF program staff contact(s) listed in Section VIII of this solicitation.

**Submitting the Proposal:** Once all documents have been completed, the Authorized Organizational Representative (AOR) must submit the application to Grants.gov and verify the desired funding opportunity and agency to which the application is submitted. The AOR must then sign and submit the application to Grants.gov. The completed application will be transferred to the NSF FastLane system for further processing.

Proposers that submitted via FastLane are strongly encouraged to use FastLane to verify the status of their submission to NSF. For proposers that submitted via Grants.gov, until an application has been received and validated by NSF, the Authorized Organizational Representative may check the status of an application on Grants.gov. After proposers have received an e-mail notification from NSF, Research.gov should be used to check the status of an application.

#### VI. NSF PROPOSAL PROCESSING AND REVIEW PROCEDURES

Proposals received by NSF are assigned to the appropriate NSF program for acknowledgement and, if they meet NSF requirements, for review. All proposals are carefully reviewed by a scientist, engineer, or educator serving as an NSF Program Officer, and usually by three to ten other persons outside NSF either as *ad hoc* reviewers, panelists, or both, who are experts in the particular fields represented by the proposal. These reviewers are selected by Program Officers charged with oversight of the review process. Proposers are invited to suggest names of persons they believe are especially well qualified to review the proposal and/or persons they would prefer not review the proposal. These suggestions may serve as one source in the reviewer shave no conflicts of interest with the proposal. In addition, Program Officers may obtain comments from site visits before recommending final action on proposals. Senior NSF staff further review recommendations for awards. A flowchart that depicts the entire NSF proposal and award process (and associated timeline) is included in PAPPG Exhibit III-1.

A comprehensive description of the Foundation's merit review process is available on the NSF website at: https://www.nsf.gov/bfa/dias/policy/merit\_review/.

Proposers should also be aware of core strategies that are essential to the fulfillment of NSF's mission, as articulated in *Building the Future: Investing in Discovery and Innovation - NSF Strategic Plan for Fiscal Years (FY) 2018 – 2022.* These strategies are integrated in the program planning and implementation process, of which proposal review is one part. NSF's mission is particularly wellimplemented through the integration of research and education and broadening participation in NSF programs, projects, and activities.

One of the strategic objectives in support of NSF's mission is to foster integration of research and education through the programs, projects, and activities it supports at academic and research institutions. These institutions must recruit, train, and prepare a diverse STEM workforce to advance the frontiers of science and participate in the U.S. technology-based economy. NSF's contribution to the national innovation ecosystem is to provide cutting-edge research under the guidance of the Nation's most creative scientists and engineers. NSF also supports development of a strong science, technology, engineering, and mathematics (STEM) workforce by investing in building the knowledge that informs improvements in STEM teaching and learning.

NSF's mission calls for the broadening of opportunities and expanding participation of groups, institutions, and geographic regions that are underrepresented in STEM disciplines, which is essential to the health and vitality of science and engineering. NSF is committed to this principle of diversity and deems it central to the programs, projects, and activities it considers and supports.

## A. Merit Review Principles and Criteria

The National Science Foundation strives to invest in a robust and diverse portfolio of projects that creates new knowledge and enables breakthroughs in understanding across all areas of science and engineering research and education. To identify which projects to support, NSF relies on a merit review process that incorporates consideration of both the technical aspects of a proposed project and its potential to contribute more broadly to advancing NSF's mission "to promote the progress of science; to advance the national health, prosperity, and welfare; to secure the national defense; and for other purposes." NSF makes every effort to conduct a fair, competitive, transparent merit review process for the selection of projects.

#### 1. Merit Review Principles

These principles are to be given due diligence by PIs and organizations when preparing proposals and managing projects, by reviewers when reading and evaluating proposals, and by NSF program staff when determining whether or not to recommend proposals for funding and while overseeing awards. Given that NSF is the primary federal agency charged with nurturing and supporting excellence in basic research and education, the following three principles apply:

- All NSF projects should be of the highest quality and have the potential to advance, if not transform, the frontiers of knowledge
- NSF projects, in the aggregate, should contribute more broadly to achieving societal goals. These "Broader Impacts" may be accomplished through the research itself, through activities that are directly related to specific research projects, or through activities that are supported by, but are complementary to, the project. The project activities may be based on previously
- established and/or innovative methods and approaches, but in either case must be well justified. Meaningful assessment and evaluation of NSF funded projects should be based on appropriate metrics, keeping in mind the likely correlation between the effect of broader impacts and the resources provided to implement projects. If the size of the activity is limited, evaluation of that activity in isolation is not likely to be meaningful. Thus, assessing the effectiveness of these activities may best be done at a higher, more aggregated, level than the individual project.

With respect to the third principle, even if assessment of Broader Impacts outcomes for particular projects is done at an aggregated level, PIs are expected to be accountable for carrying out the activities described in the funded project. Thus, individual projects should include clearly stated goals, specific descriptions of the activities that the PI intends to do, and a plan in place to document the outputs of those activities.

These three merit review principles provide the basis for the merit review criteria, as well as a context within which the users of the criteria can better understand their intent.

#### 2. Merit Review Criteria

All NSF proposals are evaluated through use of the two National Science Board approved merit review criteria. In some instances, however, NSF will employ additional criteria as required to highlight the specific objectives of certain programs and activities.

The two merit review criteria are listed below. **Both** criteria are to be given **full consideration** during the review and decision-making processes; each criterion is necessary but neither, by itself, is sufficient. Therefore, proposers must fully address both criteria. (PAPPG Chapter II.C.2.d(i). contains additional information for use by proposers in development of the Project Description section of the proposal). Reviewers are strongly encouraged to review the criteria, including PAPPG Chapter II.C.2.d(i), prior to the review of a proposal

When evaluating NSF proposals, reviewers will be asked to consider what the proposers want to do, why they want to do it, how they plan to do it, how they will know if they succeed, and what benefits could accrue if the project is successful. These issues apply both to the technical aspects of the proposal and the way in which the project may make broader contributions. To that end, reviewers will be asked to evaluate all proposals against two criteria:

- Intellectual Merit: The Intellectual Merit criterion encompasses the potential to advance knowledge; and
- Broader Impacts: The Broader Impacts criterion encompasses the potential to benefit society and contribute to the achievement of specific, desired societal outcomes.

The following elements should be considered in the review for both criteria:

- 1. What is the potential for the proposed activity to
  - a. Advance knowledge and understanding within its own field or across different fields (Intellectual Merit); and b. Benefit society or advance desired societal outcomes (Broader Impacts)?
- 2. To what extent do the proposed activities suggest and explore creative, original, or potentially transformative concepts? 3. Is the plan for carrying out the proposed activities well-reasoned, well-organized, and based on a sound rationale? Does the plan incorporate a mechanism to assess success?
- How well qualified is the individual, team, or organization to conduct the proposed activities?
   Are there adequate resources available to the PI (either at the home organization or through collaborations) to carry out the proposed activities?

Broader impacts may be accomplished through the research itself, through the activities that are directly related to specific research projects, or through activities that are supported by, but are complementary to, the project. NSF values the advancement of scientific knowledge and activities that contribute to achievement of societally relevant outcomes. Such outcomes include, but are not limited to: full participation of women, persons with disabilities, and underrepresented minorities in science, technology, engineering, and mathematics (STEM); improved STEM education and educator development at any level; increased public scientific literacy and public engagement with science and technology; improved well-being of individuals in society; development of a diverse, globally competitive STEM workforce; increased partnerships between academia, industry, and others; improved national security; increased economic competitiveness of the United States; and enhanced infrastructure for research and education.

Proposers are reminded that reviewers will also be asked to review the Data Management Plan and the Postdoctoral Researcher Mentoring Plan, as appropriate.

#### Additional Solicitation Specific Review Criteria

Reviewers may be requested to provide numeric NIH overall impact scores based upon their evaluations of the intellectual merits and broader impacts of the applications. Overall Impact is the likelihood for the project to exert a sustained, powerful influence on the research field(s) involved, and is based on the following five scored review criteria and applicable additional review criteria. An application does not need to be strong in all categories to be judged likely to have major scientific impact. The five core review criteria for NIH are:

#### **Review Criteria**

- Significance. Does the project address an important problem or a critical barrier to progress in the field? Is there a strong scientific premise for the project? (Scientific premise is defined as the quality and strength of the prior research including preliminary and published data. It is distinct from the hypothesis or justification.) If the aims of the project are achieved, how will scientific knowledge, technical capability, and/or clinical practice be improved? How will successful completion of the aims change the concepts, methods, technologies, treatments, services, or preventative interventions that drive this field?
- Investigator(s). Are the PD(s)/PI(s), collaborators, and other researchers well suited to the project? Do they have appropriate experience and training? Have they demonstrated an ongoing record of accomplishments that have advanced their field(s)? If the project is collaborative or multi-PD/PI, do the investigators have complementary and integrated expertise; are their leadership approach, governance and organizational structure appropriate for the project?
- Innovation. Does the application challenge and seek to shift current research or clinical practice paradigms by utilizing novel theoretical concepts, approaches or methodologies, instrumentation, or interventions? Are the concepts, approaches or methodologies, instrumentation, or interventions novel to one field of research or novel in a broad sense? Is a refinement, improvement, or new application of theoretical concepts, approaches or methodologies, instrumentation, or interventions proposed?
- Approach. Are the overall strategy, methodology, and analyses well-reasoned and appropriate to accomplish the specific aims of the project? Is there scientific rigor in the proposed study? (Scientific rigor is defined as the strict application of the scientific method to ensure robust and unbiased experimental design, methodology, analysis, interpretation, and reporting of results.) Have the investigators presented strategies to ensure a robust and unbiased approach, as appropriate for the work proposed? Are potential problems, alternative strategies, and benchmarks for success presented? If the project is in the early stages of development, will the strategy establish feasibility and will particularly risky aspects be managed? Have the investigators presented adequate plans to address relevant biological variables (e.g. sex, age, weight, health condition, human
- ethnicity, animal species and strains, etc.) for studies in vertebrate animals or human subjects? Environment. Will the scientific environment in which the work will be done contribute to the probability of success? Are the institutional support, equipment and other physical resources available to the investigators adequate for the project proposed? Will the project benefit from unique features of the scientific environment, subject populations, or collaborative arrangements?

In addition to the above review criteria, the following criteria will be addressed and considered in the determination of scientific merit and rating (as part of the Overall Impact score) if any are relevant to the proposed project.

- Protections for Human Subjects. To be considered human subjects research, the participating individuals must be living and identifiable, and the data and/or specimens are specifically obtained for the proposed research. For research that involves human subjects but does not involve one of the six categories of research that are exempt under 45 CFR Part 46, the committee will evaluate the justification for involvement of human subjects and the proposed protections from research risk relating to their participation according to the following five review criteria: 1) risk to subjects, 2) adequacy of protection against risks, 3) potential benefits to the subjects and others, 4) importance of the knowledge to be gained, and 5) data and safety monitoring for clinical trials. For research that involves human subjects and meets the criteria for one or more of the six categories of research that are exempt under 45 CFR Part 46, the committee will evaluate: 1) the justification for the exemption, 2) human subjects involvement and characteristics, and 3) sources of materials.
- Inclusion of Women, Minorities, and Children. When the proposed project involves human subjects and/or NIH-defined clinical research, the committee will evaluate the proposed plans for the inclusion (or exclusion) of individuals on the basis of sex/gender, race, and ethnicity, as well as the inclusion (or exclusion) of children (under 18 years of age) to determine if it is justified in terms of the scientific goals and research strategy proposed. Vertebrate Animals. The committee will evaluate the involvement of live vertebrate animals as part of the scientific
- assessment according to the following criteria: (1) description of proposed procedures involving animals, including species, strains, ages, sex, and total number to be used; (2) justifications for the use of animals versus alternative models and for the appropriateness of the species proposed; (3) interventions to minimize discomfort, distress, pain and injury; and (4) justification for euthanasia method if NOT consistent with the AVMA Guidelines for the Euthanasia of Animals. Reviewers will assess the use of chimpanzees as they would any other application proposing the use of vertebrate animals. **Biohazards**. Reviewers will identify potential biohazards (biological organisms or their products (such as toxins) that pose a
- threat to human health) and other hazards (such as radioactivity, dangerous chemicals, or recombinant DNA that are known in their professional community to pose a particularly significant risk to research personnel and/or the environment). Reviewers will assess whether materials or procedures proposed are potentially hazardous to research personnel and/or the environment, and if needed, determine whether adequate protection is proposed.

As applicable for the proposed project, reviewers will address each of the following review considerations, but will not consider them in providing an NIH Overall Impact score.

- Applications from Foreign Organizations. Reviewers will assess whether the project presents special opportunities for furthering research programs through the use of unusual talent, resources, populations, or environmental conditions that exist in other countries and either are not readily available in the United States or augment existing U.S. resources. Select Agent Research. If the study involves a Select Agent (refer to
- w.selectagents.gov/SelectAgentsandToxinsList.html), reviewers will assess the information provided in this section of the application, including 1) the Select Agent(s) to be used in the proposed research, 2) the registration status of all entities where Select Agent(s) will be used, 3) the procedures that will be used to monitor possession use and transfer of Select Agent(s), and 4) plans for appropriate biosafety, biocontainment, and security of the Select Agent(s). **Budget and Period of Support**. Reviewers will consider whether the budget and the requested period of support are fully
- justified and reasonable in relation to the proposed research.

#### International Collaborations and Expenditures

For all proposals involving international collaborations, reviewers will consider: mutual benefits, true intellectual collaboration with the foreign partner(s), benefits to be realized from the expertise and specialized skills, facilities, sites and/or resources of the international counterpart, and active research engagement of U.S. students and early-career researchers, where such individuals are engaged in the research. Furthermore, the justification for funding for an international branch campus of a US IHE, or involvement of a foreign organization (e.g., through use of subawards or consultant arrangements), as described in PAPPG Chapter I.E, will be specifically reviewed to assure that conditions for the justification of such expenditures have been met, as detailed in PAPPG Chapter I.E.6.

US-UK, US-Israel and US-China Collaborative Projects will also be reviewed with respect to the extent which they demonstrate a substantial collaboration between the US and foreign partners and enhance research on infectious disease transmission.

# **B. Review and Selection Process**

NSF will manage the review of proposals in consultation with NIH and USDA, and in the case of US-UK, US-Israel or US-China Collaborative Projects, the UKRI-BBSRC, BSF or NSFC, respectively. Copies of proposals and unattributed reviews will be shared with the partner funding organizations, as appropriate. Upon conclusion of the review process, meritorious projects may be recommended for funding by any of the partner funding organizations at the option of the agencies, not the proposing organizations.

Proposals submitted in response to this program solicitation will be reviewed by Ad hoc Review and/or Panel Review.

Reviewers will be asked to evaluate proposals using two National Science Board approved merit review criteria and, if applicable, additional program specific criteria. A summary rating and accompanying narrative will generally be completed and submitted by each reviewer and/or panel. The Program Officer assigned to manage the proposal's review will consider the advice of reviewers and will formulate a recommendation.

**NSF Process:** Those proposals selected for funding by NSF will be handled in accordance with standard NSF procedures. After scientific, technical and programmatic review and consideration of appropriate factors, the NSF Program Officer recommends to the cognizant Division Director whether the proposal should be declined or recommended for award. NSF is striving to be able to tell applicants whether their proposals have been declined or recommended for funding within six months. The time interval begins on the deadline or target date, or receipt date, whichever is later. The interval ends when the Division Director accepts the Program Officer's recommendation.

A summary rating and accompanying narrative will be completed and submitted by each reviewer. In all cases, reviews are treated as confidential documents. Verbatim copies of reviews, excluding the names of the reviewers, are sent to the Principal Investigator/Project Director by the Program Officer. In addition, the proposer will receive an explanation of the decision to award or decline funding.

In all cases, after programmatic approval has been obtained, the proposals recommended for funding will be forwarded to the Division of Grants and Agreements for review of business, financial, and policy implications and the processing and issuance of a grant or other agreement. Proposers are cautioned that only a Grants and Agreements Officer may make commitments, obligations or awards on behalf of NSF or authorize the expenditure of funds. No commitment on the part of NSF should be inferred from technical or budgetary discussions with a NSF Program Officer. A Principal Investigator or organization that makes financial or personnel commitments in the absence of a grant or cooperative agreement signed by the NSF Grants and Agreements Officer does so at their own risk.

NIH Process: Proposals selected for funding consideration by NIH will be invited to submit reformatted applications to the Division of Receipt and Referral (DRR) in NIH's Center for Scientific Review (CSR). A receipt date of approximately March 15 annually is in effect for the NIH formatted applications. Following the initial peer review, recommended applications that have been resubmitted to the NIH are required to go to second level review by the Advisory Council or Advisory Board of the awarding Institute or Center. The following will be considered in making funding decisions:

- Scientific and technical merit of the proposed project as determined by scientific peer review.
- Availability of funds.
- Relevance of the proposed project to program priorities.

Subsequent award processing and grant administration procedures will be in accordance with NIH policies and procedures.

USDA/NIFA Process: Applicants submitting proposals selected for funding by USDA/NIFA will receive specific instructions outlining what additional information is needed in accordance with the policies of the agency. USDA/NIFA will make final funding decisions based on the results of the peer review process. Applications selected for funding by NIFA will be forwarded to the USDA/NIFA Awards Management Division for award processing in accordance with the USDA/NIFA procedures. All proposals selected for funding by USDA/NIFA, in FY 2019 will be limited to 30 percent indirect cost rate. Therefore, the recovery of indirect costs on awards made by NIFA under this program area may not exceed the lesser of the institution's official negotiated indirect cost rate or the equivalent of 30 percent of total Federal funds awarded. If the limitation of indirect costs changes, the applicant will be notified.

**US-UK Collaborative Projects:** The UK component of the collaboration will be awarded through the UKRI-BBSRC in accordance with the policies of that agency. If the UKRI-BBSRC selects an application for funding, the costs for the UK element of the proposal must be submitted via the UKRI's Je-S application submission system before final sign-off. UK collaborators should therefore ensure they are registered Je-S users before the proposal is submitted.

US-Israel Collaborative Projects: The Israeli component of the collaboration will be awarded through the BSF in accordance with its policies and regulations. The collaborative proposal must also be submitted to the BSF by the Israeli scientists and include the US scientists' information, after being submitted to the NSF.

**US-China Collaborative Projects:** The Chinese component of the collaboration will be awarded through the NSFC in accordance with its policies and regulations. The collaborative proposal must be submitted by the Chinese scientists to the NSFC as a supplementary document to their online applications by the NSFC-established deadline.

# **VII. AWARD ADMINISTRATION INFORMATION**

#### A. Notification of the Award

**NSF Process:** Notification of the award is made to *the submitting organization* by a Grants Officer in the Division of Grants and Agreements. Organizations whose proposals are declined will be advised as promptly as possible by the cognizant NSF Program administering the program. Verbatim copies of reviews, not including the identity of the reviewer, will be provided automatically to the Principal Investigator. (See Section VI.B. for additional information on the review process.)

NIH Process: If the application is under consideration for NIH funding, NIH will request "just-in-time" information from the applicant as described in the NIH Grants Policy Statement.

A formal notification in the form of a Notice of Award (NoA) will be provided to the applicant organization for successful applications. The NoA signed by the grants management officer is the authorizing document and will be sent via email to the grantee's business official.

**NIFA Process:** Notification of a recommended award is made to the submitting PI by a National Program Leader at NIFA. Verbatim copies of reviews, not including the identity of the reviewers, will be provided to the Principal Investigator at the time of the award recommendation notification.

## **B. Award Conditions**

An NSF award consists of: (1) the award notice, which includes any special provisions applicable to the award and any numbered amendments thereto; (2) the budget, which indicates the amounts, by categories of expense, on which NSF has based its support (or otherwise communicates any specific approvals or disapprovals of proposed expenditures); (3) the proposal referenced in the award notice; (4) the applicable award conditions, such as Grant General Conditions (GC-1)\*; or Research Terms and Conditions\* and (5) any announcement or other NSF issuance that may be incorporated by reference in the award notice. Cooperative agreements also are administered in accordance with NSF Cooperative Agreement Financial and Administrative Terms and Conditions (CA-FATC) and the applicable Programmatic Terms and Conditions. NSF awards are electronically signed by an NSF Grants and Agreements Officer and transmitted electronically to the organization via e-mail.

\*These documents may be accessed electronically on NSF's Website at https://www.nsf.gov/awards/managing/award\_conditions.jsp? org=NSF. Paper copies may be obtained from the NSF Publications Clearinghouse, telephone (703) 292-7827 or by e-mail from nsfpubs@nsf.gov.

More comprehensive information on NSF Award Conditions and other important information on the administration of NSF awards is contained in the NSF *Proposal & Award Policies & Procedures Guide* (PAPPG) Chapter VII, available electronically on the NSF Website at https://www.nsf.gov/publications/pub\_summ.jsp?ods\_key=pappg.

#### **Special Award Conditions:**

#### Proposals funded by NIH:

Selection of an application for award is not an authorization to begin performance. Any costs incurred before receipt of the Notice of Award are at the recipient's risk. These costs may be reimbursed only to the extent considered allowable pre-award costs.

Any application awarded by NIH in response to this solicitation will be subject to the DUNS, CCR Registration, and Transparency Act requirements as noted on the Award Conditions and Information for NIH Grants website.

All NIH grant and cooperative agreement awards include the *NIH Grants Policy Statement* as part of the NoA. For these terms of award, see the NIH Grants Policy Statement Part II: Terms and Conditions of NIH Grant Awards, Subpart A: General and Part II: Terms and Conditions of NIH Grant Awards, Subpart B: Terms and Conditions for Specific Types of Grants, Grantees, and Activities. More information is provided at Award Conditions and Information for NIH Grants.

#### Proposals funded by USDA/NIFA:

Awards issued as a result of this RFA will have designated the Automated Standard Applications for Payment System (ASAP), operated by the Department of Treasury's Bureau of the Fiscal Service, as the payment system for funds. For more information see https://www.fiscal.treasury.gov/.

Several federal statutes and regulations apply to grant applications considered for review and to project grants awarded under this program. These may include, but are not limited to, the ones listed on the NIFA web page - http://nifa.usda.gov/federal-regulations.

NIFA Federal Assistance Policy Guide—a compendium of basic NIFA policies and procedures that apply to all NIFA awards, unless there are statutory, regulatory, or award-specific requirements to the contrary is available at http://nifa.usda.gov/policy-guide.

#### **Other Requirements**

#### USDA/NIFA:

#### 1. Delegation of Fiscal Responsibility

Unless the terms and conditions of the grant state otherwise, the grantee may not, in whole or in part, delegate or transfer to another person, institution, or organization the responsibility for use or expenditure of grant funds.

#### 2. Changes in Project Plans

The permissible changes by the grantee, PD(s), or other key project personnel in the approved project grant shall be limited to changes in methodology, techniques, or other similar aspects of the project to expedite achievement of the project's approved goals. If the grantee or the PD(s) is uncertain as to whether a change complies with this provision, the question must be referred to the Authorized Departmental Officer (ADO) for a final determination. The ADO is the signatory of the award document, not the program contact.

- Changes in approved goals or objectives shall be requested by the grantee and approved in writing by the ADO prior to
  effecting such changes. In no event shall requests for such changes be approved which are outside the scope of the original
  approved project.
- approved project.
  Changes in approved project leadership or the replacement or reassignment of other key project personnel shall be requested by the grantee and approved in writing by the ADO prior to effecting such changes.
- Transfers of actual performance of the substantive programmatic work in whole or in part and provisions for payment of funds, whether or not Federal funds are involved, shall be requested by the grantee and approved in writing by the ADO prior to effecting such transfers, unless prescribed otherwise in the terms and conditions of the grant.
- effecting such transfers, unless prescribed otherwise in the terms and conditions of the grant.
  Changes in Project Period: The project period may be extended by USDA/NIFA without additional financial support, for such additional period(s) as the ADO determines may be necessary to complete or fulfill the purposes of an approved project, but in no case shall the total project period exceed ten years. Any extension of time shall be conditioned upon prior request by the grantee and approval in writing by the ADO, unless prescribed otherwise in the terms and conditions of a grant.
- Changes in Approved Budget: Changes in an approved budget must be requested by the grantee and approved in writing by the ADO prior to instituting such changes if the revision will involve transfers or expenditures of amounts requiring prior approval as set forth in the applicable Federal cost principles, Departmental regulations, or grant award.

#### **US-UK Collaborative projects:**

UKRI-BBSRC Awardees are subject to UKRI-BBSRC reporting and administration requirements as appropriate and outlined in the Research Funding Guide at https://bbsrc.ukri.org/funding/apply/.

#### US-Israel Collaborative projects:

BSF Awardees are subject to BSF reporting and administration requirements as appropriate and outlined in the BSF website: http://www.bsf.org.il/BSFPublic/DefaultPage1.aspx?PageId=41&innerTextID=41. US-Israel Collaborative Projects should report on activities of the entire collaborative effort and submit that information to both NSF and BSF as part of the annual and final reports.

#### **US-China Collaborative projects:**

NSFC Awardees are subject to NSFC reporting and administration requirements as appropriate and outlined in the NSFC website: http://www.nsfc.gov.cn/publish/portal2/tab193/info24527.htm. US-China Collaborative Projects should report on activities of the entire collaborative effort and submit that information to both NSF and NSFC as part of the annual and final reports.

# **C. Reporting Requirements**

For all multi-year grants (including both standard and continuing grants), the Principal Investigator must submit an annual project report to the cognizant Program Officer no later than 90 days prior to the end of the current budget period. (Some programs or awards require submission of more frequent project reports). No later than 120 days following expiration of a grant, the PI also is required to submit a final project report, and a project outcomes report for the general public.

Failure to provide the required annual or final project reports, or the project outcomes report, will delay NSF review and processing of any future funding increments as well as any pending proposals for all identified PIs and co-PIs on a given award. PIs should examine the formats of the required reports in advance to assure availability of required data.

Pls are required to use NSF's electronic project-reporting system, available through Research.gov, for preparation and submission of annual and final project reports. Such reports provide information on accomplishments, project participants (individual and organizational), publications, and other specific products and impacts of the project. Submission of the report via Research.gov constitutes certification by the PI that the contents of the report are accurate and complete. The project outcomes report also must be prepared and submitted using Research.gov. This report serves as a brief summary, prepared specifically for the public, of the nature and outcomes of the project. This report will be posted on the NSF website exactly as it is submitted by the PI.

More comprehensive information on NSF Reporting Requirements and other important information on the administration of NSF awards is contained in the *NSF Proposal & Award Policies & Procedures Guide* (PAPPG) Chapter VII, available electronically on the NSF Website at https://www.nsf.gov/publications/pub\_summ.jsp?ods\_key=pappg.

#### Reporting on NIH Awards:

Awardees will be required to submit the Research Performance Progress Report (RPPR) annually and financial statements as required in the NIH Grants Policy Statement.

A final progress report, invention statement, and the expenditure data portion of the Federal Financial Report are required for closeout of an award, as described in the *NIH Grants Policy Statement*.

The Federal Funding Accountability and Transparency Act of 2006 (Transparency Act), includes a requirement for awardees of Federal grants to report information about first-tier subawards and executive compensation under Federal assistance awards issued in FY2011 or later. All awardees of applicable NIH grants and cooperative agreements are required to report to the Federal Subaward Reporting System (FSRS) available at <a href="https://www.fsrs.gov">www.fsrs.gov</a> on all subawards over \$25,000. See the NIH Grants Policy Statement for additional information on this reporting requirement.

#### Reporting on USDA Awards:

Grantees are to submit initial project information and annual summary reports to NIFA's electronic, Web-based inventory system that

facilitates both grantee submissions of project outcomes and public access to information on Federally-funded projects. The details of these reporting requirements are included in the award terms and conditions.

# Any additional reporting requirements will be identified in the terms and conditions of the award (see Part VII, B. above for a link to view the NIFA award terms and conditions).

For informational purposes, the "Federal Financial Report," Form SF-425, consolidates into a single report the former Financial Status Report (SF-269 and SF-269A) and the Federal Cash Transactions Report (SF-272 and SF-272A). The NIFA Agency-specific Terms and Conditions include the requirement that Form SF-425 is due on an annual basis no later than 90 days following the award's anniversary date (*i.e.*, one year following the month and day of which the project period begins and each year thereafter up until a final report is required). A final "Federal Financial Report," Form SF-425, is due 90 days after the expiration date of this award.

#### **US-UK Collaborative projects:**

UKRI-BBSRC Awardees are subject to UKRI-BBSRC reporting requirements as outlined in the Research Funding Guide at https://bbsrc.ukri.org/funding/apply/. US-UK Collaborative Projects should report on activities of the entire collaborative effort and submit that information to both NSF and UKRI-BBSRC as part of the annual and final reports.

#### **US-Israel Collaborative projects:**

BSF Awardees are subject to BSF reporting and administration requirements as appropriate and outlined in the BSF website: http://www.bsf.org.il/BSFPublic/DefaultPage1.aspx?PageId=41&innerTextID=41. US-Israel Collaborative Projects should report on activities of the entire collaborative effort and submit that information to both NSF and BSF as part of the annual and final reports.

#### **US-China Collaborative projects:**

NSFC Awardees are subject to NSFC reporting and administration requirements as appropriate and outlined in the NSFC website: http://www.nsfc.gov.cn/publish/portal2/tab193/info24527.htm. US-China Collaborative Projects should report on activities of the entire collaborative effort and submit that information to both NSF and NSFC as part of the annual and final reports.

# VIII. AGENCY CONTACTS

Please note that the program contact information is current at the time of publishing. See program website for any updates to the points of contact.

General inquiries regarding this program should be made to:

- Katharina Dittmar, Program Director, DEB/NSF, telephone: (703) 292-7799, email: kdittmar@nsf.gov
- Christine Jessup, Program Director, NIH/FIC, telephone: (301) 496-1653, fax: (301) 402-0779, email: christine.jessup@nih.gov
- Peter Johnson, National Program Leader, USDA/NIFA, telephone: (202) 401-1896, email: pjohnson@nifa.usda.gov
- Sadhana Sharma, Strategy and Policy Manager, UKRI-BBSRC, telephone: 44 1793-413099, email: sadhana.sharma@bbsrc.ac.uk
- Rachel (Heni) Haring, Deputy Executive Director, BSF, telephone: 972 2 5828239, email: heni@bsf.org.il
- Xiuping Liu, Division Director, NSFC, telephone: 86 10-62325377, email: liuxp@nsfc.gov.cn
- Jie Shen, Program Manager, NSFC, telephone: 86 10-62327017, email: shenjie@nsfc.gov.cn
- Daniel Janes, Program Director, NIH/NIGMS, telephone: (301) 594-0943, email: daniel.janes@nih.gov
- Stephanie Coomes, Health Scientist Administrator, NIH/NIAID, telephone: (301) 761-6855, email: stephanie.coomes@nih.gov
- Deborah Winslow, Program Director, SBE/NSF, telephone: (703) 292-7315, email: dwinslow@nsf.gov
- Susanna Remold, Program Director, DEB/NSF, telephone: (703) 292-7836, email: sremold@nsf.gov
- Samuel M. Scheiner, Program Director, DEB/NSF, telephone: (703) 292-7175, email: sscheine@nsf.gov
- Colette St. Mary, Program Director, DEB/NSF, telephone: (703) 292-4659, email: cstmary@nsf.gov

For questions related to the use of FastLane, contact:

• FastLane Help Desk, telephone: 1-800-673-6188; e-mail: fastlane@nsf.gov.

For questions relating to Grants.gov contact:

 Grants.gov Contact Center: If the Authorized Organizational Representatives (AOR) has not received a confirmation message from Grants.gov within 48 hours of submission of application, please contact via telephone: 1-800-518-4726; e-mail: support@grants.gov.

# **IX. OTHER INFORMATION**

The NSF website provides the most comprehensive source of information on NSF Directorates (including contact information), programs and funding opportunities. Use of this website by potential proposers is strongly encouraged. In addition, "NSF Update" is an information-delivery system designed to keep potential proposers and other interested parties apprised of new NSF funding opportunities and publications, important changes in proposal and award policies and procedures, and upcoming NSF Grants Conferences. Subscribers are informed through e-mail or the user's Web browser each time new publications are issued that match their identified interests. "NSF Update" also is available on NSF's website.

Grants.gov provides an additional electronic capability to search for Federal government-wide grant opportunities. NSF funding opportunities may be accessed via this mechanism. Further information on Grants.gov may be obtained at http://www.grants.gov.

A notice on the Ecology and Evolution of Infectious Disease research initiative and this announcement is also posted in the NIH Guide to Grants and Contracts http://grants.nih.gov/grants/guide/index.html along with all NIH opportunities.

## ABOUT THE NATIONAL SCIENCE FOUNDATION

The National Science Foundation (NSF) is an independent Federal agency created by the National Science Foundation Act of 1950, as amended (42 USC 1861-75). The Act states the purpose of the NSF is "to promote the progress of science; [and] to advance the national health, prosperity, and welfare by supporting research and education in all fields of science and engineering."

NSF funds research and education in most fields of science and engineering. It does this through grants and cooperative agreements to more than 2,000 colleges, universities, K-12 school systems, businesses, informal science organizations and other research organizations throughout the US. The Foundation accounts for about one-fourth of Federal support to academic institutions for basic research.

NSF receives approximately 55,000 proposals each year for research, education and training projects, of which approximately 11,000 are funded. In addition, the Foundation receives several thousand applications for graduate and postdoctoral fellowships. The agency operates no laboratories itself but does support National Research Centers, user facilities, certain oceanographic vessels and Arctic and Antarctic research stations. The Foundation also supports cooperative research between universities and industry, US participation in international scientific and engineering efforts, and educational activities at every academic level.

Facilitation Awards for Scientists and Engineers with Disabilities (FASED) provide funding for special assistance or equipment to enable persons with disabilities to work on NSF-supported projects. See the NSF Proposal & Award Policies & Procedures Guide Chapter II.E.6 for instructions regarding preparation of these types of proposals.

The National Science Foundation has Telephonic Device for the Deaf (TDD) and Federal Information Relay Service (FIRS) capabilities that enable individuals with hearing impairments to communicate with the Foundation about NSF programs, employment or general information. TDD may be accessed at (703) 292-5090 and (800) 281-8749, FIRS at (800) 877-8339.

The National Science Foundation Information Center may be reached at (703) 292-5111.

The National Science Foundation promotes and advances scientific progress in the United States by competitively awarding grants and cooperative agreements for research and education in the sciences, mathematics, and engineering.

To get the latest information about program deadlines, to download copies of NSF publications, and to access abstracts of awards, visit the NSF Website at https://www.nsf.gov

Location:	2415 Eisenhower Avenue, Alexandria, VA 22314
• For General Information (NSF Information Center):	(703) 292-5111
• TDD (for the hearing-impaired):	(703) 292-5090
To Order Publications or Forms:	
Send an e-mail to:	nsfpubs@nsf.gov
or telephone:	(703) 292-7827
To Locate NSF Employees:	(703) 292-5111

## PRIVACY ACT AND PUBLIC BURDEN STATEMENTS

The information requested on proposal forms and project reports is solicited under the authority of the National Science Foundation Act of 1950, as amended. The information on proposal forms will be used in connection with the selection of qualified proposals; and project reports submitted by awardees will be used for program evaluation and reporting within the Executive Branch and to Congress. The information requested may be disclosed to qualified reviewers and staff assistants as part of the proposal review process; to proposer institutions/grantees to provide or obtain data regarding the proposal review process, award decisions, or the administration of awards; to government contractors, experts, volunteers and researchers and educators as necessary to complete assigned work; to other government agencies or other entities needing information regarding applicants or nominees as part of a joint application review proceeding if the government is a party. Information about Principal Investigators may be added to the Reviewer file and used to select potential candidates to serve as peer reviewers or advisory committee members. See Systems of Records, NSF-50, "Principal Investigator/Proposal File and Associated Records," 69 Federal Register 26410 (May 12, 2004), and NSF-51, "Reviewer/Proposal File and Associated Records," 69 Federal Register 26410 (May 12, 2004). Submission of the information is voluntary. Failure to provide full and complete information, however, may reduce the possibility of receiving an award.

An agency may not conduct or sponsor, and a person is not required to respond to, an information collection unless it displays a valid Office of Management and Budget (OMB) control number. The OMB control number for this collection is 3145-0058. Public reporting burden for this collection of information is estimated to average 120 hours per response, including the time for reviewing instructions. Send comments regarding the burden estimate and any other aspect of this collection of information, including suggestions for reducing this burden, to:

Suzanne H. Plimpton Reports Clearance Officer Office of the General Counsel National Science Foundation Alexandria, VA 22314

}

Poli	cies and Important Links	Privacy	FOIA	Help	Contact NSF	Contact Web Master		SiteMap
NSF	National Science Foundatio Tel: (703) 292-5111, FIRS:						Text	<u>t Only</u>

# Re: Re: Re: Invitation letter for the 8th International Symposium on Emerging Viral Diseases

From:	胡犇 <huben@wh.iov.cn></huben@wh.iov.cn>
То:	Fang Li <lifang@umn.edu></lifang@umn.edu>
Cc:	石正丽 <zlshi@wh.iov.cn></zlshi@wh.iov.cn>
Sent:	September 10, 2018 7:57:52 PM CDT
Received:	September 10, 2018 7:58:01 PM CDT

Dear Prof Li:

Each speaker will have a 20-min presentation which includes questions and answers.

Best

Ben

-----原始邮件-----发件人:"Fang Li" <lifang@umn.edu> 发送时间:2018-09-11 04:54:28 (星期二) 收件人: "胡犇" <huben@wh.iov.cn> 抄送: "石正丽" <zlshi@wh.iov.cn> 主题: Re: Re: Invitation letter for the 8th International Symposium on Emerging Viral Diseases

Hi Ben,

Thanks for the information. How long would my talk be?

Thanks, Fang

On Mon, Aug 27, 2018 at 11:29 PM, 胡犇 <<u>huben@wh.iov.cn</u>> wrote:

Dear Prof Li:

The final program of the meeting has not been decided yet, as we are still collecting abstracts from our speakers.

Generally, 20th October will be date of registration, and the meeting will be on 21st and 22nd. You session will be likely scheduled on 21st afternoon or 22nd morning.

I will update you once the agenda is ready.

Best

Ben

-----原始邮件-----发件人:"Fang Li" <<u>lifang@umn.edu</u>> 发送时间:2018-08-28 02:11:57 (星期二) 收件人: "胡犇" <<u>huben@wh.iov.cn</u>> 抄送: "石正丽" <<u>zlshi@wh.iov.cn</u>> 主题: Re: Invitation letter for the 8th International Symposium on Emerging Viral Diseases

Thanks, Ben.

Do you have a copy of the meeting agenda? I will need that to plan my trip.

Best, Fang

On Mon, Aug 27, 2018 at 8:50 AM, 胡犇 <<u>huben@wh.iov.cn</u>> wrote:

Dear Prof. Li:

Please find the invitation letter for the international symposium held by Wuhan Institute of Virology in October.

We are very glad that you can attend the meeting and give a talk about your recent research work.

I don't know whether you need a letter with the official seal of WIV for China visa application. If so, please let me know and I will prepare it immediately.

Thanks.

Best regards

Ben Hu Ph.D

Research assistant

Wuhan Institute of Virology, CAS

\*\*\*\*

Fang Li, Ph.D. Associate Professor Department of Veterinary and Biomedical Sciences University of Minnesota Twin Cities 612-625-6149, <u>lifang@umn.edu</u> <u>http://www.msi.umn.edu/~lifang</u>

# **RE: grant opportunity**

From:	Baric, Ralph S <rbaric@email.unc.edu></rbaric@email.unc.edu>
То:	Fang Li <lifang@umn.edu></lifang@umn.edu>
Sent:	September 11, 2018 11:52:19 AM CDT
Received:	September 11, 2018 11:52:22 AM CDT

Stuck in student meeting till 2, 2 ok

From: Fang Li fang@umn.edu> Sent: Tuesday, September 11, 2018 11:08 AM To: Baric, Ralph S <rbaric@email.unc.edu> Subject: Re: grant opportunity

Hi Ralph,

You can call my office now (612-625-6149).

Thanks, Fang

On Tue, Sep 11, 2018 at 8:33 AM, Baric, Ralph S <<u>rbaric@email.unc.edu</u>> wrote:

Hi Fang, You available for a call this morning? I think this is a good opportunity, but it seems like ¾ of the awards are set aside for US-England, US-Israeli and US-China collaborations (~2 each), maybe 2 for US only US-Canada led operations. At about 2.5 million total costs each, we would either need a US collaborator (e.g., Dr. I. Lipkin or EcoHealth; I'd likely prefer Ian), or a Chinese collaborator (e.g., Dr. ZL Shi; KY Yuen, ?). I like the deadline because I'm traveling a lot in Oct. Ralph

From: Fang Li <<u>lifang@umn.edu</u>> Sent: Friday, August 31, 2018 10:51 AM To: Baric, Ralph S <<u>rbaric@email.unc.edu</u>> Subject: grant opportunity

Hi Ralph,

Please see attached file. Should we submit a proposal on bat CoVs?

Best, Fang

Fang Li, Ph.D. Associate Professor Department of Veterinary and Biomedical Sciences University of Minnesota Twin Cities 612-625-6149, <u>lifang@umn.edu</u> <u>http://www.msi.umn.edu/~lifang</u>

Fang Li, Ph.D. Associate Professor Department of Veterinary and Biomedical Sciences University of Minnesota Twin Cities 612-625-6149, <u>lifang@umn.edu</u> <u>http://www.msi.umn.edu/~lifang</u>

# Re: Re: Re: Invitation letter for the 8th International Symposium on Emerging Viral Diseases

From:	胡犇 <huben@wh.iov.cn></huben@wh.iov.cn>
То:	Fang Li <lifang@umn.edu></lifang@umn.edu>
Cc:	石正丽 <zlshi@wh.iov.cn></zlshi@wh.iov.cn>
Sent:	September 14, 2018 2:22:38 AM CDT
Received:	September 14, 2018 2:22:51 AM CDT

Dear Prof Li:

We are now collecting abstracts from our speakers and making the final program for the meeting in Wuhan in October.

Could you please send me the abstract of your talk by 20th September? So that we can fix the program soon by the end of this month.

Thank you.

Best regards

Ben

-----Original Messages-----From:"胡犇" <huben@wh.iov.cn> Sent Time:2018-09-11 08:57:52 (Tuesday) To: "Fang Li" <lifang@umn.edu> Cc: "石正丽" <zlshi@wh.iov.cn> Subject: Re: Re: Re: Invitation letter for the 8th International Symposium on Emerging Viral Diseases

Dear Prof Li:

Each speaker will have a 20-min presentation which includes questions and answers.

Best

Ben

-----原始邮件-----发件人:"Fang Li" <<u>lifang@umn.edu</u>> 发送时间:2018-09-11 04:54:28 (星期二) 收件人: "胡犇" <<u>huben@wh.iov.cn</u>> 抄送: "石正丽" <<u>zlshi@wh.iov.cn</u>> 主题: Re: Re: Invitation letter for the 8th International Symposium on Emerging Viral Diseases

Hi Ben,

Thanks for the information. How long would my talk be?

Thanks, Fang

On Mon, Aug 27, 2018 at 11:29 PM, 胡犇 <<u>huben@wh.iov.cn</u>> wrote:

Dear Prof Li:

The final program of the meeting has not been decided yet, as we are still collecting abstracts from our speakers.

Generally, 20th October will be date of registration, and the meeting will be on 21st and 22nd. You session will be likely scheduled on 21st afternoon or 22nd morning.

I will update you once the agenda is ready.

Best

Ben

-----原始邮件-----发件人:"Fang Li" <<u>lifang@umn.edu</u>> 发送时间:2018-08-28 02:11:57 (星期二) 收件人: "胡犇" <<u>huben@wh.iov.cn</u>> 抄送: "石正丽" <<u>zlshi@wh.iov.cn</u>> 主题: Re: Invitation letter for the 8th International Symposium on Emerging Viral Diseases

Thanks, Ben.

Do you have a copy of the meeting agenda? I will need that to plan my trip.

Best, Fang

On Mon, Aug 27, 2018 at 8:50 AM, 胡犇 <<u>huben@wh.iov.cn</u>> wrote:

Dear Prof. Li:

Please find the invitation letter for the international symposium held by Wuhan Institute of Virology in October.

We are very glad that you can attend the meeting and give a talk about your recent research work.

I don't know whether you need a letter with the official seal of WIV for China visa application. If so, please let me know and I will prepare it immediately.

Thanks.

Best regards

Ben Hu Ph.D

Research assistant

Wuhan Institute of Virology, CAS

Fang Li, Ph.D. Associate Professor Department of Veterinary and Biomedical Sciences University of Minnesota Twin Cities 612-625-6149, <u>lifang@umn.edu</u> <u>http://www.msi.umn.edu/~lifang</u>

--

Fang Li, Ph.D. Associate Professor Department of Veterinary and Biomedical Sciences University of Minnesota Twin Cities 612-625-6149, <u>lifang@umn.edu</u> <u>http://www.msi.umn.edu/~lifang</u>

# Re: Re: Re: Invitation letter for the 8th International Symposium on Emerging Viral Diseases

From:	Fang Li <lifang@umn.edu></lifang@umn.edu>
То:	胡犇 <huben@wh.iov.cn></huben@wh.iov.cn>
Cc:	石正丽 <b><zlshi@wh.iov.cn></zlshi@wh.iov.cn></b>
Sent:	September 15, 2018 12:26:40 PM CDT
Received:	September 15, 2018 12:26:40 PM CDT
Attachments:	wiv-abstract-2018-FL.pdf

Please see attached the title and abstract of my talk. Thanks.

On Fri, Sep 14, 2018 at 2:22 AM, 胡犇 <<u>huben@wh.iov.cn</u>> wrote:

Dear Prof Li:

We are now collecting abstracts from our speakers and making the final program for the meeting in Wuhan in October.

Could you please send me the abstract of your talk by 20th September? So that we can fix the program soon by the end of this month.

Thank you.

Best regards

Ben

-----Original Messages-----From:"胡犇" <<u>huben@wh.iov.cn</u>> Sent Time:2018-09-11 08:57:52 (Tuesday) To: "Fang Li" <<u>lifang@umn.edu</u>> Cc: "石正丽" <<u>zlshi@wh.iov.cn</u>> Subject: Re: Re: Re: Invitation letter for the 8th International Symposium on Emerging Viral Diseases

Dear Prof Li:

Each speaker will have a 20-min presentation which includes questions and answers.

Best

Ben

-----原始邮件-----发件人:"Fang Li" <<u>lifang@umn.edu</u>> 发送时间:2018-09-11 04:54:28 (星期二) 收件人: "胡犇" <<u>huben@wh.iov.cn</u>>

抄送: "石正丽" <<u>zlshi@wh.iov.cn</u>>

主题: Re: Re: Invitation letter for the 8th International Symposium on Emerging Viral Diseases

Hi Ben,

Thanks for the information. How long would my talk be?

Thanks, Fang

On Mon, Aug 27, 2018 at 11:29 PM, 胡犇 <<u>huben@wh.iov.cn</u>> wrote:

Dear Prof Li:

The final program of the meeting has not been decided yet, as we are still collecting abstracts from our speakers.

Generally, 20th October will be date of registration, and the meeting will be on 21st and 22nd. You session will be likely scheduled on 21st afternoon or 22nd morning.

I will update you once the agenda is ready.

Best

Ben

-----原始邮件-----发件人:"Fang Li" <<u>lifang@umn.edu</u>> 发送时间:2018-08-28 02:11:57 (星期二) 收件人: "胡犇" <<u>huben@wh.iov.cn</u>> 抄送: "石正丽" <<u>zlshi@wh.iov.cn</u>> 主题: Re: Invitation letter for the 8th International Symposium on Emerging Viral Diseases

Thanks, Ben.

Do you have a copy of the meeting agenda? I will need that to plan my trip.

Best, Fang

On Mon, Aug 27, 2018 at 8:50 AM, 胡犇 <<u>huben@wh.iov.cn</u>> wrote:

Dear Prof. Li:

Please find the invitation letter for the international symposium held by Wuhan Institute of Virology in October.

We are very glad that you can attend the meeting and give a talk about your recent research work.

I don't know whether you need a letter with the official seal of WIV for China visa application. If so, please let me know and I will prepare it immediately.

Thanks.

Best regards

Ben Hu Ph.D

Research assistant

Wuhan Institute of Virology, CAS

Fang Li, Ph.D. Associate Professor Department of Veterinary and Biomedical Sciences University of Minnesota Twin Cities 612-625-6149, <u>lifang@umn.edu</u> <u>http://www.msi.umn.edu/~lifang</u>

Fang Li, Ph.D. Associate Professor Department of Veterinary and Biomedical Sciences University of Minnesota Twin Cities 612-625-6149, <u>lifang@umn.edu</u> <u>http://www.msi.umn.edu/~lifang</u>

Fang Li, Ph.D. Associate Professor Department of Veterinary and Biomedical Sciences University of Minnesota Twin Cities 612-625-6149, <u>lifang@umn.edu</u> <u>http://www.msi.umn.edu/~lifang</u>

#### 1. wiv-abstract-2018-FL.pdf

Туре:	application/pdf		
Size:	53 KB (54,375 bytes)		



# Re: Re: Re: Re: Invitation letter for the 8th International Symposium on Emerging Viral Diseases

From:	胡犇 <huben@wh.iov.cn></huben@wh.iov.cn>
То:	Fang Li <lifang@umn.edu></lifang@umn.edu>
Cc:	石正丽 <zlshi@wh.iov.cn></zlshi@wh.iov.cn>
Sent:	September 19, 2018 8:01:47 PM CDT
Received:	September 19, 2018 8:01:58 PM CDT

Dear Prof Li:

Yes the conference focuses on EID, so if you can give a talk on MERS or SARS, it would be more intriguing and fit better the theme of the conference.

Sincerely

Beb

-----Original Messages-----From:"Fang Li" <lifang@umn.edu> Sent Time:2018-09-19 23:03:57 (Wednesday) To: "胡犇" <huben@wh.iov.cn> Cc: "石正丽" <zlshi@wh.iov.cn> Subject: Re: Re: Re: Re: Invitation letter for the 8th International Symposium on Emerging Viral Diseases

I just realized that the conference is about newly emerging viruses. Should I talk about MERS and SARS, instead of IBV?

On Sat, Sep 15, 2018 at 12:26 PM, Fang Li <<u>lifang@umn.edu</u>> wrote: Please see attached the title and abstract of my talk. Thanks.

On Fri, Sep 14, 2018 at 2:22 AM, 胡犇 <<u>huben@wh.iov.cn</u>> wrote:

Dear Prof Li:

We are now collecting abstracts from our speakers and making the final program for the meeting in Wuhan in October.

Could you please send me the abstract of your talk by 20th September? So that we can fix the program soon by the end of this month.

Thank you.

Best regards

Ben

Sent Time:2018-09-11 08:57:52 (Tuesday) To: "Fang Li" <<u>lifang@umn.edu</u>> Cc: "石正丽" <<u>zlshi@wh.iov.cn</u>> Subject: Re: Re: Re: Invitation letter for the 8th International Symposium on Emerging Viral Diseases

Dear Prof Li:

Each speaker will have a 20-min presentation which includes questions and answers.

Best

Ben

-----原始邮件-----发件人:"Fang Li" <<u>lifang@umn.edu</u>> 发送时间:2018-09-11 04:54:28 (星期二) 收件人:"胡犇" <<u>huben@wh.iov.cn</u>> 抄送: "石正丽" <<u>zlshi@wh.iov.cn</u>> 主题: Re: Re: Invitation letter for the 8th International Symposium on Emerging Viral Diseases

Hi Ben,

Thanks for the information. How long would my talk be?

Thanks, Fang

On Mon, Aug 27, 2018 at 11:29 PM, 胡犇 <<u>huben@wh.iov.cn</u>> wrote:

Dear Prof Li:

The final program of the meeting has not been decided yet, as we are still collecting abstracts from our speakers.

Generally, 20th October will be date of registration, and the meeting will be on 21st and 22nd. You session will be likely scheduled on 21st afternoon or 22nd morning.

I will update you once the agenda is ready.

Best

Ben

-----原始邮件-----**发件人:**"Fang Li" <<u>lifang@umn.edu</u>> **发送时间:**2018-08-28 02:11:57 (星期二) **收件人:** "胡犇" <<u>huben@wh.iov.cn</u>> **抄送:** "石正丽" <<u>zlshi@wh.iov.cn</u>>

主题: Re: Invitation letter for the 8th International Symposium on Emerging Viral Diseases

Thanks, Ben.

Do you have a copy of the meeting agenda? I will need that to plan my trip.

Best, Fang

On Mon, Aug 27, 2018 at 8:50 AM, 胡犇 <<u>huben@wh.iov.cn</u>> wrote:

Dear Prof. Li:

Please find the invitation letter for the international symposium held by Wuhan Institute of Virology in October.

We are very glad that you can attend the meeting and give a talk about your recent research work.

I don't know whether you need a letter with the official seal of WIV for China visa application. If so, please let me know and I will prepare it immediately.

Thanks.

Best regards

Ben Hu Ph.D

Research assistant

Wuhan Institute of Virology, CAS

Fang Li, Ph.D. Associate Professor Department of Veterinary and Biomedical Sciences University of Minnesota Twin Cities 612-625-6149, <u>lifang@umn.edu</u> <u>http://www.msi.umn.edu/~lifang</u>

# Re: Re: Re: Re: Invitation letter for the 8th International Symposium on Emerging Viral Diseases

From:	Fang Li <lifang@umn.edu></lifang@umn.edu>
То:	石正丽 <zlshi@wh.iov.cn></zlshi@wh.iov.cn>
Cc:	胡犇 <huben@wh.iov.cn></huben@wh.iov.cn>
Sent:	September 20, 2018 11:59:02 PM CDT
Received:	September 20, 2018 11:59:02 PM CDT
Attachments:	wiv-abstract-2018-FangLi.pdf

Please see attached a new abstract of my talk. Thanks.

On Thu, Sep 20, 2018 at 12:15 AM, Fang Li <<u>lifang@umn.edu</u>> wrote: Ok I will send you another abstract in a day or two.

On Wed, Sep 19, 2018 at 8:36 PM 石正丽 <<u>zlshi@wh.iov.cn</u>> wrote: | That'll be great, thanks.

在2018-09-19 23:03:57, Fang Lilifang@umn.edu 写道:

I just realized that the conference is about newly emerging viruses. Should I talk about MERS and SARS, instead of IBV?

On Sat, Sep 15, 2018 at 12:26 PM, Fang Li <<u>lifang@umn.edu</u>> wrote: Please see attached the title and abstract of my talk. Thanks.

On Fri, Sep 14, 2018 at 2:22 AM, 胡犇 <<u>huben@wh.iov.cn</u>> wrote:

Dear Prof Li:

We are now collecting abstracts from our speakers and making the final program for the meeting in Wuhan in October.

Could you please send me the abstract of your talk by 20th September? So that we can fix the program soon by the end of this month.

Thank you.

Best regards

Ben

-----Original Messages-----From:"胡犇" <<u>huben@wh.iov.cn</u>> Sent Time:2018-09-11 08:57:52 (Tuesday) To: "Fang Li" <<u>lifang@umn.edu</u>> Cc: "石正丽" <<u>zlshi@wh.iov.cn</u>> Subject: Re: Re: Re: Invitation letter for the 8th International Symposium on Emerging Viral Diseases Dear Prof Li:

Each speaker will have a 20-min presentation which includes questions and answers.

Best

Ben

-----原始邮件-----发件人:"Fang Li" <<u>lifang@umn.edu</u>> 发送时间:2018-09-11 04:54:28 (星期二) 收件人: "胡犇" <<u>huben@wh.iov.cn</u>> 抄送: "石正丽" <<u>zlshi@wh.iov.cn</u>> 主题: Re: Re: Invitation letter for the 8th International Symposium on Emerging Viral Diseases

Hi Ben,

Thanks for the information. How long would my talk be?

Thanks, Fang

On Mon, Aug 27, 2018 at 11:29 PM, 胡犇 <<u>huben@wh.iov.cn</u>> wrote:

Dear Prof Li:

The final program of the meeting has not been decided yet, as we are still collecting abstracts from our speakers.

Generally, 20th October will be date of registration, and the meeting will be on 21st and 22nd. You session will be likely scheduled on 21st afternoon or 22nd morning.

I will update you once the agenda is ready.

Best

Ben

-----原始邮件-----发件人:"Fang Li" <<u>lifang@umn.edu</u>> 发送时间:2018-08-28 02:11:57 (星期二) 收件人: "胡犇" <<u>huben@wh.iov.cn</u>> 抄送: "石正丽" <<u>zlshi@wh.iov.cn</u>> 主题: Re: Invitation letter for the 8th International Symposium on Emerging Viral Diseases Thanks, Ben.

Do you have a copy of the meeting agenda? I will need that to plan my trip.

Best, Fang

On Mon, Aug 27, 2018 at 8:50 AM, 胡犇 <<u>huben@wh.iov.cn</u>> wrote:

Dear Prof. Li:

Please find the invitation letter for the international symposium held by Wuhan Institute of Virology in October.

We are very glad that you can attend the meeting and give a talk about your recent research work.

I don't know whether you need a letter with the official seal of WIV for China visa application. If so, please let me know and I will prepare it immediately.

Thanks.

Best regards

Ben Hu Ph.D

Research assistant

Wuhan Institute of Virology, CAS

Fang Li, Ph.D. Associate Professor Department of Veterinary and Biomedical Sciences University of Minnesota Twin Cities 612-625-6149, <u>lifang@umn.edu</u> <u>http://www.msi.umn.edu/~lifang</u>

Fang Li, Ph.D. Associate Professor Department of Veterinary and Biomedical Sciences University of Minnesota Twin Cities 612-625-6149, <u>lifang@umn.edu</u> <u>http://www.msi.umn.edu/~lifang</u>

Fang Li, Ph.D. Associate Professor Department of Veterinary and Biomedical Sciences University of Minnesota Twin Cities 612-625-6149, <u>lifang@umn.edu</u> <u>http://www.msi.umn.edu/~lifang</u>

--

Fang Li, Ph.D. Associate Professor Department of Veterinary and Biomedical Sciences University of Minnesota Twin Cities 612-625-6149, <u>lifang@umn.edu</u> <u>http://www.msi.umn.edu/~lifang</u>

Fang Li, Ph.D. Associate Professor Department of Veterinary and Biomedical Sciences University of Minnesota Twin Cities 612-625-6149, <u>lifang@umn.edu</u> <u>http://www.msi.umn.edu/~lifang</u>

Fang Li, Ph.D. Associate Professor Department of Veterinary and Biomedical Sciences University of Minnesota Twin Cities 612-625-6149, <u>lifang@umn.edu</u> <u>http://www.msi.umn.edu/~lifang</u>

#### 1. wiv-abstract-2018-FangLi.pdf

Type:application/pdfSize:49 KB (50,766 bytes)

## Molecular mechanisms for cross-species transmissions of SARS and MERS coronaviruses

Fang Li Department of Veterinary and Biomedical Sciences University of Minnesota

SARS and MERS coronaviruses (SARS-CoV and MERS-CoV) are two highly pathogenic viral pathogens; they both transmitted from animals to humans and pose serious health threat to humans. Our research investigated the molecular events that led to the cross-species jump of SARS-CoV and MERS-CoV.

## **RE: PEDV project**

From:	Baric, Ralph S <rbaric@email.unc.edu></rbaric@email.unc.edu>
To:	Fang Li <lifang@umn.edu></lifang@umn.edu>
Sent:	September 21, 2018 10:09:00 PM CDT
Received:	September 21, 2018 10:20:31 PM CDT
Yes, struggling with	which is done. Sure. ralph

From: Fang Li <lifang@umn.edu>
Sent: Friday, September 21, 2018 1:09 PM
To: Baric, Ralph S <rbaric@email.unc.edu>
Subject: PEDV project

Hi Ralph,

Will you be interested in doing the experiment?

Thanks, Fang
***************************************
Fang Li, Ph.D.
Associate Professor
Department of Veterinary and Biomedical Sciences
University of Minnesota Twin Cities
612-625-6149, lifang@umn.edu
http://www.msi.umn.edu/~lifang

## Please fill the "third party rights"

From:
To:
Sent:
Received:
Attachments:

Dear Fang,

zlshi <zlshi@wh.iov.cn> lifang <lifang@umn.edu> October 21, 2018 8:10:21 AM CDT October 21, 2018 8:10:38 AM CDT thirdpartyrights-table.doc

It's nice to hearing your excellant talk.

I forward you again the last email from the eidtor and the "third party rights" form I talked with you today. Can you please fill the form and send it back to me. I need to submit it by 23rd of this month.

Best regards, Zhengli,

SHI Zhengli, Ph. D
Senior Scientist & Professor
Wuhan Institute of Virology, Chinese Academy of Sciences
44 Xiao Hong Shan
430071 Wuhan, Hubei
China
Tel & Fax: (0086) 27 87197240
Email: zlshi@wh.iov.cn

From: ursula.hofer1 Date: 2018-10-09 16:52 To: zlshi Subject: Edited version of manuscript NRMICRO-17-293S2V4 Dear Zheng-Li,

Manuscript number: NRMICRO-17-293S2V4 Title: Origin and evolution of pathogenic coronaviruses Authors: Zheng-Li Shi, Jie Cui, and Fang Li Submission date for revisions: 23rd October 2018

Thank you very much for your patience in awaiting editorial feedback on the article that you have written for Nature Reviews Microbiology. As I mentioned previously, the article is accepted in principle, but this offer is conditional on editorial queries being addressed.

Two versions of the edited file are attached to this message. The one named "clean" is the one to which you should make revisions, ensuring you track the changes in Word. The other, named

"tracked", is for your information only and shows where and what changes have been made.

All our articles are thoroughly and often heavily edited, taking into account clarity, language, scientific correctness, consistency and house style, to ensure they meet our high publication standards. The majority of changes have been made to bring the article in line with house style and to tighten up the narrative flow. These changes are just suggestions and you should feel free to discuss them with me. At places marked [Au:OK?], I'd be grateful if you could check especially carefully that the meaning of what you wrote has not been altered by the editing. I have also asked a few questions where I felt a bit more information or clarity was needed.

Please be aware that we use standard gene and protein nomenclature — for example, human genes (uppercase and italic), human proteins (uppercase), mouse genes (first letter only uppercase and italic) and mouse proteins (uppercase). If it is not clear which species is being referred to, we default to human nomenclature.

The redrawn figures are not quite ready yet but I'll send them to you to check as soon as possible.

Finally, please ensure that all the following items are included when you submit the finalized manuscript (details for each are included at the end of this email). I will not be able to formally accept the manuscript if any are missing: Third Party Rights Table Copyright Assignment form Competing interests statement References complete, cited in order and without duplicates Highlighted references Glossary terms Supplementary information

I would appreciate it if you could address the editorial queries and return your revised manuscript using the following link by 23d October 2018.

Thank you very much for all your hard work on this piece so far. Please don't hesitate to contact me if you have any questions or wish to discuss any points in this letter. Finally, I would be very grateful if you could acknowledge receipt of this e-mail and confirm whether you will be able to return your final draft by the suggested date.

Best wishes, Ursula

Ursula Hofer, MD PhD

Chief Editor, Nature Reviews Microbiology 4 Crinan Street London N1 9XW e-mail:ursula.hofer1@nature.com tel: +44 (0)20 7014 6648 http://www.nature.com/nrmicro

#### Follow @NatureRevMicro

---

#### Third Party Rights Table:

If your article contains any display items (images, figures, tables, videos or text boxes) that are the same as (or are adaptations of) display items that have previously been published elsewhere and/or are owned by a third party, please fill in the <u>Third Party Rights Table</u>, and return it to me when you submit your revised manuscript. The information you provide will enable our Editorial Administration staff to obtain the necessary rights to re-use such previously published/third party-owned material. If we are unable to obtain the necessary rights to use or adapt any of the display items that you wish to use in your manuscript, I will contact you to discuss the sourcing of alternative material.

#### Copyright Assignment form:

Before your article can be published, you, as the corresponding author, must sign and return the <u>Copyright Assignment form</u>. Please use these alternative licence forms if you, as the corresponding author, are a <u>US government employee</u> or <u>Crown government employee</u> (including Great Britain and Northern Ireland, Canada and Australia).

Please return your signed forms to naturereviews@nature.com.

#### Competing interests statement:

Nature Reviews journals require authors to declare any financial and non-financial competing interests in relation to the work described. Information on this policy is available <u>here</u>. Common sources of competing interests include consultancy, honoraria for speaking, grants or support for research, owning stock in or directorship of companies and patents — for holders and applicants.

#### References:

References should be included as superscript numbers and cited sequentially in the following order: main text, boxes, figures and then tables. The numbered references should be listed at the end of the article in the following format:

1. Author, A. B. & Author, B. C. Title of the article. Nat. Cell Biol. 6, 123 C131 (2001).

2. Author, A. B. Title of the article. Nat. Struct. Mol. Biol. 7, 101 
C109 (2003).

3. Author, A. B., Author, Z. X. & Author, B. C. Title of the article. EMBO J. 25, 3454 C3461 (2006).

4. Author, A. B. in Title of Book (ed. Surname, I. N.) 75 C98 (Publisher, 2000).

If a reference has six or more authors, only the first author should be listed followed by 'et al.'.

Clinical trials should be cited as references using the following format:

5. US National Library of Medicine. ClinicalTrials.gov,

http://www.clinicaltrials.gov/ct2/show/NCT004433589?term=NCT00433589&rank=1 (2009).

General websites can be provided in a 'Further information' box, but specific online articles should be cited as references using the following format:

6. Author. Title of online article. Website name. http address (2015).

## Highlighted references:

Please select the top  $5\Box C10\%$  of references in your list that those entering the field must read and write a single sentence in bold beneath each one to explain the significance of the work.

## Glossary terms:

Please ensure the glossary terms are complete and included at the end of article. There is no need to alphabetize the glossary terms because, in the print journal, they are presented in the order in which they are mentioned in the article.

## Supplementary information:

Supplementary items (boxes, figures, tables or movies) are not edited, so please ensure that they are clearly and succinctly presented. Please note that after the paper has been formally accepted you can only provide amended Supplementary Information files for critical changes to the scientific content, not for style. You should clearly explain what changes have been made if you do resupply any such files. The modification of supplementary information after a paper has been published requires a formal correction, so authors are encouraged to check their supplementary information carefully.

This email has been sent through the Springer Nature Tracking System NY-610A-NPG&MTS

## Confidentiality Statement:

This e-mail is confidential and subject to copyright. Any unauthorised use or disclosure of its contents is prohibited. If you have received this email in error please notify our Manuscript Tracking System Helpdesk team at <u>http://platformsupport.nature.com</u>.

Details of the confidentiality and pre-publicity policy may be found here <u>http://www.nature.com/authors/policies/confidentiality.html</u>

## Privacy Policy | Update Profile

DISCLAIMER: This e-mail is confidential and should not be used by anyone who is not the original intended recipient. If you have received this e-mail in error please inform the sender and delete it from your mailbox or any other storage mechanism. Springer Nature Limited does not accept liability for any statements made which are clearly the sender's own

and not expressly made on behalf of Springer Nature Ltd or one of their agents.

Please note that Springer Nature Limited and their agents and affiliates do not accept any responsibility for viruses or malware that may be contained in this e-mail or its attachments and it is your responsibility to scan the e-mail and attachments (if any).

#### 1. thirdpartyrights-table.doc

Туре:	application/vnd.ms-word
Size:	74 KB (75,776 bytes)

## **SPRINGER NATURE**

Corresponding Author:	Zhengli Shi
Manuscript Number (if applicable):	NRMICRO-17-293

#### THIRD PARTY MATERIAL INFORMATION

If your article contains any display items (images, figures, tables, videos or text boxes) that are the same as (or are adaptions of) display items that have previously been published elsewhere, please provide us with the details of the original sources so that we can obtain a licence to publish, if necessary. Please also list any display items that are unpublished but owned by a third party.

#### Please note that we may not be able to include material if the rights have been restricted; in such cases we will contact you for alternative sources.

Please fill in columns in the table below. From left to right:

1. State the number of each third party display item that appears in your manuscript. Split into parts a, b, c etc. as appropriate

2. Write the reference number used in <u>your manuscript</u> for the display item's original source/publication

Note – the source of a display item must be added to the numbered reference list if previously published

**3.** Give the fullest possible reference of the original publication or other source:

E.g. Published display items from academic publications including pre-print/accepted articles - Authors, Title, Publisher, Publication, Year, Volume, Issue, Page Number, CC licence if applicable

E.g. Published display items from websites/social media – Author [could be Company name], Year [page created or revised], Publisher (if applicable), Hyperlink, Date Accessed

E.g. Unpublished display items – Author/Creator name

4. State the complete reference number (and 'part a/b/c' as required) the display item has in the original publication if applicable (please note that this is very important)

5. For previously published items, give the contact details of the corresponding author of the original publication. For unpublished items please give the contact details of the copyright holder.

6. Will this display item be an adaption of the original or an exact reproduction?

Please ty	Please type answers and return the document in word format				office use only							
1	2	3	4	5	6							
Display item number	Reference number in manuscript	Reference/ Source	Display item number in original publication (If applicable)	Contact Details	Adapting or reproducing?	Rights obtainable ? Y/ N/ N/a	Cost	Cost Approved?	Using image for final version? <b>Y/N</b>	Licence requested <b>dd/mm</b>	Licence received <b>dd/mm</b>	Citation information

## Re: Re: Please fill the "third party rights"

From:
To:
Sent:
Received:
Thanks.

zlshi@wh.iov.cn lifang <lifang@umn.edu> October 22, 2018 2:13:43 AM CDT October 22, 2018 2:19:44 AM CDT

zlshi@wh.iov.cn

From: Fang Li Date: 2018-10-22 04:21 To: zlshi Subject: Re: Please fill the "third party rights" Dear Zhengli,

Please see attached the copyright transfer form. As I noted in the form, JBC allows authors to reuse their own materials without getting permission from JBC. So we are fine with both Figure 6 and Table 1.

I am also attaching the revised figure and table legends in another version of the revised manuscript (I previously only checked the main text, forgetting about the legends. sorry about that). I also replaced reference 85 with my 2005 Science paper. I already send you the revised main text before.

If you have questions, please let me know.

Best, Fang

On Sun, Oct 21, 2018 at 9:10 PM, zlshi <<u>zlshi@wh.iov.cn</u>> wrote: Dear Fang,

It's nice to hearing your excellant talk.

I forward you again the last email from the eidtor and the "third party rights" form I talked with you today. Can you please fill the form and send it back to me. I need to submit it by 23rd of this month.

Best regards, Zhengli,

SHI Zhengli, Ph. D Senior Scientist & Professor Wuhan Institute of Virology, Chinese Academy of Sciences 44 Xiao Hong Shan 430071 Wuhan, Hubei China Tel & Fax: (0086) 27 87197240 Email: <u>zlshi@wh.iov.cn</u>

From: ursula.hofer1 Date: 2018-10-09 16:52 To: zlshi Subject: Edited version of manuscript NRMICRO-17-293S2V4 Dear Zheng-Li,

Manuscript number: NRMICRO-17-293S2V4 Title: Origin and evolution of pathogenic coronaviruses Authors: Zheng-Li Shi, Jie Cui, and Fang Li Submission date for revisions: 23rd October 2018

Thank you very much for your patience in awaiting editorial feedback on the article that you have written for Nature Reviews Microbiology. As I mentioned previously, the article is accepted in principle, but this offer is conditional on editorial queries being addressed.

Two versions of the edited file are attached to this message. The one named "clean" is the one to which you should make revisions, ensuring you track the changes in Word. The other, named "tracked", is for your information only and shows where and what changes have been made.

All our articles are thoroughly and often heavily edited, taking into account clarity, language, scientific correctness, consistency and house style, to ensure they meet our high publication standards. The majority of changes have been made to bring the article in line with house style and to tighten up the narrative flow. These changes are just suggestions and you should feel free to discuss them with me. At places marked [Au:OK?], I'd be grateful if you could check especially carefully that the meaning of what you wrote has not been altered by the editing. I have also asked a few questions where I felt a bit more information or clarity was needed.

Please be aware that we use standard gene and protein nomenclature — for example, human genes (uppercase and italic), human proteins (uppercase), mouse genes (first letter only uppercase and italic) and mouse proteins (uppercase). If it is not clear which species is being referred to, we default to human nomenclature.

The redrawn figures are not quite ready yet but I'll send them to you to check as soon as possible.

Finally, please ensure that all the following items are included when you submit the finalized manuscript (details for each are included at the end of this email). I will not be able to formally accept the manuscript if any are missing: Third Party Rights Table Copyright Assignment form Competing interests statement References complete, cited in order and without duplicates Highlighted references Glossary terms Supplementary information

I would appreciate it if you could address the editorial queries and return your revised manuscript using the following link by 23d October 2018.

Thank you very much for all your hard work on this piece so far. Please don't hesitate to contact me if you have any questions or wish to discuss any points in this letter. Finally, I would be very grateful if you could acknowledge receipt of this e-mail and confirm whether you will be able to return your final draft by the suggested date.

Best wishes, Ursula

Ursula Hofer, MD PhD Chief Editor, Nature Reviews Microbiology <u>4 Crinan Street</u> London <u>N1 9XW</u> <u>e-mail:ursula.hofer1@nature.com</u> tel: +44 (0)20 7014 6648 <u>http://www.nature.com/nrmicro</u> ---

## Third Party Rights Table:

If your article contains any display items (images, figures, tables, videos or text boxes) that are the same as (or are adaptations of) display items that have previously been published elsewhere and/or are owned by a third party, please fill in the <u>Third Party Rights Table</u>, and return it to me when you submit your revised manuscript. The information you provide will enable our Editorial Administration staff to obtain the necessary rights to re-use such previously published/third partyowned material. If we are unable to obtain the necessary rights to use or adapt any of the display items that you wish to use in your manuscript, I will contact you to discuss the sourcing of alternative material.

## Copyright Assignment form:

Before your article can be published, you, as the corresponding author, must sign and return the <u>Copyright Assignment form</u>. Please use these alternative licence forms if you, as the corresponding author, are a <u>US government employee</u> or <u>Crown government employee</u> (including Great Britain and Northern Ireland, Canada and Australia).

Please return your signed forms to <u>naturereviews@nature.com</u>.

## Competing interests statement:

Nature Reviews journals require authors to declare any financial and non-financial competing interests in relation to the work described. Information on this policy is available <u>here</u>. Common sources of competing interests include consultancy, honoraria for speaking, grants or support for research, owning stock in or directorship of companies and patents — for holders and applicants.

### **References:**

References should be included as superscript numbers and cited sequentially in the following order: main text, boxes, figures and then tables. The numbered references should be listed at the end of the article in the following format:

1. Author, A. B. & Author, B. C. Title of the article. Nat. Cell Biol. 6, 123–131 (2001).

2. Author, A. B. Title of the article. Nat. Struct. Mol. Biol. 7, 101–109 (2003).

3. Author, A. B., Author, Z. X. & Author, B. C. Title of the article. EMBO J. 25, 3454– 3461 (2006).

4. Author, A. B. in Title of Book (ed. Surname, I. N.) 75–98 (Publisher, 2000). If a reference has six or more authors, only the first author should be listed followed by 'et al.'.

Clinical trials should be cited as references using the following format:

5. US National Library of Medicine. ClinicalTrials.gov,

http://www.clinicaltrials.gov/ct2/show/NCT004433589?term=NCT00433589&rank= 1 (2009).

General websites can be provided in a 'Further information' box, but specific online articles should be cited as references using the following format:

6. Author. Title of online article. Website name. http address (2015).

### Highlighted references:

Please select the top 5–10% of references in your list that those entering the field must read and write a single sentence in bold beneath each one to explain the significance of the work.

### Glossary terms:

Please ensure the glossary terms are complete and included at the end of article. There is no need to alphabetize the glossary terms because, in the print journal, they are presented in the order in which they are mentioned in the article.

## Supplementary information:

Supplementary items (boxes, figures, tables or movies) are not edited, so please ensure that they are clearly and succinctly presented. Please note that after the paper has been formally accepted you can only provide amended Supplementary Information files for critical changes to the scientific content, not for style. You should clearly explain what changes have been made if you do resupply any such files. The modification of supplementary information after a paper has been published requires a formal correction, so authors are encouraged to check their supplementary information carefully.

This email has been sent through the Springer Nature Tracking System NY-610A-NPG&MTS

## Confidentiality Statement:

This e-mail is confidential and subject to copyright. Any unauthorised use or disclosure of its contents is prohibited. If you have received this email in error please notify our Manuscript Tracking System Helpdesk team at <u>http://platformsupport.nature.com</u>. Details of the confidentiality and pre-publicity policy may be found here <u>http://www.nature.com/authors/policies/confidentiality.html</u> Privacy Policy | Update Profile

DISCLAIMER: This e-mail is confidential and should not be used by anyone who is not the original intended

recipient. If you have received this e-mail in error please inform the sender and delete it from your mailbox or any other storage mechanism. Springer Nature Limited does not accept liability for any statements made which are clearly the sender's own and not expressly made on behalf of Springer Nature Ltd or one of their agents. Please note that Springer Nature Limited and their agents and affiliates do not accept any responsibility for viruses or malware that may be contained in this e-mail or its attachments and it is your responsibility to scan the e-mail and attachments (if any).

--

Fang Li, Ph.D. Associate Professor Department of Veterinary and Biomedical Sciences University of Minnesota Twin Cities 612-625-6149, <u>lifang@umn.edu</u> <u>http://www.msi.umn.edu/~lifang</u>

## Shipping of

From:
To:
Cc:
Sent:
Received:
Attachments:
Hi, Dr. Baric,

rbaric@email.unc.edu Fang Li <lifang@umn.edu> October 24, 2018 9:17:34 PM CDT October 24, 2018 9:18:15 PM CDT PEDv Virus Expansion.pdf

I'm , a student from Dr. Fang Li's lab.

As Dr. Li informed, now I am going to send you the

Could you please tell me your shipping address and when it is appropriate for you to receive these samples? Or someone that I could contact with for the receiving?

Thanks very much! Any questions please let me know.

Best,





#### Materials:


- o PEDv Maintenance Media
- o 5ml Sterile Individually wrapped pipettes for Pipet Aid
- o 10ml Sterile Individually wrapped pipettes for Pipet Aid
- Sterile 1x PBS (no Ca, Mg)
- o 70% EtOH
- $\circ$  Water bath set at 37°C
- o 500ml Plastic waste container
- o Gloves
- o Laminar flow hood
- o Paper Towels
- o Confluent flasks of Vero cells
- o 1mL of PEDv
- Conical holder/Rack
- o Sterile 50ml conicals
- o Microcentrifuge tubes

#### Safety:

- Wear gloves and lab coat while performing this procedure.
- This procedure is performed in a laminar flow hood
- Complete all training required by the University of Minnesota and the Department of Environmental and Health & Safety guidelines

#### Method

1) 2) 3) 4)





From:
То:
Sent:
Received:
Attachments:
Dear Ralph,

Best,

Fang Li lifang@umn.edu> Ralph Baric <rbaric@email.unc.edu> October 24, 2018 9:45:12 PM CDT October 24, 2018 9:45:12 PM CDT FangLi\_CV\_2\_2018.pdf

It was nice chatting with you in Wuhan. My student	has emailed you the information about PEDV
will email you the information	about the soon.

Fang ---Fang Li, Ph.D. Associate Professor Department of Veterinary and Biomedical Sciences University of Minnesota Twin Cities 612-625-6149, lifang@umn.edu http://www.msi.umn.edu/~lifang

\*\*\*\*\*

RE:				
From:	Baric, Ralph S <rbaric@er< th=""><th>nail.unc.edu&gt;</th><th></th><th></th></rbaric@er<>	nail.unc.edu>		
To: Cc: Sent: Received: Hi thanks for this in Ralph	Fang Li <lifang@umn.edu October 25, 2018 12:40:12 October 25, 2018 12:40:15 Iformation. To make sure I ur</lifang@umn.edu 	2 PM CDT 5 PM CDT		
From: Sent: Wednesday, October 24 To: Baric, Ralph S <rbaric@en Cc: Fang Li <lifang@umn.edu Subject: Re:</lifang@umn.edu </rbaric@en 	nail.unc.edu>			
Dear Dr. Baric				
the missing information.				Sorry for
Best Regards				
On Wed, Oct 24, 2018 at 10	0:11 PM		wrote:	
Dear Dr. Baric				
The They are				
Best regards,				

--

## Re: Mutation sites on MERS spike RBD

From:	
То:	rbaric@email.unc.edu, Fang Li <lifang@umn.edu></lifang@umn.edu>
Sent:	October 25, 2018 5:01:39 PM CDT
Received:	October 25, 2018 5:01:52 PM CDT
Attachments:	image001.png, image002.png, image002.png
About	

On Thu, Oct 25, 2018 at 12:42 PM Baric, Ralph S <<u>rbaric@email.unc.edu</u>> wrote:

#### Ralph

Best,



From:

Sent: Wednesday, October 24, 2018 11:33 PM To: Baric, Ralph S <<u>rbaric@email.unc.edu</u>> Cc: Fang Li <<u>lifang@umn.edu</u>> Subject: Re: Mutation sites on MERS spike RBD

Dear Dr. Baric

for the missing information.

Best Regards

On Wed, Oct 24, 2018 at 10:11 PM

Dear Dr. Baric

wrote:

Best regards,

--

# RE: Fwd: Re: FW: No change in workscope Subcontract with NYBC for PI: Du, Lanying; 1 R01 AI139092-01

From:	Walton, Theresa <twalton@nybc.org></twalton@nybc.org>
То:	Brett Carlson <carls234@umn.edu></carls234@umn.edu>
Cc:	Anne M Mockovak-1 <a-mock@umn.edu>, Du, Lanying <ldu@nybc.org>, Fang Li <lifang@umn.edu>, Ross, Deborah <dross2@nybc.org></dross2@nybc.org></lifang@umn.edu></ldu@nybc.org></a-mock@umn.edu>
Sent:	November 27, 2018 12:32:34 PM CST
Received:	November 27, 2018 12:40:36 PM CST
Attachments:	FE-Subaward Agreement-University of Minnesota_Li 11262018.pdf
Good Morning,	

Please find attached a fully executed agreement. A vendor packet will be sent shortly to establish an official PO, if your organization is not set up in our purchasing system.

Principal Investigator: Li, Fang Subaward #: NIH000554

Thanks, Theresa R. Walton, MPA Manager, Grants & Contract Proposals

Office of Sponsored Programs New York Blood Center 310 East 67th Street New York, NY 10065 T: 212-570-3150 twalton@nybc.org

From: Brett Carlson <carls234@umn.edu>
Sent: Friday, November 02, 2018 9:28 AM
To: Walton, Theresa <TWalton@nybc.org>
Cc: Anne M Mockovak-1 <a-mock@umn.edu>; Du, Lanying <LDu@nybc.org>; Fang Li <lifang@umn.edu>; Brett Carlson <carls234@umn.edu>
Subject: Re: Fwd: Re: FW: No change in workscope Subcontract with NYBC for PI: Du, Lanying; 1 R01 Al139092-01

Hi Theresa,

Attached is the signed agreement. After NYBC signs, please send the fully executed agreement to my attention via email.

Note that in the last paragraph in Article 4, I removed the referenced to Article 10.1. This was an error.

Thank you,

Brett

On Wed, Oct 31, 2018 at 2:16 PM, Walton, Theresa <<u>TWalton@nybc.org</u>> wrote:

Hi Brett,

Please review attachment. We were able to incorporate the vast majority of your edits into the attached redline.

Thanks, Theresa R. Walton, MPA Manager, Grants & Contract Proposals

Office of Sponsored Programs New York Blood Center 310 East 67th Street New York, NY 10065 T: 212-570-3150 twalton@nybc.org

From: Walton, Theresa
Sent: Wednesday, October 31, 2018 1:11 PM
To: 'Brett Carlson' <<u>carls234@umn.edu</u>>
Cc: 'Anne M Mockovak-1' <<u>a-mock@umn.edu</u>>
Subject: RE: Fwd: Re: FW: No change in workscope Subcontract with NYBC for PI: Du, Lanying; 1 R01 Al139092-01

Sorry for the delay, this issue has been escalated to my Director who has ensured me the legal department will have this back to us today.

From: Brett Carlson <<u>carls234@umn.edu</u>>
Sent: Monday, October 29, 2018 2:37 PM
To: Walton, Theresa <<u>TWalton@nybc.org</u>>
Cc: Anne M Mockovak-1 <<u>a-mock@umn.edu</u>>
Subject: Re: Fwd: Re: FW: No change in workscope Subcontract with NYBC for PI: Du, Lanying; 1 R01 Al139092-01

Hi Theresa,

Please let me know what the status is of the revisions. Feel free to contact me if you require additional information. We are anxious to get this resolved and the agreement in place.

Thanks,

Brett

```
Brett Carlson
Sr. Grant & Contract Administrator
University of Minnesota
Office of Sponsored Projects Administration
450 McNamara Alumni Center
200 Oak Street SE
Minneapolis, MN 55455
Phone: 612-626-7441
Fax: 612-624-4843
On 9/25/2018 2:47 PM, Brett Carlson wrote:
```

Hi Theresa,

Please let me know what the status is of the requested changes.

Thanks,

Brett

```
Brett Carlson
Sr. Grant & Contract Administrator
University of Minnesota
Office of Sponsored Projects Administration
```

450 McNamara Alumni Center 200 Oak Street SE Minneapolis, MN 55455 Phone: 612-626-7441 Fax: 612-624-4843

------ Forwarded Message ------ SubjectRe: FW: No change in workscope Subcontract with NYBC for PI: Du, Lanying; 1 R01
 :Al139092-01
 Date:Mon, 20 Aug 2018 14:49:36 -0500
 From:Brett Carlson <a href="mailto:</a>
 To:Walton, Theresa <TWalton@nybc.org>

Hi Theresa,

After reviewing the referenced agreement, we request the following changes to the agreement language:

**Page 1 Header and First paragraph:** Please change University of Minnesota to "Regents of the University of Minnesota"

<u>Article 4 -Invoices and Payment -</u> We request the addition of the following paragraph:

"In the event of early termination of this Agreement by NYBC pursuant to Article 10.1, NYBC shall pay all costs incurred by Subcontractor as of the date of termination, together with all non cancellable obligations, which shall include all non cancelable contracts, graduate assistantships, fellowships and postdoctoral associate appointments, entered into prior to the notice of termination. After termination, any obligation of NYBC for fellowships, graduate assistantships or postdoctoral associates shall end no later than the end of University's academic year following termination."

"Subcontractor may rebudget as allowed by the Prime Federal Award."

<u>Article 7 - Research Materials</u> - We request that the first sentence be removed as well as section (a.). It is not a known that research materials will be exchanged.

<u>Article 9 - Confidentiality - First Paragraph</u> - We request replacing the first paragraph of this article with the following:

"For purposes of this Agreement, "Confidential Information" means written or tangible information disclosed by either party to the other, which at the time of disclosure is clearly and conspicuously labeled "Confidential" or "Proprietary". Confidential Information shall also include oral and visual disclosures which are identified as confidential at the time of such disclosures and which are confirmed and summarized within fifteen (15) days of the disclosure by the disclosing party in a writing that sets forth the substance of the Confidential Information disclosed. The parties agree to maintain confidentiality of the Confidential Information during the term of this Agreement, including any renewal periods, and for a period of three (3) years from the effective termination or expiration date of this Agreement. Neither party shall use said Confidential Information for any purpose other than those purposes specified in this Agreement. The parties may disclose Confidential Information to employees requiring access thereto for the purposes of this Agreement provided, however, that prior to making any such disclosures each such employee shall be apprised of the duty and obligation to maintain Confidential Information in confidence and not to use such information for any purpose other than in accordance with the terms and conditions of this Agreement. Neither party will be held financially liable for any inadvertent disclosure, but each will agree to use its reasonable efforts not to disclose any Confidential Information."

Article 10 - Publication and Rights to Data - We request the following replacement language:

"NYBC recognizes that under University policy the results of the Project must be publishable and agrees that researchers engaged in Project shall be permitted to present at symposia, national or regional professional meetings and to publish in journals, theses or dissertations, or otherwise of their own choosing, methods and results of Project. Subcontractor shall have the final authority to determine the scope and content of any publication; provided, however, that Subcontractor shall provide copies of any proposed publication at least thirty (30) days in advance of the publication or

presentation to NYBC to review and object to such publication or presentation because such draft either contains information deemed to be Confidential Information under the provisions of this Agreement, or reveals information that if published within thirty (30) days would have an adverse effect on a patent application in which NYBC owns full or part interest, or intends to obtain an interest from Subcontractor pursuant to this Agreement. In the event that NYBC notifies the Subcontractor in writing that the proposed publication or presentation contains NYBC's Confidential Information, Subcontractor shall remove any NYBC Confidential Information from the draft prior to such publication or presentation. In the event NYBC requests in writing a delay in publication to file for patent protection, Subcontractor and the Researcher shall refrain from making such publication or presentation for a maximum of ninety (90) days from the receipt of such objection, and NYBC shall indicate with specificity to what manner and degree Subcontractor may disclose said information during the ninety (90) day period.

Publication by either party to this Agreement shall give proper credit to the other party for the cooperative character of the investigation. No commercial brands or trade names shall appear in the publication of the results except as such brand or trade name is essential in the description of the research."

<u>Article 12 Patent Rights</u> - We request removing paragraphs 3 and 4 and adding the following language:

"Subject Invention" means any invention that is first conceived or reduced to practice by one or more employees of University, alone or with others, in performance of the Project. The inventorship of a Subject Invention will be determined in accordance with Title 35 of the United States Code. "University Subject Inventions" are those Subject Inventions invented solely by employees of University. "Joint Subject Inventions" are those Subject Inventions invented by employees of University jointly with employees of NYBC.

(a) No rights to Subcontractor background intellectual property are granted under the terms of this agreement.

(b) Each party shall promptly disclose to the other party in writing any Subject Invention of which that party becomes aware during the Term or afterwards.

(c) Subrecipient grants to NYBC the right to use data created in the performance of this Subaward solely for the purpose of and only to the

extent required to meet NYBC's obligations to the Federal Government under its Prime Federal Award.

<u>Article 13 - Indemnification</u> - The University of Minnesota's liability is subject to the l;imitations as set out in MN Statute Ch. 3.736. We therefore request the following language:

"Each party shall be responsible for claims, losses, damages and Expenses which are proximately caused by the wrongful or negligent acts or omissions of that party or its agents, employees or representatives acting within the scope of their duties. The liability of the University of Minnesota is as set out in chapter 3.736 of the Minnesota Statutes and subject to the limitations therein. Nothing herein shall be construed to limit either party from asserting against third parties any defenses or immunities (including common law, statutory and constitutional) it may have or be construed to create a basis for a claim or suit when none would otherwise exist. This provision shall survive the termination of this Agreement."

<u>Article 14</u> - The University of Minnesota is a part of the State of Minnesota with MN Statute requirements on insurance. We request the following replacement language:

"The parties agree to maintain coverage for workmen's compensation, as required by applicable state law, and comprehensive general liability insurance and employer's liability insurance. The University of Minnesota is self-insured and carries the statutory required level of insurance."

<u>Article 26 -</u> The University of Minnesota is a part of the State of Minnesota and can't agree to New York State law. We request that this article be removed.

Please let me know if you require additional information or clarification.

Thank you for considering these requested changes.

Brett

Brett Carlson
Sr. Grant & Contract Administrator
University of Minnesota
Office of Sponsored Projects Administration
450 McNamara Alumni Center
200 Oak Street SE
Minneapolis, MN 55455
Phone: 612-626-7441
Fax: 612-624-4843
On 8/2/2018 9:26 AM, Walton, Theresa wrote:

Good Morning Brett,

Please see attached. If all is ok, please send back a partially executed agreement.

Thanks, Theresa R. Walton, MPA Manager, Grants & Contract Proposals

Office of Sponsored Programs New York Blood Center 310 East 67th Street New York, NY 10065 T: 212-570-3150 twalton@nybc.org

From: Brett Carlson [mailto:carls234@umn.edu]
Sent: Tuesday, June 26, 2018 4:34 PM
To: Walton, Theresa
Cc: Du, Lanying; Anne M Mockovak-1
Subject: Re: No change in workscope Subcontract with NYBC for PI: Du, Lanying; 1 R01 AI139092-01

Ms. Walton,

I am not understanding why there are 2 sets of terms (2 separate agreements) for the subaward to the University of Minnesota. One also seems to be (in part) written to The Scripps Research Institute which is not correct. Please send one consortium agreement for the University of Minnesota with all appropriate terms and any related attachments.

Thank you,

Brett

Brett Carlson
Sr. Grant & Contract Administrator
University of Minnesota
Office of Sponsored Projects Administration
450 McNamara Alumni Center
200 Oak Street SE
Minneapolis, MN 55455
Phone: 612-626-7441
Fax: 612-624-4843
On 6/6/2018 1:26 PM, Walton, Theresa wrote:
Hi Brett,

My apologies, see attached. I am new to NYBC and did not find the original scope of work in our files which is why I requested in again.

Thanks, Theresa R. Walton, MPA Manager, Grants & Contract Proposals

Office of Sponsored Programs New York Blood Center 310 East 67th Street New York, NY 10065 T: 212-570-3150 twalton@nybc.org

From: Brett Carlson [mailto:carls234@umn.edu]
Sent: Wednesday, June 06, 2018 2:16 PM
To: Walton, Theresa
Cc: Du, Lanying; Anne M Mockovak-1
Subject: Re: No change in workscope Subcontract with NYBC for PI: Du, Lanying; 1 R01 AI139092-01

Ms. Walton,

I am the assigned grant & contract administrator in the University of Minnesota's Office of Sponsored Projects Administration. The attached "Additional Terms and Conditions" document that was sent appears to be part of the subaward agreement that will be coming to my office. We would generally receive the subaward with all terms and conditions and related attachments together. Please send the complete subaward and attachments together to my attention via email for review.

Also, according to our Principal Investigator, the scope of work has not changed from what was originally submitted.

Feel free to contact me with any questions.

Thank you,

Brett

```
Brett Carlson
Sr. Grant & Contract Administrator
University of Minnesota
Office of Sponsored Projects Administration
450 McNamara Alumni Center
200 Oak Street SE
Minneapolis, MN 55455
Phone: 612-626-7441
Fax: 612-624-4843
```

------ Forwarded message ------From: Fang Li <<u>lifang@umn.edu</u>> Date: Thu, May 24, 2018 at 10:30 AM Subject: Re: Subcontract with NYBC for PI: Du, Lanying; 1 R01 AI139092-01 To: "Walton, Theresa" <<u>TWalton@nybc.org</u>>, Anne Mockovak <<u>a-mock@umn.edu</u>> Cc: "Du, Lanying" <<u>LDu@nybc.org</u>>

Hi Theresa,

Thanks for your email. I am CC'ing our grant accountant Anne here. She will take over the paper work.

Best, Fang

On Thu, May 24, 2018 at 9:45 AM, Walton, Theresa <<u>TWalton@nybc.org</u>> wrote: Hi Dr. Li

We received the notice of award for grant # 1R01Al13092-01 for the project titled "Structure-Based design of coronavirus subunit vaccines". Please verify if the attached documents are still correct and send your scope of work for this project. I'll also need the contact information for your grants/ contracts administrator so I can send the preliminary subaward agreement for your institutions review.

This Notice of Award (NoA) includes funds for activity with **University of Minnesota** in the

amount of \$184,600 (\$120,000 direct costs + \$64,600 F&A costs).

Please let me know if you have any questions.

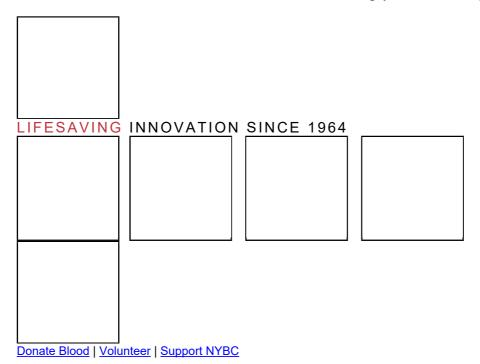
Thanks, Theresa R. Walton, MPA Manager, Grants & Contract Proposals

Office of Sponsored Programs New York Blood Center <u>310 East 67th Street</u> <u>New York, NY 10065</u> T: 212-570-3150 <u>twalton@nybc.org</u>

From: <u>era-notify@mail.nih.gov</u> [mailto:<u>era-notify@mail.nih.gov</u>]
Sent: Monday, May 21, 2018 12:04 AM
To: ResearchAdmin
Subject: NoA: 1 R01 AI139092-01 PI: Du, Lanying

Grant Number: 1 R01 AI139092-01 Principal Investigator: Du, Lanying Project Title: Structure-based design of coronavirus subunit vaccines Institution: NEW YORK BLOOD CENTER CFDA: 93.855 OC: 414A PCC: M51C B Award Issue Date: 05/21/2018 Grants Management Officer: Mason, Chernay Program Official: Stemmy, Erik Grants Specialist: Graham, Adam

\*\*\* This is an automated notification - Please do not reply to this message. \*\*\*



This email transmission and any documents, files or previous email messages attached to it may contain information that is confidential or legally privileged. If you are not the intended recipient or a person responsible for delivering this transmission to the intended recipient, you are hereby notified that you must not read this transmission and that any disclosure, copying, printing, distribution or use of this transmission is strictly prohibited. If you have received this transmission in error, please immediately notify the sender by telephone or return email and delete the original transmission and its attachments without reading or saving in any manner.

Brett Carlson Sr. Grant & Contract Administrator Office of Sponsored Projects Administration Ph: (612) 626-7441

---

## 1. FE-Subaward Agreement-University of Minnesota\_Li 11262018.pdf

Type:application/pdfSize:10 MB (11,161,108 bytes)



#### CONSORTIUM AGREEMENT NIH000554

#### BETWEEN

### NEW YORK BLOOD CENTER, INC. P.I: Dr. Lanying Du

#### AND

#### Regents of the University of Minnesota P.I.: Dr. Fang Li

This Agreement is entered into and made effective May 21, 2018 by and between the NEW YORK BLOOD CENTER, INC., a New York Not-for-Profit Corporation, with a place of business at 310 E. 67th Street, New York, New York 10065 ("NYBC" or "Grantee") and **Regents of the University of Minnesota** ("Subcontractor" or "Subgrantee").

#### 1. Background

NYBC, with the assistance of Subcontractor and other collaborators, has received funding for research proposed in a grant application submitted to the National Institutes of Health ("NIH"), an agency of the United States Department of Health and Human Services ("HHS"). The NIH grant 1R01AI139092-01 ("Prime Grant") contemplates that the research will be undertaken by a consortium of institutions, acting under the direction of NYBC, and further specifies that various aspects of the research will be undertaken at specified collaborating institutions, including Subcontractor. The purposes of this Agreement, a copy of which will be submitted to NIH if requested, is to set forth the responsibilities and obligations of each party to this Agreement.

#### 2. Statement of Work

Subcontractor shall provide the necessary personnel, services, equipment and facilities (except as otherwise specifically provided herein) to perform the work, as more fully set forth in the Statement of Work, annexed hereto as Exhibit A to this Agreement (the "Research Project").

#### 3. Period of Performance

Performance under this Agreement shall commence on May 21, 2018 ("Project Start Date") and shall end on April 30, 2019 ("Project End Date"). Unless specifically identified in the grant application accepted by NIH, NYBC shall not reimburse Subcontractor for any expenses incurred prior to the Project Start Date or subsequent to the Project End Date. Nor may the Subcontractor seek reimbursement from NYBC for expenses other than those specified in the budget submitted to and approved by NIH as part of the Prime Grant. The period of this Agreement may be extended annually by the mutual written consent of both parties. This Agreement will not under any circumstances extend beyond the expiration or termination of the Prime Grant.

#### 4. Invoices and Payment

Subcontractor shall submit invoices to NYBC for payment of Subcontractor's costs that are allowable and allocable to this Agreement. Subcontractor's invoices shall be in the form and contain all certifications reasonably required by the Prime Grant and shall include the invoice date; the Prime Grant number; the names, titles, and percent effort of all personnel charged to the Prime Grant; and a complete breakout of the costs incurred by budget category for the goods or services encompassed by the invoice.

Invoices shall be submitted monthly, no later than 30 days after the last day of the month to which the invoice relates to:

Office of Sponsored Programs NEW YORK BLOOD CENTER, INC. 310 East 67<sup>th</sup> Street New York, NY 10065 Attention: Kenneth P. Mathis

A final invoice for each budget period must be submitted within 60 calendar days after the budget period's termination date and be marked "*Final Invoice*."

Subcontractor's invoices shall be prepared in a manner that is consistent with the budget that has been submitted to and approved by the grants officer. That budget (Exhibit B) provides for a total payment to Subcontractor of no more than \$184,600 Subcontractor shall not invoice NYBC for costs not included in that budget or in excess of the amounts set forth in the budget.

Payment of all invoices is contingent upon compliance with the terms and conditions of this Agreement and the Prime Grant application as it applies to Subcontractor, and the propriety of the costs incurred, as determined by NYBC. Subcontractor shall reimburse NYBC for any amounts contained in Subcontractor's invoices and paid by NYBC that are subsequently determined by NYBC or the NIH to be unallowable or unallocable to the performance of this Agreement.

If NYBC's Prime Grant is incrementally funded, it is understood that this Agreement is funded only to the extent funds are available to pay Subcontractor in accordance with the Prime Grant, and that Subcontractor will be paid only to the extent funds are available for allocation to Subcontractor under the Prime Grant. NYBC shall notify Subcontractor thirty (30) days in advance of any period for which the Prime Grant has not been funded. In the absence of funding available for allocation to Subcontractor under the Prime Grant, NYBC may direct Subcontractor to stop work until such time as funding becomes available. Such a direction to stop work shall not entitle Subcontractor to reimbursement for any additional cost.

Subcontractor agrees to incorporate the requirements of this section, including the applicability of the appropriate set of cost principles, in any lower-tier cost reimbursement sub-grant or subcontract it enters into.

In the event of early termination of this Agreement by NYBC, NYBC agrees to pay all costs properly incurred by Subcontractor under the Prime Grant and this Agreement, as of the date of termination, together with all non-cancellable obligations.

Subcontractor may re-budget as allowed by the Prime Grant.

#### 5. Availability of Funds

This Agreement is subject to and contingent upon the continuing availability of federal funds for the purpose hereof.

#### 6. Grantee, Principal Investigator, and Project Directors

Although each institution will be involved in performing important aspects of the proposed research, NYBC, as the Grantee, is the sole entity legally responsible to the Secretary of HHS for ensuring that the research will be conducted as proposed in the Prime Grant. Accordingly, Subcontractor agrees that in carrying out its research responsibilities under this Agreement and the Prime Grant, it shall take direction from and abide by the decisions of NYBC and its Principal Investigator. Subcontractor shall address all questions concerning the scope of work or its performance of the scope of work to the NYBC Principal Investigator. Subcontractor shall provide all information reasonably requested by NYBC's Principal Investigator or his/her designee to permit NYBC to direct and monitor Subcontractor's work.

#### 7. Research Materials

In the event that, in performing services under this Agreement, the parties transfer and exchange biological and other research materials ("Research Materials") in connection with the Research Project, the following terms shall govern any transfer of Research Materials pursuant to the Research Project.

Materials developed solely by NYBC, whether developed before or after the Effective Date, together with progeny and unmodified derivatives, will be owned solely by NYBC ("NYBC Research Materials"); materials developed solely by Subcontractor, whether developed before or after the Effective Date, together with progeny and unmodified derivatives, will be owned solely by Subcontractor ("Subcontractor Research Materials"); and materials developed jointly by researchers at NYBC and Subcontractor in the course of the Research Project will be owned jointly ("Jointly Developed Research Materials"). All materials that may be transferred hereunder are sometimes hereinafter referred to as "Research Materials," singly or collectively. Legal title to any Research Materials transferred hereunder shall be unaffected by this Agreement or the transfer made hereunder. Subcontractor shall use NYBC Research Materials only in work done in the course of the Research Project, and only in Subcontractor's laboratory in research by laboratory personnel under his/her immediate and direct control. Subcontractor shall not transfer or share any NYBC Research Materials with other institutions or entities without NYBC's written consent.

#### 8. Reporting

Subcontractor acknowledges that the Prime Grant and applicable laws, regulations and NIH policies impose on NYBC certain reporting requirements (for example, periodic reports on the performance of the grant work, financial status reports, annual reports and final reports). Subcontractor agrees to provide NYBC with requested reports and with the information that NYBC needs concerning all aspects of Subcontractor's performance of its work so that NYBC may make full and accurate reports to appropriate government personnel. NYBC will inform Subcontractor of the information it needs and the date when such information is needed from Subcontractor. To the extent possible, NYBC will provide Subcontractor at least ten (10) business days to provide the information needed.

#### 9. Confidentiality.

Subject to Section 10, below, each party shall cause all Confidential Information, that is disclosed to it by the other party in connection with the Research Project to be treated according to the same internal security procedures and with the same degree of care regarding its secrecy and confidentiality as the party receiving the disclosure treats similar information of its own within its organization. Confidential Information shall mean without limitation any information, data or know-how which relates to the research, business, services or products of the disclosing party, including, without limitation, any

computer programs, algorithms, specifications, schematics, records, data, drawings, biological samples, notes, reports, processes, formulas, methodologies, conceptual or developmental products, compilations, trade secrets, copyrights, inventions, patent applications, financial information, business plans, or personnel, marketing or sales information, which is disclosed by the disclosing party or on its behalf, after the date hereof, to the receiving party either in writing, orally, by inspection or in any other form or medium, or which a reasonable party should understand to be confidential given the nature of the information or circumstances of disclosure. The parties agree to maintain confidentiality of the Confidential Information during the term of this Agreement, including any renewal periods, and for a period of three (3) years from the effective termination or expiration date of this Agreement. Neither party shall use said Confidential Information for any purpose other than those purposes specified in this Agreement. The parties may disclose Confidential Information to employees requiring access thereto for the purposes of this Agreement provided, however, that prior to making any such disclosures each such employee shall be apprised of the duty and obligation to maintain Confidential Information in confidence and not to use such information for any purpose other than in accordance with the terms and conditions of this Agreement. Neither party will be held financially liable for any inadvertent disclosure, but each will agree to use its reasonable efforts not to disclose any Confidential Information. These obligations of confidentiality and non-use shall not apply to Confidential Information which:

- a. is in the public domain by use and/or publication before its receipt from the disclosing party, or thereafter enter the public domain through no fault of the receiving party;
- b. was already in the receiving party's possession prior to receipt from the disclosing party, as evidenced by the receiving party's written records;
- c. is properly obtained by the receiving party from a third party which has a valid right to disclose such information to the receiving party and is not under a confidentiality obligation to the disclosing party; or
- d. is developed independently by the receiving party without knowledge of the information provided by the disclosing party.

In addition, the receiving party may disclose Confidential Information if required by law, government regulation, or court order, provided that the disclosing party is promptly notified in writing in advance of any such requirement so that it has an opportunity to oppose or limit such disclosure.

#### 10. Publication and Rights to Data

NYBC recognizes that results of the Project must be publishable by Subcontractor and agrees that researchers engaged in Project shall be permitted to present at symposia, national or regional professional meetings and to publish in journals, theses or dissertations, or otherwise of their own choosing, methods and results of Project. Subcontractor shall have the final authority to determine the scope and content of any publication; provided, however, that Subcontractor shall provide copies of any proposed publication at least thirty (30) days in advance of the publication or presentation to NYBC to review and object to such publication or presentation because such draft either contains information deemed to be Confidential Information under the provisions of this Agreement, or reveals information that if published within thirty (30) days would have an adverse effect on a patent application in which NYBC owns full or part interest, or intends to obtain an interest from Subcontractor pursuant to this Agreement. In the event that NYBC notifies the Subcontractor in writing that the proposed publication or presentation contains NYBC's Confidential Information, Subcontractor shall remove any NYBC Confidential Information from the draft prior to such publication or presentation. In the event NYBC requests in writing a delay in publication to Rev. 11.08.13

file for patent protection, Subcontractor and the Researcher shall refrain from making such publication or presentation for a maximum of ninety (90) days from the receipt of such objection, and NYBC shall indicate with specificity to what manner and degree Subcontractor may disclose said information during the ninety (90) day period.

Publication by either party to this Agreement shall give proper credit to the other party for the cooperative character of the investigation. No commercial brands or trade names shall appear in the publication of the results except as such brand or trade name is essential in the description of the research.

#### 11. Publicity

Subcontractor and NYBC shall not use, expressly or by implication, the name(s) or trademark(s) of the other party or its staff in any news release, publicity, policy recommendation, advertising or commercial communication without the prior written approval of the other party.

#### 12. Patent Rights

Patents and inventions shall be treated in accordance with P.L. 96-517, as amended, 35 U.S.C., Chapter 18, entitled "Patent Rights in Inventions Made with Federal Assistance," the governmentwide implementing regulations in 37 C.F.R. Part 401, and Appendix 9 from the PHS Grants Policy Statement. Subcontractor warrants that it has in place a patent policy that complies with the provisions of federal law.

Under federal law, NYBC, as the Grantee, is required to notify NIH of any inventions developed with NIH grant funds. To permit NYBC to discharge this responsibility, Subcontractor agrees to and shall within 30 calendar days of learning that an invention had been conceived of by its employees or agents with funds made available under the Prime Grant or this Agreement (i) notify NYBC in writing of such invention and (ii) provide NYBC with such information about the invention so as to enable NYBC to fully notify NIH.

Any inventions created as a result of the work performed under this Agreement shall remain the property of the originating party; provided, however, that if such an invention is conceived of by at least one employee of the Subcontractor and no employee of NYBC is an inventor, then the Subcontractor shall grant to NYBC a non-exclusive, worldwide, royalty-free fully paid-up license to practice the inventions solely for NYBC's to meet its obligations under the Prime Grant, excluding rights to Subcontractor background intellectual property.

In the event of joint inventions, NYBC and Subcontractor shall establish their respective rights pursuant to good faith negotiations between them. The parties agree to consult with one another prior to taking any action to obtain patent protection of joint inventions and shall agree upon the patent filing and prosecution strategy of any joint invention. Subject to the terms of the Prime Grant, the parties agree to cooperate to utilize and exploit any joint invention. Neither party has any right to utilize or exploit any joint invention without the express written permission of the other party, which shall not be unreasonably withheld. Nothing in this paragraph shall alter the rights of the Government under federal law including without limitation rights in patents, technical data, computer software, copyrights and other intellectual property.

Each party shall promptly disclose to the other party in writing any subject invention of which that party becomes aware during the Term or afterwards.

#### 13. Indemnification

Each party shall be responsible for claims, losses, damages and expenses which are proximately caused by the negligent acts or omissions of that party or its agents, employees or representatives acting within the scope of their duties. The liability of the University of Minnesota is as set out in chapter 3.736 of the Minnesota Statutes and subject to the limitations therein. Nothing herein shall be construed to limit either party from asserting against third parties any defenses or immunities (including common law, statutory and constitutional) it may have or be construed to create a basis for a claim or suit when none would otherwise exist.

#### 14. Insurance

The parties agree to maintain coverage for workmen's compensation, as required by applicable state law, and comprehensive general liability insurance and employer's liability insurance. The University of Minnesota is self-insured and carries the statutory required level of insurance.

#### 15. Equal Opportunity

Subcontractor will comply with all applicable federal laws regarding equal opportunity in employment, including without limitation Title VI of the Civil Rights Act of 1964; Executive Order 11246; and Section 504 of the Rehabilitation Act of 1973; as each may be amended.

#### 16. Drug-Free Workplace Requirements

Subcontractor certifies that it will carry out the provisions relating to maintaining a drug-free workplace as required by 45 C.F.R. Part 76, subpart F.

#### 17. Assignment

This Agreement is not assignable without the written consent of both parties. Any such attempted assignment shall be void and of no legal effect.

#### 18. Termination

This Agreement may be terminated as follows: (i) Either party may terminate with cause upon thirty (30) days written notice; or (ii) NYBC may terminate, effective on the date Subcontractor receives written notice, if the Prime Grant terminates. Upon its issuance or receipt of a termination notice, Subcontractor shall cancel as many outstanding obligations as possible, work shall stop, and Subcontractor shall not incur new obligations after the effective date of termination.

At the conclusion of the Agreement, Subcontractor shall deliver to NYBC copies of all work, materials and data produced or acquired under this Agreement. NYBC shall pay Subcontractor for costs incurred and/or irrevocably obligated prior to the effective date of termination in accordance with the applicable termination cost principle. In the event of termination by NYBC for Subcontractor's failure to perform, NYBC may proceed with the work in any manner deemed proper by NYBC.

#### 19. Independent Contractor Status

The relationship between the parties under this Agreement is that of independent contractors. Neither party is authorized or permitted to act as an agent or employee of the other. Neither party, by virtue of this Agreement, assumes any liability for any debts or obligations incurred by the other party to this Agreement.

#### 20. Scientific Misconduct Certification

Subcontractor certifies that it has in place procedures for responding to allegations of "misconduct in science".

In the event that Subcontractor learns of an allegation that any of its employees or agents, or any of the employees or agents of any lower-tier subcontractor performing work under this Agreement, has engaged in "misconduct in science" with respect to such work, Subcontractor shall immediately notify NYBC of such allegation and shall provide NYBC, NIH, or the Office of Research Integrity ("ORI") with such information as each may request concerning said allegation.

Upon learning of an allegation of misconduct in science, as described above, Subcontractor shall immediately undertake an **"inquiry,"** and if warranted, an **"investigation"**. Subcontractor shall immediately notify NYBC of the results of any such inquiry and investigation and shall provide NYBC with any reports prepared by Subcontractor concerning the inquiry or investigation, as the case may be. In the event that the matter proceeds to an investigation, Subcontractor shall also advise ORI that Subcontractor intends to undertake such an investigation.

#### 21. Physician Payment Sunshine Provisions

Subcontractor understands and acknowledges that, in accordance with the Physician Payment Sunshine Provision of the Patient Protection and Affordable Care Act of 2010 ("PPACA"), Section 6002, and all implementing regulations, NYBC is required to report to the Secretary of Health and Human Services for public disclosure all covered payments and transfers of value made under this Agreement from NYBC to Subcontractor if Subcontractor is a physician currently licensed to practice in the United States or is a teaching hospital, as defined by the PPACA and its implementing regulations ("Covered Recipient"). Such information required to be reported shall include the name and address of the Covered Recipient, the amount of the payment or transfer of value, the date of the payment or transfer of value, the nature and form of the payment or transfer of value, and, if the payment or transfer of value is related to research specific to a covered drug, device, biological or medical supply, the name of that covered drug, device, biological or medical supply.

### 22. Animal Welfare Certification

If the grant application proposes research involving the care and use of animals, under federal law, each institution at which such research is to be conducted should have on file with OPRR an "Assurance of Compliance with PHS Policy on Humane Care and Use of Laboratory Animals" acceptable to OPRR which among other things describes the institution's program for animal care and use and which acknowledges that the institution has in place an Institutional Animal Care and Use Committee ("IACUC").

In the event that there are animals involved in the proposed research which will be maintained under the aegis of Subcontractor, Subcontractor certifies that it has on file with OPRR an approved "Assurance of Compliance with PHS Policy on Human Care and Use of Laboratory Animals" and further certifies that its IACUC approved those aspects of the grant application involving the care or use of animals. Subcontractor further agrees to take such actions as may be required to ensure the humane treatment of laboratory animals and to comply fully with the requirements of both the PHS Policy on Humane Care and Use of Laboratory Animals and 9 C.F.R. Part 2.

#### 23. Significant Financial Interest and Financial Conflict of Interest Certification

Subcontractor certifies that it is in compliance with all the requirements of 42 C.F.R. Part 50, Subpart F and 45 C.F.R. Part 94, related to identifying, reporting and managing Significant Financial Interests and Financial Conflicts of Interest. Subcontractor certifies that none of the investigators or other personnel responsible for the design, conduct or reporting of the research relevant to the Prime Grant or Research Project, nor any spouse, domestic partner or dependent child of such individual, has any Significant Financial Interest or Financial Conflict of Interest as defined in the above-referenced regulations.

In the event Subcontractor learns of any Significant Financial Interest or Financial Conflict of Interest, Subcontractor shall immediately notify NYBC of such and shall provide NYBC with any information it may request concerning such Significant Financial Interest or Financial Conflict of Interest. Subcontractor shall further undertake all measures required under the above-referenced regulations to properly report and manage the identified Significant Financial Interest or Financial Conflict of Interest.

#### 24. Other Certifications

Acceptance of this Agreement constitutes certification that Subcontractor is not presently debarred, suspended, proposed for disbarment, declared ineligible or voluntarily excluded from covered transactions by any federal department or agency.

Acceptance of this Agreement constitutes certification that Subcontractor is not delinquent on any federal debt.

Acceptance of this Agreement constitutes certification that to the best of signatory's knowledge and belief:

(1) No federal appropriated funds have been paid or will be paid, by or on behalf of Subcontractor, to any person for influencing or attempting to influence an officer or employee of an agency, a Member of Congress, an officer or employee of Congress, or an employee of a Member of Congress in connection with the awarding of any federal contract, the making of any federal grant, the making of any federal loan, the entering into of any cooperative agreement, and the extension, continuation, renewal, amendment, or modification of any federal contract, grant, loan, or cooperative agreement.

(2) If funds other than federal appropriated funds have been paid or will be paid to any person for influencing or attempting to influence an officer or employee of any agency, a Member of Congress in connection with this federal contract, grant loan, or cooperative agreement, Subcontractor shall complete and submit Standard Form - LLL, "Disclosure Form to Report Lobbying," in accordance with its instructions.

(3) Subcontractor shall require that the language of this certification be included in the award documents for all sub-awards at all tiers (including subcontracts, sub-grants, and contracts under grants, loans, and cooperative agreements) and that all sub-recipients shall certify and disclose accordingly.

Subcontractor agrees to notify NYBC immediately if there is any change of status in the certifications above or other certifications or assurances required under law or by this Agreement.

#### 25. Record Retention

As required by 45 CFR § 74.53, the Subcontractor agrees to retain for the "retention period" all records related in any way to the work performed under this Agreement. The retention period is three (3) years after the later of (i) receipt of final payment under this Agreement or (ii) all pending matters are closed. Provided, however, if an audit, administrative action, investigation, litigation or other action is commenced during the retention period, the records must be retained by the Subcontractor until all issues arising out of the action are fully and finally resolved or until the end of the normal retention period,

whichever is later. This provision shall be included in any agreement between Subcontractor and a lowertier subcontractor or subgrantee to perform work under this Agreement.

#### 26. Choice of Law; Jurisdiction

Intentionally omitted.

#### 27. Force Majeure

With the exception of payment to Subcontractor for work performed under this Agreement, the parties shall be excused from any performance required under this Agreement if performance is impossible or unfeasible due to any event beyond their reasonable control, including without limitation war, riot or insurrection; government action or inaction; lockouts or other serious labor disputes; or floods, fires, explosions, or other natural disasters. When such events abate, and in any event within one year, the parties' respective obligations will resume.

#### 28. Severability

Each clause of this Agreement is a distinct and severable clause and if any clause is deemed illegal, void or unenforceable, the validity, legality or enforceability of any other clause or portion of this Agreement will not be affected.

#### 29. Counterparts

This Agreement may be executed in one or more counterparts, all of which taken together shall constitute one original.

#### 30. Titles

All titles and article headings contained in this Agreement are inserted only as a matter of convenience and reference. They do not define, limit, extend or describe the scope of this Agreement or the intent of any of its provisions.

#### 31. Entire Agreement

This Agreement, together with any and all attachments incorporated by reference, constitutes the full and complete understanding of the parties regarding the subject matter hereof. No modification or alteration of or addition to this Agreement shall be effective to bind the parties hereto unless it shall be in writing and signed by authorized representatives of the parties.

IN WITNESS WHEREOF, the authorized officers of the respective parties do hereby set their hand.

NEW YORK BLOOD CENTER, INC. New York, New York

Signed

UNIVERSITY OF MINNESOTA Minneapolis, MN

Barry A. Greene, M.P.A Name

Executive Director, Office of Sponsored Programs Title / /

Date Date

Brett Carlson

Name

Sr. Grant & Contract Administrator

Title

11-2-18

Date

1

1

.

SCOPE OF WORK- University of Minesota Structure-based design of coronavirus subunit vaccines

Dr. Fang Li's group will be responsible for designing	accines against
MERS-CoV and SARS-CoV. The innovative strategi	es that we will use include: (i) identify,
characterize, and overcome	(ii) develop and apply
a novel concept of	for evaluation of the contribution of
	(iii) to use the above concepts to design

highly effective RBD vaccines against highly pathogenic coronaviruses.



# WORKSPACE FORM

1-800-518-4726 SUPPORT@GRANTS GOV

This Workspace form is one of the forms you need to complete prior to submitting your Application Package. This form can be completed in its entirety offline using Adobe Reader. You can save your form by clicking the "Save" button and see any errors by clicking the "Check For Errors" button. In-progress and completed forms can be uploaded at any time to Grants.gov using the Workspace feature.

When you open a form, required fields are highlighted in yellow with a red border. Optional fields and completed fields are displayed in white. If you enter invalid or incomplete information in a field, you will receive an error message. Additional instructions and FAQs about the Application Package can be found in the Grants.gov Applicants tab.

OPPORTUNITY & PACK	
Opportunity Number:	PA-16-160
Opportunity Title:	NIH Research Project Grant (Parent R01)
Opportunity Package ID:	PKG00222267
CFDA Number:	
CFDA Description:	
Competition ID:	FORMS-D
Competition Title:	Use for due dates on or after May 25, 2016
Opening Date:	04/17/2016
Closing Date:	05/07/2019
Agency:	National Institutes of Health
Contact Information:	eRA Service Desk Monday to Friday 7 am to 8 pm ET http:// grants.nih.gov/support/
APPLICANT & WORKSP	ACE DETAILS:
Workspace ID:	WS00065439
Application Filing Name:	Du R01 10.5.17
DUNS:	0732718270000
Organization:	NEW YORK BLOOD CENTER, INC., THE
Form Name:	R & R Subaward Budget Attachment(s) Form 5 YR 30 ATT
Form Version:	1.3
Subform Name:	Subcontract Budget
Requirement:	Optional
In a local de la calendar la constant de la calendar de la calendar de la calendar de la calendar de la calenda	

FORM ACTIONS:

Form State:

Download Date/Time:

Aug 25, 2017 02:50:33 PM EDT

No Errors

				RESEARCH 8	RELATED	BUDGE	- Budg	et Perio	d 1		OMB Number: 4040-0001 Expiration Date: 6/30/2016
ORGANIZATIO	NAL DUNS:	5559179960	Enter	name of Organiza	tion: Rege	nts of th	e Unive	rsity of	Ninnesota		
Budget Type:	Project	X Subawa	rd/Consortium		Budge	t Period:	l St	art Date:	07/01/2018	End Date: 06/30/201	9
A. Senior/Key	Person										
		Middle	Last	Suffix	Base Salary	(\$) C	Montha I. Acad		Requested Salary (\$)	Fringe Benefits (\$)	Funds Requested (\$)
Prefix	First	MIGGIe	Li				.20		13,000	4,355.0	0 17,355.00
Additional Senio B. Other Pers				Add Attachr	ment Delete	Attachmer	t View /	Altachment	Key Pere	requested for all Senior cons in the attached file ( otal Senior/Key Person ( Fringe	17, 355.00 Funds
Number of Personnel	Project	Role			Cal.	Acad.	Sum.	Sa	lary (\$)	Benefits (\$)	Requested (\$)
1	Post Doctoral	Associates			12.00				47,476.00	10,160.00	57,636.00
	Graduate Stu									·	
	Undergradual										
	Secretarial/Cl	erical									
		Other Person								Total Other Personnel	57,636.00

1 Total Number Other Personnel

Total Salary, Wages and Fringe Benefits (A+B)

74,991.00

List items and dollar amount for each item exceed Equipment item	ing \$5,000	Funds Requested (\$)
Additional Equipment:	Add Attachment Delete Attach	ment View Attachment
Total funds n	equested for all equipment listed in the attached file [ Total Equipment [	
D. Travel		Funds Requested (\$)
. Domestic Travel Costs ( Incl. Canada, Mexico an	d U.S. Possessions)	2,000.0
. Foreign Travel Costs	ļ	
	Total Travel Cost	2,000.0
E. Participant/Trainee Support Costs		Funds Requested (\$)
I. Tuition/Fees/Health Insurance		
2. Stipends	ļ	
. Travel		
I. Subsistence		
5. Other		
Number of Participants/Trainees	Total Participant/Trainee Support Costs	

F. Other Direct Costs		Funds Requested (\$)
1. Materials and Supplies		38,009.00
2. Publication Costs		2,000.00
. Consultant Services		
ADP/Computer Services		
. Subawards/Consortium/Contractual Costs		
Equipment or Facility Rental/User Fees		3,000.00
Alterations and Renovations		
	Total Other Direct Costs	43,009.00
		Funds Requested (\$)
Direct Costs	Total Direct Costs (A thru F)	120,000.00
Indirect Costs	ost Rate (%) Indirect Cost Base (\$)	Funds Requested (\$)
MTLC 54.0		64,600.00
	Total Indirect Costs	64,600.00
genzy Name, POC Name, and DHHS, Div of Cost Allocation - Cor	stral States, Contact: Arif Karin	A, P: (214)767-3600
OC Phone Number)		Funds Requested (\$)
Total Direct and Indirect Costs	lirect Institutional Costs (G + H)	184,600.0
Total Direct and ind		
. Fee		Funds Requested (\$)
. Budget Justification		
	Add Attachment Delete Attachm	ent View Attachment
only attach one file.) Rol-budget-justification-Li-2017.pdf		[

					RESEARCH	8 REL	ATED	BUDGE	r - Budş	get Pe	riod 2			OMB Number: 4040-0001 Expiration Date: 6/30/2016
ORGANIZATIC Budget Type:		5559179960 X Subawa			ame of Organi	zation:	Londone	ts of th Period:			of Minnesota te: 07/01/2019	End Dat	06/30/2020	
A. Senior/Key	Person								Monti		Requested		Fringe	Funds
		Middle	Last	s	uffix	Bas	e Salary (	s) C		. Sum.			Benefits (\$)	Requested (\$)
Prefix	First	Middle	Li	T			132,6		. 20		13,2	60.00	4,442.00	17,702.00
Additional Senio B. Other Pers					Add Atta	chment	Deiete	Atlachme	View	Attachm	nent Total Fund Key Pe	rsons in the	for all Senior	17,702.00
Number of	Balad	Dela					Cal.	Months Acad.	Sum.		Requested Salary (\$)		ringe efits (\$)	Funds Requested (\$)
Personnel	Project Post Doctoral						12.00				48,426.00		10,363.00	58,789.00
1	Graduate Stu													
	Undergradual													
	Secretarial/Cl													
												] [	L_	
												Total Oth	ar Personnel	58,789.00
1	Total Number	Other Personn	el						Total	Salary	, Wages and F			76,491.00

List items and dollar amount for each item Equipment item	exceeding \$5,000	Funds Requested (\$)
Additional Equipment:	Add Attachment Delete Attachm	nent View Attachment
Tota	I funds requested for all equipment listed in the attached file	
	Total Equipment	
D. Travel		Funds Requested (\$)
1. Domestic Travel Costs ( Incl. Canada, M	exico and U.S. Possessions)	2,000.00
2. Foreign Travel Costs	[	
	Total Travel Cost	2,000.0
E. Participant/Trainee Support Costs		Funds Requested (\$)
1. Tuition/Fees/Health Insurance		
2. Stipends		
3. Travel		
4. Subsistence		
5. Other		
Number of Participants/Trainees	Total Participant/Trainee Support Costs	

	Funds Requested (\$)
	36,509.00
	2,000.00
	3,000.0
Total Other Direct Costs	41,509.0
	Funda Desugated (6)
Total Direct Costs (A thru E)	Funds Requested (\$) 120,000.00
Total Direct Costs (A tind F) (	120/00010
Indirect Cost Rate (%) Indirect Cost Base (\$)	Funds Requested (\$)
54.00 120,000.00	64,800.0
Total Indirect Costs	64,800.0
Allocation - Central States, Contact: Arif Karim,	, P: (214) 767-3600
	Funds Requested (\$)
al Direct and Indirect Institutional Costs (G + H)	184,800.0
	Funds Requested (\$)
	L
	Total Direct Costs (A thru F) Indirect Cost Rate (%) Indirect Cost Base (\$) 54.00 120,000.00

				RESEARCH	H & REI	LATED	BUDGE	T - Bud	get Perio	d 3			DMB Number: 4040-0001 xpiration Date: 6/30/2016
ORGANIZATIO	DNAL DUNS:	5559179960	000	er name of Organ	ization:	Curterin				Minnesota	5-d Data [	06/30/2021	
Budget Type:	Project	X Subawa	rd/Consortium			Budget	Period:	3 5	tart Date:	07/01/2020	End Date: [	0673072021	
A. Senior/Key	Person												
				Suffix	Bee	e Salary (	e. C	Mont al. Aca		Requested Salary (\$)		ringe efits (\$)	Funds Requested (\$)
Prefix	First	Middle	Last		Das	135,2	-	.20		13,52	5.00	4,531.00	18,056.00
Project Role				Add Atta	achment	Delete	Attachmer	nt Viev	Attachment		requested for a sons in the atta	Il Senior Iched file	
B. Other Pers										٦	fotal Senior/Ke	y Person	18,056.00
Number of	Declar	Pole				Cal.	Months Acad.	Sum.		quested lary (\$)	Fringe Benefits		Funds Requested (\$)
Personnel	Project Post Doctoral	Associates				12.00		[		49,394.00	10	,570.00	59,964.00
	Graduate Stu										[		
	Undergradua Secretarial/C												
	Total Number	Other Personn	nel								Total Other P		59,964.00

Total Salary, Wages and Fringe Benefits (A+B)

78,020.00

List items and dollar amount for each item ex Equipment item	ceeding \$5,000	Funds Requested (\$)
Additional Equipment:	Add Attachment Delete Attachr	ment View Attachment
Total fu	nds requested for all equipment listed in the attached file	
	Total Equipment	
D. Travel		Funds Requested (\$)
1. Domestic Travel Costs (Incl. Canada, Maxi	co and U.S. Possessions)	2,000.0
2. Foreign Travel Costs		
	Total Travel Cost	2,000.0
E. Participant/Trainee Support Costs		Funds Requested (\$)
1. Tuition/Fees/Health Insurance		
2. Stipends		
3. Travel		
4. Subsistence		
5. Other		
Number of Participants/Trainees	Total Participant/Trainee Support Costs	

Other Direct Costs		
Materials and Supplies		34,980.00
Materials and Supplies		2,000.00
Publication Costs		
. Consultant Services		
ADP/Computer Services		
. Subawards/Consortium/Contractual Costs		3,000.00
<ol> <li>Equipment or Facility Rental/User Fees</li> </ol>		
Alterations and Renovations		
), [	Total Other Direct Costs	39,980.00
		Funds Requested (\$)
. Direct Costs	Total Direct Costs (A thru F)	120,000.00
Indirect Costs	Indirect Cost Rate (%) Indirect Cost Base (\$)	Funds Requested (\$)
Contraction of the second se	54.00 120,000.00	64,800.0
MTDC	54.00 120,000.00	64,800.0
MTDC	54.00 120,000.00 Total Indirect Costs	64,800.0
conizant Federal Agency	Total Indirect Costs	64,800.00
Cognizant Federal Agency Agency Name, POC Name, and DHHS, Div of Cost		64,800.00
Cognizant Federal Agency Agency Name, POC Name, and OC Phone Number)	Total Indirect Costs	64,800.00 , P: (214)767-3600 Funds Requested (\$)
Cognizant Federal Agency Agency Name, POC Name, and DNHS, Div of Cost OC Phone Number)	Total Indirect Costs	64,800.00 , P: (214)767-3600 Funds Requested (\$) 184,800.0
Cognizant Federal Agency Agency Name, POC Name, and OC Phone Number) . Total Direct and Indirect Costs Tota	Total Indirect Costs	64,800.00 , P: (214)767-3600 Funds Requested (\$)
Cognizant Federal Agency Agency Name, POC Name, and DHHS, Div of Cost OC Phone Number) Total Direct and Indirect Costs Total	Total Indirect Costs	64,800.00 , P: (214)767-3600 Funds Requested (\$) 184,800.0
Agency Name, POC Name, and DHHS, Div of Cost OC Phone Number)	Total Indirect Costs	64,800.00 , P: (214)767-3600 Funds Requested (\$) 184,800.0

				RESEARCI	H & REL	ATED	BUDGE	r - Bud	get Perio	d 4		OMB Number: 4040-0001 Expiration Date: 6/30/2016
ORGANIZATIO		5559179960	eeo Ente	er name of Organ	nization:		ts of th Period:			Minnesota 07/01/2021	End Date: 06/30/202	2]
Budget Type:	Project	Subawa	rd/Consortium			Duuger	, eneu		tart Duto.			-
A. Senior/Key	Person											Funds
	-		Last	Suffix	Ras	e Salary (	s) C	Mont al. Aca		Requested Salary (\$)	Fringe Benefits (\$)	Requested (\$)
Prefix	First	Middle	Li		Das	137,9	-/	.20		13,79	5.00 4,622.0	0 18,418.00
Project Role												
B. Other Pers	sonnel						Months		Re	T quested	otal Senior/Key Person	18,418.00 Funds
Number of Personnel	Project	t Role				Cal.	Acad.	Sum.		lary (\$)	Benefits (\$)	Requested (\$)
1	Post Doctoral	Associates				12.00				50,382.00	10,791.00	61,163.00
	Graduate Stu	dents										
	Undergradua	te Students										
	Secretarial/C	lerical										
									L		J [	
											Total Other Personnel	61,163.00
1	Total Number	Other Personn	el					-		town and Cal	non Bonofite (A+B)	30 581 00

# Total Salary, Wages and Fringe Benefits (A+B)

79,581.00

List items and dollar amount for each iter Equipment item	m exceeding \$5,000	Funds Requested (\$)
Additional Equipment:	Add Attachment Delete Attachr	ment View Attachment
To	tal funds requested for all equipment listed in the attached file	
	Total Equipment	
D. Travel		Funds Requested (\$)
I. Domestic Travel Costs (Incl. Canada, I	Mexico and U.S. Possessions)	2,000.0
2. Foreign Travel Costs		
	Total Travel Cost	2,000.0
E. Participant/Trainee Support Costs		Funds Requested (\$)
1. Tuition/Fees/Health Insurance		
2. Stipends	Ļ	
3. Travel	l	
4. Subsistence		
5. Other		
Number of Participants/Trainees	Total Participant/Trainee Support Costs	

Other Direct Costs	Funds Requested (\$)
. Other Direct Costs	33,419.00
Publication Costs	2,000.0
Consultant Services	
. ADP/Computer Services	
5. Subawards/Consortium/Contractual Costs	
3. Equipment or Facility Rental/User Fees	3,000.0
7. Alterations and Renovations	
D. L	sta 38,419.0
	E under Descurated (\$)
. Direct Costs Total Direct Costs (A thru	Funds Requested (\$)
B. Direct Costs Total Direct Costs (A thru I. Indirect Costs Indirect Cost Type Indirect Cost Rate (%) Indirect Cost Base	(\$) Funds Requested (\$)
3. Direct Costs Total Direct Costs (A thru I. Indirect Costs	(\$) Funds Requested (\$)
a. Direct Costs Total Direct Costs (A thru I. Indirect Costs Indirect Cost Type Indirect Cost Type Indirect Cost Rate (%) Indirect Cost Base 120,000. 120,0	F)         120,000.0           (5)         Funds Requested (\$)           00         64,800.0
B. Direct Costs I. Indirect Costs Indirect Cost Type Indirect Cost Type Indirect Cost Type Indirect Cost Rate (%) Indirect Cost Base 120,000. Total Indirect Cost Total Indirect Cost	Funds Requested (\$)           00         64,800.0           sts         64,800.0
S. Direct Costs Total Direct Costs (A thru I. Indirect Costs Indirect Cost Type Indirect Cost Type Indirect Cost Type Indirect Cost Rate (%) Indirect Cost Base Indirect Cost Type Indirect Cost Cost I (%) Indirect Cost Base Indirect Cost I (%)	Funds Requested (\$)           00         64,800.0           sts         64,800.0
B. Direct Costs I. Indirect Costs Indirect Cost Type Indirect Cost Type Indirect Cost Type Indirect Cost Rate (%) Indirect Cost Base 120,000. Total Indirect Cost Total Indirect Cost	Funds Requested (\$)           00         64,800.0           sts         64,800.0           karım, P; (214) 767-3600
Direct Costs      Total Direct Costs (A thru      Indirect Costs      Indirect Cost Type Indirect Cost Rate (%) Indirect Cost Base     StrDC      StrDC      Cognizant Federal Agency     Agency Name, POC Name, and     OHHS, Div of Cost Allocation - Central States, Contact: Arif i     Soc Phone Number)      Total Indirect Costs	Funds Requested (\$)           00         64,000.0           sts         64,800.0           Karim, P: (214) 767-3600         Funds Requested (\$)
Direct Costs     Total Direct Costs (A thru      Indirect Costs     Indirect Cost Type     Indirect Cost Rate (%) Indirect Cost Base     MTDC     S4.00     Total Indirect Co      Cognizant Federal Agency     Agency Name, POC Name, and     DHHS, Div of Cost Allocation - Central States, Contact: Arif i     SOC Phone Number)	Funds Requested (\$)           00         64,000.0           sts         64,800.0           Karim, P: (214) 767-3600         Funds Requested (\$)
Direct Costs      Total Direct Costs (A thru      Indirect Costs      Indirect Cost Type Indirect Cost Rate (%) Indirect Cost Base     StrDC      StrDC      Cognizant Federal Agency     Agency Name, POC Name, and     OHHS, Div of Cost Allocation - Central States, Contact: Arif i     Soc Phone Number)      Total Indirect Costs	Funds Requested (\$)           00         64,000.0           sts         64,800.0           Karim, P: (214) 767-3600         Funds Requested (\$)

				RESEARCH & F	RELATED	BUDGE1	- Budg	et Period	5		OMB Number: 4040-0001 Expiration Date: 6/30/2016
ORGANIZATIO	NAL DUNS:	5559179960	000 Ent	er name of Organizatio	on: <sub>Reger</sub>	its of th	e Unive	rsi <mark>ty</mark> of 1	Minnesota	]	~1
Budget Type:	Project	X Subawa	rd/Consortium		Budget	Period: (	5 SI	art Date:	07/01/2022	End Date: 06/30/202	3
A. Senior/Key	Person										
Prefix	First	Middle	Last	Suffix I	Base Salary (	(\$) Ca	Month I. Acad	s , Sum.	Requested Salary (\$)	Fringe Benefits (\$)	Funds Requested (\$)
	Fang		Li		140,7	16.00 1.	20		14,07	2.00 4,714.0	0 18,786.00
Project Role: Additional Senior B. Other Pers Number of Personnel	r Key Persons:	Role		Add Attachme	nt Delete Cal.	Attachmen Months Acad.	l View Sum.		Key Per	requested for all Senior sons in the attached file fotal Senior/Key Person Fringe Benefits (\$)	18,786.00 Funds Requested (\$)
1	Post Doctoral Graduate Stu				12.00				51,390.00	10,997.00	62,387.00
	Undergradual	te Students									
	Secretarial/Cl	erical						[			
ĩ	Total Number	Other Personn	el							Total Other Personnel	62,387.00


Total Salary, Wages and Fringe Benefits (A+B)

81,173.00

List items and dollar amount for each item ex	ceeding \$5,000	Funds Requested (\$)
Equipment item		Tunos no prosenta
Additional Equipment:	Add Attachment Delete Attachm	view Attachment
	nds requested for all equipment listed in the attached file	
	Total Equipment	
D. Travel		Funds Requested (\$)
1. Domestic Travel Costs (Incl. Canada, Mexi	co and U.S. Possessions)	2,000.00
2. Foreign Travel Costs		
	Total Travel Cost	2,000.00
E. Participant/Trainee Support Costs		Funds Requested (\$)
1. Tuition/Fees/Health Insurance		
2. Stipends		
3. Travel		
4. Subsistence		
5. Other		
Number of Participants/Trainees	Total Participant/Trainee Support Costs	

. Other Direct Costs		Funds Requested (\$)
Materials and Supplies		31,827.00
Publication Costs		2,000.00
. Consultant Services		
ADP/Computer Services		
5. Subawards/Consortium/Contractual Costs		
. Equipment or Facility Rental/User Fees		3,000.0
. Alterations and Renovations		
		36,827.0
), [	Total Other Direct Costs	
	Total Other Direct Costs	
. Direct Costs	Total Other Direct Costs Total Direct Costs (A thru F)	Funds Requested (\$)
. Direct Costs	Total Direct Costs (A thru F)	Funds Requested (\$) 120,000.00 Funds Requested (\$)
. Direct Costs	Total Direct Costs (A thru F)	Funds Requested (\$) 120,000.00
. Direct Costs . Indirect Costs Indirect Cost Type	Total Direct Costs (A thru F)	Funds Requested (\$) 120,000.00 Funds Requested (\$)
ognizant Federal Agency	Total Direct Costs (A thru F)	Funds Requested (\$) 120,000.00 Funds Requested (\$) 64,800.00 64,800.00
Direct Costs     Indirect Costs     Indirect Cost Type     MTDC     MTDC     Ognizant Federal Agency     Mency Name, POC Name, and     DHNS, Div of Co     OC Phone Number)	Total Direct Costs (A thru F) Indirect Cost Rate (%) Indirect Cost Base (\$) 54.00 Total Indirect Costs	Funds Requested (\$) 120,000.04 Funds Requested (\$) 64,800.04 6
Direct Costs     Indirect Costs     Indirect Cost Type     MTDC  ognizant Federal Agency     gency Name, POC Name, and     DHNS, Div of Co     OF Phone Number)  Total Direct and Indirect Costs	Total Direct Costs (A thru F) Indirect Cost Rate (%) Indirect Cost Base (\$) 54.00 Total Indirect Costs	Funds Requested (\$) 120,000.00 Funds Requested (\$) 64,800.00 64,800.00
Direct Costs     Indirect Costs     Indirect Cost Type     MTDC  ognizant Federal Agency     gency Name, POC Name, and     DHNS, Div of Co     OF Phone Number)  Total Direct and Indirect Costs	Total Direct Costs (A thru F) Indirect Cost Rate (%) Indirect Cost Base (\$) 54.00 Total Indirect Costs	Funds Requested (\$) 120,000.00 Funds Requested (\$) 64,800.00 64,800.00 0

## RESEARCH & RELATED BUDGET - Cumulative Budget



#### **Budget justification**

#### **Personnel Justification**

Fang Li, PhD, Principal Investigator (1.2 calendar months), 10% effort, will be responsible for laboratory management and supervision of the projects, including experimental design, execution, data analysis, and write-up.

One Postdoctoral Scientist (To be named) (12.00 calendar months), 100% effort, will be responsible for the designs, preparations, and biochemical and structural studies of coronavirus RBD vaccines (wild type or mutants).

#### **Research Supplies Justification**

Research supplies will include reagents for molecular biology, insect and mammalian cell culture, protein expression and purification, protein-protein binding assays, pseudovirus entry assays, and protein crystallography. More specifically, these reagents will include cloning enzymes, restriction enzymes, plasmid purification kits, DNA retraction kits, DNA transfection reagents, insect cells, insect cell culture media, mammalian cells, mammalian cell culture media, protein purification columns, Biacore chips, crystallization kits and plates, and crystal freezing tools.

#### Travel

For the PI and the postdoctoral scientist, on average there will be two trips to National synchrotron laboratories for X-ray data collection, and one trip to a national conference per year.

### Publication

On average three publications will be expected per year.

#### Communications

Fax, long distance phone call, and shipping of experimental materials to collaborators.

### Equipment maintenance

Purchase of service contracts for equipments such as AKTA purification system, centrifuges, plate readers, and insect cell shaker/incubators.

#### Lab service fees

Use of services from several on-campus labs, such as the electron microscopy lab, robot crystallization lab, mass spectrometry lab, and protein sequencing lab.

#### Notice of Award

Federal Award Date: 05/21/2018



S.

RESEARCH Department of Health and Human Services National Institutes of Health

NATIONAL INSTITUTE OF ALLERGY AND INFECTIOUS DISEASES

Grant Number: 1R01Al139092-01 FAIN: R01Al139092

Principal Investigator(s): Lanying Du, PHD

Project Title: Structure-based design of coronavirus subunit vaccines

Mr. Greene, Barry A., MPA Executive Director 310 East 67 Street New York, NY 100656275

Award e-mailed to: researchadmin@nybloodcenter.org

#### **Period Of Performance:**

Budget Period: 05/21/2018 - 04/30/2019 Project Period: 05/21/2018 - 04/30/2023

Dear Business Official:

The National Institutes of Health hereby awards a grant in the amount of \$911,083 (see "Award Calculation" in Section I and "Terms and Conditions" in Section III) to NEW YORK BLOOD CENTER in support of the above referenced project. This award is pursuant to the authority of 42 USC 241 42 CFR 52 and is subject to the requirements of this statute and regulation and of other referenced, incorporated or attached terms and conditions.

Acceptance of this award including the "Terms and Conditions" is acknowledged by the grantee when funds are drawn down or otherwise obtained from the grant payment system.

Each publication, press release, or other document about research supported by an NIH award must include an acknowledgment of NIH award support and a disclaimer such as "Research reported in this publication was supported by the National Institute Of Allergy And Infectious Diseases of the National Institutes of Health under Award Number R01Al139092. The content is solely the responsibility of the authors and does not necessarily represent the official views of the National Institutes of Health." Prior to issuing a press release concerning the outcome of this research, please notify the NIH awarding IC in advance to allow for coordination.

Award recipients must promote objectivity in research by establishing standards that provide a reasonable expectation that the design, conduct and reporting of research funded under NIH awards will be free from bias resulting from an Investigator's Financial Conflict of Interest (FCOI), in accordance with the 2011 revised regulation at 42 CFR Part 50 Subpart F. The Institution shall submit all FCOI reports to the NIH through the eRA Commons FCOI Module. The regulation does not apply to Phase I Small Business Innovative Research (SBIR) and Small Business Technology Transfer (STTR) awards. Consult the NIH website <a href="http://grants.nih.gov/grants/policy/coi/">http://grants.nih.gov/grants/policy/coi/</a> for a link to the regulation and additional important information.

If you have any questions about this award, please contact the individual(s) referenced in Section IV.

Sincerely yours,



N(H NGA R | Version: 1 | 01/16/2018 12:52:00: Generated on | 5/21/2018 12:04/20 AM

Chernay L. Mason Grants Management Officer NATIONAL INSTITUTE OF ALLERGY AND INFECTIOUS DISEASES

Additional information follows

### Page-2

NIH NGA R . Version: 1 - 01/16/2018 12:52:00] Generated on: 5/21/2018 12:04:20 AM

SECTION I - AWARD DATA - 1R01AI139092-01

Award Calculation (U.S. Dollars)	
Salaries and Wages	\$82,628
Fringe Benefits	\$27,268
Personnel Costs (Subtotal)	\$109,896
Materials & Supplies	\$16,000
Travel	\$3,000
Other	\$30,000
Subawards/Consortium/Contractual Costs	\$569,748
Federal Direct Costs	\$728,644
Federal F&A Costs	\$182,439
Approved Budget	\$911,083
Total Amount of Federal Funds Obligated (Federal Share)	\$911,083
TOTAL FEDERAL AWARD AMOUNT	\$911,083

\$911,083

### AMOUNT OF THIS ACTION (FEDERAL SHARE)

SUMMARY TOTALS FOR ALL YEARS				
YR	THIS AWARD	CUMULATIVE TOTALS		
1	\$911,083	\$911,083		
2	\$845,133	\$845,133		
3	\$839,218	\$839,218		
4	\$831,474	\$831,474		
5	\$825,463	\$825,463		

Recommended future year total cost support, subject to the availability of funds and satisfactory progress of the project

#### **Fiscal Information:**

CFDA Name:	Allergy and Infectious Diseases Research
CFDA Number:	93.855
EIN:	1131949477A1
<b>Document Number:</b>	RAI139092A
<b>PMS</b> Account Type:	P (Subaccount)
Fiscal Year:	2018

IC	CAN	2018	2019	2020	2021	2022
AI	8472364	\$911,083	\$845,133	\$839,218	\$831,474	\$825,463

Recommended future year total cost support, subject to the availability of funds and satisfactory progress of the project

NIH Administrative Data:

PCC: M51C B / OC: 414A / Released: MASONC 05/15/2018 Award Processed: 05/21/2018 12:04:20 AM

# SECTION II - PAYMENT/HOTLINE INFORMATION - 1R01AI139092-01

For payment and HHS Office of Inspector General Hotline information, see the NIH Home Page at <a href="http://grants.nih.gov/grants/policy/awardconditions.htm">http://grants.nih.gov/grants/policy/awardconditions.htm</a>

## SECTION III - TERMS AND CONDITIONS - 1R01AI139092-01

This award is based on the application submitted to, and as approved by, NIH on the above-titled project and is subject to the terms and conditions incorporated either directly or by reference in the following:

- a. The grant program legislation and program regulation cited in this Notice of Award.
- b. Conditions on activities and expenditure of funds in other statutory requirements, such as those included in appropriations acts.

Page-3

NIH NGA R Version: 1+01/16/2018 12:52:00/ Generated on 5/21/2018 12:04:20 AM

- c. 45 CFR Part 75.
- d. National Policy Requirements and all other requirements described in the NIH Grants Policy Statement, including addenda in effect as of the beginning date of the budget period.
- e. Federal Award Performance Goals: As required by the periodic report in the RPPR or in the final progress report when applicable.
- f. This award notice, INCLUDING THE TERMS AND CONDITIONS CITED BELOW.

(See NIH Home Page at http://grants.nih.gov/grants/policy/awardconditions.htm for certain references cited above.)

**Research and Development (R&D):** All awards issued by the National Institutes of Health (NIH) meet the definition of "Research and Development" at 45 CFR Part§ 75.2. As such, auditees should identify NIH awards as part of the R&D cluster on the Schedule of Expenditures of Federal Awards (SEFA). The auditor should test NIH awards for compliance as instructed in Part V, Clusters of Programs. NIH recognizes that some awards may have another classification for purposes of indirect costs. The auditor is not required to report the disconnect (i.e., the award is classified as R&D for Federal Audit Requirement purposes but non-research for indirect cost rate purposes), unless the auditee is charging indirect costs at a rate other than the rate(s) specified in the award document(s).

An unobligated balance may be carried over into the next budget period without Grants Management Officer prior approval.

This grant is subject to Streamlined Noncompeting Award Procedures (SNAP).

This award is subject to the requirements of 2 CFR Part 25 for institutions to receive a Dun & Bradstreet Universal Numbering System (DUNS) number and maintain an active registration in the System for Award Management (SAM). Should a consortium/subaward be issued under this award, a DUNS requirement must be included. See

http://grants.nih.gov/grants/policy/awardconditions.htm for the full NIH award term implementing this requirement and other additional information.

This award has been assigned the Federal Award Identification Number (FAIN) R01AI139092. Recipients must document the assigned FAIN on each consortium/subaward issued under this award.

Based on the project period start date of this project, this award is likely subject to the Transparency Act subaward and executive compensation reporting requirement of 2 CFR Part 170. There are conditions that may exclude this award; see

http://grants.nih.gov/grants/policy/awardconditions.htm for additional award applicability information.

In accordance with P.L. 110-161, compliance with the NIH Public Access Policy is now mandatory. For more information, see NOT-OD-08-033 and the Public Access website: http://publicaccess.nih.gov/.

In accordance with the regulatory requirements provided at 45 CFR 75.113 and Appendix XII to 45 CFR Part 75, recipients that have currently active Federal grants, cooperative agreements, and procurement contracts with cumulative total value greater than \$10,000,000 must report and maintain information in the System for Award Management (SAM) about civil, criminal, and administrative proceedings in connection with the award or performance of a Federal award that reached final disposition within the most recent five-year period. The recipient must also make semiannual disclosures regarding such proceedings. Proceedings information will be made publicly available in the designated integrity and performance system (currently the Federal Awardee Performance and Integrity Information System (FAPIIS)). Full reporting requirements and procedures are found in Appendix XII to 45 CFR Part 75. This term does not apply to NIH fellowships.

#### Page-4

### SECTION IV - AI Special Terms and Conditions - 1R01Al139092-01

Clinical Trial Indicator: No

This award does not support any NIH-defined Clinical Trials. See the NIH Grants Policy Statement Section 1.2 for NIH definition of Clinical Trial.

This Notice of Award (NoA) includes funds for activity with **University of Minnesota** in the amount of **\$184,600** (**\$120,000** direct costs + **\$64,600** F&A costs).

This Notice of Award (NoA) includes funds for activity with Scripps Research Institute in the amount of \$232,200 (\$120,000 direct costs + \$112,200 F&A costs).

This Notice of Award (NoA) includes funds for activity with **University of Iowa** in the amount of **\$152,948** (**\$100,294** direct costs + **\$52,654** F&A costs).

\*\*\*\*\*

In accordance with the NIAID Financial Management Plan, NIAID does not provide funds for inflationary increases. Committed future year (s) funding was adjusted accordingly. See: <u>https://www.niaid.nih.gov/grants-contracts/financial-management-plan</u>.

The Research Performance Progress Report (RPPR), Section G.9 (Foreign component), includes reporting requirements for all research performed outside of the United States. Research conducted at the following site(s) must be reported in your RPPR:

#### Beijing Institute of Microbiology and Epidemiology, China

\*\*\*\*\*

This award may include collaborations with and/or between foreign organizations. Please be advised that short term travel visa expenses are an allowable expense on this grant, if justified as critical and necessary for the conduct of the project.

\*\*\*\*\*

The budget period anniversary start date for future year(s) will be May 1.

\*\*\*\*\*

Select Agents:

Awardee of a project that at any time involves a restricted experiment with a select agent, is responsible for notifying and receiving prior approval from the NIAID. Please be advised that changes in the use of a Select Agent will be considered a change in scope and require NIH awarding office prior approval. The approval is necessary for new select agent experiments as well as changes in on-going experiments that would require change in the biosafety plan and/or biosafety containment level. An approval to conduct a restricted experiment granted to an individual cannot be assumed an approval to other individuals who conduct the same restricted experiment as defined in the Select Agents Regulation 42 CFR Part 73, Section 13.b (http://www.selectagents.gov/Regulations.html).

#### Highly Pathogenic Agent:

NIAID defines a Highly Pathogenic Agent as an infectious Agent or Toxin that may warrant a biocontainment safety level of BSL3 or higher according to the current edition of the CDC/NIH Biosafety in Microbiological and Biomedical Laboratories (BMBL)

(<u>http://www.cdc.gov/OD/ohs/biosfty/bmbl5/bmbl5/bmbl5toc.htm</u>). Research funded under this grant must adhere to the BMBL, including using the BMBL-recommended biocontainment level at a minimum. If your Institutional Biosafety Committee (or equivalent body) or designated institutional biosafety official recommend a higher biocontainment level, the highest recommended containment level must be used.

When submitting future Progress Reports indicate at the beginning of the report:

If no research with a Highly Pathogenic Agent or Select Agent has been performed or is planned to be performed under this grant.

#### Page-5

NIH NGA R | Version: 1 - 01/16/2018 12 52:00/ Generated on: 5/21/2018 12:04 20 AM

If your IBC or equivalent body or official has determined, for example, by conducting a risk assessment, that the work being planned or performed under this grant may be conducted at a biocontainment safety level that is lower than BSL3.

If the work involves Select Agents and/or Highly Pathogenic Agents, also address the following points:

Any changes in the use of the Agent(s) or Toxin(s) including its restricted experiments that have resulted in a change in the required biocontainment level, and any resultant change in location, if applicable, as determined by your IBC or equivalent body or official.

If work with a new or additional Agent(s)/Toxin(s) is proposed in the upcoming project period, provide:

o A list of the new and/or additional Agent(s) that will be studied;

o A description of the work that will be done with the Agent(s), and whether or not the work is a restricted experiment;

o The title and location for each biocontainment resource/facility, including the name of the organization that operates the facility, and the biocontainment level at which the work will be conducted, with documentation of approval by your IBC or equivalent body or official. It is important to note if the work is being done in a new location.

#### STAFF CONTACTS

The Grants Management Specialist is responsible for the negotiation, award and administration of this project and for interpretation of Grants Administration policies and provisions. The Program Official is responsible for the scientific, programmatic and technical aspects of this project. These individuals work together in overall project administration. Prior approval requests (signed by an Authorized Organizational Representative) should be submitted in writing to the Grants Management Specialist. Requests may be made via e-mail.

Grants Management Specialist: Adam Graham Email: adam.graham@nih.gov Phone: 301-761-6260 Fax: 301-493-0597

Program Official: Erik J. Stemmy Email: erik.stemmy@nih.gov Phone: 240-627-3380

#### SPREADSHEET SUMMARY GRANT NUMBER: 1R01AI139092-01

#### INSTITUTION: NEW YORK BLOOD CENTER

Budget	Year 1	Year 2	Year 3	Year 4	Year 5
Salaries and Wages	\$82,628	\$82,628	\$82,628	\$82,628	\$82,628
Fringe Benefits	\$27,268	\$27,268	\$27,268	\$27,268	\$27,268
Personnel Costs (Subtotal)	\$109,896	\$109,896	\$109,896	\$109,896	\$109,896
Materials & Supplies	\$16,000	\$15,000	\$14,000	\$14,000	\$14,000
Travel	\$3,000	\$3,000	\$3,000	\$3,000	\$3,000
Other	\$30,000	\$28,000	\$27,000	\$24,000	\$22,000
Subawards/Consortium/Contractual Costs	\$569,748	\$567,638	\$565,283	\$562,879	\$560,428
TOTAL FEDERAL DC	\$728,644	\$723,534	\$719,179	\$713,775	\$709,324
TOTAL FEDERAL F&A	\$182,439	\$121,599	\$120,039	\$117,699	\$116,139
TOTAL COST	\$911,083	\$845,133	\$839,218	\$831,474	\$825,463

Facilities and Administrative	Year 1	Year 2	Year 3	Year 4	Year 5
Costs			C. C. Martin	1949 - 1949 - 1949 - 1949 - 1949 - 1949 - 1949 - 1949 - 1949 - 1949 - 1949 - 1949 - 1949 - 1949 - 1949 - 1949 -	A Constant State

#### Page-6

NIH NGA R | Version: 1 - 01/16/2018 12:52:00| Generated on 5/21/2018 12:04:20 AM

F&A Cost Rate 1	78%	78%	78%	78%	78%
F&A Cost Base 1	\$233,896	\$155,896	\$153,896	\$150,896	\$148,896
F&A Costs 1	\$182,439	\$121,599	\$120,039	\$117,699	\$116,139

Page-7
NIH NGA R Version: 1 - 01/16/2018 12:52:00] Generated on: 5/21/2018 12:04:20 AM

# **Re: Co-MERS nanoparticle**

From:	Fang Li <lifang@umn.edu></lifang@umn.edu>
То:	Jiang Zhu <jiang@scripps.edu></jiang@scripps.edu>
Cc:	Shibo Jiang (姜世勃) <shibojiang@fudan.edu.cn>, Perlman, Stanley <stanley- perlman@uiowa.edu&gt;</stanley- </shibojiang@fudan.edu.cn>
Sent:	January 3, 2017 1:56:49 PM CST
Received:	January 3, 2017 1:56:49 PM CST
Hi Jiang,	

Thanks for the update. It sounds great. I hope that our grant will get funded in the first try. However, in case we need to resubmit it, your preliminary results would be very helpful.

Happy new year! Fang

On Tue, Jan 3, 2017 at 9:58 AM, Jiang Zhu <jiang@scripps.edu> wrote:

Hi Fang and all,

Happy New Year!

We have started to work on several Co-MERS nanoparticle constructs and will update you as we go.

Best regards

Jiang

\*\*\*\*\*\*\*

# Re: Progress report for Year 2 and Budget for Year 3

From:	Sims, Amy C <sims0018@email.unc.edu></sims0018@email.unc.edu>
To:	Lynn Weber <weber117@umn.edu>, Fang Li <lifang@umn.edu>, Baric, Ralph S <rbaric@email.unc.edu>, Caldwell, Chandra <ccaldwel@email.unc.edu></ccaldwel@email.unc.edu></rbaric@email.unc.edu></lifang@umn.edu></weber117@umn.edu>
Sent:	January 5, 2017 4:01:17 PM CST
Received:	January 5, 2017 4:01:29 PM CST
Attachments:	2590-fp7.docx, ATT00001.htm

Hi Fang,

I am resending this in case it got missed over the holidays. Please let me know if you have any questions or need any additional information. We need all of the documents no later than February 1, 2017.

Happy new year. Thank you, Amy

# 1. 2590-fp7.docx

Туре:	application/vnd.openxmlformats-officedocument.wordprocessingml.document
Size:	41 KB (42,169 bytes)

## 2. ATT00001.htm

Туре:	text/html
Size:	4 KB (4,098 bytes)

Program Director/Principal Investigator (Last, First, Middle):

### ALL PERSONNEL REPORT

GRANT NUMBER

Place this form at the end of the signed original copy of the application. Do not duplicate.

Always list the PD/PI(s). In addition, list all other personnel who participated in the project during the current budget period for at least one person month or more, regardless of the source of compensation (a person month equals approximately 160 hours or 8.3% of annualized effort). Use the following abbreviated categories for describing Role on Project:

- PD/PI\*
- Co-Investigator
- Faculty
- Postdoctoral (scholar, fellow, or other postdoctoral position)\*
- Technician
- Staff Scientist (doctoral level)

- Statistician
- Graduate Student (research assistant)
- Non-student Research Assistant
- Undergraduate Student
- High School Student
- Consultant
- Other (please specify)

If personnel are supported by a Reentry or Diversity Supplement please indicate such after the Role on Project, using the following abbreviations: RS - Reentry Supplement; DS - Diversity Supplement.

\*Commons ID required for any personnel holding this Role on Project and for all individuals supported by a Reenty or Diversity Supplement. The Commons ID will be required in the future for all individuals with a graduate student, or undergraduate role. The Commons ID is strongly encouraged, but not required, for all other Project Personnel.

Use Cal (calendar), Acad, or Summer to enter months devoted to project.

			SSN (last 4 digits)		DoB			
Commons ID*	Name	Degree(s)	digits)	Role on Project	DoB (MM /YY)	Cal	Acad	Summer

On Dec 20, 2016, at 5:24 PM, Sims, Amy C <<u>sims0018@email.unc.edu</u>> wrote:

Dear Lynn,

I hope you are doing well and looking forward to the break for the holidays.

I wanted to make sure you had this request before the holidays.

Below is the list of items we will need from Minnesota by the first of February as well as the current template of the all personnel report which we will also need.

The total amount of the award remains the same in year 3.

Please let me know if you have any questions.

Thank you very much and Happy New Year!! Amy

From the University of Minnesota (Deadline February 1, 2017) -other support for Fang Li -complete the <u>attached personnel report</u> (\*\*please include eRA username for key personnel, GRAs and postdocs) -budget for \$372,400 (amount includes both direct and indirect costs) -budget justification

<2590-fp7.docx>

From:Tseng, Chien-Te K. <sktseng@UTMB.EDU>To:Fang Li <lifang@umn.edu>, Jiang, Shibo <SJiang@nybc.org>, Lanying<br/><LDu@nybc.org>Sent:February 7, 2017 2:35:48 PM CSTReceived:February 7, 2017 2:35:55 PM CSTGuys,

Bob sent me this comment based on the recent Science paper of ADE – Dengue virus. We have shown previously that neither human monocyte-derived macrophages nor dendritic cells are permissive to SARS-CoV, an observation was well accepted later by the community of SARS research. Despite of a report indicated that human primary macrophage and dendritc cells were permissive to productive MERS-CoV infection, conflicting data have also been reported. Although we did not check if human macrophages and dendritic cells were indeed permissive (or non-permissive) to MERS-CoV infection, we have verified that bone marrow-derived macrophages or dendritic cells of our hDPP4 transgenic mice were absolutely non-permissive despite their prominent surface hDPP4 expression. I hope Bob's comment can more or less unify our thought of vaccination-induced immunopathology and the classic ADE. Any comments? Thanks!

Best, Kent

FW:

From: Couch, Robert B. Sent: Friday, February 03, 2017 4:48 PM To: Tseng, Chien-Te K. Subject: RE:

You may know but this is a refinement of available info and current understanding of Dengue pathogenesis. The original proposal for which data was provided was that Dengue hemorrhagic fever was caused by cross -reacting non-neutralizing antibodies with Fc-mediated uptake induced by a prior infection with another Dengue serotype. It was later shown that DHF can occur during a primary infection. This paper refines the Fc mediated uptake data. That data and belief is the reason Sanofi could not move to humans with their Dengue vaccine until they a strain for all 4 serotypes. I have wondered if

I don't know if anyone looked for that possibility but it would unify DHF pathogenesis for 1st and repeat infections. Since the dominant Fc uptake cells are macrophages, SARS/MERS would have to replicate in Macros like Dengue and your data says no. But,

Bob

From: Tseng, Chien-Te K. Sent: Friday, February 03, 2017 2:29 PM To: Couch, Robert B. Subject:

FYI

# Re: R01Al098728

From:	Fang Li <lifang@umn.edu></lifang@umn.edu>
То:	Baric, Ralph S <rbaric@email.unc.edu></rbaric@email.unc.edu>
Sent:	March 9, 2017 6:58:06 PM CST
Received:	March 9, 2017 6:58:06 PM CST
Hi Ralph,	

No problem. I will call you around 10 am of your time tomorrow.

Best, fang

On Thu, Mar 9, 2017 at 4:35 PM, Baric, Ralph S <<u>rbaric@email.unc.edu</u>> wrote:

HI Fang, How about tomorrow morning after 9AM anytime (Fri), today turned out to be a mess. I will be at or just send me your number and a time and I can call. Ralph

From: Fang Li [mailto:lifang@umn.edu] Sent: Wednesday, March 08, 2017 5:58 PM To: Baric, Ralph S Subject: Re: R01AI098728


Hi Ralph,

I will be available tomorrow between 1 pm and 3 pm of your time, or after 4 pm of your time. Please let me know what time works best for you.

Best,

Fang

On Wed, Mar 8, 2017 at 3:39 PM, Baric, Ralph S <<u>rbaric@email.unc.edu</u>> wrote:



From: Fang Li [mailto:lifang@umn.edu] Sent: Tuesday, March 07, 2017 12:30 PM To: Baric, Ralph S Subject: Fwd: R01AI098728 Hi Ralph,

Hope you are doing well. Please see the message below from Erik. Have you done any of the proposed work on SARS?

Best,

Fang

------ Forwarded message ------From: **Stemmy, Erik (NIH/NIAID) [E]** <<u>erik.stemmy@nih.gov</u>> Date: Tue, Mar 7, 2017 at 8:52 AM Subject: R01AI098728 To: Fang Li <<u>lifang@umn.edu</u>>

Hello Fang,

Earlier this year the White House issued policy guidance related to the Gain of Function research funding pause (link below). While HHS has been working to implement the policy guidance the original GoF policy is still in place, and at NIAID we have been revisiting projects that had aims subject to the GoF research pause to ask for any relevant updates to the work. Your R01 referenced above was awarded almost a year ago, and I wanted to reach out and ask if you have any updates on the work. Specifically if you expect any of the mutations to the SARS-like CoVs to have increased pathogenicity and/or transmissibility. I'd appreciate it if you could let me know how the work is progressing.

Thanks!

Erik

 $\underline{https://obamawhitehouse.archives.gov/blog/2017/01/09/recommended-policy-guidance-potential-pandemic-pathogen-care-and-oversight}$ 

Erik J. Stemmy, Ph.D.

Program Officer

**Respiratory Diseases Branch** 

Division of Microbiology and Infectious Diseases NIAID/NIH/HHS

5601 Fishers Lane, Room 8E18

Bethesda, MD 20892-9825

Phone: (240)-627-3380

Email: erik.stemmy@nih.gov

Getting ready to publish? Share the good news with your program officer asap! NIAID may be able to help publicize your article. And, remember to list your NIAID grant or contract number in the publication.

### \*\*\*\*\*\*

NOTE: This material is intended for the individual or entity to which it is addressed. It may contain privileged, confidential information that is protected from disclosure under applicable laws. If you are not the addressee, or a person authorized to deliver the document to the addressee, please note that you are strictly prohibited from reviewing, copying, disclosing, disseminating or distributing this material or any other action based on the contents of this material. If you have received this communication in error, please permanently delete this from your system immediately. Thank you.

--

\*\*\*\*\*\*

--

\*\*\*\*\*

# Re: human and bat cathepsin L plasmids

From:
To:
Cc:
Sent:
Received:

Fang Li lifang@umn.edu> Ralph Baric <rbaric@email.unc.edu> March 12, 2017 10:43:36 PM CDT March 12, 2017 10:43:38 PM CDT

Hi Ralph

Could you please give me your shipping address? I plan to send you the plasmids next week, thanks.

Best,

On Fri, Mar 10, 2017 at 10:33 AM, Fang Li <<u>lifang@umn.edu</u>> wrote: Hi Ralph,

Nice talking to you on the phone. will send you the human and bat cathepsin L plasmids early next week. Could you tell her your shipping address?

Thanks, Fang

# RE: R01AI098728

<b>NE. NOTA1030720</b>	
From:	Baric, Ralph S <rbaric@email.unc.edu></rbaric@email.unc.edu>
To:	Fang Li <li>fang@umn.edu&gt;</li>
Sent:	March 20, 2017 3:51:30 PM CDT
Received:	
	March 20, 2017 3:51:44 PM CDT
Attachments:	Baric-SARS Uganda Request.pdf
	elow I have appended the sequence of the spike. Appreciate your thoughts and
advice in terms of how to enhance	. Hate writing these letters.
Ralph	

# 1. Baric-SARS Uganda Request.pdf

Type:application/pdfSize:134 KB (137,738 bytes)



DEPARTMENT OF EPIDEMIOLOGY McGAVRAN-GREENBERG HALL CAMPUS BOX 7435 CHAPEL HILL, NC 27599-7435

F 919.966.2089

THE UNIVERSITY of NORTH CAROLINA at CHAPEL HILL

March 20, 2017


Dear Fang and Erik,

We are considering the synthetic recovery of a chimeric bat SARS-like coronavirus.

Neither of these viruses have caused disease or are likely capable of wide and uncontrollable spread in human populations, nor is the virulence of these isolates in humans known, as neither have caused human infections. We believe that potential concerns and oversight of this chimera remain focused on sections 2.1 and 2.2 of the P3C0 document.

- 2.1. A potential pandemic pathogen (PPP) is one that satisfies both of the following:
  - 2.2.1. It is likely highly transmissible and likely capable of wide and uncontrollable spread in human populations, and
  - 2.2.2. It is likely highly virulent and likely to cause significant morbidity and/or mortality in humans.
- 2.2. An *enhanced PPP* is a PPP resulting from the enhancement of a pathogen's transmissibility and/or virulence. Wild-type pathogens that are circulating in or have been recovered from nature are not enhanced PPPs, regardless of their pandemic potential.

We do not believe that this chimera satisfies either of the above for mentioned criteria as:



Background

SARS-CoV emerged from bats, likely underwent additional selection in civets and raccoon dogs before colonizing humans, leading to the 2002-2003 outbreak, which infected ~8,000 individuals and causing about 800 deaths. Several bat coronaviruses (e.g., SCH014, WIV-1) retain the capacity to use the human ACE2 receptor for docking and entry (<u>PMC4801244</u>, <u>PMC4797993</u>), but have not been shown to cause human disease. SARS-Uganda was sequenced from bats and is about 77% identical to SARS-CoV (**Fig 1**), it is equally distant from WIV1 (Rs3367) and RsSHC014). It has not been successfully cultured, but rather exists as

### Experimental Design.

The SARS Uganda PDF-2386 S glycoprotein gene will be purchased from commercial vendors with two small adaptive cassettes, which allow for rapid insertion of the SCH014 or mouse adapted residues into the PDF-2386 S gene.



### Risk Management.

If any chimeras are capable of using the human ACE2 receptor for docking and entry,

e will halt all experiments, inform the local IBC, the program officer at NIH and the NIH and participate in any discussions regarding the suitability of these experiments to move forward.

Please do not hesitate to contact me should you acquire additional information. We thank you for your consideration of this request.

Sincerely,

left

Ralph S. Baric, PhD Professor, University of North Carolina at Chapel Hill Department of Epidemiology, Gillings School of Global Health Chapel Hill, NC 27599 <u>rbaric@email.unc.edu</u> 919-966-3895

# Re: NIH Progress Report for Al089728

From: Sims, Amy C <sims0018@email.unc.edu>

To: Fang Li fang@umn.edu>

Cc: Baric, Ralph S <rbaric@email.unc.edu>, Lynn Weber <weber117@umn.edu>

Sent: March 21, 2017 9:52:43 AM CDT

Received: March 21, 2017 9:52:48 AM CDT

Thank you, Fang. I appreciate it. Amy

On Mar 21, 2017, at 10:48 AM, Fang Li <<u>lifang@umn.edu</u>> wrote:

Hi Amy,

Thanks for your message. I would appreciate it if you could get the documents to us by Sunday March 26.

Best, Fang

On Tue, Mar 21, 2017 at 9:33 AM, Sims, Amy C <<u>sims0018@email.unc.edu</u>> wrote: Thank you for the reminder, Fang. I will work with Ralph and make sure you get what you need in time.

Can you please provide me with a deadline so that I make sure the documents are on time? I hope you are doing well.

Thank you again, Amy

On Mar 20, 2017, at 9:31 PM, Fang Li <<u>lifang@umn.edu</u>> wrote:

Dear Amy,

We will need to write a progress report for grant AI089728. Please send me any update on science, and send Lynn (CC'ed here) the other documents that she will need.

\*\*\*\*\*

Fang Li, Ph.D.

# Re: human and bat cathepsin L plasmids

From:	
То:	Sims, Amy C <sims0018@email.unc.edu></sims0018@email.unc.edu>
Cc:	Baric, Ralph S <rbaric@email.unc.edu>, Fang Li <lifang@umn.edu></lifang@umn.edu></rbaric@email.unc.edu>
Sent:	March 21, 2017 1:06:51 PM CDT
Received:	March 21, 2017 1:06:53 PM CDT
Hi Amy	

Thanks for your information, I will give you tracking information when I send out the plasmid.

Best,

On Tue, Mar 21, 2017 at 9:30 AM, Sims, Amy C <<u>sims0018@email.unc.edu</u>> wrote:

Please send the shipment to the following address. Ralph Baric/Amy Sims UNC Chapel Hill 135 Dauer Drive 3109 Hooker Research Center Chapel Hill, NC 27599-7435 919-966-7991 Amy's office number Please let me know if you need any additional information. Thank you very much, Amy Amy Sims, Ph.D. UNC Chapel Hill 2107 McGavran-Greenberg Hall CB7435 Chapel Hill, NC 27599-7435

919-966-7991 office sims0018@ad.unc.edu

On Mar 20, 2017, at 4:53 PM, Baric, Ralph S <<u>rbaric@email.unc.edu</u>> wrote:

Hi Amy can you send our shipping address. This is for plasmid DNAs encoding bat cathepsin genes. Thanks, ralph

From: Sent: Sunday, March 12, 2017 11:44 PM To: Fang Li Cc: Baric, Ralph S Subject: Re: human and bat cathepsin L plasmids

Hi Ralph

Could you please give me your shipping address? I plan to send you the plasmids next week, thanks.

Best,

On Fri, Mar 10, 2017 at 10:33 AM, Fang Li <<u>lifang@umn.edu</u>> wrote: Hi Ralph,

Nice talking to you on the phone. will send you the human and bat cathepsin L plasmids early next week. Could you tell her your shipping address?

# Thanks,

# Re: NIH Progress Report for Al089728

From:	Sims, Amy C <sims0018@email.unc.edu></sims0018@email.unc.edu>
То:	Fang Li <lifang@umn.edu></lifang@umn.edu>
Cc:	Baric, Ralph S <rbaric@email.unc.edu>, Lynn Weber <weber117@umn.edu></weber117@umn.edu></rbaric@email.unc.edu>
Sent:	March 27, 2017 11:15:21 AM CDT
Received:	March 27, 2017 11:15:42 AM CDT
Attachments:	Baric-Fang Li progress report 2017 year 1 second RO1.docx, ATT00001.htm

Hi Fang,

I got the science progress report for the second RO1 from Ralph this morning. Please find it attached.

If there is anything else you need from us please let me know.

Thank you, Amy

# 1. Baric-Fang Li progress report 2017 year 1 second RO1.docx

Type:application/vnd.openxmlformats-officedocument.wordprocessingml.documentSize:246 KB (252,308 bytes)

## 2. ATT00001.htm


Туре:	text/html
Size:	1 KB (1,567 bytes)

**Introduction.** CoVs recognize a variety of host receptors through one or both of its spike S1 domains (S1-NTD and S1-CTD), and are also regulated for cell entry by host proteases that cleave at the S1/S2 boundary. Understanding the receptor recognition and cell entry by CoVs has important implications for virology, medicine, and epidemics. Our studies have elucidated how CoVs explore different host receptors and host proteases to expand their host ranges, and how SARS-CoV and MERS-CoV transmit from animals to humans to cause epidemics. During the past year, the Baric laboratory has made considerable progress in two principle areas of Aims 1-3 of the grant; specifically, developing a molecular clone for porcine delta coronavirus and in designing and recovering synthetic bat SARS-like CoV.

**Porcine epidemic diarrhea virus**. Previously, our group developed a molecular clone for porcine epidemic diarrhea virus. Several S glycoprotein deletions mutants have been described in the literature, including TC-PC177. To investigate whether 197 aa-deletion was the determinant for the attenuation of TC-PC177, we generated a mutant (icPC22A-S1 $\Delta$ 197) bearing the 197 aa-deletion based on an infectious cDNA clone of PC22A strain (icPC22A). In collaboration with the Wang laboratory at Ohio State University, the icPC22A-S1 $\Delta$ 197 virus caused mild to moderate diarrhea and no mortality, whereas the icPC22A virus caused severe diarrhea and death in all piglets. Our data indicate that the deletion of this 197 aa-fragment in spike protein can attenuate a highly virulent PEDV, but may lose important epitopes for inducing robust protective immunity. A manuscript detailing the construct of the mutant and its pathogenic outcomes in swine has been drafted and will soon be submitted for review.

**Porcine delta coronavirus reverse genetic platforms**. In addition to porcine epidemic diarrhea virus, porcine delta coronavirus was first reported in the United States in February 2014, causing severe disease outbreaks of lethal disease in piglets in swine herds. *Deltacoronavirus* genus is new, having only been recently defined by genomic sequence analysis from both pig and avian isolates. Since 2009, avian deltacoronaviruses have been detected in a wide range of domestic and wild birds and then porcine deltacoronaviruses (PdCV) Hong Kong (HK) strains emerged suddenly in south east asia. To develop a PdCV molecular clone, we developed a collaboration with Dr. Linda Saif, who provided us with wildtype and tissue culture adapted strain OH-FD22. We have deep sequenced these isolates and have ordered a molecular clone from BioBasic.

**New SARS-Like Bat Coronaviruses.** The SARS-like bat coronavirus, WIV16 was isolated from a single fecal sample of *Rhinolophus sinicus*, which was collected in Kunming, Yunnan Province, in July 2013. The full genomic sequence of SL-CoV WIV16 (GenBank accession number KT444582) was determined (PMC4810638).



On Mar 20, 2017, at 9:31 PM, Fang Li <<u>lifang@umn.edu</u>> wrote:

Dear Amy,

We will need to write a progress report for grant AI089728. Please send me any update on science, and send Lynn (CC'ed here) the other documents that she will need.

# Re: NIH Progress Report for Al089728

From:	Fang Li <lifang@umn.edu></lifang@umn.edu>
То:	Sims, Amy C <sims0018@email.unc.edu></sims0018@email.unc.edu>
Cc:	Baric, Ralph S <rbaric@email.unc.edu>, Lynn Weber <weber117@umn.edu></weber117@umn.edu></rbaric@email.unc.edu>
Sent:	March 27, 2017 12:34:07 PM CDT
Received:	March 27, 2017 12:34:07 PM CDT
Thanks, Amy.	

On Mon, Mar 27, 2017 at 11:15 AM, Sims, Amy C <<u>sims0018@email.unc.edu</u>> wrote: Hi Fang,

I got the science progress report for the second RO1 from Ralph this morning. Please find it attached. If there is anything else you need from us please let me know. Thank you, Amy

# sequence alignment of sars and sars like

From:	Fang Li <lifang@umn.edu></lifang@umn.edu>
To:	Ralph Baric <rbaric@email.unc.edu></rbaric@email.unc.edu>
Sent:	March 28, 2017 8:25:14 PM CDT
Received:	March 28, 2017 8:25:14 PM CDT
Attachments:	sequence-comparison-sars-sars-like-FL.pdf
11' D 1 1	







## RE: sequence alignment of sars and sars like

From:	Baric, Ralph S <rbaric@email.unc.edu></rbaric@email.unc.edu>
То:	Fang Li <lifang@umn.edu></lifang@umn.edu>
Sent:	March 29, 2017 1:23:51 PM CDT
Received:	March 29, 2017 1:23:54 PM CDT

Yes, your insight has definitely spurred a lot of interest in that connection, could be very important. Any idea from erik about the timline for his review process on this virus? ralph

From: Fang Li [mailto:lifang@umn.edu]
Sent: Wednesday, March 29, 2017 11:02 AM
To: Baric, Ralph S <rbaric@email.unc.edu>
Subject: Re: sequence alignment of sars and sars like

Hi Ralph,

That will be great. Knowing the sequence of

will help us understand host adaptations of this virus.

Best, Fang

On Wed, Mar 29, 2017 at 8:53 AM, Baric, Ralph S <<u>rbaric@email.unc.edu</u>> wrote:

From: Fang Li [mailto:lifang@umn.edu]
Sent: Tuesday, March 28, 2017 9:25 PM
To: Baric, Ralph S <<u>rbaric@email.unc.edu</u>>
Subject: sequence alignment of sars and sars like

Hi Ralph,

--

\*\*\*\*\*

Fang Li, Ph.D. Associate Professor Department of Pharmacology University of Minnesota Twin Cities 612-625-6149, <u>lifang@umn.edu</u> <u>http://www.msi.umn.edu/~lifang</u>

# HKU2 CoV S RBD prediction

From: To: Sent: Received: Attachments:	zlshi@wh.iov.cn lifang <lifang@umn.edu> March 31, 2017 10:17:09 AM CDT March 31, 2017 10:17:21 AM CDT HKU2_S.cm5</lifang@umn.edu>
Hi, Fang,	
Hope everything is going well with	n you.
We are planing to work on receptor challenging, can you please help u	or analysis on bat As the expression of a sign is is to predict .
Thank you,	
Best regards,	
Zhengli,	
zlshi@wh.iov.cn	

## Fwd: R01Al098728

From:	Fang Li <lifang@umn.edu></lifang@umn.edu>
То:	Ralph Baric <rbaric@email.unc.edu></rbaric@email.unc.edu>
Sent:	April 3, 2017 9:21:40 AM CDT
Received:	April 3, 2017 9:21:40 AM CDT

------ Forwarded message ------From: **Stemmy, Erik (NIH/NIAID) [E]** <<u>erik.stemmy@nih.gov</u>> Date: Mon, Apr 3, 2017 at 9:17 AM Subject: RE: R01AI098728 To: Fang Li <<u>lifang@umn.edu</u>>

Hi Fang,

Nothing to report yet on this. Our internal committee hasn't met yet. It's a little bit of a gray area at the moment since the GoF research funding pause is still technically in effect while the department implements the P3CO policy that will replace it. I'll let you know if we have any questions for you.

Erik

From: Fang Li [mailto:lifang@umn.edu]
Sent: Thursday, March 30, 2017 2:26 PM
To: Stemmy, Erik (NIH/NIAID) [E] <<u>erik.stemmy@nih.gov</u>>
Subject: Re: R01AI098728

Dear Erik,

Do you have any update on Ralph's request to carry out the proposed SARS-like research?

Thanks,

Fang

On Mon, Mar 20, 2017 at 8:24 PM, Fang Li <<u>lifang@umn.edu</u>> wrote:

Hi Erik,

Ralph and I haven't done any study that may lead to increased pathogenesis or transmissibility of SARSlike or MERS-like coronaviruses. However, Ralph is considering

His request letter is being attached here.

Best,

Fang

On Tue, Mar 7, 2017 at 8:52 AM, Stemmy, Erik (NIH/NIAID) [E] <<u>erik.stemmy@nih.gov</u>> wrote:

Hello Fang,

Earlier this year the White House issued policy guidance related to the Gain of Function research funding pause (link below). While HHS has been working to implement the policy guidance the original GoF policy is still in place, and at NIAID we have been revisiting projects that had aims subject to the GoF research pause to ask for any relevant updates to the work. Your R01 referenced above was awarded almost a year ago, and I wanted to reach out and ask if you have any updates on the work. Specifically if you expect any of the mutations to the SARS-like CoVs to have increased pathogenicity and/or transmissibility. I'd appreciate it if you could let me know how the work is progressing.

Thanks!

Erik

https://obamawhitehouse.archives.gov/blog/2017/01/09/recommended-policy-guidance-potential-pandemic-pathogen-care-and-oversight

Erik J. Stemmy, Ph.D.

Program Officer

**Respiratory Diseases Branch** 

Division of Microbiology and Infectious Diseases NIAID/NIH/HHS

5601 Fishers Lane, Room 8E18

Bethesda, MD 20892-9825

Phone: (240)-627-3380

Email: erik.stemmy@nih.gov

Getting ready to publish? Share the good news with your program officer asap! NIAID may be able to help publicize your article. And, remember to list your NIAID grant or contract number in the publication.

NOTE: This material is intended for the individual or entity to which it is addressed. It may contain privileged, confidential information that is protected from disclosure under applicable laws. If you are not the addressee, or a person authorized to deliver the document to the addressee, please note that you are strictly prohibited from reviewing, copying, disclosing, disseminating or distributing this material or any other action based on the contents of this material. If you have received this communication in error, please permanently delete this from your system immediately. Thank you. \*\*\*\*\*

--

--

\*\*\*\*\*

\*\*\*\*\*

# Fwd: HKU2 CoV S RBD prediction

From:	Fang Li <lifang@umn.edu></lifang@umn.edu>
To:	Zhengli Shi <zlshi@wh.iov.cn>,</zlshi@wh.iov.cn>
Sent:	April 3, 2017 11:33:02 AM CDT
Received:	April 3, 2017 11:33:02 AM CDT
Attachments:	HKU2_S.cm5
Hi Zhengli,	
I am forwarding your	email to . He will take on this task.
Best, Fang	
Forwarded m From: <u>zlshi@wh.iov.c</u> Date: Fri, Mar 31, 201 Subject: HKU2 CoV S To: lifang < <u>lifang@ur</u>	en < <u>zlshi@wh.iov.cn</u> > 7 at 10:17 AM S RBD prediction
Hi, Fang,	
Hope everything is go	ing well with you.
We are planing to wor can you please help us	k on receptor analysis on <b>and and and and and and and and and and </b>
Thank you,	
Best regards,	
Zhengli,	
zlshi@wh.iov.cn	
 ********	******
Fang Li, Ph.D.	
Associate Professor	
Department of Pharma	
University of Minneso	
612-625-6149, <u>lifang(</u> http://www.msi.umn.e	
	<u>au/~mang</u> ****************

## Re: Fwd: HKU2 CoV S RBD prediction

From: To: Cc: Sent:	石正丽 <zlshi@wh.iov.cn> Fang Li <lifang@umn.edu> April 5, 2017 6:46:25 PM CDT</lifang@umn.edu></zlshi@wh.iov.cn>
Received: Attachments: Hi, dear Dr. Shi,	April 5, 2017 6:46:26 PM CDT HKU2 RBD and S1 prediction.docx
Please refer to the attachment of the structure of the NL63 and MHV pu	
Any question please let us know.	
All the best,	
On Mon, Apr 3, 2017 at 8:14 PM,	石正丽 < <u>zlshi@wh.iov.cn</u> > wrote:
原始邮件 发件人: "Fang Li" < <u>lifang@ur</u> 发送时间: 2017年4月4日 星期 收件人: "Zhengli Shi" < <u>zlshi@</u> 主题: Fwd: HKU2 CoV S RBI	月二 <u>wh.iov.cn</u> >,
Hi Zhengli,	
I am forwarding your email to	He will take on this task.
Best, Fang	
Forwarded message From: zlshi@wh.iov.cn <zlshi Date: Fri, Mar 31, 2017 at 10:1 Subject: HKU2 CoV S RBD pr To: lifang &lt;<u>lifang@umn.edu</u>&gt;</zlshi 	@wh.iov.cn> 7 AM
Hi, Fang,	
Hope everything is going well	with you.

We are planing to work on receptor analysis on challenging, can you please help us to predict

. As the expression of is

Thank you,

Best regards,

Zhengli,

---

---

zlshi@wh.iov.cn

\*\*\*\*\*

# Re: Re: Re: Is there any news about the possibility of finding our R01 grant application?

From:	Shibo Jiang (姜世勃) <shibojiang@fudan.edu.cn></shibojiang@fudan.edu.cn>
To:	Perlman, Stanley <stanley-perlman@uiowa.edu></stanley-perlman@uiowa.edu>
Cc:	Fang Li <lifang@umn.edu>, Du Lanying_NYBC <ldu@nybc.org></ldu@nybc.org></lifang@umn.edu>
Sent:	May 14, 2017 10:32:43 PM CDT
Received:	May 14, 2017 10:28:06 PM CDT

Thanks, Stanley!

In that case, should we submit it as a regular R01 proposal in Oct or submit it in response to a similar RFA in the future?

Shibo

-----Original Messages-----From:"Perlman, Stanley" <stanley-perlman@uiowa.edu> Sent Time:2017-05-15 11:04:26 (Monday) To: "Shibo Jiang (姜世勃)" <shibojiang@fudan.edu.cn>, "Fang Li" <lifang@umn.edu> Cc: "Du Lanying\_NYBC" <ldu@nybc.org> Subject: Re: Re: Is there any news about the possibility of finding our R01 grant application?

Shibo,

I think that an RO1 may be pulled out for funding if it achieved a 14 or 15% or less, no matter what the actual score was. The rules are different for UO1 because they are not percentiled. Thus, 35 may have been a very good score for the UO1 RFA that you applied under. Unless the funding line changes radically, I doubt that there is much hope.

Stanley Stanley Perlman, M.D., Ph.D. Professor Department of Microbiology University of Iowa From: Shibo Jiang (姜世勃) <<u>shibojiang@fudan.edu.cn</u>> Sent: Sunday, May 14, 2017 9:45:47 PM To: Fang Li Cc: Perlman, Stanley; Du Lanying\_NYBC Subject: Re: Re: Is there any news about the possibility of finding our R01 grant application?

Hi Fang,

Thanks for letting me know. If we cannot get it this time, we may have to submit it in Oct.

Hi Stanley,

I would appreciate it very much if you could also talk to Erik. I believe you would have much stronger opinion to convince him to support our NII proposal. Thanks,

Shibo

-----Original Messages-----From:"Fang Li" <<u>lifang@umn.edu</u>> Sent Time:2017-05-15 10:17:37 (Monday) To: "Shibo Jiang (姜世勃)" <<u>shibojiang@fudan.edu.cn</u>>

### Cc:

Subject: Re: Is there any news about the possibility of finding our R01 grant application?

Hi Shibo,

I contacted Erik before, but he didn't have much information about our grant. I will contact him again. I have to say that it doesn't look very promising.

Best, Fang

On Sun, May 14, 2017 at 1:07 AM, Shibo Jiang (姜世勃) <<u>shibojiang@fudan.edu.cn</u>> wrote: Dear Fang,

Hope everything is going very well with you!

Have you heard any news about the possibility of finding our R01 grant application?

The Impact score of our joint U01 grant application on adjuvant combination (Sara Lustigman is the contact PI) is also 35. In the first discussion of the committee in May of last year, our grant was not funded. After Sara kept talking to the Program Official, we finally got the grant last August. This suggests that communicating with the PO is critical for us to get the grant. I believe that you may have contacted with Dr. Erik Stemmy and hope you have gotten some information from him.

Thanks,

Shibo

--

Fang Li, Ph.D. Associate Professor Department of Pharmacology University of Minnesota Twin Cities 612-625-6149, <u>lifang@umn.edu</u> <u>http://www.msi.umn.edu/~lifang</u>

# Re: Re: Is there any news about the possibility of finding our R01 grant application?

From:	Fang Li <lifang@umn.edu></lifang@umn.edu>
То:	Shibo Jiang (姜世勃) <shibojiang@fudan.edu.cn></shibojiang@fudan.edu.cn>
Cc:	Perlman, Stanley <stanley-perlman@uiowa.edu>, Du Lanying_NYBC <ldu@nybc.org></ldu@nybc.org></stanley-perlman@uiowa.edu>
Sent:	May 15, 2017 9:26:11 AM CDT
Received:	May 15, 2017 9:26:11 AM CDT
Attachments:	1R01AI132188-01.pdf
Hi all,	

Please see attached the summary statement. I don't agree with many of the criticisms. Maybe the study section didn't think that coronavirus vaccines are important?

We can submit it as a regular R01 for the October deadline. The question is whether we should include the nanoparticle part.

Fang

On Sun, May 14, 2017 at 10:32 PM, Shibo Jiang (姜世勃) <<u>shibojiang@fudan.edu.cn</u>> wrote:

Thanks, Stanley!

In that case, should we submit it as a regular R01 proposal in Oct or submit it in response to a similar RFA in the future?

Shibo

-----Original Messages-----From:"Perlman, Stanley" <<u>stanley-perlman@uiowa.edu</u>> Sent Time:2017-05-15 11:04:26 (Monday) To: "Shibo Jiang (姜世勃)" <<u>shibojiang@fudan.edu.cn</u>>, "Fang Li" <<u>lifang@umn.edu</u>> Cc: "Du Lanying\_NYBC" <<u>ldu@nybc.org</u>>

Subject: Re: Re: Is there any news about the possibility of finding our R01 grant application?

Shibo,

I think that an RO1 may be pulled out for funding if it achieved a 14 or 15% or less, no matter what the actual score was. The rules are different for UO1 because they are not percentiled. Thus, 35 may have been a very good score for the UO1 RFA that you applied under. Unless the funding line changes radically, I doubt that there is much hope.

Stanley

Stanley Perlman, M.D., Ph.D. Professor

Department of Microbiology University of Iowa From: Shibo Jiang (姜世勃) <<u>shibojiang@fudan.edu.cn</u>> Sent: Sunday, May 14, 2017 9:45:47 PM To: Fang Li Cc: Perlman, Stanley; Du Lanying\_NYBC Subject: Re: Re: Is there any news about the possibility of finding our R01 grant application?

Hi Fang,

Thanks for letting me know. If we cannot get it this time, we may have to submit it in Oct.

Hi Stanley,

I would appreciate it very much if you could also talk to Erik. I believe you would have much stronger opinion to convince him to support our NII proposal.

Thanks,

Shibo

-----Original Messages-----From:"Fang Li" <<u>lifang@umn.edu</u>> Sent Time:2017-05-15 10:17:37 (Monday) To: "Shibo Jiang (姜世勃)" <<u>shibojiang@fudan.edu.cn</u>> Cc: Subject: Re: Is there any news about the possibility of finding our R01 grant application?

Hi Shibo,

I contacted Erik before, but he didn't have much information about our grant. I will contact him again. I have to say that it doesn't look very promising.

Best, Fang

On Sun, May 14, 2017 at 1:07 AM, Shibo Jiang (姜世勃) <<u>shibojiang@fudan.edu.cn</u>> wrote: Dear Fang,

Hope everything is going very well with you!

Have you heard any news about the possibility of finding our R01 grant application?

The Impact score of our joint U01 grant application on adjuvant combination (Sara Lustigman is the contact PI) is also 35. In the first discussion of the committee in May of last year, our grant was not funded. After Sara kept talking to the Program Official, we finally got the grant last August. This suggests that communicating with the PO is critical for us to get the grant. I believe that you may have contacted with Dr. Erik Stemmy and hope you have gotten some information from him.

Thanks,

Shibo

---

## RE: Is there any news about the possibility of finding our R01 grant application?

From: Du, Lanying <LDu@nybc.org>

To: Perlman, Stanley <stanley-perlman@uiowa.edu>, Fang Li fang@umn.edu>

Cc: Shibo Jiang (姜世勃) <shibojiang@fudan.edu.cn>

Sent: May 15, 2017 11:16:55 AM CDT

Received: May 15, 2017 11:17:03 AM CDT

Reviewers are always criticizing. If no NHPs are provided, they will say that mouse data cannot be translated into humans; but if NHPs are provided, they will mention that the data are not sufficient. Reviewer 4 even put ZIKV's part in our Environment!

Lanying

From: Perlman, Stanley [mailto:stanley-perlman@uiowa.edu]
Sent: Monday, May 15, 2017 11:48 AM
To: Fang Li
Cc: Shibo Jiang (姜世勃); Du, Lanying
Subject: Re: Is there any news about the possibility of finding our R01 grant application?

Fang,

Stanley

Stanley Perlman, MD, Ph.D. Professor Depts of Microbiology and Pediatrics BSB 3-712 University of Iowa Iowa City, IA 52242 319-335-8549

On May 15, 2017, at 9:26 AM, Fang Li < lifang@umn.edu > wrote:

Hi all,

Please see attached the summary statement. I don't agree with many of the criticisms. Maybe the study section didn't think that coronavirus vaccines are important?

We can submit it as a regular R01 for the October deadline. The question is whether we should include the nanoparticle part.

Fang

On Sun, May 14, 2017 at 10:32 PM, Shibo Jiang (姜世勃) <<u>shibojiang@fudan.edu.cn</u>> wrote: Thanks, Stanley!

In that case, should we submit it as a regular R01 proposal in Oct or submit it in response to a similar RFA in the future?

Shibo

-----Original Messages-----From:"Perlman, Stanley" <<u>stanley-perlman@uiowa.edu</u>> Sent Time:2017-05-15 11:04:26 (Monday) To: "Shibo Jiang (姜世勃)" <<u>shibojiang@fudan.edu.cn</u>>, "Fang Li" <<u>lifang@umn.edu</u>> Cc: "Du Lanying NYBC" <<u>ldu@nybc.org</u>>

Subject: Re: Re: Is there any news about the possibility of finding our R01 grant application?

Shibo,

I think that an RO1 may be pulled out for funding if it achieved a 14 or 15% or less, no matter what the actual score was. The rules are different for U01 because they are not percentiled. Thus, 35 may have been a very good score for the UO1 RFA that you applied under. Unless the funding line changes radically, I doubt that there is much hope.

Stanley

Stanley Perlman, M.D., Ph.D. Professor Department of Microbiology University of Iowa

From: Shibo Jiang (姜世勃) <<u>shibojiang@fudan.edu.cn</u>> Sent: Sunday, May 14, 2017 9:45:47 PM To: Fang Li Cc: Perlman, Stanley; Du Lanying\_NYBC Subject: Re: Re: Is there any news about the possibility of finding our R01 grant application?

Hi Fang,

Thanks for letting me know. If we cannot get it this time, we may have to submit it in Oct.

Hi Stanley,

I would appreciate it very much if you could also talk to Erik. I believe you would have much stronger opinion to convince him to support our NII proposal.

Thanks,

Shibo

-----Original Messages-----From:"Fang Li" <<u>lifang@umn.edu</u>> Sent Time:2017-05-15 10:17:37 (Monday) To: "Shibo Jiang (姜世勃)" <<u>shibojiang@fudan.edu.cn</u>>

#### Cc:

Subject: Re: Is there any news about the possibility of finding our R01 grant application?

Hi Shibo,

I contacted Erik before, but he didn't have much information about our grant. I will contact him again. I have to say that it doesn't look very promising.

Best, Fang

On Sun, May 14, 2017 at 1:07 AM, Shibo Jiang (姜世勃) <<u>shibojiang@fudan.edu.cn</u>> wrote: Dear Fang,

Hope everything is going very well with you!

Have you heard any news about the possibility of finding our R01 grant application?

The Impact score of our joint U01 grant application on adjuvant combination (Sara Lustigman is the contact PI) is also 35. In the first discussion of the committee in May of last year, our grant was not funded. After Sara kept talking to the Program Official, we finally got the grant last August. This suggests that communicating with the PO is critical for us to get the grant. I believe that you may have contacted with Dr. Erik Stemmy and hope you have gotten some information from him.

Thanks,

Shibo

\*\*\*\*\*\*

Fang Li, Ph.D. Associate Professor Department of Pharmacology University of Minnesota Twin Cities 612-625-6149, <u>lifang@umn.edu</u> <u>http://www.msi.umn.edu/~lifang</u>

## LIFESAVING INNOVATION SINCE 1964

#### Donate Blood | Volunteer | Support NYBC

This email transmission and any documents, files or previous email messages attached to it may contain information that is confidential or legally privileged. If you are not the intended recipient or a person responsible for delivering this transmission to the intended recipient, you are hereby notified that you must not read this transmission and that any disclosure, copying, printing, distribution or use of this transmission is strictly prohibited. If you have received this transmission in error, please immediately notify the sender by telephone or return email and delete the original transmission and its attachments without reading or saving in any manner.

## Fw: Re: Conversion deadline for the PCT application

From:	Du, Lanying <ldu@nybc.org></ldu@nybc.org>
То:	li.926@osu.edu
Cc:	lifang@umn.edu
Sent:	July 7, 2017 3:07:35 PM CDT
Received:	July 7, 2017 3:07:58 PM CDT

Hi Jianrong,

Please see below questions from our patent office. Do you have the you used for the challenge? Could you answer below questions regarding the advantages of this new U.S. PEDV strain over the strains mentioned in the Chinese patent?

I am in China now, and am not easily to find the **sector of** used for your challenge. It would be very helpful if you and Fang can address some of the questions mentioned below. The strain you used is the new US strain, right? Could we emphasize its advantages over the ones mentioned in the Chinese patent? Thanks,

Lanying

From: Du, Lanying

Sent: Friday, July 07, 2017 3:53 PM

**To:** Edelmann, Lambert; Patel, Krishna; Jiang, Shibo; shibojiang@fudan.edu.cn **Subject:** Re: Re: Conversion deadline for the PCT application

Hi Lambert,

Here is the description for the strains in the Chinese patent. I could not find the sequence of HN1301 (see below), and the following link shows the S sequence of CV777

(https://www.ncbi.nlm.nih.gov/protein/AAK38656.1).

I am checking with our co-inventer to see if he has the **second second second** strain we used for the challenge.

Thanks,

Lanying

[0067] embodiment of the invention as porcine epidemic diarrhea virus strains for the Shanghai strains attack or HN1301 strain (Porcine epidemic diarrhea virus, strain HN1301), in which Shanghai strains disclosed in the patent CN101117627A in China, the Ministry of Agriculture Notice No. 270 document the strain as porcine epidemic diarrhea efficient check with ordinary strains virulent strain <u>CV777 strain</u>; Accession No. HN1301 strain as CCTCC NO V201341, the depositary institution for the Chinese Type Culture Collection, preservation address. China, Wuhan University, Wuhan, deposit date of September 16, 2013, but the embodiment under no circumstances to be construed as limiting the present invention.

From: Edelmann, Lambert
Sent: Thursday, July 06, 2017 1:27 PM
To: Du, Lanying; Patel, Krishna; Jiang, Shibo; shibojiang@fudan.edu.cn
Subject: RE: Re: Conversion deadline for the PCT application

One other thought, because the Chinese patent is a novelty problem to our application, we could hone in on the virus serotype that you used.

- If you do not mind, can you please point out the serotypes and sequences that were superior and which were not?
- Would you say that the US virus serotype sequence fragment is basically the same as the Chinese virus serotype sequence to get best results? In other works, if I used of the Chinese virus would I also use of the US serotype?
- Lastly, can you please honestly state to me the meaningfulness of claiming the US serotype sequences given the adaptability and mutations in virus epitopes?

Thank you. Lambert

From: Edelmann, Lambert
Sent: Thursday, July 06, 2017 12:56 PM
To: Du, Lanying; Patel, Krishna; Jiang, Shibo; shibojiang@fudan.edu.cn
Subject: RE: Re: Conversion deadline for the PCT application

Lanying, the other information? Thank you, Lambert Or is there

From: Du, Lanying
Sent: Tuesday, June 27, 2017 9:34 PM
To: Patel, Krishna; Jiang, Shibo; <u>shibojiang@fudan.edu.cn</u>
Cc: Edelmann, Lambert
Subject: Re: Re: Conversion deadline for the PCT application

Hi Lambert and Krishna,

Shibo is not in New York currently. Thursday afternoon after 2 pm is fine with me.

Thanks, Lanying

From: Patel, Krishna
Sent: Tuesday, June 27, 2017 12:06 PM
To: Jiang, Shibo; Du, Lanying; <u>shibojiang@fudan.edu.cn</u>
Cc: Edelmann, Lambert
Subject: Re: Conversion deadline for the PCT application

Dear Dr. Du and Dr. Jiang,

My name is Krishna Patel and I'm currently an Intern at the Office of Scientific Business Development working with Dr. Lambert Edelmann. We are running close to the conversion deadline of the attached PCT application (porcine epidemic diarrhea virus (PEDV) immunogenic compositions) and would like to meet and discuss with you since our meeting planned for July 27 is too late for this specific case. Does the end of this week or sometime next week work for you? Please let me know your time preference and we can try to schedule it accordingly.

Sincerely, Krishna

Krishna Patel, PhD Business Development Intern Office of Scientific Business Development New York Blood Center 310 East 67th Street New York, NY 10065

## LIFESAVING INNOVATION SINCE 1964

#### Donate Blood | Volunteer | Support NYBC

This email transmission and any documents, files or previous email messages attached to it may contain information that is confidential or legally privileged. If you are not the intended recipient or a person responsible for delivering this transmission to the intended recipient, you are hereby notified that you must not read this transmission and that any disclosure, copying, printing, distribution or use of this transmission is strictly prohibited. If you have received this transmission in error, please immediately notify the sender by telephone or return email and delete the original transmission and its attachments without reading or saving in any manner.

## **RE: NYBC659 PEDV**

From:	Edelmann, Lambert <ledelmann@nybc.org></ledelmann@nybc.org>
То:	Du, Lanying <ldu@nybc.org></ldu@nybc.org>
Cc:	Shibo Jiang (姜世勃) <shibojiang@fudan.edu.cn>, Li, Jianrong <li.926@osu.edu>, Fang Li <lifang@umn.edu></lifang@umn.edu></li.926@osu.edu></shibojiang@fudan.edu.cn>
Sent:	July 13, 2017 9:39:41 AM CDT
Received:	July 13, 2017 9:39:59 AM CDT
Attachments:	CN-104262488ENGLISH.pdf
Dear Lanying,	

Thank you very much for your analysis and including your co-inventors.



But I am really interested in hearing from your co-inventors as well. Thank you very much for your comprehensive analysis.

Best regards, Lambert

From: Du, Lanying Sent: Wednesday, July 12, 2017 6:19 PM To: Edelmann, Lambert Cc: Shibo Jiang (姜世勃); Fang Li; Li, Jianrong Subject: Re: NYBC659 PEDV

Hi Lambert,

I have cc'd our co-inventors in this email in case they have good explanations or suggestions about our application.

Thanks, Lanying

From: Edelmann, Lambert Sent: Wednesday, July 12, 2017 4:54 PM To: Du, Lanying Subject: NYBC659 PEDV

Dear Lanying,

#### Thanks for getting back to me, Lambert

Lambert Edelmann PhD Director Scientific Business Development

Comprehensive Cell Solutions New York Blood Center

310 East 67<sup>th</sup> Street New York, NY 10065 Phone (office) 212-570-3215

Comprehensive Cell Solutions www.comprehensivecellsolutions.com

## LIFESAVING INNOVATION SINCE 1964

#### Donate Blood | Volunteer | Support NYBC

This email transmission and any documents, files or previous email messages attached to it may contain information that is confidential or legally privileged. If you are not the intended recipient or a person responsible for delivering this transmission to the intended recipient, you are hereby notified that you must not read this transmission and that any disclosure, copying, printing, distribution or use of this transmission is strictly prohibited. If you have received this transmission in error, please immediately notify the sender by telephone or return email and delete the original transmission and its attachments without reading or saving in any manner.

## Fw: PEDV

From: Du, Lanying <LDu@nybc.org>

To: Shibo Jiang (姜世勃) <shibojiang@fudan.edu.cn>, Fang Li <lifang@umn.edu>, Li, Jianrong <li.926@osu.edu> Sent: July 14, 2017 11:25:29 AM CDT Received: July 14, 2017 11:25:51 AM CDT

Hi all,

Any suggestions or feedback on the application? Looks like we may have to give up this application and look for future opportunities.

Thanks,

Lanying

From: Edelmann, Lambert Sent: Friday, July 14, 2017 11:45 AM To: Du, Lanying Cc: Jiang, Shibo Subject: PEDV

Hi Lanying,

I just heard from UMN that they want to drop the application, however, please let me know the feedback from your co-inventors. Thank you, Lambert

Lambert Edelmann PhD Director Scientific Business Development

Comprehensive Cell Solutions New York Blood Center

310 East 67<sup>th</sup> Street New York, NY 10065 Phone (office) 212-570-3215

Comprehensive Cell Solutions www.comprehensivecellsolutions.com

From: Edelmann, Lambert Sent: Thursday, July 13, 2017 11:05 AM To: Du, Lanying Subject: PEDV

Hi Lanying,

Thanks again for your analysis,

While I have not yet heard back from the inventors upon your nice email, the office at OSU will not continue with the filing and MNU also signaled that they will rather let the application lapse based on the situation. I will fill you in and hope to hear from the inventors as well.

Best regards, Lambert

Lambert Edelmann PhD Director Scientific Business Development Comprehensive Cell Solutions New York Blood Center

310 East 67<sup>th</sup> Street New York, NY 10065 Phone (office) 212-570-3215

Comprehensive Cell Solutions www.comprehensivecellsolutions.com

## LIFESAVING INNOVATION SINCE 1964

## Donate Blood | Volunteer | Support NYBC

This email transmission and any documents, files or previous email messages attached to it may contain information that is confidential or legally privileged. If you are not the intended recipient or a person responsible for delivering this transmission to the intended recipient, you are hereby notified that you must not read this transmission and that any disclosure, copying, printing, distribution or use of this transmission is strictly prohibited. If you have received this transmission in error, please immediately notify the sender by telephone or return email and delete the original transmission and its attachments without reading or saving in any manner.

## **RE: Re: Conversion deadline for the PCT application**

From:	Li, Jianrong <li.926@osu.edu></li.926@osu.edu>
To:	Du, Lanying <ldu@nybc.org></ldu@nybc.org>
Cc:	lifang@umn.edu
Sent:	July 17, 2017 4:27:16 PM CDT
Received:	July 17, 2017 4:27:22 PM CDT

Hi Lanying,

I apologize that I have not responded to your email. The

Thanks,

Jianrong

From: Du, Lanying [mailto:LDu@nybc.org]
Sent: Friday, July 07, 2017 4:08 PM
To: Li, Jianrong
Cc: lifang@umn.edu
Subject: Fw: Re: Conversion deadline for the PCT application

Hi Jianrong,

Please see below questions from our patent office. Do you have the **second second** you used for the challenge? Could you answer below questions regarding the advantages of this new U.S. PEDV strain over the strains mentioned in the Chinese patent?

I am in China now, and am not easily to find the **sector** used for your challenge. It would be very helpful if you and Fang can address some of the questions mentioned below. The strain you used is the Could we emphasize its advantages over the ones mentioned in the Chinese patent?

Thanks, Lanying

From: Du, Lanying
Sent: Friday, July 07, 2017 3:53 PM
To: Edelmann, Lambert; Patel, Krishna; Jiang, Shibo; <u>shibojiang@fudan.edu.cn</u>
Subject: Re: Re: Conversion deadline for the PCT application

Hi Lambert,



From: Edelmann, Lambert
Sent: Thursday, July 06, 2017 1:27 PM
To: Du, Lanying; Patel, Krishna; Jiang, Shibo; <u>shibojiang@fudan.edu.cn</u>
Subject: RE: Re: Conversion deadline for the PCT application

One other thought, because the Chinese patent is a novelty problem to our application, we could hone in on the virus serotype that you used.

- If you do not mind, can you please point out the serotypes and sequences that were superior and which were not?
- Would you say that the US virus serotype sequence fragment is basically the same as the Chinese virus serotype sequence to get best results? In other works, if I used of the Chinese virus would I also use of the US serotype?
- Lastly, can you please honestly state to me the meaningfulness of claiming the US serotype sequences given the adaptability and mutations in virus epitopes?

Thank you. Lambert

From: Edelmann, Lambert
Sent: Thursday, July 06, 2017 12:56 PM
To: Du, Lanying; Patel, Krishna; Jiang, Shibo; <u>shibojiang@fudan.edu.cn</u>
Subject: RE: Re: Conversion deadline for the PCT application

Or is there

Lanying, the other information? Thank you, Lambert

From: Du, Lanying
Sent: Tuesday, June 27, 2017 9:34 PM
To: Patel, Krishna; Jiang, Shibo; <u>shibojiang@fudan.edu.cn</u>
Cc: Edelmann, Lambert
Subject: Re: Re: Conversion deadline for the PCT application

Hi Lambert and Krishna,

Shibo is not in New York currently. Thursday afternoon after 2 pm is fine with me.

Thanks, Lanying

From: Patel, Krishna
Sent: Tuesday, June 27, 2017 12:06 PM
To: Jiang, Shibo; Du, Lanying; <u>shibojiang@fudan.edu.cn</u>
Cc: Edelmann, Lambert
Subject: Re: Conversion deadline for the PCT application

Dear Dr. Du and Dr. Jiang,

My name is Krishna Patel and I'm currently an Intern at the Office of Scientific Business Development working with Dr. Lambert Edelmann. We are running close to the conversion deadline of the attached PCT application (porcine epidemic diarrhea virus (PEDV) immunogenic compositions) and would like to meet and discuss with you since our meeting planned for July 27 is too late for this specific case. Does the end of this week or sometime next week work for you? Please let me know your time preference and we can try to schedule it accordingly.

Sincerely, Krishna

#### **Krishna Patel, PhD**

Business Development Intern Office of Scientific Business Development New York Blood Center 310 East 67<sup>th</sup> Street New York, NY 10065 Phone: 212-699-5205 Kpatel@nybc.org

## LIFESAVING INNOVATION SINCE 1964

#### Donate Blood | Volunteer | Support NYBC

This email transmission and any documents, files or previous email messages attached to it may contain information that is confidential or legally privileged. If you are not the intended recipient or a person responsible for delivering this transmission to the intended recipient, you are hereby notified that you must not read this transmission and that any disclosure, copying, printing, distribution or use of this transmission is strictly prohibited. If you have received this transmission in error, please immediately notify the sender by telephone or return email and delete the original transmission and its attachments without reading or saving in any manner.

## Re: NYBC659 PEDV

From: To: Cc:	Du, Lanying <ldu@nybc.org> Li, Jianrong <li.926@osu.edu>, Edelmann, Lambert <ledelmann@nybc.org> Shibo Jiang (姜世勃) <shibojiang@fudan.edu.cn>, Fang Li <lifang@umn.edu></lifang@umn.edu></shibojiang@fudan.edu.cn></ledelmann@nybc.org></li.926@osu.edu></ldu@nybc.org>
Sent:	July 17, 2017 5:22:09 PM CDT
Received:	July 17, 2017 5:22:18 PM CDT
application if ther	17, 2017 5:33 PM bert; Du, Lanying 世勃); Fang Li

Dear Lambert,

Jianrong

From: Edelmann, Lambert [mailto:LEdelmann@nybc.org] Sent: Thursday, July 13, 2017 10:40 AM To: Du, Lanying Cc: Shibo Jiang (姜世勃); Li, Jianrong; Fang Li Subject: RE: NYBC659 PEDV

Dear Lanying,

Thank you very much for your analysis and including your co-inventors.

But I am really interested in hearing from your co-inventors as well. Thank you very much for your comprehensive analysis.

Best regards, Lambert

From: Du, Lanying Sent: Wednesday, July 12, 2017 6:19 PM To: Edelmann, Lambert Cc: Shibo Jiang (姜世勃); Fang Li; Li, Jianrong Subject: Re: NYBC659 PEDV

Hi Lambert,

I have cc'd our co-inventors in this email in case they have good explanations or suggestions about our application.

Thanks, Lanying



From: Edelmann, Lambert Sent: Wednesday, July 12, 2017 4:54 PM To: Du, Lanying Subject: NYBC659 PEDV

Dear Lanying,

Thanks for getting back to me, Lambert

Lambert Edelmann PhD Director Scientific Business Development

Comprehensive Cell Solutions New York Blood Center

310 East 67<sup>th</sup> Street New York, NY 10065 Phone (office) 212-570-3215

Comprehensive Cell Solutions www.comprehensivecellsolutions.com

# LIFESAVING INNOVATION SINCE 1964

#### Donate Blood | Volunteer | Support NYBC

This email transmission and any documents, files or previous email messages attached to it may contain information that is confidential or legally privileged. If you are not the intended recipient or a person responsible for delivering this transmission to the intended recipient, you are hereby notified that you must not read this transmission and that any disclosure, copying, printing, distribution or use of this transmission is strictly prohibited. If you have received this transmission in error, please immediately notify

the sender by telephone or return email and delete the original transmission and its attachments without reading or saving in any manner.

## **RE: NYBC659 PEDV**

From:	Edelmann, Lambert <ledelmann@nybc.org></ledelmann@nybc.org>
То:	Li, Jianrong <li.926@osu.edu>, Du, Lanying <ldu@nybc.org></ldu@nybc.org></li.926@osu.edu>
Cc:	Shibo Jiang (姜世勃) <shibojiang@fudan.edu.cn>, Fang Li <lifang@umn.edu></lifang@umn.edu></shibojiang@fudan.edu.cn>
Sent:	July 24, 2017 4:12:52 PM CDT
Received:	July 24, 2017 4:13:02 PM CDT
Dear Jianrong,	

Thank you for your input.

Thank you, Lambert

From: Li, Jianrong [mailto:li.926@osu.edu] Sent: Monday, July 17, 2017 5:33 PM To: Edelmann, Lambert; Du, Lanying Cc: Shibo Jiang (姜世勃); Fang Li Subject: RE: NYBC659 PEDV

Dear Lambert,

Jianrong

From: Edelmann, Lambert [mailto:LEdelmann@nybc.org] Sent: Thursday, July 13, 2017 10:40 AM To: Du, Lanying Cc: Shibo Jiang (姜世勃); Li, Jianrong; Fang Li Subject: RE: NYBC659 PEDV

Dear Lanying,

Thank you very much for your analysis and including your co-inventors.

But I am really interested in hearing from your co-inventors as well. Thank you very much for your comprehensive analysis.

Best regards, Lambert

From: Du, Lanying Sent: Wednesday, July 12, 2017 6:19 PM To: Edelmann, Lambert Cc: Shibo Jiang (姜世勃); Fang Li; Li, Jianrong Subject: Re: NYBC659 PEDV

Hi Lambert,

I have cc'd our co-inventors in this email in case they have good explanations or suggestions about our application.

Thanks, Lanying





From: Edelmann, Lambert Sent: Wednesday, July 12, 2017 4:54 PM To: Du, Lanying Subject: NYBC659 PEDV

Dear Lanying,


Thanks for getting back to me, Lambert

Lambert Edelmann PhD Director Scientific Business Development

Comprehensive Cell Solutions New York Blood Center

310 East 67<sup>th</sup> Street New York, NY 10065 Phone (office) 212-570-3215

Comprehensive Cell Solutions www.comprehensivecellsolutions.com



#### LIFESAVING INNOVATION SINCE 1964

Donate Blood | Volunteer | Support NYBC

This email transmission and any documents, files or previous email messages attached to it may contain information that is confidential or legally privileged. If you are not the intended recipient or a person responsible for delivering this transmission to the intended recipient, you are hereby notified that you must not read this transmission and that any disclosure, copying, printing, distribution or use of this transmission is strictly prohibited. If you have received this transmission in error, please immediately notify the sender by telephone or return email and delete the original transmission and its attachments without reading or saving in any manner.

#### Re: FACS raw data

From:	Far
To:	Du
Sent:	Jul
Received:	Jul

Fang Li <lifang@umn.edu> Du, Lanying <LDu@nybc.org> July 24, 2017 7:39:09 PM CDT July 24, 2017 7:39:09 PM CDT

is making the figure. you don't need to.

On Mon, Jul 24, 2017 at 5:37 PM, Du, Lanying <<u>LDu@nybc.org</u>> wrote:

Without adding

From: Fang Li <<u>lifang@umn.edu</u>> Sent: Monday, July 24, 2017 6:33 PM To: Du, Lanying Subject: Re: FACS raw data

can you make a figure like the one I sent earlier?

On Mon, Jul 24, 2017 at 4:22 PM, Du, Lanying <<u>LDu@nybc.org</u>> wrote:

\*\*\*\*\*

Fang Li, Ph.D. Associate Professor Department of Pharmacology University of Minnesota Twin Cities <u>612-625-6149</u>, <u>lifang@umn.edu</u> <u>http://www.msi.umn.edu/~lifang</u>

#### LIFESAVING INNOVATION SINCE 1964

#### Donate Blood | Volunteer | Support NYBC

This email transmission and any documents, files or previous email messages attached to it may contain information that is confidential or legally privileged. If you are not the intended recipient or a person responsible for delivering this transmission to the intended recipient, you are hereby notified that you must not read this transmission and that any disclosure, copying, printing, distribution or use of this transmission is strictly prohibited. If you have received this transmission in error, please immediately notify the sender by telephone or return email and delete the original transmission and its attachments without reading or saving in any manner.

\*\*\*\*\*

Fang Li, Ph.D. Associate Professor Department of Pharmacology 

# **Re: FACS method and Legend**

From:		
То:	Du, Lanying <ldu@nybc.org></ldu@nybc.org>	
Cc:	Fang Li <lifang@umn.edu>, &lt;335409787@qq.com&gt;</lifang@umn.edu>	Wanbo TAI
Sent:	July 25, 2017 6:23:39 PM CDT	
Received:	July 25, 2017 6:23:40 PM CDT	
Thanks,		

2017-07-25 18:20 GMT-05:00 Du, Lanying <<u>LDu@nybc.org</u>>:

See below.

Wanbo, check the name of antibodies.

Best,

Lanying



#### LIFESAVING INNOVATION SINCE 1964

#### Donate Blood | Volunteer | Support NYBC

This email transmission and any documents, files or previous email messages attached to it may contain information that is confidential or legally privileged. If you are not the intended recipient or a person responsible for delivering this transmission to the intended recipient, you are hereby notified that you must not read this transmission and that any disclosure, copying, printing, distribution or use of this transmission is strictly prohibited. If you have received this transmission in error, please immediately notify the sender by telephone or return email and delete the original transmission and its attachments without reading or saving in any manner.

# **Re: FACS method and Legend**

From:	Wanbo TAI <335409787@qq.com>	
То:		Du, Lanying <ldu@nybc.org></ldu@nybc.org>
Cc:	Fang Li <lifang@umn.edu>,</lifang@umn.edu>	
Sent:	July 25, 2017 7:05:43 PM CDT	
Received:	July 25, 2017 7:05:58 PM CDT	
The antibody name	e is right.	
发自我的iPhone		
Original		

From:	
Date: Tue, Jul 25, 2017 19:23	
To: Du, Lanying <ldu@nybc.org></ldu@nybc.org>	
Cc: Fang Li <li>fang@umn.edu&gt;,</li>	Wanbo TAI <335409787@qq.com>
Subject: Re: FACS method and Legend	

<u>Tha</u>nks,

#### 2017-07-25 18:20 GMT-05:00 Du, Lanying <<u>LDu@nybc.org</u>>:

See below.

Wanbo, check the name of antibodies.

Best,

Lanying



# LIFESAVING INNOVATION SINCE 1964



This email transmission and any documents, files or previous email messages attached to it may contain information that is confidential or legally privileged. If you are not the intended recipient or a person responsible for delivering this transmission to the intended recipient, you are hereby notified that you must not read this transmission and that any disclosure, copying, printing, distribution or use of this transmission is strictly prohibited. If you have received this transmission in error, please immediately notify the sender by telephone or return email and delete the original transmission and its attachments without reading or saving in any manner.

# Re: Report About The new Advances in (MERS-CoV) research.

From: Du, Lanying <LDu@nybc.org>

To: Dr. Tarek Kapiel <tarekkapiel@hotmail.com>

Cc: Shibo Jiang (姜世勃) <shibojiang@fudan.edu.cn>, Fang Li <lifang@umn.edu>

Sent: October 15, 2017 8:14:49 AM CDT

Received: October 15, 2017 8:19:10 AM CDT

#### Dear Dr. Kapiel,

Thanks for your email request. We have recently reported a new approach on MERS-CoV studies. We have summarized below sentences for your reference.

Feel free to let us know if you need further information.

Best regards,

#### Lanying

Using "neutralizing immunogenicity index" (NII) as a new tool, Du et al (*Nat Commun.* 2016;7:13473) evaluated the neutralizing immunogenicity of different epitopes on the receptor-binding domain (RBD) of Middle East respiratory syndrome (MERS) coronavirus (MERS-CoV) spike protein, and further designed an engineered vaccine with significantly enhanced efficacy against lethal MERS-CoV infection. This new approach may guide rational design of effective subunit vaccines against not only MERS-CoV but also other emerging infectious viruses.

From: Dr. Tarek Kapiel <tarekkapiel@hotmail.com>

Sent: Saturday, October 14, 2017 5:44 AM

**To:** Hotez, Peter Jay; 'Jerome Kim'; moorthyv@who.int; adam\_cockrell@unc.edu; gambottoa@upmc.edu; brennan.klose@abviro.com; brian.walter@regeneron.com; sktseng@UTMB.EDU;

christos.kyratsous@regeneron.com; dcrane@brightonbiotech.com; erik.stemmy@nih.gov;

Gabriel.Defang@med.navy.mil; urban.ramstedt@abviro.com; jcummings@Novavax.com; jmaslow@genels.com;

kmodjarrad@hivresearch.org; Du, Lanying; lellingsworth@Novavax.com; Mary.Kosinski@HHS.GOV;

johnsonreed@niaid.nih.gov; Rick.Bright@hhs.gov; Robin.Robinson@HHS.GOV; SAndreasson@Novavax.com;

thomas.luke@med.navy.mil; munstervj@niaid.nih.gov; wayne\_marasco@dfci.harvard.edu;

J.Farrar@wellcome.ac.uk; sarah.gilbert@ndm.ox.ac.uk; l.enjuanes@cnb.csic.es; hlashuel@qf.org.qa;

malhajri1@sch.gov.qa; b.haagmans@erasmusmc.nl; albert.osterhaus@tiho-hannover.de; mmuteb@kacst.edu.sa; b.haagmans@tiho-hannover.de; mmuteb@kacst.edu.sa; b.haagmans@tiho-hannover.de; mmuteb@kacst.edu.sa; b.haagmans@tiho-hannover.de; b.haagmans@tiho-hannover.de; mmuteb@kacst.edu.sa; b.haagmans@tiho-hannover.de; mmuteb@kacst.edu.sa; b.haagmans@tiho-hannover.de; b.haagmans@tiho-hannover.de; b.haagmans@tiho-hannover.de; b.haagmans@tiho-hannover.de; b.haagmans@tiho-hannover.de; b.haagmans@tiho-hannover.de; b.haagmans@tiho-hannover.de; b.haagmans@tiho-hannover.de; b.haagmans@tiho-hannov

aabinsaeed@moh.gov.sa; azizaa@gmail.com; abdullahm.asiri@moh.gov.sa; aaalnaeem@kfu.edu.sa;

rajhi@kfshrc.edu.sa; askaras@NGHA.MED.SA; ahersi@ksu.edu.sa; amhashem@kau.edu.sa;

arnab.pain@kaust.edu.sa; aalshamsan@ksu.edu.sa; alshammariba2@ngha.med.sa; boudjelalmo@NGHA.MED.SA;

esamazhar@yahoo.com; eyamani@kacst.edu.sa; habdely@gmail.com; halrabiah@KSU.EDU.SA;

hamsa3000@gmail.com; htayeb@kfshrc.edu.sa; balkhyh@hotmail.com; hassanys@hotmail.com;

helriyati@germfree.com; aahershan@jazanu.edu.sa; aahershan@gmail.com; ialjuffali@gmail.com;

kfaleh@ksu.edu.sa; mhemida@kfu.edu.sa; Gomaa55@gmail.com; mmozaini@kfshrc.edu.sa;

mfageeh@kacst.edu.sa; mkuriji@kacst.edu.sa; drmusaad@hotmail.com; omarkasule@yahoo.com;

rhalwani@ksu.edu.sa; rniazy@kacst.edu.sa; wghamdi@kacst.edu.sa; alwaneen@kacst.edu.sa;

yaseenarabi@yahoo.com; haljadhey@KSU.EDU.SA; Habuelizz@ksu.edu.sa; salyahya@kacst.edu.sa; haljohi@kacst.edu.sa; aamalik@kacst.edu.sa; mnassar@kacst.edu.sa; mohsag@yahoo.com; hbatshan@moa.gov.sa;

almuhsen@ksu.edu.sa; dr.alivet@live.com; ihussain@kfshrc.edu.sa; yohaly@shifthealth.com;

alswailem@kacst.edu.sa; wfudah@isdb.org; asallam@isdb.org; Jean-Louis Excler; cho@genels.com; In Kyu Yoon; jinyoung09.choi@samsung.com; jiyoung.min@ip-korea.org; Manki Song; msjeong@genels.com; park@genels.com; Thomas.Hesterkamp@helmholtz-hzi.de; sutter@micro.vetmed.uni-muenchen.de; Michael.Muehlebach@pei.de; shibojiang@fudan.edu.cn; zhanglinqi@tsinghua.edu.cn; cdelvecchio@shifthealth.com; rafick.sekaly@case.edu; RWiley@shifthealth.com

Subject: Report About The new Advances in (MERS-CoV) research.

# Dear respected Professors,

I am writing a report about the new research published recently entitled: "Identification of diverse viruses in upper respiratory samples in dromedary camels from United Arab Emirates" to be published on <u>www.scidev.net</u> website. <u>http://journals.plos.org/plosone/article?id=10.1371/journal.pone.0184718</u>

#### http://www.natureasia.com/en/nmiddleeast/article/10.1038/nmiddleeast.2017.141?WT .ec\_id=NMIDDLEEAST-20171005

It will be my pleasure to add your comment about the implications of the new approach of metagenomics and the new advances tools on the Middle East respiratory syndrome coronavirus (MERS-CoV) research.

Thank you in advance, Best of luck, Tarek

Assistant Professor, Biology Department, Faculty of Arts and Science, Al-Baha University, Baljurashy, Kingdom of Saudi Arabia <u>Cairo University Scholars</u> \* <u>About me</u> \* <u>Linkedin</u> \* <u>Facebook</u> \* <u>Twitter</u> \* <u>Academia</u>

Dr. Tarek Kapiel

#### LIFESAVING INNOVATION SINCE 1964

#### Donate Blood | Volunteer | Support NYBC

This email transmission and any documents, files or previous email messages attached to it may contain information that is confidential or legally privileged. If you are not the intended recipient or a person responsible for delivering this transmission to the intended recipient, you are hereby notified that you must not read this transmission and that any disclosure, copying, printing, distribution or use of this transmission is strictly prohibited. If you have received this transmission in error, please immediately notify the sender by telephone or return email and delete the original transmission and its attachments without reading or saving in any manner.

# "Fls and sDPP4"

From:	Tseng, Chien-Te K. <sktseng@utmb.edu></sktseng@utmb.edu>
То:	Shibo Jiang (姜世勃) <shibojiang@fudan.edu.cn></shibojiang@fudan.edu.cn>
Cc:	Fang Li <lifang@umn.edu></lifang@umn.edu>
Sent:	November 19, 2017 9:09:01 AM CST
Received:	November 19, 2017 9:09:07 AM CST
Hi, Shibo,	

We have recently

and feel that you might be interested in working

together.

Best, Kent

#### Re: 422 spike sequence

From:	Fang Li <lifang@umn.edu></lifang@umn.edu>
To:	zlshi <zlshi@wh.iov.cn></zlshi@wh.iov.cn>
Sent:	February 10, 2018 4:59:31 PM CST
Received:	February 10, 2018 4:59:31 PM CST

Thanks, Zhengli. I will let Ralph know.

Best, Fang

On Fri, Feb 9, 2018 at 8:09 PM, zlshi <zlshi@wh.iov.cn> wrote: Dear Fang,

There should no problem if there is not too much overlapping with our work. I suppose that he want to

We have stop here for the moment. I would encourge him to

have a try.

Best regards, Zhengli,

SHI Zhengli, Ph. D Senior Scientist & Professor Wuhan Institute of Virology, Chinese Academy of Sciences 44 Xiao Hong Shan 430071 Wuhan, Hubei China Tel & Fax: (0086) 27 87197240 Email: zlshi@wh.iov.cn

From: Fang Li Date: 2018-02-10 01:22 To: Zhengli Shi Subject: 422 spike sequence Dear Zhengli,

I just talked to Ralph Baric on the phone. I mentioned to him about your recent work currently under review at JVI. He asked whether he could get the sequence of the

that is

I said that I would need to check with you. Please let me know what you think.

Thanks, Fang

\*\*\*\*\*

Fang Li, Ph.D. Associate Professor Department of Veterinary and Biomedical Sciences University of Minnesota Twin Cities 612-625-6149, lifang@umn.edu

Fang Li, Ph.D. Associate Professor Department of Veterinary and Biomedical Sciences University of Minnesota Twin Cities 612-625-6149, <u>lifang@umn.edu</u> <u>http://www.msi.umn.edu/~lifang</u>

# Re: Fw: JVI00116-18 Decision Letter

From:	Fang Li <lifang@umn.edu></lifang@umn.edu>
To:	石正丽 <zlshi@wh.iov.cn></zlshi@wh.iov.cn>
Cc:	
Sent:	February 21, 2018 8:10:52 PM CST
Received:	February 21, 2018 8:10:52 PM CST
Dear Zhengli,	
Yes, we have the an	tibodies and will start testing them.
Cheers, Fang	
On Wed, Feb 21, 20 Dear Fang,	018 at 7:24 PM, 石正丽 < <u>zlshi@wh.iov.cn</u> > wrote:
	lowing email from JVI editor. It is a very positive decision. The major comment is on the we need to conduct additional experiments. I suppose your have MERS-CoV antibody ly.
pleas	se address the comments appropriately, thanks.
Best regards, Zhengli,	
原始邮件 发件人:asm@n	
	3-02-22 00:18:42 (星期四)
·····································	
	5-18 Decision Letter
Prof. Zheng-Li Wuhan Institute 44 Xiao Hong S Wuhan, Hubei China	e of Virology, Chinese Academy of Sciences Shan
Re: JVI00116-1 MERS coronav	8 (Discovery of novel bat coronaviruses in south China that use the same receptor as irus)
Dear Prof. Zher	ng-Li Shi:
	find the comments of the reviewers. Both reviewers viewed your findings as significant worthy of publication in JVI. Yet they did have several comments aimed at improving t.

. If you cannot remember your password, click the "Can't remember your password?" link and follow the instructions on the screen. Go to Author Tasks and click the appropriate manuscript title to begin the resubmission process. The information that you entered when you first submitted the paper will be displayed. Please update the information as necessary. Provide point-by-point responses to the issues raised by the reviewers in a file named "Response to Reviewers," not in your cover letter. Specify with page and line numbers where in the revised manuscript the revisions have been made. If you perform additional experiments in response to the reviewers' comments, we expect that the results of those experiments will be incorporated into the body of the manuscript and NOT submitted as supplemental data, except as allowed by the Instructions to Authors.

Please return the manuscript within 60 days; if you cannot complete the modification within this time period, please contact me. If you do not wish to modify the manuscript and prefer to submit it to another journal, please notify me of your decision immediately so that the manuscript may be formally withdrawn from consideration by Journal of Virology.

To avoid unnecessary delay in publication should your modified manuscript be accepted, it is important that you upload all of your native files (i.e., not a single PDF) and that all elements meet the technical requirements for production. I strongly recommend that you check your digital images using the Rapid Inspector tool at <a href="http://rapidinspector.cadmus.com/RapidInspector/zmw/">http://rapidinspector.cadmus.com/RapidInspector/zmw/</a>

The ASM Journals program strives for constant improvement in our submission and publication process. Please tell us how we can improve your experience by taking this quick <u>Author Survey</u>.

Authors who choose open access will be assessed an article processing charge (APC). For a corresponding author who is an active member of ASM at the Contributing or Premium level, the APC is \$2,300 (subject to change without notice). For a nonmember or Supporting member corresponding author, the APC is \$3,150 (subject to change without notice). (Note: Payment of this fee is not necessary to meet the NIH requirement for authors to make their accepted manuscripts publicly available within 12 months. Primary research published in ASM journals is automatically deposited in PubMed Central 6 months after publication.)

Authors who do not choose open access and whose research was supported by grants, special funds (including departmental and institutional), or contracts (including governmental) or whose research was done as part of their official duties (government or corporate, etc.) are required to pay page charges (based on the number of typeset pages, including illustrations, in the article). Page charges (subject to change without notice) will be assessed at \$80 per typeset page for a corresponding author who is such an ASM member or \$160 per typeset page for a nonmember or Supporting member corresponding author. If the research was not supported, you may send a request for a waiver of page charges to the Director, Journals. For more details, including types of articles not charged, see the Instructions to Authors.

To offset the costs associated with publishing journal article supplemental material, ASM charges a flat fee for authors who wish to publish supplemental material as an adjunct to their published article. The fee (subject to change without notice) is \$210 for a Contributing or Premium member corresponding author or \$320 for a nonmember or Supporting member corresponding author, with a limit of 10 supplemental files per article. (Exceptions: Minireviews and Commentaries are exempt from this fee.)

Nonmember corresponding authors may join ASM at any level except the Supporting member level to obtain discounts on publication fees, and corresponding authors who are Supporting members may change their membership level by contacting customer service at <u>Service@asmusa.org</u>. Former members who wish to renew their membership at the same level may do so <u>online</u>.

PLEASE NOTE: For its primary-research journals, ASM posts online PDF versions of manuscripts that have been peer reviewed and accepted but not yet copyedited. This feature is called "JVI Accepts" and is accessible from the Journals website. The manuscripts are published online as soon as possible after acceptance, on a weekly basis, before the copyedited, typeset versions are published. They are posted "As Is" (i.e., as submitted by the authors at the modification stage), and corrections/changes are NOT accepted. Accordingly, there may be differences between the JVI Accepts version and the final, typeset version. The manuscripts remain listed on the JVI Accepts page until the final, typeset versions are published, at which point they are removed from the JVI Accepts page. Any supplemental material intended, and accepted, for publication is not posted until publication of the final, typeset article.

# If you are interested in providing an illustration, related to this manuscript, for the cover of JVI, contact Dr. Stacey Schultz-Cherry at <u>Stacey.Schultz-Cherry@StJude.org</u> for details.

Thank you for submitting your paper to JVI.

Sincerely, Tom Gallagher Editor, Journal of Virology

Reviewer comments:

Fang Li, Ph.D. Associate Professor Department of Veterinary and Biomedical Sciences University of Minnesota Twin Cities 612-625-6149, <u>lifang@umn.edu</u> <u>http://www.msi.umn.edu/~lifang</u>

#### Re: FW: New 2b spike sequence

From:	Fang Li <lifang@umn.edu></lifang@umn.edu>
То:	Baric, Ralph S <rbaric@email.unc.edu></rbaric@email.unc.edu>
Sent:	February 21, 2018 8:42:35 PM CST
Received:	February 21, 2018 8:42:35 PM CST
II'D 1 1	

Hi Ralph,

Thanks for the message.

By the way, I would like to submit the protease manuscript this weekend or early next week. Do you have comments on the manuscript?

Best, Fang

On Tue, Feb 20, 2018 at 2:17 PM, Baric, Ralph S <<u>rbaric@email.unc.edu</u>> wrote:

Hi Fang, Nice talking with you last week. The	sequence below. Let me know what you think.
ralph	

From: Anthony, Simon J. [mailto:sja2127@cumc.columbia.edu]
Sent: Monday, February 13, 2017 5:07 PM
To: Baric, Ralph S <<u>rbaric@email.unc.edu</u>>; Menachery, Vineet D <<u>vineet@email.unc.edu</u>>; Yount, Boyd L Jr
<<u>byount@email.unc.edu</u>>
Cc: Jonna Mazet <<u>jkmazet@ucdavis.edu</u>>; Tracey Goldstein <<u>tgoldstein@ucdavis.edu</u>>; Kirsten Gilardi
<<u>kvgilardi@ucdavis.edu</u>>
Subject: New 2b spike sequence

Dear Ralph -

Thanks again for the call today. Per our discussion, here is a new spike sequence for you to evaluate. I think you'll like this one as it is SARS-like. :o)

I am therefore Cc-ing Kirsten

Gilardi as she leads all field activities there for UC Davis and was responsible for the collection of these samples.

Simon J Anthony, D.Phil Assistant Professor, Department of Epidemiology Center for Infection and Immunity, Columbia University

<u>722 West 168th Street, 17th Floor</u> NY, NY, 10032

Email: sja2127@cumc.columbia.edu

Office: <u>212-342-0558</u>

Fang Li, Ph.D. Associate Professor Department of Veterinary and Biomedical Sciences University of Minnesota Twin Cities 612-625-6149, <u>lifang@umn.edu</u> <u>http://www.msi.umn.edu/~lifang</u>

## Re: Fw: JVI00116-18 Decision Letter

From:	
To:	石正丽 <zlshi@wh.iov.cn></zlshi@wh.iov.cn>
Cc:	Fang Li <lifang@umn.edu></lifang@umn.edu>
Sent:	February 21, 2018 11:39:42 PM CST
Received:	February 21, 2018 11:39:44 PM CST
Dear Prof. Shi	

Yes, I am working on the pseudovirus test and modifying the draft according to the comments. I will get them ready as soon as possible.

Best,

On Wed, Feb 21, 2018 at 7:24 PM, 石正丽 <<u>zlshi@wh.iov.cn</u>> wrote:

Dear Fang,

Please see the following email from JVI editor. It is a very positive decision. The major comment is on the pseudovirus and we need to conduct additional experiments. I suppose your have MERS-CoV antibody and can do it easily.

please address the comments appropriately, thanks.

Best regards, Zhengli,

> -----原始邮件-----发件人:<u>asm@msubmit.net</u> 发送时间:2018-02-22 00:18:42 (星期四) 收件人: <u>zlshi@wh.iov.cn</u> 抄送: 主题: JVI00116-18 Decision Letter

Prof. Zheng-Li Shi Wuhan Institute of Virology, Chinese Academy of Sciences 44 Xiao Hong Shan Wuhan, Hubei 430071 China

Re: JVI00116-18 (Discovery of novel bat coronaviruses in south China that use the same receptor as MERS coronavirus)

Dear Prof. Zheng-Li Shi:

Below you will find the comments of the reviewers. Both reviewers viewed your findings as significant to the field and worthy of publication in JVI. Yet they did have several comments aimed at improving your manuscript.

#### To submit your modified manuscript, log onto the eJP submission site at

. If you cannot remember your password, click the "Can't remember your password?" link and follow the instructions on the screen. Go to Author Tasks and click the appropriate manuscript title to begin the resubmission process. The information that you entered when you first submitted the paper will be displayed. Please update the information as necessary. Provide point-by-point responses to the issues raised by the reviewers in a file named "Response to Reviewers," not in your cover letter. Specify with page and line numbers where in the revised manuscript the revisions have been made. If you perform additional experiments in response to the reviewers' comments, we expect that the results of those experiments will be incorporated into the body of the manuscript and NOT submitted as supplemental data, except as allowed by the Instructions to Authors.

Please return the manuscript within 60 days; if you cannot complete the modification within this time period, please contact me. If you do not wish to modify the manuscript and prefer to submit it to another journal, please notify me of your decision immediately so that the manuscript may be formally withdrawn from consideration by Journal of Virology.

To avoid unnecessary delay in publication should your modified manuscript be accepted, it is important that you upload all of your native files (i.e., not a single PDF) and that all elements meet the technical requirements for production. I strongly recommend that you check your digital images using the Rapid Inspector tool at <a href="http://rapidinspector.cadmus.com/RapidInspector/zmw/">http://rapidinspector.cadmus.com/RapidInspector/zmw/</a>

The ASM Journals program strives for constant improvement in our submission and publication process. Please tell us how we can improve your experience by taking this quick <u>Author Survey</u>.

Authors who choose open access will be assessed an article processing charge (APC). For a corresponding author who is an active member of ASM at the Contributing or Premium level, the APC is \$2,300 (subject to change without notice). For a nonmember or Supporting member corresponding author, the APC is \$3,150 (subject to change without notice). (Note: Payment of this fee is not necessary to meet the NIH requirement for authors to make their accepted manuscripts publicly available within 12 months. Primary research published in ASM journals is automatically deposited in PubMed Central 6 months after publication.)

Authors who do not choose open access and whose research was supported by grants, special funds (including departmental and institutional), or contracts (including governmental) or whose research was done as part of their official duties (government or corporate, etc.) are required to pay page charges (based on the number of typeset pages, including illustrations, in the article). Page charges (subject to change without notice) will be assessed at \$80 per typeset page for a corresponding author who is such an ASM member or \$160 per typeset page for a nonmember or Supporting member corresponding author. If the research was not supported, you may send a request for a waiver of page charges to the Director, Journals. For more details, including types of articles not charged, see the Instructions to Authors.

To offset the costs associated with publishing journal article supplemental material, ASM charges a flat fee for authors who wish to publish supplemental material as an adjunct to their published article. The fee (subject to change without notice) is \$210 for a Contributing or Premium member corresponding author or \$320 for a nonmember or Supporting member corresponding author, with a limit of 10 supplemental files per article. (Exceptions: Minireviews and Commentaries are exempt from this fee.)

Nonmember corresponding authors may join ASM at any level except the Supporting member level to

obtain discounts on publication fees, and corresponding authors who are Supporting members may change their membership level by contacting customer service at <u>Service@asmusa.org</u>. Former members who wish to renew their membership at the same level may do so <u>online</u>.

PLEASE NOTE: For its primary-research journals, ASM posts online PDF versions of manuscripts that have been peer reviewed and accepted but not yet copyedited. This feature is called "JVI Accepts" and is accessible from the Journals website. The manuscripts are published online as soon as possible after acceptance, on a weekly basis, before the copyedited, typeset versions are published. They are posted "As Is" (i.e., as submitted by the authors at the modification stage), and corrections/changes are NOT accepted. Accordingly, there may be differences between the JVI Accepts version and the final, typeset version. The manuscripts remain listed on the JVI Accepts page until the final, typeset versions are published, at which point they are removed from the JVI Accepts page. Any supplemental material intended, and accepted, for publication is not posted until publication of the final, typeset article.

# If you are interested in providing an illustration, related to this manuscript, for the cover of JVI, contact Dr. Stacey Schultz-Cherry at <u>Stacey.Schultz-Cherry@StJude.org</u> for details.

Thank you for submitting your paper to JVI.

Sincerely, Tom Gallagher Editor, Journal of Virology

Reviewer comments:

Reviewer #1 (Comments for the Author):





## Re: Guest Editor on a Special Issue "MERS-CoV (Coronaviruses)"

From:	Fang Li <lifang@umn.edu></lifang@umn.edu>
To:	Allison Yang/MDPI AG <allison.yang@mdpi.com></allison.yang@mdpi.com>
Cc:	LDu@nybc.org, Liu, Shan-Lu <liu.6244@osu.edu>, Eric Freed <efreed@mail.nih.gov>, viruses@mdpi.com</efreed@mail.nih.gov></liu.6244@osu.edu>
Sent:	March 5, 2018 1:49:56 PM CST
Received:	March 5, 2018 1:49:56 PM CST

Dear Allison and Shan-Lu,

Thanks for giving Lanying and me the opportunity to guest edit this special issue on MERS coronavirus. We will try our best to make this issue reflect the cutting edge progress of the field. As the first step, we will draft the summary in the next week or so.

Best, Fang

On Sun, Mar 4, 2018 at 11:58 PM, Allison Yang/MDPI AG <<u>allison.yang@mdpi.com</u>> wrote: Dear Fang and Lanying (if I may),

We are pleased you are willing to guest edit this special issue. I would like to follow-up on Shan-Lu's email and give you a few more details about the process:

1. The first step would be to set-up the website of the special issue. In order to do that we would need a brief introduction to describe the aims and scope of the issue, a list of key words and details about the Guest Editor. Please find attached a form with the required details and some examples here:

http://www.mdpi.com/journal/viruses/special\_issues/smallpox40 http://www.mdpi.com/journal/viruses/special\_issues/hiv\_vaccines

Please also specify the exact title and the deadline for submissions (normally we allow 6-9 months).

2. Once the website is ready, we start the promotion as described by Shan-Lu in his previous email. If you are planning to attend a conference relevant to the topic of the special issue, we can produce a flyer for the special issue and offer a discount for all the participants of that conference, in case you want to invite people to contribute. It worked well in other occasions.

All the 'nitty-gritty' part of the process will be handled by in-house editors: inviting reviewers, sending reminders, collecting review reports, sending papers for revisions, then sending revised papers back to reviewers, etc. The GE approves each submitted paper and proposed reviewers before the papers are sent out for review.

However, we are open to organize the process as you wish, if the described outline does not work for you.

Look forward to hearing from you.

Kind regards, Allison

MDPI AG Viruses Editorial Office St. Alban-Anlage 66, 4052 Basel, Switzerland Tel.: <u>+41 61 683 77 34</u>; Fax: <u>+41 61 302 89 18</u> E-Mail: <u>viruses@mdpi.com</u> <u>http://www.mdpi.com/journal/viruses/</u>

On 3/5/2018 11:35 AM, Liu, Shan-Lu wrote: Dear Fang and Lanying:

Thank you so much for agreeing to be the Guest Editors of the special issue of "MERS-CoV (Coronaviruses)".

Below please find some basic information. \*//\*Allison will send you more detailed information.

\*/What Does a Guest Editor Do?/\* Most of the work flow involved in running the special issue will be handled by the editorial office, so the work load for you would not be heavy. Below is a list of the primary responsibilities of a Guest Editor:

1. Preparing a short summary (about 150 words) and keywords to introduce this issue to authors and readers. See here<<u>http://www.mdpi.com/journal/viruses/special\_issues</u>> for current Special Issues (noting that many are still open and will gather further papers in the coming months);

2. Inviting leading investigators in the field to contribute articles (the /Viruses/ editorial office will also solicit some papers, in consultation with you);

3. Pre-checking new submissions before review, and later making the final decision as to whether a paper is acceptable or not after peer review and author's revision;

4. If the opportunity arises, promoting the Special Issue when attending conferences.

\*//\*

\*/What Do You Get out of It? /\*Our Guest Editors tend to enjoy the experience, and it will give you a sample of editing at a journal without having to make the normal full commitment. Having seen how papers are viewed at the editorial level, I have personally learned a lot about how to write and present work to help it get noticed. As Guest Editor you are able to invite up to five papers that will qualify for a waiver of the Article Processing Charges (APC). Finally, also from my current situation submitting my dossier for tenure, the exposure and experience look good to the tenure committee.

/Viruses/is a fully open access journal, with a current Impact Factor of 3.465. The Article Processing Charge (APC) for accepted papers is CHF 1500. For papers submitted after 1 January 2018, an APC of CHF 1600 will apply. Please feel free to let me know if you have any questions. I hope you will agree to participate in the project. I think it could be a great experience and I look forward to working with you.

\*Here's How We Typically Run Our Special Issues \*

Usually we set the submission deadline at 6 months past the initiation of the Special Issue (so if we initiated the special issue now, the submission deadline would be around April 2018).

The Guest Editor invites a select group of the top people in the field who may contribute a paper. The editorial office also prepares a Special Issue (SI) announcement that they email to a selected, but somewhat broader group of people active in the field. The announcement and the email list are prepared in consultation with the Guest Editor (GE). We thus receive articles from authors who were specifically invited by the GE and articles submitted in response to the SI announcement.

As you might imagine, the quality of articles that we get from direct GE invites is usually higher than that of the unsolicited articles, so we encourage GEs to invite as many of the best people as possible.

If you would prefer limiting your SI to authors you specifically invite, we will not send out a SI announcement. Ideally, we would like to have at least 10 articles per SI (some have had many more); a minimum of five is required to constitute a SI.

Because Viruses is an open-access journal, it is free for everyone and there is no subscription fee. The journal thus needs to charge an article processing charge for some of its articles. The journal allows five articles per SI to be published free of charge (including an article from the GE if he/she chooses to contribute); the remaining articles incur an article processing fee.

Shan-Lu

ignature\_70484252

Shan-Lu Liu, M.D., Ph.D.

Professor

Director, Viruses and Emerging Pathogens Program, Infectious Diseases Institute

Investigator, Center for Retrovirus Research

Department of Veterinary Biosciences

The Ohio State University

1900 Coffey Rd, Room 480 VMAB

Columbus, Ohio 43210

Phone: (614) 292-8690

Fax: (614) 292-6473

Email: <u>liu.6244@osu.edu</u><mailto:<u>liu.6244@osu.edu</u>>; <u>shan-lu.liu@osumc.edu</u><mailto:<u>shan-lu.liu@osumc.edu</u>>

Fang Li, Ph.D. Associate Professor Department of Veterinary and Biomedical Sciences University of Minnesota Twin Cities 612-625-6149, <u>lifang@umn.edu</u> <u>http://www.msi.umn.edu/~lifang</u>

## shipment of human and bat cathepsin L

From: Fang Li <lifang@umn.edu< th=""></lifang@umn.edu<>
---

To:Ralph Baric <rbaric@email.unc.edu>,Sent:March 5, 2018 3:40:13 PM CST

Received: March 5, 2018 3:40:13 PM CST

Hi Ralph,

My just purified the cathepsin L from humans and bats. We can send you 0.5 mg each in the activated form. Please let know your shipping address, and he can ship the proteins out this week.

Also, thanks for your comments on the protease manuscript. They are very helpful. I will try to submit it to JVI tomorrow.

Best, Fang --Fang Li, Ph.D. Associate Professor Department of Veterinary and Biomedical Sciences University of Minnesota Twin Cities 612-625-6149, <u>lifang@umn.edu</u> <u>http://www.msi.umn.edu/~lifang</u>

# RE: shipment of human and bat cathepsin L

From:	Baric, Ralph S <rbaric@email.unc.edu></rbaric@email.unc.edu>
To:	Fang Li <lifang@umn.edu>,</lifang@umn.edu>
Cc:	Dinnon, Kenneth Harold III <kdinnon@email.unc.edu>, Sims, Amy C <sims0018@email.unc.edu></sims0018@email.unc.edu></kdinnon@email.unc.edu>
Sent:	March 5, 2018 4:23:00 PM CST
Received:	March 5, 2018 4:23:03 PM CST

Ralph S. Baric, Professor University of North Carolina at Chapel Hill Gillings School of Global Public Health Department of Epidemiology 3304 Hooker Research Building 135 Dauer Drive 2101 McGavran-Greenberg Hall, CB #7435 Chapel Hill, NC 27599-7435 (919) 966-7430 919-966-3895

Amy, did I get this right? ralph From: Fang Li [mailto:lifang@umn.edu] Sent: Monday, March 5, 2018 4:40 PM To: Baric, Ralph S <rbaric@email.unc.edu>; Subject: shipment of human and bat cathepsin L

Hi Ralph,

My just purified the cathepsin L from humans and bats. We can send you 0.5 mg each in the activated form. Please let know your shipping address, and he can ship the proteins out this week.

Also, thanks for your comments on the protease manuscript. They are very helpful. I will try to submit it to JVI tomorrow.

Best,

Fang

Fang Li, Ph.D. Associate Professor Department of Veterinary and Biomedical Sciences University of Minnesota Twin Cities 612-625-6149, <u>lifang@umn.edu</u> <u>http://www.msi.umn.edu/~lifang</u>

# Re: shipment of human and bat cathepsin L

From:Sims, Amy C <sims0018@email.unc.edu>To:Baric, Ralph S <rbaric@email.unc.edu>, Fang Li <lifang@umn.edu>,Cc:Dinnon, Kenneth Harold III <kdinnon@email.unc.edu>Sent:March 5, 2018 4:27:22 PM CSTReceived:March 5, 2018 4:27:25 PM CST

Hi Fang,

Can you please use this address instead?? I am not sure what some of the phone numbers are below and Ralph has mixed at least two addresses which is sure to confuse Fedex!

Thank you very much!! Amy

Ralph Baric/Amy Sims UNC Chapel Hill 135 Dauer Drive 3109 Hooker Research Center Chapel Hill, NC 27599-7435 919 966 7991 Amy's Office number

Thank you very much !! Amy

From: "Baric, Ralph S" <rbaric@email.unc.edu> Date: Monday, March 5, 2018 at 5:23 PM To: Fang Li <lifang@umn.edu>, Cc: Kenneth Dinnon <kdinnon@email.unc.edu>, "Sims, Amy C" <sims0018@email.unc.edu> Subject: RE: shipment of human and bat cathepsin L

Ralph S. Baric, Professor University of North Carolina at Chapel Hill Gillings School of Global Public Health Department of Epidemiology 3304 Hooker Research Building 135 Dauer Drive 2101 McGavran-Greenberg Hall, CB #7435 Chapel Hill, NC 27599-7435 (919) 966-7430 919-966-3895

Amy, did I get this right? ralph From: Fang Li [mailto:lifang@umn.edu] Sent: Monday, March 5, 2018 4:40 PM To: Baric, Ralph S <rbaric@email.unc.edu>; Subject: shipment of human and bat cathepsin L

Hi Ralph,

My just purified the cathepsin L from humans and bats. We can send you 0.5 mg each in the activated form. Please let know your shipping address, and he can ship the proteins out this week.

Also, thanks for your comments on the protease manuscript. They are very helpful. I will try to submit it to JVI tomorrow.

Best,

Fang ---

Fang Li, Ph.D. Associate Professor Department of Veterinary and Biomedical Sciences University of Minnesota Twin Cities 612-625-6149, <u>lifang@umn.edu</u> <u>http://www.msi.umn.edu/~lifang</u>

# Re: Pre-submission inquiry

From:Liu, Shan-Lu <liu.6244@osu.edu>To:Maged Gomaa Hemida <mhemida@kfu.edu.sa>Cc:viruses@mdpi.com, Allison Yang/MDPI AG <allison.yang@mdpi.com>, Fang Li<br/>Sent:March 9, 2018 3:54:48 PM CSTReceived:March 9, 2018 3:54:54 PM CST

A special issue on MERC-CoV is actually coming soon. Please contact the journal and also editors of this special issue copied.

Thanks.

THE OHIO STATE UNIVERSITY

Shan-Lu Liu, M.D., Ph.D. Professor Director, Viruses and Emerging Pathogens Program Infectious Diseases Institute Center for Retrovirus Research Department of Veterinary Biosciences, Microbial Infection and Immunity, and Microbiology The Ohio State University 1900 Coffey Rd, Room 480 VMAB Columbus, Ohio 43210 Phone: (614) 292-8690 Fax: (614) 292-6473 Email: <u>liu.6244@osu.edu</u>; <u>shan-lu.liu@osumc.edu</u>

From: Maged Gomaa Hemida <mhemida@kfu.edu.sa>
Date: Friday, March 9, 2018 at 4:48 PM
To: "Liu, Shan-Lu" <liu.6244@osu.edu>
Subject: Pre-submission inquiry

Dear Prof. Liu,

I wounder if a review article titles (Current advances in MERS-CoV/human/animal interaction) would be of interest to the Viruses journal?

Looking forward to hearing from you.

Regards,

Maged

#### **Re: Pre-submission inquiry**

From:	Allison Yang/MDPI AG <allison.yang@mdpi.com></allison.yang@mdpi.com>
To:	Maged Gomaa Hemida <mhemida@kfu.edu.sa></mhemida@kfu.edu.sa>
Cc:	Liu, Shan-Lu <liu.6244@osu.edu>, viruses@mdpi.com, Fang Li <lifang@umn.edu>, Du, Lanying <ldu@nybc.org></ldu@nybc.org></lifang@umn.edu></liu.6244@osu.edu>
Sent:	March 9, 2018 8:13:06 PM CST
Received:	March 9, 2018 8:13:16 PM CST

Dear Maged,

We are pleased to know you are interested in the special issue. The website of this Special Issue will be ready in couple of days. I will contact you once the website ready and instruct you how to submit your paper in this special issue. Does that sound OK?

You could have a look at the Instructions for Authors on the following website to prepare your paper: http://www.mdpi.com/journal/viruses/instructions.

Thank you again, Feel free to contact me if you have any questions.

Best wishes, Allison

On 3/10/2018 6:24 AM, Maged Gomaa Hemida wrote:

Dear Editors,

Is it still possible to consider this article in this special issue. It is ready for submission.

Please advice

Regards

Maged

-----

\*From:\* Liu, Shan-Lu <liu.6244@osu.edu>

\*Sent:\* March 10, 2018 12:54:48 AM

\*To:\* Maged Gomaa Hemida

\*Cc:\* viruses@mdpi.com; Allison Yang/MDPI AG; Fang Li; Du, Lanying

\*Subject:\* Re: Pre-submission inquiry

A special issue on MERC-CoV is actually coming soon. Please contact the journal and also editors of this special issue copied.

Thanks.

cid:image001.png@01D3AAF8.8AA7CB20

Shan-Lu Liu, M.D., Ph.D.

#### Professor

Director, Viruses and Emerging Pathogens Program

Infectious Diseases Institute

Center for Retrovirus Research

Department of Veterinary Biosciences, Microbial Infection and Immunity, and Microbiology

The Ohio State University

1900 Coffey Rd, Room 480 VMAB

Columbus, Ohio 43210

Phone: (614) 292-8690

Fax: (614) 292-6473

Email: liu.6244@osu.edu <mailto:liu.6244@osu.edu>; shan-lu.liu@osumc.edu <mailto:shan-lu.liu@osumc.edu>

\*From: \*Maged Gomaa Hemida <mhemida@kfu.edu.sa> \*Date: \*Friday, March 9, 2018 at 4:48 PM \*To: \*"Liu, Shan-Lu" <liu.6244@osu.edu> \*Subject: \*Pre-submission inquiry

Dear Prof. Liu,

I wounder if a review article titles (Current advances in MERS-CoV/human/animal interaction) would be of interest to the Viruses journal?

Looking forward to hearing from you.

Regards,

Maged

#### Re: Pre-submission inquiry

From:	Maged Gomaa Hemida <mhemida@kfu.edu.sa></mhemida@kfu.edu.sa>
To:	Allison Yang/MDPI AG <allison.yang@mdpi.com></allison.yang@mdpi.com>
Cc:	Liu, Shan-Lu <liu.6244@osu.edu>, viruses@mdpi.com, Fang Li <lifang@umn.edu>, Du, Lanying <ldu@nybc.org></ldu@nybc.org></lifang@umn.edu></liu.6244@osu.edu>
Sent:	March 10, 2018 2:47:13 AM CST
Received:	March 10, 2018 3:07:53 AM CST

Dear Dr. Yang,

Many thanks for your positive response. I really appreciate that. Please keep me posted.

Regards,

Maged

From: Allison Yang/MDPI AG <allison.yang@mdpi.com> Sent: March 10, 2018 5:13 AM To: Maged Gomaa Hemida Cc: Liu, Shan-Lu; viruses@mdpi.com; Fang Li; Du, Lanying Subject: Re: Pre-submission inquiry

Dear Maged,

We are pleased to know you are interested in the special issue. The website of this Special Issue will be ready in couple of days. I will contact you once the website ready and instruct you how to submit your paper in this special issue. Does that sound OK?

You could have a look at the Instructions for Authors on the following website to prepare your paper: http://www.mdpi.com/journal/viruses/instructions.

Thank you again, Feel free to contact me if you have any questions.

Best wishes, Allison

On 3/10/2018 6:24 AM, Maged Gomaa Hemida wrote:

Dear Editors,

Is it still possible to consider this article in this special issue. It is ready for submission.

Please advice

Regards

Maged

\_\_\_\_\_

\*From:\* Liu, Shan-Lu <liu.6244@osu.edu> \*Sent:\* March 10, 2018 12:54:48 AM \*To:\* Maged Gomaa Hemida \*Cc:\* viruses@mdpi.com; Allison Yang/MDPI AG; Fang Li; Du, Lanying \*Subject:\* Re: Pre-submission inquiry

- · · ·

A special issue on MERC-CoV is actually coming soon. Please contact the journal and also editors of this special issue copied.

Thanks.

cid:image001.png@01D3AAF8.8AA7CB20

Shan-Lu Liu, M.D., Ph.D.

Professor

Director, Viruses and Emerging Pathogens Program

Infectious Diseases Institute

Center for Retrovirus Research

Department of Veterinary Biosciences, Microbial Infection and Immunity, and Microbiology

The Ohio State University

1900 Coffey Rd, Room 480 VMAB

Columbus, Ohio 43210

Phone: (614) 292-8690

Fax: (614) 292-6473

Email: liu.6244@osu.edu <mailto:liu.6244@osu.edu>; shan-lu.liu@osumc.edu <mailto:shan-lu.liu@osumc.edu>

\*From: \*Maged Gomaa Hemida <mhemida@kfu.edu.sa> \*Date: \*Friday, March 9, 2018 at 4:48 PM \*To: \*"Liu, Shan-Lu" <liu.6244@osu.edu> \*Subject: \*Pre-submission inquiry

Dear Prof. Liu,

I wounder if a review article titles (Current advances in MERS-CoV/human/animal interaction) would be of interest to the Viruses journal?

Looking forward to hearing from you.

Regards,

Maged

## [Viruses] Special Issue "MERS-CoV " Website Is Ready

From:	Allison Yang/MDPI AG <allison.yang@mdpi.com></allison.yang@mdpi.com>
То:	Fang Li <li>fang@umn.edu&gt;, Du, Lanying <ldu@nybc.org></ldu@nybc.org></li>
Cc:	viruses@mdpi.com
Sent:	March 12, 2018 10:28:30 PM CDT
Received:	March 12, 2018 10:28:35 PM CDT
Attachments:	MERS-CoV - planned papers.xlsx

Dear Fang, dear Lanying,

The website is ready. You can access it at http://www.mdpi.com/journal/viruses/special\_issues/MERS\_CoV Please let us know if everything looks fine.

I would like to confirm with you if you are planning to send some personal invitations to some colleagues to contribute to the Special Issue (Do you have already a list of people you would like to invite yourself?). If so, would you please fill in the document attached with their names and email addresses. You may start sending out invitations according to your own schedule. However, we kindly ask you to CC me (allison.yang@mdpi.com) and the Viruses Editorial Office (viruses@mdpi.com) in your e-mails, so that we can follow up with the contributors and assist them with the submission process.

Also, ResearchGate now offers scholars the possibility to show their new projects on their profile and this can be used to advertise projects like conferences, books or special issues. Please see two examples here: https://www.researchgate.net/project/Special-Issue-Viruses-Infection-and-Apoptosis-in-Viruses https://www.researchgate.net/project/I-am-Guest-Editor-for-the-special-issue-Oncolytic-Viruses-as-a-Novel-Form-of-Immunotherapy-for-Cancer-in-the-journal-Biomedicines Would you mind, if you have an account, adding our special issue "MERS-CoV" to your projects? This way, your network would be directly notified about it.

Thank you and I look forward to hearing from you again.

Best wishes, Allison

On 3/10/2018 9:51 AM, Allison Yang/MDPI AG wrote:

Dear Fang, dear Lanying,

Thank you for your summary. We will proceed to setting up the website as soon as possible and let you know when it's ready.

Yes, the first step after setting up the website, is to start with the Special Issue promotion. We will appreciate it if you will have a list of people you would like to invite yourself. I will provide you with more details once the website ready.

Have a nice weekend!

Best, Allison

On 3/10/2018 5:39 AM, Liu, Shan-Lu wrote:

Hi Fang and Lanying,

That was great, and thanks for quickly put this together. The next step I guess to send the website to colleagues and to spread it by words. Cheers!

Shan-Lu Liu sent from iPhone

On Mar 9, 2018, at 4:14 PM, Fang Li lifang@umn.edu <mailto:lifang@umn.edu>> wrote:

Dear Allison,

Please see attached the summary we drafted. If you have any questions, please let us know.

Best,

Fang

On Mon, Mar 5, 2018 at 9:35 PM, Allison Yang/MDPI AG <allison.yang@mdpi.com <mailto:allison.yang@mdpi.com>> wrote:

Dear Fang, dear Lanying,

Thanks for your reply. I look forward to receiving your summary next week.

Please let me know if I may be of any assistance. I look forward to working with you!

Best, Allison

first step,

On 3/6/2018 3:49 AM, Fang Li wrote:

Dear Allison and Shan-Lu,

Thanks for giving Lanying and me the opportunity to guest edit this special issue on MERS coronavirus. We will try our best to make this issue reflect the cutting edge progress of the field. As the we will draft the summary in the next week or so.

Best, Fang

On Sun, Mar 4, 2018 at 11:58 PM, Allison Yang/MDPI AG <allison.yang@mdpi.com <mailto:allison.yang@mdpi.com> <mailto:allison.yang@mdpi.com <mailto:allison.yang@mdpi.com>>> wrote:

Dear Fang and Lanying (if I may),

We are pleased you are willing to guest edit this special issue. I would like to follow-up on Shan-Lu's email and give you a few more details about the process:

 The first step would be to set-up the website of the special issue.
 In order to do that we would need a brief introduction to describe the aims and scope of the issue, a list of key words and details about the
 Guest Editor. Please find attached a form with the required details and some examples here:

http://www.mdpi.com/journal/viruses/special\_issues/smallpox40 <http://www.mdpi.com/journal/viruses/special\_issues/smallpox40>

<a href="http://www.mdpi.com/journal/viruses/special\_issues/smallpox40">http://www.mdpi.com/journal/viruses/special\_issues/smallpox40</a>

http://www.mdpi.com/journal/viruses/special\_issues/hiv\_vaccines <a href="http://www.mdpi.com/journal/viruses/special\_issues/hiv\_vaccines">http://www.mdpi.com/journal/viruses/special\_issues/hiv\_vaccines</a>

<http://www.mdpi.com/journal/viruses/special\_issues/hiv\_vaccines

<http://www.mdpi.com/journal/viruses/special\_issues/hiv\_vaccines>>

Please also specify the exact title and the deadline for submissions (normally we allow 6-9 months).

2. Once the website is ready, we start the promotion as described by Shan-Lu in his previous email. If you are planning to attend a conference relevant to the topic of the special issue, we can produce a flyer for the special issue and offer a discount for all the

participants of that conference, in case you want to invite people to

contribute. It worked well in other occasions.

All the 'nitty-gritty' part of the process will be handled by in-house editors: inviting reviewers, sending reminders, collecting review reports, sending papers for revisions, then sending revised papers back to reviewers, etc. The GE approves each submitted paper and proposed reviewers before the papers are sent out for review.

However, we are open to organize the process as you wish, if the described outline does not work for you.

Look forward to hearing from you.

Kind regards, Allison

#### MDPI AG

Viruses Editorial Office St. Alban-Anlage 66, 4052 Basel, Switzerland Tel.: +41 61 683 77 34 <tel:%2B41%2061%20683%2077%2034> <tel:%2B41%2061%20683%2077%2034>; Fax: +41 61 302 89 18 <tel:%2B41%2061%20302%2089%2018> E-Mail: viruses@mdpi.com <mailto:viruses@mdpi.com> <mailto:viruses@mdpi.com <mailto:viruses@mdpi.com> http://www.mdpi.com/journal/viruses/ <http://www.mdpi.com/journal/viruses/>

<http://www.mdpi.com/journal/viruses/<http://www.mdpi.com/journal/viruses/>>

On 3/5/2018 11:35 AM, Liu, Shan-Lu wrote:

Dear Fang and Lanying:

Thank you so much for agreeing to be the Guest Editors of the special issue of "MERS-CoV (Coronaviruses)".

Below please find some basic information.  $^{\prime / \prime } \mbox{Allison}$  will send

you more detailed information.

\*/What Does a Guest Editor Do?/\* Most of the work flow involved in running the special issue will be handled by the editorial office, so the work load for you would not be heavy. Below is a list of the primary responsibilities of a Guest Editor:

 Preparing a short summary (about 150 words) and keywords to introduce this issue to authors and readers. See

here<http://www.mdpi.com/journal/viruses/special\_issues
<http://www.mdpi.com/journal/viruses/special\_issues>
<http://www.mdpi.com/journal/viruses/special\_issues
<http://www.mdpi.com/journal/viruses/special\_issues>>> for
current
Special Issues (noting that many are still open and
will gather
further
papers in the coming months);

 Inviting leading investigators in the field to contribute articles (the /Viruses/ editorial office will also solicit some papers, in consultation with you);

3. Pre-checking new submissions before review, and later making the final decision as to whether a paper is acceptable or not after peer review and author's revision;

4. If the opportunity arises, promoting the Special Issue when attending conferences.

\*//\*

\*/What Do You Get out of It? /\*Our Guest Editors tend to enjoy the experience, and it will give you a sample of editing at a journal without having to make the normal full commitment. Having seen how papers are viewed at the editorial level, I have personally learned a lot about how to write and present work to help it get noticed. As Guest Editor you are able to invite up to five papers that will qualify for a waiver of the Article Processing Charges (APC). Finally, also from my current situation submitting my dossier for tenure, the exposure and experience look good to the tenure committee.

### //

/Viruses/is a fully open access journal, with a current Impact Factor of 3.465. The Article Processing Charge (APC) for accepted papers is CHF 1500. For papers submitted after 1 January 2018, an APC of CHF 1600 will apply. Please feel free to let me know if you have any questions. I hope you will agree to participate in the project. I think it could be a great experience and I look forward to working with you. \*Here's How We Typically Run Our Special Issues \*

Usually we set the submission deadline at 6 months past the initiation of the Special Issue (so if we initiated the special issue now, the submission deadline would be around April 2018). The Guest Editor invites a select group of the top

people in the field who may contribute a paper. The editorial office also prepares a

#### Special

Issue (SI) announcement that they email to a selected, but somewhat broader group of people active in the field. The announcement and the email list are prepared in consultation with the Guest Editor (GE). We thus receive articles from authors who were specifically invited by the GE and articles submitted in response to the SI announcement.

As you might imagine, the quality of articles that we get from direct GE invites is usually higher than that of the unsolicited articles, so we

encourage GEs to invite as many of the best people as possible.

If you would prefer limiting your SI to authors you specifically invite, we will not send out a SI announcement. Ideally, we would like to have

at least 10 articles per SI (some have had many more); a minimum

....

of five

is required to constitute a SI.

Because Viruses is an open-access journal, it is free for everyone and there is no subscription fee. The journal thus needs to charge an article processing charge for some of its articles. The journal allows five articles per SI to be published free of charge (including an article from the GE if he/she chooses to contribute); the remaining articles incur an article processing fee.

Shan-Lu

#### ignature\_70484252

Shan-Lu Liu, M.D., Ph.D.

#### Professor

Director, Viruses and Emerging Pathogens Program, Infectious Diseases Institute

Investigator, Center for Retrovirus Research

Department of Veterinary Biosciences

The Ohio State University

1900 Coffey Rd, Room 480 VMAB

Columbus, Ohio 43210

Phone: (614) 292-8690 <tel:%28614%29%20292-8690> <tel:%28614%29%20292-8690>

Fax: (614) 292-6473 <tel:%28614%29%20292-6473> <tel:%28614%29%20292-6473>

Email: liu.6244@osu.edu <mailto:liu.6244@osu.edu> <mailto:liu.6244@osu.edu>><mailto:liu.6244@osu.edu <mailto:liu.6244@osu.edu>><mailto:liu.6244@osu.edu>>>; shan-lu.liu@osumc.edu <mailto:liu.6244@osu.edu>>>; shan-lu.liu@osumc.edu <mailto:shan-lu.liu@osumc.edu> <mailto:shan-lu.liu@osumc.edu <mailto:shan-lu.liu@osumc.edu> <mailto:shan-lu.liu@osumc.edu> <mailto:shan-lu.liu@osumc.edu>

Fang Li, Ph.D. Associate Professor Department of Veterinary and Biomedical Sciences University of Minnesota Twin Cities 612-625-6149 <tel:612-625-6149>, lifang@umn.edu <mailto:lifang@umn.edu> <mailto:lifang@umn.edu <mailto:lifang@umn.edu>> http://www.msi.umn.edu/~lifang <http://www.msi.umn.edu/%7Elifang <http://www.msi.umn.edu/%7Elifang>> --Fang Li, Ph.D. Associate Professor Department of Veterinary and Biomedical Sciences University of Minnesota Twin Cities 612-625-6149, lifang@umn.edu <mailto:lifang@umn.edu> http://www.msi.umn.edu/~lifang <http://www.msi.umn.edu/%7Elifang>

<SI website request-MERS-CoV\_draft 030918.docx>

### 1. MERS-CoV - planned papers.xlsx

Type:application/vnd.openxmlformats-officedocument.spreadsheetml.sheetSize:11 KB (12,070 bytes)

Name	affiliation	email	Topic	paper type	status	waiver	Reminder	

## Re: Your Contribution to Special Issue "MERS-CoV "

From:	Allison Yang/MDPI AG <allison.yang@mdpi.com></allison.yang@mdpi.com>
To:	Maged Gomaa Hemida <mhemida@kfu.edu.sa></mhemida@kfu.edu.sa>
Cc:	Liu, Shan-Lu <liu.6244@osu.edu>, viruses@mdpi.com, Fang Li <lifang@umn.edu>, Du, Lanying <ldu@nybc.org></ldu@nybc.org></lifang@umn.edu></liu.6244@osu.edu>
Sent:	March 12, 2018 10:38:57 PM CDT
Received:	March 12, 2018 10:39:00 PM CDT

Dear Maged,

The website of special issue "MERS-CoV" is ready. You can find all the information and submit your manuscript here: http://www.mdpi.com/journal/viruses/special\_issues/MERS\_CoV Please note that suitable manuscripts are sent to peer-review as soon as they are submitted.

For your convenience, below is a simple guide of submission:

 Download a manuscript template and EndNote style file at: http://www.mdpi.com/files/word-templates/viruses-template.dot http://endnote.com/downloads/style/mdpi
 First-time users are required to register themselves before making submissions at http://susy.mdpi.com/.
 Enter your account, click "Submit Manuscript" under Submissions Menu.
 Fill in manuscript details from Steps 1 to 5:

Journal: Viruses

Special Issue: MERS-CoV

After submission, you will receive an auto-reply email informing you that your submission is successful. Please do not hesitate to contact me if you need any assistance.

We look forward to receiving your full text.

Best wishes, Allison

On 3/10/2018 4:47 PM, Maged Gomaa Hemida wrote:

Dear Dr. Yang,

Many thanks for your positive response. I really appreciate that. Please keep me posted.

Regards,

Maged

From: Allison Yang/MDPI AG <allison.yang@mdpi.com> Sent: March 10, 2018 5:13 AM To: Maged Gomaa Hemida Cc: Liu, Shan-Lu; viruses@mdpi.com; Fang Li; Du, Lanying Subject: Re: Pre-submission inquiry

Dear Maged,

We are pleased to know you are interested in the special issue. The website of this Special Issue will be ready in couple of days. I will contact you once the website ready and instruct you how to submit your paper in this special issue. Does that sound OK?

You could have a look at the Instructions for Authors on the following website to prepare your paper: http://www.mdpi.com/journal/viruses/instructions.

Thank you again, Feel free to contact me if you have any questions.

Best wishes, Allison

On 3/10/2018 6:24 AM, Maged Gomaa Hemida wrote:

Dear Editors,

Is it still possible to consider this article in this special issue. It is ready for submission.

Please advice

Regards

Maged

\_\_\_\_\_

\*From:\* Liu, Shan-Lu <liu.6244@osu.edu>

\*Sent:\* March 10, 2018 12:54:48 AM

\*To:\* Maged Gomaa Hemida

\*Cc:\* viruses@mdpi.com; Allison Yang/MDPI AG; Fang Li; Du, Lanying

\*Subject:\* Re: Pre-submission inquiry

A special issue on MERC-CoV is actually coming soon. Please contact the journal and also editors of this special issue copied.

Thanks.

cid:image001.png@01D3AAF8.8AA7CB20

Shan-Lu Liu, M.D., Ph.D.

Professor

Director, Viruses and Emerging Pathogens Program

Infectious Diseases Institute

Center for Retrovirus Research

Department of Veterinary Biosciences, Microbial Infection and Immunity, and Microbiology

The Ohio State University

1900 Coffey Rd, Room 480 VMAB

Columbus, Ohio 43210

Phone: (614) 292-8690

Fax: (614) 292-6473

Email: liu.6244@osu.edu <mailto:liu.6244@osu.edu>; shan-lu.liu@osumc.edu <mailto:shan-lu.liu@osumc.edu>

\*From: \*Maged Gomaa Hemida <mhemida@kfu.edu.sa> \*Date: \*Friday, March 9, 2018 at 4:48 PM \*To: \*"Liu, Shan-Lu" <liu.6244@osu.edu> \*Subject: \*Pre-submission inquiry

Dear Prof. Liu,

I wounder if a review article titles (Current advances in MERS-CoV/human/animal interaction) would be of interest to the Viruses journal?

Looking forward to hearing from you.

Regards,

Maged

### [Viruses] Special Issue "MERS-CoV " -First paper submitted

From:	Allison Yang/MDPI AG <allison.yang@mdpi.com></allison.yang@mdpi.com>
To:	Du, Lanying <ldu@nybc.org>, Fang Li <lifang@umn.edu></lifang@umn.edu></ldu@nybc.org>
Cc:	viruses@mdpi.com
Sent:	March 19, 2018 1:11:05 AM CDT
Received:	March 19, 2018 1:11:10 AM CDT

Dear Fang, dear Lanying,

The first paper (viruses-288047) has been submitted to your special issue. I would like to use this opportunity to introduce you our online submission system and the process.

You may have created an account in our system Susy : https://susy.mdpi.com/ using your email addresses. Then you will be able to see all the manuscripts submitted to your special issue and their status using your account.

Every time we need your feedback on a paper, you will be contacted by email where you will find links leading directly to the manuscript pending your decision.

When we receive a paper, the assistant editor sends you a pre-check decision request. Then, you may check the manuscript and let us know whether it is suitable for the issue and for peer-review or not.

Then, we send you decision requests after each round of review/revisions. At the same time, you can give us some additional advice/comments in the "Notes for Editors" box. There is also a "Notes for Authors" box, where you may explain your decision directly to the authors or advise them on how to revise the paper.

If the paper needs revisions, please let us know if we should go for minor or major revisions. Please note that we usually allow 2 rounds of revisions maximum and 5 days for minor revisions and 10 days for major revisions. Of course we grant extension (up to 2 months) if additional experiments are required by the reviewers. If all the collected reports are positive and the revisions asked by the reviewers really minor, we may send the paper and the reports directly to the authors. Then, we contact you to make a final decision on the revised paper.

Regarding the reviewers, you can suggest reviewers at the pre-check stage. If you don't, the assistant editor will do a search and invite suitable experts. We remind them if necessary and we send you a decision request once enough reports are collected.

Once you accept a paper, it's final, the authors are not allowed to make changes anymore (except minor edits, format/typos). Our finalization process includes 4 steps and is usually completed in 2-5 days:

- formatting by our in-house layout editors
- copy-editing by our in-house English editors. Please note that the

English editors correct mistakes but they don't rewrite the papers. If the English should be improved, we usually ask the authors to have the paper edited by a native speaker before acceptance.

- Proofreading by the authors

- Production and publication online.

During the process, we regularly update the authors on the status of their paper. We also send them decision notifications, revision requests and reminders when necessary.

I hope that helps, feel free to contact me at any time if you have questions.

Best wishes, Allison

On 3/14/2018 1:35 PM, Allison Yang/MDPI AG wrote:

Dear Fang, dear Lanying,

Thanks for your reply. We are pleased to know you will share the list with us and send out personal invitations.

For your convenience, I am attaching you a template for the invitation, of course it is up to you if you want to use the template, or a personalized message.

Thank you, just let me know if I may be of any assistance.

Best, Allison

On 3/14/2018 1:33 AM, Du, Lanying wrote:

Dear Allison,

Thanks for the information.

Yes, we have a list of experts in the MERS-CoV field who might be able to contribute a research paper or a review article to this special issue. We are sorting out the list and will share with you once it is ready.

Sure, we will CC you and the Viruses Editorial Office if we send out personal invitations.

Best regards, Lanying

-----Original Message-----From: Allison Yang/MDPI AG [mailto:allison.yang@mdpi.com] Sent: Monday, March 12, 2018 11:29 PM To: Fang Li; Du, Lanying Cc: viruses@mdpi.com Subject: [Viruses] Special Issue "MERS-CoV " Website Is Ready

Dear Fang, dear Lanying,

The website is ready. You can access it at http://www.mdpi.com/journal/viruses/special\_issues/MERS\_CoV Please let us know if everything looks fine.

I would like to confirm with you if you are planning to send some personal invitations to some colleagues to contribute to the Special Issue (Do you have already a list of people you would like to invite yourself?). If so, would you please fill in the document attached with their names and email addresses. You may start sending out invitations according to your own schedule. However, we kindly ask you to CC me (allison.yang@mdpi.com) and the Viruses Editorial Office (viruses@mdpi.com) in your e-mails, so that we can follow up with the contributors and assist them with the submission process.

Also, ResearchGate now offers scholars the possibility to show their new projects on their profile and this can be used to advertise projects like conferences, books or special issues. Please see two examples here: https://www.researchgate.net/project/Special-Issue-Viruses-Infection-and-Apoptosis-in-Viruses

https://www.researchgate.net/project/I-am-Guest-Editor-for-the-special-issue-Oncolytic-Viruses-as-a-Novel-Form-of-Immunotherapy-for-Cancer-in-the-journal-Biomedicines

Would you mind, if you have an account, adding our special issue "MERS-CoV" to your projects? This way, your network would be directly notified about it.

Thank you and I look forward to hearing from you again.

Best wishes, Allison

On 3/10/2018 9:51 AM, Allison Yang/MDPI AG wrote:

Dear Fang, dear Lanying,

Thank you for your summary. We will proceed to setting up the website as soon as possible and let you know when it's ready.

Yes, the first step after setting up the website, is to start with the Special Issue promotion. We will appreciate it if you will have a list of people you would like to invite yourself. I will provide you with more details once the website ready.

Have a nice weekend!

Best, Allison

On 3/10/2018 5:39 AM, Liu, Shan-Lu wrote:

Hi Fang and Lanying,

That was great, and thanks for quickly put this together. The next step I guess to send the website to colleagues and to spread it by words.

Cheers!

Shan-Lu Liu sent from iPhone

On Mar 9, 2018, at 4:14 PM, Fang Li lifang@umn.edu <mailto:lifang@umn.edu>> wrote:

Dear Allison,

Please see attached the summary we drafted. If you have any questions, please let us know.

Best, Fang

On Mon, Mar 5, 2018 at 9:35 PM, Allison Yang/MDPI AG <allison.yang@mdpi.com <mailto:allison.yang@mdpi.com>> wrote:

Dear Fang, dear Lanying,

Thanks for your reply. I look forward to receiving your summary next week.

Please let me know if I may be of any assistance. I look forward to working with you!

Best, Allison

On 3/6/2018 3:49 AM, Fang Li wrote:

Dear Allison and Shan-Lu,

Thanks for giving Lanying and me the opportunity to guest edit this special issue on MERS coronavirus. We will try our best to make this

issue reflect the cutting edge progress of the field. As the

first step,

we will draft the summary in the next week or so.

Best, Fang

On Sun, Mar 4, 2018 at 11:58 PM, Allison Yang/MDPI AG <allison.yang@mdpi.com <mailto:allison.yang@mdpi.com <mailto:allison.yang@mdpi.com <mailto:allison.yang@mdpi.com>>> wrote:

Dear Fang and Lanying (if I may),

We are pleased you are willing to guest edit this special issue. I would like to follow-up on Shan-Lu's email and give you a few more details about the process:

 The first step would be to set-up the website of the special issue.
 In order to do that we would need a brief introduction to describe the aims and scope of the issue, a list of key words and details about the
 Guest Editor. Please find attached a form with the required details and some examples here:

http://www.mdpi.com/journal/viruses/special\_issues/smallpox40

<http://www.mdpi.com/journal/viruses/special\_issues/smallpox40>

<http://www.mdpi.com/journal/viruses/special\_issues/smallpox40

<http://www.mdpi.com/journal/viruses/special\_issues/smallpox40>>

http://www.mdpi.com/journal/viruses/special\_issues/hiv\_vaccines <http://www.mdpi.com/journal/viruses/special\_issues/hiv\_vaccines>

<http://www.mdpi.com/journal/viruses/special\_issues/hiv\_vaccines

<http://www.mdpi.com/journal/viruses/special\_issues/hiv\_vaccines>>

Please also specify the exact title and the deadline for submissions (normally we allow 6-9 months).

2. Once the website is ready, we start the promotion as described by

Shan-Lu in his previous email. If you are planning to attend a conference relevant to the topic of the special issue, we can produce a flyer for the special issue and offer a discount for all the participants of that conference, in case you want to invite people to contribute. It worked well in other occasions. All the 'nitty-gritty' part of the process will be handled by in-house editors: inviting reviewers, sending reminders, collecting review reports, sending papers for revisions, then sending revised papers back to reviewers, etc. The GE approves each submitted paper and proposed reviewers before the papers are sent out for review.

However, we are open to organize the process as you wish, if the described outline does not work for you.

Look forward to hearing from you.

Kind regards, Allison

#### MDPI AG

Viruses Editorial Office St. Alban-Anlage 66, 4052 Basel, Switzerland Tel.: +41 61 683 77 34 <tel:%2B41%2061%20683%2077%2034> <tel:%2B41%2061%20683%2077%2034>; Fax: +41 61 302 89 18 <tel:%2B41%2061%20302%2089%2018> E-Mail: viruses@mdpi.com <mailto:viruses@mdpi.com> <mailto:viruses@mdpi.com <mailto:viruses@mdpi.com> http://www.mdpi.com/journal/viruses/ <http://www.mdpi.com/journal/viruses/>

<http://www.mdpi.com/journal/viruses/<http://www.mdpi.com/journal/viruses/>>

On 3/5/2018 11:35 AM, Liu, Shan-Lu wrote:

Dear Fang and Lanying:

Thank you so much for agreeing to be the Guest Editors

#### of the

special issue of "MERS-CoV (Coronaviruses)".

Below please find some basic information. \*//\*Allison will send you more detailed information.

\*/What Does a Guest Editor Do?/\* Most of the work flow involved in running the special issue will be handled by the editorial office, so the work load for you would not be heavy. Below is a list of the primary responsibilities of a Guest Editor:

 Preparing a short summary (about 150 words) and keywords to introduce this issue to authors and readers. See

here<http://www.mdpi.com/journal/viruses/special\_issues
<http://www.mdpi.com/journal/viruses/special\_issues>
<http://www.mdpi.com/journal/viruses/special\_issues
<http://www.mdpi.com/journal/viruses/special\_issues>>> for
current
Special Issues (noting that many are still open and
will gather
further
papers in the coming months);

 Inviting leading investigators in the field to contribute articles (the /Viruses/ editorial office will also solicit some papers, in consultation with you);

3. Pre-checking new submissions before review, and later making the final decision as to whether a paper is acceptable or not after peer review and author's revision;

4. If the opportunity arises, promoting the Special Issue when

#### attending

conferences.

#### \*//\*

\*/What Do You Get out of It? /\*Our Guest Editors tend to enjoy the experience, and it will give you a sample of editing at a journal without having to make the normal full commitment. Having seen how papers are viewed at the editorial level, I have personally learned a lot about how to write and present work to help it get noticed. As Guest Editor you are able to invite up to five papers that will qualify for a waiver of the Article Processing Charges (APC). Finally, also from my current situation submitting my dossier for tenure, the exposure and experience look good to the tenure committee.

### //

/Viruses/is a fully open access journal, with a current Impact Factor of 3.465. The Article Processing Charge (APC) for accepted papers is CHF 1500. For papers submitted after 1 January 2018, an APC of CHF 1600 will apply. Please feel free to let me know if you have any questions. I hope you will agree to participate in the project. I think it could be a great experience and I look forward to working with you.

\*Here's How We Typically Run Our Special Issues \*

Usually we set the submission deadline at 6 months

past the initiation of the Special Issue (so if we initiated the special issue now, the submission deadline would be around April 2018). The Guest Editor invites a select group of the top people in the field who may contribute a paper. The editorial office also prepares a Special Issue (SI) announcement that they email to a selected. but somewhat broader group of people active in the field. The announcement and the email list are prepared in consultation with the Guest Editor (GE). We thus receive articles from authors who were specifically invited by the GE and articles submitted in response to the SI announcement. As you might imagine, the quality of articles that we get from direct GE invites is usually higher than that of the unsolicited articles, so we encourage GEs to invite as many of the best people as possible. If you would prefer limiting your SI to authors you specifically invite, we will not send out a SI announcement. Ideally, we would like to have at least 10 articles per SI (some have had many more); a minimum of five is required to constitute a SI.

Because Viruses is an open-access journal, it is

free for everyone and there is no subscription fee. The journal thus needs to charge an article processing charge for some of its articles. The journal allows five articles per SI to be published free of charge (including an article from the GE if he/she chooses to contribute); the remaining articles incur an article processing fee.

Shan-Lu

ignature\_70484252

Shan-Lu Liu, M.D., Ph.D.

Professor

Director, Viruses and Emerging Pathogens Program, Infectious Diseases Institute

Investigator, Center for Retrovirus Research

Department of Veterinary Biosciences

The Ohio State University

1900 Coffey Rd, Room 480 VMAB

Columbus, Ohio 43210

Phone: (614) 292-8690 <tel:%28614%29%20292-8690> <tel:%28614%29%20292-8690>

Fax: (614) 292-6473 <tel:%28614%29%20292-6473> <tel:%28614%29%20292-6473>

Email: liu.6244@osu.edu <mailto:liu.6244@osu.edu> <mailto:liu.6244@osu.edu <mailto:liu.6244@osu.edu>><mailto:liu.6244@osu.edu <mailto:liu.6244@osu.edu> <mailto:liu.6244@osu.edu <mailto:liu.6244@osu.edu>>>; shan-lu.liu@osumc.edu <mailto:shan-lu.liu@osumc.edu> <mailto:shan-lu.liu@osumc.edu><mailto:shan-lu.liu@osumc.edu <mailto:shan-lu.liu@osumc.edu> <mailto:shan-lu.liu@osumc.edu <mailto:shan-lu.liu@osumc.edu>>>

Fang Li, Ph.D. Associate Professor Department of Veterinary and Biomedical Sciences University of Minnesota Twin Cities 612-625-6149 <tel:612-625-6149>, lifang@umn.edu <mailto:lifang@umn.edu> <mailto:lifang@umn.edu <mailto:lifang@umn.edu>> http://www.msi.umn.edu/~lifang <http://www.msi.umn.edu/%7Elifang

---

Fang Li, Ph.D. Associate Professor

Department of Veterinary and Biomedical Sciences University of Minnesota Twin Cities 612-625-6149, lifang@umn.edu <mailto:lifang@umn.edu> http://www.msi.umn.edu/~lifang <http://www.msi.umn.edu/%7Elifang>

<SI website request-MERS-CoV\_draft 030918.docx>

[New York Blood Center]<http://www.nybloodcenter.org> LIFESAVING INNOVATION SINCE 1964 [New York Blood Center]<https://www.facebook.com/newyorkbloodcenter> [New York Blood Center] <https://twitter.com/NYBloodCenter> [New York Blood Center] <https://instagram.com/newyorkbloodcenter/> [New York Blood Center] <https://www.youtube.com/user/NewYorkBloodCenter> [New York Blood Center] <https://www.inkedin.com/company/new-york-blood-center> Donate Blood<http://www.nybloodcenter.org/donate-blood/> | Volunteer<http://nybloodcenter.org/support-us/volunteer-nybc/> | Support NYBC<http://nybloodcenter.org/support-us/financial-contribution/>

This email transmission and any documents, files or previous email messages attached to it may contain information that is confidential or legally privileged. If you are not the intended recipient or a person responsible for delivering this transmission to the intended recipient, you are hereby notified that you must not read this transmission and that any disclosure, copying, printing, distribution or use of this transmission is strictly prohibited. If you have received this transmission in error, please immediately notify the sender by telephone or return email and delete the original transmission and its attachments without reading or saving in any manner.

## Re: RE: Article specifications for Nature Reviews Microbiology

From:zlshi <zlshi@wh.iov.cn>To:Francis, Georgia <georgia.francis@nature.com>Cc:ursula.hofer1 <Ursula.Hofer1@nature.com>, 崔杰 <jiecui@wh.iov.cn>, lifang<br/>Sent:March 20, 2018 8:36:22 PM CDTReceived:March 20, 2018 8:36:37 PM CDT

Dear Georgia,

Thank you for your reminding. We will submit the first draft by 19th April.

Best regards, Zhengli,

SHI Zhengli, Ph. D
Senior Scientist & Professor
Wuhan Institute of Virology, Chinese Academy of Sciences
44 Xiao Hong Shan
430071 Wuhan, Hubei
China
Tel & Fax: (0086) 27 87197240
Email: zlshi@wh.iov.cn

From: Francis, Georgia Date: 2018-03-20 19:15 To: zlshi@wh.iov.cn CC: Hofer, Ursula Subject: RE: Article specifications for Nature Reviews Microbiology Dear Zhengli,

I hope you are well? I am just emailing to find out how things are progressing with the article that you are kindly preparing for Nature Reviews Microbiology, and to see whether a submission by 19<sup>TH</sup> April is still feasible?

As a reminder, please use the link below to submit your draft when it is ready to our online manuscript tracking system: <u>http://mts-nrmicro.nature.com/cgi-bin/main.plex?el=A3Z2DZv4A7Yqv1J3A9ftdzYIRsNsXwT4mN7zUqfUoAZ</u>

I look forward to hearing from you.

Best wishes,

Georgia

#### **Georgia Francis**

----

----

Senior Editorial Assistant | Nature Reviews | BioPharma Dealmakers Nature Research

4 Crinan Street London N1 9XW T: +44 207 0144294 E: georgia.francis@nature.com nature.com

Visitor address: Porters Gate Reception, Wharfdale Road, London, UK

Nature Research is a flagship portfolio of journals, products and services, including *Nature* and the Nature-branded journals. Nature Research is part of Springer Nature, one of the world's leading global research, educational and professional publishers.

From: Hofer, Ursula
Sent: 20 December 2017 08:28
To: zlshi
Cc: Francis, Georgia
Subject: Re: Article specifications for Nature Reviews Microbiology

Dear Zhengli,

Both your suggested co-authors and the amended submission date for the first full draft of April 19 are fine. Georgia, can you update the deadline?

Thanks, Ursula

From: zlshi <<u>zlshi@wh.iov.cn</u>>
Sent: Wednesday, December 20, 2017 2:35 AM
To: Hofer, Ursula
Subject: Re: Article specifications for Nature Reviews Microbiology

Hofer

Thanks for your information.

For the related subject of the review article, the most recent publication by my group was in 2015 at the *Virology Journal* (please see attached article).

Regarding the submisstion deadline, may I ask two months of extention (19 April 2018). My colleagues and I will work on our grant applications before the middle March.

For authorship, may I invite two experts in the field to write this article? They are: Prof. Fang Li from Minnesota University, who have been working on coronavirus interspecies transmission and structural biology for a very long time; Prof. Jie Cui who joined our Institute two year ago and is an expert on virus evolution. I believe they will have substantial contributions to the article and provide soem new intepretation and perspective on evolution and molelcular interspecies infection mechanism on the two pathogenic coronaviruses.

Looking forward to work with you.

Best regards,

Zhengli,

SHI Zhengli, Ph. D
Senior Scientist & Professor
Wuhan Institute of Virology, Chinese Academy of Sciences
44 Xiao Hong Shan
430071 Wuhan, Hubei
China
Tel & Fax: (0086) 27 87197240
Email: zlshi@wh.iov.cn

From: <u>ursula.hofer1</u> Date: 2017-12-18 23:49 To: <u>zlshi</u> Subject: Article specifications for Nature Reviews Microbiology Dear Dr. Shi,

Manuscript number: NRMICRO-17-293S Title: Origin and evolution of pathogenic coronaviruses Submission date: 19 February 2018

Many thanks for agreeing to write a Progress article for Nature Reviews Microbiology.

The guidelines for authors, which contain all the information you need regarding the formatting of the article, can be found here: <u>http://www.nature.com/reviews/pdf/progress-ls.pdf</u> Please read these guidelines carefully before beginning to write.

The key specifications for this article are as follows:

\*Length 2,500 words plus 80 references maximum

\*The article may contain a maximum of three display items (figure, table or box)

\*Full article to be submitted by 19 February 2018

Please let me know if this deadline is feasible — we can be flexible and are happy to work with you around your schedule and other obligations.

Once a complete manuscript is submitted, I will provide feedback on the structure and flow of the text if necessary. (If the first submission, complete with display items, is in good shape, we might be able to skip this step.) After you revise the manuscript, I will send it for peer review. If the referees recommend publication, we will ask you to revise the article according to their suggestions. I will then edit the revised article for scientific clarity and readability and have the figures redrawn by our in-house art editor. Once accepted, the article will be passed to our copy editor to be edited for grammar and house style. Overall, your manuscript will go through several rounds of revision, which will result in a highly polished article.

In addition to the information in the guidelines for authors, there are a few points I'd be grateful if you could bear in mind:

- Please could you let me know if you have just written, or have agreed to write, an article on this or a related topic. We aim to avoid unnecessary overlap with other articles and to maximize the impact of the Nature Reviews article. In addition, the Nature Reviews journals use CrossCheck (for details, see the guidelines for authors); the journals will not knowingly publish an article containing text copied from previously published work, including your own work and work published in a language other than English.

- I'd be grateful if you could keep the total number of authors as low as possible. This helps to maximize the impact of our articles, as many readers express a preference for articles that provide them with the overview and opinions of someone who is a leader in the field. If you do wish to work with one or more co-authors, I'd be grateful if you could let me know their names and affiliations as soon as possible. Any other writing assistance should be acknowledged in the article.

- In the interests of transparency, the Nature Reviews journals require authors of Progress articles to declare any competing interests. A detailed explanation of the policy can be

found here: <u>http://www.nature.com/authors/editorial\_policies/competing.html.</u> This information, alongside authorship contributions, is collected electronically as part of the submission process. We also require authors to complete paper forms to transfer copyright for articles.

Please don't hesitate to get in touch if you have any problems or questions. I'm really looking forward to working with you on this article.

Best wishes, Ursula

Ursula Hofer, MD PhD Chief Editor, Nature Reviews Microbiology 4 Crinan Street London N1 9XW e-mail:ursula.hofer1@nature.com tel: +44 (0)20 7014 6648 http://www.nature.com/nrmicro

Follow @NatureRevMicro

P.S. In the future, you can access your account using the link above or by logging in at http://mts-nrmicro.nature.com/cgi-

<u>bin/main.plex?el=A7Z2Cgf1A3Yqv2J3A9ftdom5yDwkkaY5gJdL0X1KqAZ</u>. To obtain your login details, please click on the 'Forgot my login details' link and provide your e-mail address.

If you have other accounts in Nature Research journals, you will be prompted to link your multiple accounts after you log in. By linking your accounts, you can create a single sign-on, view the status of all your manuscript submissions and reviews, access usage statistics for your published articles and download a record of your refereeing activity for the Nature journals.

In addition, Springer Nature encourages all authors and referees to associate an Open Researcher and Contributor Identifier (ORCID) to their account. ORCID is a communitybased initiative that provides an open, non-proprietary and transparent registry of unique identifiers to help disambiguate research contributions.

This email has been sent through the Springer Nature Tracking System NY-610A-NPG&MTS

### Confidentiality Statement:

This e-mail is confidential and subject to copyright. Any unauthorised use or disclosure of its contents is prohibited. If you have received this email in error please notify our Manuscript Tracking System Helpdesk team at <a href="http://platformsupport.nature.com">http://platformsupport.nature.com</a>. Details of the confidentiality and pre-publicity policy may be found here <a href="http://www.nature.com/authors/policies/confidentiality.html">http://www.nature.com/authors/policies/confidentiality.html</a>. Privacy Policy | Update Profile

DISCLAIMER: This e-mail is confidential and should not be used by anyone who is not the original intended recipient. If you have received this e-mail in error please inform the sender and delete it from your mailbox or any other storage mechanism. Macmillan Publishers Limited does not accept liability for any statements made which are clearly the sender's own and not expressly made on behalf of Macmillan Publishers Ltd or one of their agents. Please note that Macmillan Publishers Limited and their agents and affiliates do not accept any responsibility for viruses or malware that may be contained in this e-mail or its attachments and it is your responsibility to scan the e-mail and attachments (if any).

# Re: Fw: Article specifications for Nature Reviews Microbiology

From:	Jie Cui <jiecui@wh.iov.cn></jiecui@wh.iov.cn>
To:	zlshi@wh.iov.cn
Cc:	lifang <lifang@umn.edu></lifang@umn.edu>
Sent:	December 19, 2017 3:11:59 AM CST
Received:	December 19, 2017 3:12:19 AM CST

Dear Prof. Shi,

Many thanks for inviting me. I'm happy to contribute and ok with the timeline.

All the best, Jie

ле

-----原始邮件-----发件人:"zlshi@wh.iov.cn" <zlshi@wh.iov.cn> 发送时间:2017-12-19 15:31:45 (星期二) 收件人: lifang <lifang@umn.edu>, jiecui <jiecui@wh.iov.cn> 抄送: 主题: Fw: Article specifications for Nature Reviews Microbiology

Dear Fang and Jie,

I got an invitation from the Nature Review Microbiology (see the following email). Based on your expertise, I would like to invite you to be coauthors for this article. Please let me if you are interested and if we need to extend the deadline of the submission.

Best regards,

Zhengli,

zlshi@wh.iov.cn

From: <u>ursula.hofer1</u> Date: 2017-12-18 23:49 To: <u>zlshi</u> Subject: Article specifications for Nature Reviews Microbiology Dear Dr. Shi,

Manuscript number: NRMICRO-17-293S Title: Origin and evolution of pathogenic coronaviruses Submission date: 19 February 2018 Many thanks for agreeing to write a Progress article for Nature Reviews Microbiology.

The guidelines for authors, which contain all the information you need regarding the formatting of the article, can be found here: <u>http://www.nature.com/reviews/pdf/progress-</u><u>ls.pdf</u> Please read these guidelines carefully before beginning to write.

The key specifications for this article are as follows:

\*Length 2,500 words plus 80 references maximum \*The article may contain a maximum of three display items (figure, table or box) \*Full article to be submitted by 19 February 2018

Please let me know if this deadline is feasible — we can be flexible and are happy to work with you around your schedule and other obligations.

Once a complete manuscript is submitted, I will provide feedback on the structure and flow of the text if necessary. (If the first submission, complete with display items, is in good shape, we might be able to skip this step.) After you revise the manuscript, I will send it for peer review. If the referees recommend publication, we will ask you to revise the article according to their suggestions. I will then edit the revised article for scientific clarity and readability and have the figures redrawn by our in-house art editor. Once accepted, the article will be passed to our copy editor to be edited for grammar and house style. Overall, your manuscript will go through several rounds of revision, which will result in a highly polished article.

In addition to the information in the guidelines for authors, there are a few points I'd be grateful if you could bear in mind:

- Please could you let me know if you have just written, or have agreed to write, an article on this or a related topic. We aim to avoid unnecessary overlap with other articles and to maximize the impact of the Nature Reviews article. In addition, the Nature Reviews journals use CrossCheck (for details, see the guidelines for authors); the journals will not knowingly publish an article containing text copied from previously published work, including your own work and work published in a language other than English.

- I'd be grateful if you could keep the total number of authors as low as possible. This helps to maximize the impact of our articles, as many readers express a preference for articles that provide them with the overview and opinions of someone who is a leader in the field. If you do wish to work with one or more co-authors, I'd be grateful if you could let me know their names and affiliations as soon as possible. Any other writing assistance should be acknowledged in the article.

- In the interests of transparency, the Nature Reviews journals require authors of Progress articles to declare any competing interests. A detailed explanation of the policy can be found here: <u>http://www.nature.com/authors/editorial\_policies/competing.html</u>. This information, alongside authorship contributions, is collected electronically as part of the submission process. We also require authors to complete paper forms to transfer copyright for articles.

Please don't hesitate to get in touch if you have any problems or questions. I'm really looking forward to working with you on this article.

Best wishes, Ursula

Ursula Hofer, MD PhD Chief Editor, Nature Reviews Microbiology 4 Crinan Street London N1 9XW e-mail:<u>ursula.hofer1@nature.com</u> tel: +44 (0)20 7014 6648 http://www.nature.com/nrmicro

Follow @NatureRevMicro

P.S. In the future, you can access your account using the link above or by logging in at <u>http://mts-nrmicro.nature.com/cgi-bin/main.plex?el=A7Z2Cgf1A3Yqv2J3A9ftdom5yDwkkaY5gJdL0X1KqAZ.</u> To obtain your login details, please click on the 'Forgot my login details' link and provide your e-mail address.

If you have other accounts in Nature Research journals, you will be prompted to link your multiple accounts after you log in. By linking your accounts, you can create a single signon, view the status of all your manuscript submissions and reviews, access usage statistics for your published articles and download a record of your refereeing activity for the Nature journals.

In addition, Springer Nature encourages all authors and referees to associate an Open Researcher and Contributor Identifier (ORCID) to their account. ORCID is a communitybased initiative that provides an open, non-proprietary and transparent registry of unique identifiers to help disambiguate research contributions.

This email has been sent through the Springer Nature Tracking System NY-610A-NPG&MTS

Confidentiality Statement:

*This e-mail is confidential and subject to copyright. Any unauthorised use or disclosure of its contents is prohibited. If you have received this email in error please notify our Manuscript Tracking System Helpdesk team at <u>http://platformsupport.nature.com</u>. Details of the confidentiality and pre-publicity policy may be found here <u>http://www.nature.com/authors/policies/confidentiality.html</u> Privacy Policy | Update Profile* 

--

Dr. Jie Cui (PI, Prof.) Virus Bioinformatics Group Wuhan Institute of Virology, CAS Tel: +86 (27)87199895 ORCID ID: http://orcid.org/0000-0001-8176-9951

## Re: Re: Fw: Article specifications for Nature Reviews Microbiology

From:	石正丽 <zlshi@wh.iov.cn></zlshi@wh.iov.cn>
To:	Fang Li <li>fang@umn.edu&gt;, jiecui <jiecui@wh.iov.cn></jiecui@wh.iov.cn></li>
Sent:	December 19, 2017 6:23:12 PM CST
Received:	December 19, 2017 6:23:25 PM CST

Dear Fang and Jie,

Thank you very much for your agreeing to work on this article. I have the same problem for proposal preparation. I'll ask the editor two months of extension.

Best regards,

Zhengli,

-----原始邮件-----发件人:"Fang Li" <lifang@umn.edu> 发送时间:2017-12-20 04:41:16 (星期三) 收件人: "zlshi@wh.iov.cn" <zlshi@wh.iov.cn> 抄送: jiecui <jiecui@wh.iov.cn> 主题: Re: Fw: Article specifications for Nature Reviews Microbiology

Dear Zhengli,

Thanks for your offer to include me in this review. Yes, I would be happy to participate in the writing.

I will work on an grant application for the early February deadline. It would be better if we could request the review deadline to be postponed by one or two months.

Happy holidays! Fang

On Tue, Dec 19, 2017 at 1:31 AM, <u>zlshi@wh.iov.cn</u> <<u>zlshi@wh.iov.cn</u>> wrote: Dear Fang and Jie,

I got an invitation from the Nature Review Microbiology (see the following email). Based on your expertise, I would like to invite you to be coauthors for this article. Please let me if you are interested and if we need to extend the deadline of the submission.

Best regards,

Zhengli,

zlshi@wh.iov.cn

Dear Dr. Shi,

Manuscript number: NRMICRO-17-293S Title: Origin and evolution of pathogenic coronaviruses Submission date: 19 February 2018

Many thanks for agreeing to write a Progress article for Nature Reviews Microbiology.

The guidelines for authors, which contain all the information you need regarding the formatting of the article, can be found here: <u>http://www.nature.com/reviews/pdf/progress-ls.pdf</u> Please read these guidelines carefully before beginning to write.

The key specifications for this article are as follows:

\*Length 2,500 words plus 80 references maximum \*The article may contain a maximum of three display items (figure, table or box) \*Full article to be submitted by 19 February 2018

Please let me know if this deadline is feasible — we can be flexible and are happy to work with you around your schedule and other obligations.

Once a complete manuscript is submitted, I will provide feedback on the structure and flow of the text if necessary. (If the first submission, complete with display items, is in good shape, we might be able to skip this step.) After you revise the manuscript, I will send it for peer review. If the referees recommend publication, we will ask you to revise the article according to their suggestions. I will then edit the revised article for scientific clarity and readability and have the figures redrawn by our in-house art editor. Once accepted, the article will be passed to our copy editor to be edited for grammar and house style. Overall, your manuscript will go through several rounds of revision, which will result in a highly polished article.

In addition to the information in the guidelines for authors, there are a few points I'd be grateful if you could bear in mind:

- Please could you let me know if you have just written, or have agreed to write, an article on this or a related topic. We aim to avoid unnecessary overlap with other articles and to maximize the impact of the Nature Reviews article. In addition, the Nature Reviews journals use CrossCheck (for details, see the guidelines for authors); the journals will not knowingly publish an article containing text copied from previously published work, including your own work and work published in a language other than English.

- I'd be grateful if you could keep the total number of authors as low as possible. This helps to maximize the impact of our articles, as many readers express a preference for articles that provide them with the overview and opinions of someone who is a leader in the field. If you do wish to work with one or more co-authors, I'd be grateful if you could let me know their names and affiliations as soon as possible. Any other writing assistance should be acknowledged in the article.

- In the interests of transparency, the Nature Reviews journals require authors of Progress articles to declare any competing interests. A detailed explanation of the policy can be found here: <u>http://www.nature.com/authors/editorial\_policies/competing.html</u>. This information, alongside authorship contributions, is collected electronically as part of the submission process. We also require authors to complete paper forms to transfer copyright for articles.

Please don't hesitate to get in touch if you have any problems or questions. I'm really looking

forward to working with you on this article.

Best wishes, Ursula

Ursula Hofer, MD PhD Chief Editor, Nature Reviews Microbiology <u>4 Crinan Street</u> London <u>N1 9XW</u> <u>e-mail:ursula.hofer1@nature.com</u> tel: <u>+44 (0)20 7014 6648</u> <u>http://www.nature.com/nrmicro</u>

Follow @NatureRevMicro

P.S. In the future, you can access your account using the link above or by logging in at <a href="http://mts-nrmicro.nature.com/cgi-bin/main.plex?el=A7Z2Cgf1A3Yqv2J3A9ftdom5yDwkkaY5gJdL0X1KqAZ">http://mts-nrmicro.nature.com/cgi-bin/main.plex?el=A7Z2Cgf1A3Yqv2J3A9ftdom5yDwkkaY5gJdL0X1KqAZ</a>. To obtain your login details, please click on the 'Forgot my login details' link and provide your e-mail address.

If you have other accounts in Nature Research journals, you will be prompted to link your multiple accounts after you log in. By linking your accounts, you can create a single sign-on, view the status of all your manuscript submissions and reviews, access usage statistics for your published articles and download a record of your refereeing activity for the Nature journals.

In addition, Springer Nature encourages all authors and referees to associate an Open Researcher and Contributor Identifier (ORCID) to their account. ORCID is a community-based initiative that provides an open, non-proprietary and transparent registry of unique identifiers to help disambiguate research contributions.

This email has been sent through the Springer Nature Tracking System NY-610A-NPG&MTS

Confidentiality Statement:

This e-mail is confidential and subject to copyright. Any unauthorised use or disclosure of its contents is prohibited. If you have received this email in error please notify our Manuscript Tracking System Helpdesk team at <u>http://platformsupport.nature.com</u>.

Details of the confidentiality and pre-publicity policy may be found here <u>http://www.nature.com/authors/policies/confidentiality.html</u>

Privacy Policy | Update Profile

Fang Li, Ph.D. Associate Professor Department of Veterinary and Biomedical Sciences University of Minnesota Twin Cities 612-625-6149, <u>lifang@umn.edu</u> 

# Progress Report for UNC led R01 summary for Year 3 and budget for Year 4

From:	Sims, Amy C <sims0018@email.unc.edu></sims0018@email.unc.edu>
To:	Lynn Weber <weber117@umn.edu>, Fang Li <lifang@umn.edu>, Moore, Victoria L <victoria_moore@unc.edu>, Caldwell, Chandra <ccaldwel@email.unc.edu></ccaldwel@email.unc.edu></victoria_moore@unc.edu></lifang@umn.edu></weber117@umn.edu>
Cc:	Baric, Ralph S <rbaric@email.unc.edu></rbaric@email.unc.edu>
Sent:	January 9, 2018 4:50:11 PM CST
Received:	January 9, 2018 4:50:22 PM CST
Attachments:	2590-fp7_all personnel report.docx, LOI for Subcontractors.doc, Fang Li Yr3 EGMS Budget 477439 on 1-17-17.pdf

All,

UNC will need the following information for the R01 Al110700 Progress Report by February 1, 2018.

Please send the required documents to Victoria Moore and Chandra Caldwell cc'd above.

Thank you in advance! Please let me know if you have any questions. Best wishes, Amy

#### From the University of Minnesota

-other support for Fang Li

-complete the <u>attached personnel report</u> (\*\*please include eRA username for key personnel, GRAs and postdocs) -budget for \$372,400 (amount includes both direct and indirect costs). In case it is useful I attached the budget information submitted last year.

-budget justification

-\*\*Please note that UNC now requires a specific templated Letter of Intent (LOI) to be completed by subcontractors and we have included the template in this email.

Amy Sims, Ph.D. Research Associate Professor UNC Chapel Hill Office phone: 919-966-7991 Email: sims0018@ad.unc.edu

### 1. 2590-fp7\_all personnel report.docx

Type:application/vnd.openxmlformats-officedocument.wordprocessingml.documentSize:40 KB (41,474 bytes)

### 2. LOI for Subcontractors.doc

Туре:	application/vnd.ms-word
Size:	26 KB (27,136 bytes)

### 3. Fang Li Yr3 EGMS Budget 477439 on 1-17-17.pdf

Туре:	application/pdf
Size:	557 KB (570,819 bytes)

#### ALL PERSONNEL REPORT

GRANT NUMBER

Place this form at the end of the signed original copy of the application. Do not duplicate.

Always list the PD/PI(s). In addition, list all other personnel who participated in the project during the current budget period for at least one person month or more, regardless of the source of compensation (a person month equals approximately 160 hours or 8.3% of annualized effort). Use the following abbreviated categories for describing Role on Project:

- PD/PI\*
- Co-Investigator
- Faculty
- Postdoctoral (scholar, fellow, or other postdoctoral position)\*
- Technician
- Staff Scientist (doctoral level)

Statistician

- Graduate Student (research assistant)
- Non-student Research Assistant
- Undergraduate Student
- High School Student
- Consultant
- Other (please specify)

If personnel are supported by a Reentry or Diversity Supplement please indicate such after the Role on Project, using the following abbreviations: RS - Reentry Supplement; DS - Diversity Supplement.

\*Commons ID required for any personnel holding this Role on Project and for all individuals supported by a Reenty or Diversity Supplement. The Commons ID will be required in the future for all individuals with a graduate student, or undergraduate role. The Commons ID is strongly encouraged, but not required, for all other Project Personnel.

Use Cal (calendar), Acad, or Summer to enter months devoted to project.

			SSN (last 4 digits)		DoB (MM /YY)			
Commons ID*	Name	Degree(s)	digits)	Role on Project	(MM /YY)	Cal	Acad	Summer

#### Sample Outgoing Subcontractor Commitment Letter

Instructions: Please provide this letter as a template/guideline to other entities participating as subcontracts under UNC-CH's prime award. Have the subcontractor/organization fill in the blank areas and those areas marked in **BOLD ITALICS**.

#### Organization Letterhead Organization Name Organization Address

Date

The University of North Carolina at Chapel Hill (UNC-CH) *Department Address* 

Reference: Response to solicitation/RFP/RFA number \_\_\_\_\_, entitled \_\_\_\_\_, dated

Dear\_\_\_\_,

This letter confirms that the appropriate program and administrative personnel at *Organization* have reviewed the above referenced Solicitation/RFP/RFA and are committed to enter into a subcontract with The University of North Carolina at Chapel Hill (UNC-CH) for the performance period of \_\_\_\_\_\_\_ to \_\_\_\_\_\_. The work to be performed by *Organization* \_\_\_\_\_\_\_ does \_\_\_\_\_\_ does not include \_\_\_\_\_\_ animal and/or \_\_\_\_\_\_ human research subjects. The UNC-CH Principal Investigator on this proposal is \_\_\_\_\_\_. *Organization* \_\_\_\_\_\_\_ does \_\_\_\_\_\_ does not maintain an active and enforced conflict of interest policy meeting the requirements of 42 CFR Part 50, Subpart F and 45 CFR Part 94.

The *Organization's* budget, budget justification and scope of work are provided as separate enclosures to this letter and the DUNS number for the organization is \_\_\_\_\_\_. The estimated cost of the proposed subcontract will not exceed \$\_\_\_\_\_\_ and includes appropriate direct and indirect costs.

Furthermore, by submission of this commitment letter *Organization* and its Principal Investigator (PI) certify (1) that the information submitted within the application is true, complete and accurate to the best of the *Organization's* and PI's knowledge; (2) that any false, fictitious, or fraudulent statements or claims may subject the *Organization* and PI to criminal, civil, or administrative penalties; and (3) that the PI agrees to accept responsibility for the scientific conduct of the project and to provide the required progress reports if an award is made as a result of UNC-CH's application.

If you have any questions, please contact the undersigned at \_\_\_\_\_.

Sincerely,

Signature of Authorized Organization Official

Signature of Principal Investigator

Enclosed: Budget, Budget Justification, Scope of Work

DETAILED BUDGET FOR NEXT BUDGET	FROM	THROUGH	GRANT NUMBER
PERIOD – DIRECT COSTS ONLY			

List PERSONNEL (Applicant organization only) Use Cal, Acad, or Summer to Enter Months Devoted to Project Enter Dollar Amounts Requested (*omit cents*) for Salary Requested . . .

		iojeci		
Enter Dollar Amounts Requested	d <i>(omit cent</i> s) for Salary F	Requested a	and Fringe E	Benefits

NAME	ROLE ON PROJECT	Cal. Mnths	Acad. Mnths	Summer Mnths	SALARY REQUESTED	FRINGE BENEFITS	TOTALS
	PD/PI						
	SUBTOTALS						
CONSULTANT COSTS							
EQUIPMENT (Itemize)							
SUPPLIES (Itemize by category	<i>y)</i>						
TRAVEL							
TRAVEL							
INPATIENT CARE COSTS							
OUTPATIENT CARE COSTS							
ALTERATIONS AND RENOVA	TIONS (Itemize by catego	ory)					
OTHER EXPENSES (Itemize b	y category)						
<b></b>							
SUBTOTAL DIRECT COSTS FOR NEXT BUDGET PERIOD				\$			
CONSORTIUM/CONTRACTUAL COSTS DIRECT COSTS							
CONSORTIUM/CONTRACTUA	CONSORTIUM/CONTRACTUAL COSTS FACILITIES AND ADMINISTRATIVE COSTS						
TOTAL DIRECT COSTS FO	DR NEXT BUDGET PE	RIOD (Ite	m 8a, Fac	e Page)			\$

BUDGET JUSTIFICATION	GRANT NUMBER
Bebeel ween loanen	

Provide a detailed budget justification for those line items and amounts that represent a significant change from that previously recommended. Use continuation pages if necessary.

CURRENT BUDGET PERIOD	ROUGH
-----------------------	-------

Explain any estimated unobligated balance (including prior year carryover) that is greater than 25% of the current year's total budget.

\_

## Re: Progress Report for UNC led R01 summary for Year 3 and budget for Year 4

From:	Sims, Amy C <sims0018@email.unc.edu></sims0018@email.unc.edu>
То:	Fang Li <lifang@umn.edu></lifang@umn.edu>
Cc:	Lynn Weber <weber117@umn.edu>, Moore, Victoria L <victoria_moore@unc.edu>, Caldwell, Chandra <ccaldwel@email.unc.edu>, Baric, Ralph S <rbaric@email.unc.edu>, Anne Mockovak <a-mock@umn.edu>, Dawn Foster <fosterd@umn.edu></fosterd@umn.edu></a-mock@umn.edu></rbaric@email.unc.edu></ccaldwel@email.unc.edu></victoria_moore@unc.edu></weber117@umn.edu>
Sent:	January 9, 2018 9:01:54 PM CST
Received:	January 9, 2018 9:02:00 PM CST
Hi Fang,	
Thank you for le	etting me know. I appreciate it.
Dawn and Anne	,
Please let me kn	ow if you have any questions. I have a copy of all of the documents submitted by UMN last
year if you woul	d like them.
Thank you. Amy	y

Sent from my iPhone

On Jan 9, 2018, at 9:04 PM, Fang Li <<u>lifang@umn.edu</u>> wrote:

Hi Amy,

Thanks for your message. I recently switched to another department at the University of Minnesota. Lynn is no longer my grant manager.

I am CC'ing my new grant managers Dawn and Anne here.

Best, Fang

On Tue, Jan 9, 2018 at 4:50 PM, Sims, Amy C <<u>sims0018@email.unc.edu</u>> wrote:

All,

UNC will need the following information for the R01 AI110700 Progress Report by <u>February 1</u>, <u>2018</u>.

Please send the required documents to Victoria Moore and Chandra Caldwell cc'd above.

Thank you in advance! Please let me know if you have any questions. Best wishes, Amy

From the University of Minnesota

-other support for Fang Li

-complete the <u>attached personnel report</u> (\*\*please include eRA username for key personnel, GRAs and postdocs)

-budget for \$372,400 (amount includes both direct and indirect costs). In case it is useful I attached the budget information submitted last year.

-budget justification

-\*\*Please note that UNC now requires a specific templated Letter of Intent (LOI) to be completed by subcontractors and we have included the template in this email.

Amy Sims, Ph.D.

Research Associate Professor

UNC Chapel Hill

Office phone: <u>919-966-7991</u>

Email: sims0018@ad.unc.edu

# Re: The DPP4-binding MERSr-CoV was published by the HKU group

From:	
То:	Fang Li <lifang@umn.edu></lifang@umn.edu>
Cc:	zlshi <zlshi@wh.iov.cn></zlshi@wh.iov.cn>
Sent:	January 19, 2018 2:30:38 PM CST
Received:	January 19, 2018 2:30:42 PM CST

All documents submitted. Waiting for the final check from the first corresponding author as required.

2018年1月19日 上午11:20, "Fang Li" <<u>lifang@umn.edu</u>>写道: please submit your manuscript to JVI today!

On Fri, Jan 19, 2018 at 11:16 AM, Dear Dr. Shi and Dr. Li

I would like to inform you that the DPP4-binding MERSr-CoV was published by HKU group on *The Journal of Infectious Diseases* 

> wrote:

https://academic.oup.com/jid/advance-article/doi/10.1093/infdis/jiy018/4810771

Best,



### RE: new manuscript

From:	Baric, Ralph S <rbaric@email.unc.edu></rbaric@email.unc.edu>
То:	Fang Li <lifang@umn.edu></lifang@umn.edu>
Cc:	Baric, Toni C <antoinette_baric@med.unc.edu></antoinette_baric@med.unc.edu>
Sent:	February 7, 2018 7:50:42 AM CST
Received:	February 7, 2018 7:50:45 AM CST
Hi Fang. great to hear from	vou and I hope vour doing well. I'd like to talk with you and toni can set up a time. Am
	Looks like an interesting paper. we also have some updates to

discuss. I'll put some slides together as well. Talk with you soon. ralph

From: Fang Li [mailto:lifang@umn.edu] Sent: Tuesday, February 6, 2018 9:18 PM To: Baric, Ralph S <rbaric@email.unc.edu> Subject: new manuscript

Dear Ralph,

Hope you are doing well. Please see attached a new manuscript on which you are a co-author. I would appreciate it if you could get your comments back to me in two weeks. I will be happy to talk on the phone about this work and some other progresses on coronaviruses.

Best, Fang --Fang Li, Ph.D. Associate Professor Department of Veterinary and Biomedical Sciences University of Minnesota Twin Cities 612-625-6149, <u>lifang@umn.edu</u> <u>http://www.msi.umn.edu/~lifang</u>

### Re: new manuscript

From:	Fang Li <lifang@umn.edu></lifang@umn.edu>	
То:	Baric, Toni C <antoinette_baric@med.unc.edu></antoinette_baric@med.unc.edu>	
Cc:	Baric, Ralph S <rbaric@email.unc.edu></rbaric@email.unc.edu>	
Sent:	February 8, 2018 10:42:14 AM CST	
Received:	February 8, 2018 10:42:14 AM CST	
Great. Talk to Ralph then. Thanks.		

On Thu, Feb 8, 2018 at 10:01 AM, Baric, Toni C <a href="mailto:antoinette\_baric@med.unc.edu">antoinette\_baric@med.unc.edu</a>> wrote:

Hi Fang,

Yes it would. Please call

Thank you

Toni

From: Fang Li [mailto:lifang@umn.edu]
Sent: Thursday, February 08, 2018 11:01 AM
To: Baric, Toni C <antoinette\_baric@med.unc.edu>
Cc: Baric, Ralph S <rbaric@email.unc.edu
Subject: Re: new manuscript</pre>

Hi Toni,

Would 11 am of your time work for Ralph?

Thanks,

Fang

On Thu, Feb 8, 2018 at 9:55 AM, Baric, Toni C <a href="mailto:antoinette\_baric@med.unc.edu">antoinette\_baric@med.unc.edu</a>> wrote:

Dear Fang,

Ralph is available Friday morning. What time works for you?

Best regards Toni

From: Fang Li [mailto:lifang@umn.edu]
Sent: Thursday, February 08, 2018 10:37 AM
To: Baric, Ralph S <<u>rbaric@email.unc.edu</u>>
Cc: Baric, Toni C <<u>antoinette\_baric@med.unc.edu</u>>
Subject: Re: new manuscript

Hi Ralph,

Hope you are It would be great to talk about progresses, plans, and future grant applications. I made some changes to the discussion part of the manuscript, which is being attached again (the other parts remain unchanged).

Hi Toni,

I will be available on Friday morning and also most of next week. Please let me know what would be a good time for Ralph for the phone conversation.

Best,

Fang

On Wed, Feb 7, 2018 at 7:50 AM, Baric, Ralph S <<u>rbaric@email.unc.edu</u>> wrote:

Hi Fang, great to hear from you and I hope your doing well. I'd like to talk with you and toni can set up a time. Am Looks like an interesting paper. we also have some updates to discuss. I'll put some slides together as well. Talk with you soon. ralph

From: Fang Li [mailto:lifang@umn.edu]
Sent: Tuesday, February 6, 2018 9:18 PM
To: Baric, Ralph S <<u>rbaric@email.unc.edu</u>>
Subject: new manuscript

Dear Ralph,

Hope you are doing well. Please see attached a new manuscript on which you are a co-author. I would appreciate it if you could get your comments back to me in two weeks. I will be happy to talk on the phone about this work and some other progresses on coronaviruses.

Best,

Fang

--

Fang Li, Ph.D. Associate Professor Department of Veterinary and Biomedical Sciences University of Minnesota Twin Cities <u>612-625-6149</u>, <u>lifang@umn.edu</u> <u>http://www.msi.umn.edu/~lifang</u>

## Re: [Viruses] Special Issue "MERS-CoV " Invitation Templates

From:	Fang Li <lifang@umn.edu></lifang@umn.edu>
То:	Du, Lanying <ldu@nybc.org></ldu@nybc.org>
Sent:	March 28, 2018 1:36:52 PM CDT
Received:	March 28, 2018 1:36:52 PM CDT
我是不是要贡献一篇文章这个问	题,容我想几天吧。现在先假设我要贡献一篇吧。

On Wed, Mar 28, 2018 at 11:07 AM, Du, Lanying <<u>LDu@nybc.org</u>> wrote:

The journal allows five articles per SI to be published free of charge (including an article from the GE if he/she chooses to contribute); the remaining articles incur an article processing fee.

We may waive processing fee for Erik if you agrees to contribute. So, I will remove below highlighted sentence in the invitation letter to him: "*Viruses* is an Open Access journal and indexed by Web of Science, PubMed and other databases. It will charge a modest processing fee to publish your manuscript".

In this case, we will have 3 more articles that can be free of charge. We will decide which three could be free of charge.

From: Fang Li [mailto:<u>lifang@umn.edu</u>] Sent: Wednesday, March 28, 2018 10:14 AM To: Du, Lanying

Subject: Re: [Viruses] Special Issue "MERS-CoV " Invitation Templates

And Bart ho that is all

On Wed, Mar 28, 2018 at 9:12 AM Fang Li <<u>lifang@umn.edu</u>> wrote:

Also Vince m.

On Wed, Mar 28, 2018 at 9:11 AM Fang Li <<u>lifang@umn.edu</u>> wrote:

i will take care of Ralph, gf GAO, Susan baker, Gary Whittaker, Tom Gallagher, David V.

On Wed, Mar 28, 2018 at 9:08 AM Fang Li < lifang@umn.edu > wrote:

just send to your friends. i will send to my friends.

On Wed, Mar 28, 2018 at 8:49 AM Du, Lanying <<u>LDu@nybc.org</u>> wrote:

I will send out invitations to the listed authors shortly.

Sent from my iPhone

> On Mar 27, 2018, at 11:34 PM, Allison Yang/MDPI <<u>allison.yang@mdpi.com</u>> wrote: >> Dear Lanying, dear Fang, > > Thanks for your list. It looks good. We will appreciate it if you could > send them personal invitations. I am also pleased to know you will > contribute to this special issue. >> Please copy me/the journal if you are sending any personal invitations > (I would follow-up if people are interested). Feel free to let me know > if I may be of any assistance. > > Finally, I attach an image and a flyer that you may use in > presentation(s) if you like. >> Thank you, > Allison >>> On 3/28/2018 11:06 AM, Du, Lanying wrote: >> Dear Allison, >>> We have summarized a list of experts in the MERS-CoV field who might be able to contribute to this special issue (attached). Please let us know whether we need to send out invitations to these authors. > >>> >> By the way, I plan to contribute a paper to this special issue. I have put my name on the list. >>>> Best regards, >>>> Lanying >> >> >> From: Allison Yang/MDPI AG <allison.yang@mdpi.com> >> Sent: Wednesday, March 14, 2018 1:35 AM >> To: Du, Lanying; Fang Li >> Cc: viruses@mdpi.com >> Subject: Re: [Viruses] Special Issue "MERS-CoV " Invitation Templates >>>> Dear Fang, dear Lanying, >> >> Thanks for your reply. We are pleased to know you will share the list >> with us and send out personal invitations. >> >> For your convenience, I am attaching you a template for the

>> invitation, of course it is up to you if you want to use the template,

>> or a personalized message. >> >> Thank you, just let me know if I may be of any assistance. >> >> Best. >> Allison >>>>> On 3/14/2018 1:33 AM, Du, Lanying wrote: >>> Dear Allison, >>> >>> Thanks for the information. >>> >>> Yes, we have a list of experts in the MERS-CoV field who might be able to contribute a research paper or a review article to this special issue. We are sorting out the list and will share with you once it is ready. >>> >>> Sure, we will CC you and the Viruses Editorial Office if we send out personal invitations. >>> >>> Best regards, >>> Lanying >>> >>> >>> -----Original Message----->>> From: Allison Yang/MDPI AG [mailto:allison.yang@mdpi.com] >>> Sent: Monday, March 12, 2018 11:29 PM >>> To: Fang Li; Du, Lanying >>> Cc: viruses@mdpi.com >>> Subject: [Viruses] Special Issue "MERS-CoV " Website Is Ready >>> >>> Dear Fang, dear Lanying, >>> >>> The website is ready. You can access it at http://www.mdpi.com/journal/viruses/special issues/MERS CoV >>> Please let us know if everything looks fine. >>>

>>> I would like to confirm with you if you are planning to send some personal invitations to some colleagues to contribute to the Special Issue (Do you have already a list of people you would like to invite yourself?). If so, would you please fill in the document attached with their names and email addresses. You may start sending out invitations according to your own schedule. However, we kindly ask you to CC me

>>> (<u>allison.yang@mdpi.com</u>) and the Viruses Editorial Office

>>> (<u>viruses@mdpi.com</u>) in your e-mails, so that we can follow up with the contributors and assist them with the submission process.

>>>

>>> Also, ResearchGate now offers scholars the possibility to show their new projects on their profile and this can be used to advertise projects like conferences, books or special issues. >>> Please see two examples here:

>>> <u>https://www.researchgate.net/project/Special-Issue-Viruses-Infection-and-Apoptosis-in-Viruses</u>

>>> https://www.researchgate.net/project/I-am-Guest-Editor-for-the-special-issue-Oncolytic-Viruses-as-a-Novel-Form-of-Immunotherapy-for-Cancer-in-the-journal-Biomedicines

>>> Would you mind, if you have an account, adding our special issue "MERS-CoV" to your projects? This way, your network would be directly notified about it.

>>> Thank you and I look forward to hearing from you again.

>>> >>> Best wishes, >>> Allison >>> >>>> On 3/10/2018 9:51 AM, Allison Yang/MDPI AG wrote: >>>> Dear Fang, dear Lanying, >>>> >>>> Thank you for your summary. We will proceed to setting up the website >>>> as soon as possible and let you know when it's ready. >>>> >>>> Yes, the first step after setting up the website, is to start with the >>>> Special Issue promotion. We will appreciate it if you will have a list >>>> of people you would like to invite yourself. I will provide you with >>>> more details once the website ready. >>>> >>>> Have a nice weekend! >>>> >>>> Best. >>>> Allison >>>> >>>> On 3/10/2018 5:39 AM, Liu, Shan-Lu wrote: >>>>> Hi Fang and Lanying, >>>>> That was great, and thanks for quickly put this together. The next >>>>> step I guess to send the website to colleagues and to spread it by words. >>>>> Cheers! >>>>> >>>> Shan-Lu Liu sent from iPhone >>>>> >>>>> >>>>> On Mar 9, 2018, at 4:14 PM, Fang Li <a>lifang@umn.edu</a> >>>> <mailto:lifang@umn.edu>> wrote: >>>>> >>>>> Dear Allison, >>>>>> >>>>> Please see attached the summary we drafted. If you have any >>>>> questions, please let us know. >>>>>> >>>>> Best. >>>>> Fang >>>>>> >>>>> On Mon, Mar 5, 2018 at 9:35 PM, Allison Yang/MDPI AG >>>>> <allison.yang@mdpi.com <mailto:allison.yang@mdpi.com>> wrote: >>>>>> >>>>>> Dear Fang, dear Lanying, >>>>>> >>>>>> Thanks for your reply. I look forward to receiving your summary next week. >>>>>> >>>>>> >>>>>> Please let me know if I may be of any assistance. I look forward to >>>>>> working with you! >>>>>> >>>>>> Best, >>>>>> Allison >>>>>> >>>>>> On 3/6/2018 3:49 AM, Fang Li wrote:

>>>>>> Dear Allison and Shan-Lu, >>>>>> >>>>>> Thanks for giving Lanying and me the opportunity to guest edit >>>>>> >>>>>> this >>>>>> special issue on MERS coronavirus. We will try our best to make this >>>>>> issue reflect the cutting edge progress of the field. As the >>>>>> >>>>>> first step, we will draft the summary in the next week or so. >>>>>> >>>>>> >>>>>> Best, Fang >>>>> >>>>>> >>>>>> On Sun, Mar 4, 2018 at 11:58 PM, Allison Yang/MDPI AG >>>>>> <allison.yang@mdpi.com <mailto:allison.yang@mdpi.com> >>>>>> >>>>>> <mailto:allison.yang@mdpi.com<mailto:allison.yang@mdpi.com>>> >>>>>> wrote: >>>>>> Dear Fang and Lanying (if I may), >>>>>> >>>>>> We are pleased you are willing to guest edit this special >>>>>> issue. I would >>>>>> >>>>>> like to follow-up on Shan-Lu's email and give you a few more details >>>>>> about the process: >>>>>> >>>>>> 1. The first step would be to set-up the website of the >>>>>> >>>>>> special issue. >>>>>> In order to do that we would need a brief introduction to describe the >>>>>> aims and scope of the issue, a list of key words and >>>>>> >>>>>> details about the Guest Editor. Please find attached a form with the >>>>>> required details and >>>>> >>>>>> some examples here: >>>>>> http://www.mdpi.com/journal/viruses/special issues/smallpox40 >>>>>> >>>>>> >>>>> <http://www.mdpi.com/journal/viruses/special issues/smallpox40> >>>>>> <http://www.mdpi.com/journal/viruses/special issues/smallpox40 >>>>>> >>>>>> >>>>> <http://www.mdpi.com/journal/viruses/special issues/smallpox40>> >>>>>> >>>>> http://www.mdpi.com/journal/viruses/special issues/hiv vaccines >>>>> <<u>http://www.mdpi.com/journal/viruses/special\_issues/hiv\_vaccines></u> >>>>>> >>>>>> >>>>> <http://www.mdpi.com/journal/viruses/special issues/hiv vaccines >>>>>> >>>>> <http://www.mdpi.com/journal/viruses/special issues/hiv vaccines>> >>>>>> >>>>>> Please also specify the exact title and the deadline for

>>>>>>	submissions
>>>>>>	(normally we allow 6-9 months).
>>>>>>	
>>>>>>	2. Once the website is ready, we start the promotion as
>>>>>>	described by
>>>>>>	Shan-Lu in his previous email. If you are planning to
>>>>> atte	
>>>>>>	conference relevant to the topic of the special issue, we
>>>>>>	can produce
>>>>>>	a flyer for the special issue and offer a discount for
>>>>> all 1	
>>>>>>>>>>>>>>>>>>>>>>>>>>>>>>>>>>>>>>>	participants of that conference, in case you want to invite people to
>>>>>>	contribute. It worked well in other occasions.
>>>>>>	contribute. It worked wen in other occasions.
>>>>>>	All the 'nitty-gritty' part of the process will be handled
>>>>>>	by in-house
>>>>>>	editors: inviting reviewers, sending reminders, collecting
>>>>>>	review
>>>>>>	reports, sending papers for revisions, then sending
>>>>>	revised papers
>>>>>>	back to reviewers, etc. The GE approves each submitted
>>>>>>	paper and
>>>>>	proposed reviewers before the papers are sent out for
>>>>> revi	lew.
>>>>>>	
>>>>>>>>>>>>>>>>>>>>>>>>>>>>>>>>>>>>>>>	However, we are open to organize the process as you wish, if the
>>>>>>	described outline does not work for you.
>>>>>>	described butmie does not work for you.
>>>>>>	Look forward to hearing from you.
>>>>>>	
>>>>>>	Kind regards,
>>>>>>	Allison
>>>>>	
>>>>>>	MDPI AG
>>>>>>	Viruses Editorial Office
>>>>>>	St. Alban-Anlage 66, 4052 Basel, Switzerland
>>>>>>	$Tel.: +41 \ 61 \ 683 \ 77 \ 34 < tel: \% 2B41\% 2061\% 20683\% 2077\% 2034 > $
>>>>>>>>>>>>>>>>>>>>>>>>>>>>>>>>>>>>>>>	<tel:%2b41%2061%20683%2077%2034>; Fax: +41 61 202 80 18 <tel:%2p41%2061%20302%2080%2018></tel:%2p41%2061%20302%2080%2018></tel:%2b41%2061%20683%2077%2034>
>>>>>>>>>>>>>>>>>>>>>>>>>>>>>>>>>>>>>>>	302 89 18 < <u>tel:%2B41%2061%20302%2089%2018</u> > E-Mail: <u>viruses@mdpi.com</u> < <u>mailto:viruses@mdpi.com</u> >
>>>>>>	<mailto:viruses@mdpi.com <mailto:viruses@mdpi.com="">&gt;</mailto:viruses@mdpi.com>
>>>>>>	http://www.mdpi.com/journal/viruses/
>>>>>>	<a href="http://www.mdpi.com/journal/viruses/">http://www.mdpi.com/journal/viruses/</a>
>>>>>>	<u> </u>
>>>>>>	< <u>http://www.mdpi.com/journal/viruses/</u>
>>>>>>	< <u>http://www.mdpi.com/journal/viruses/</u> >>
>>>>>>	
>>>>>>	On 3/5/2018 11:35 AM, Liu, Shan-Lu wrote:
>>>>>>	
>>>>>>	Dear Fang and Lanying:
>>>>>>	
>>>>>>	Thank you so much for agreeing to be the Guest Editors of the
>>>>>>	

>>>>>>	special
>>>>>>	issue of "MERS-CoV (Coronaviruses)".
>>>>>	
>>>>>	Below please find some basic information. *//*Allison
>>>>>	will send
>>>>>	you more
>>>>>	detailed information.
>>>>>	
>>>>>>	*/What Does a Guest Editor Do?/* Most of the work flow
>>>>>>	involved in
>>>>>>	running the special issue will be handled by the
>>>>> edite	orial
>>>>>>	office, so
>>>>>>	the work load for you would not be heavy. Below is a
>>>>>>	list of the
>>>>>>	primary
>>>>>>	responsibilities of a Guest Editor:
>>>>>>	
>>>>>>	1. Preparing a short summary (about 150 words) and
>>>>>>	keywords to
>>>>>>	introduce
>>>>>>	this issue to authors and readers. See
>>>>>>	
>>>>>>	here< <u>http://www.mdpi.com/journal/viruses/special_issues</u>
>>>>>>	<http: journal="" special_issues="" viruses="" www.mdpi.com=""></http:>
>>>>>>	<http: issues<="" journal="" special="" td="" viruses="" www.mdpi.com=""></http:>
>>>>>>	<http: journal="" special_issues="" viruses="" www.mdpi.com="">&gt;&gt; for</http:>
>>>>> curr	· · · · · -
>>>>>>	Special Issues (noting that many are still open and
>>>>>>	will gather
>>>>>>	further
>>>>>>	papers in the coming months);
>>>>>>	
>>>>>>	2. Inviting leading investigators in the field to
>>>>>>	contribute
>>>>>>	articles
>>>>>>	(the /Viruses/ editorial office will also solicit some
>>>>>>	papers, in
>>>>>>	consultation with you);
>>>>>>	• *
>>>>>>	3. Pre-checking new submissions before review, and
>>>>>>	later making the
>>>>>>	final decision as to whether a paper is acceptable or
>>>>>>	not after peer
>>>>>>	review and author's revision;
>>>>>>	
>>>>>>	4. If the opportunity arises, promoting the Special
>>>>>>	Issue when
>>>>>>	attending
>>>>>>	conferences.
>>>>>>	
>>>>>>	*//*
>>>>>>	
>>>>>>	*/What Do You Get out of It? /*Our Guest Editors tend
>>>>>>	to enjoy the

	annanian an ditamillainn ann a sannala af a ditina
>>>>>>>>>>>>>>>>>>>>>>>>>>>>>>>>>>>>>>>	experience, and it will give you a sample of editing
>>>>>>>>>>>>>>>>>>>>>>>>>>>>>>>>>>>>>>>	at a journal
>>>>>>>>>>>>>>>>>>>>>>>>>>>>>>>>>>>>>>>	without having to make the normal full commitment. Having seen how
>>>>>>	8
>>>>>>	papers are viewed at the editorial level, I have personally
>>>>>>	learned a
>>>>>>	lot about how to write and present work to help it get
>>>>>>	noticed.
>>>>>>	As Guest
>>>>>>	Editor you are able to invite up to five papers that
>>>>> will	Editor you are able to more up to note papers that
>>>>>>>>>>>>>>>>>>>>>>>>>>>>>>>>>>>>>>	qualify for a
>>>>>>	waiver of the Article Processing Charges (APC).
>>>>>>	Finally, also
>>>>>>	from my
>>>>>>	current situation submitting my dossier for tenure,
>>>>>>	the exposure and
>>>>>>	experience look good to the tenure committee.
>>>>>>	experience rook good to the tenure committee.
>>>>>>	//
>>>>>>	
>>>>>>	/Viruses/is a fully open access journal, with a
>>>>>>	current Impact
>>>>>>	Factor of
>>>>>>	3.465. The Article Processing Charge (APC) for
>>>>>>	accepted papers
>>>>>>	is CHF
>>>>>>	1500. For papers submitted after 1 January 2018, an
>>>>>>	APC of CHF
>>>>>	1600 will
>>>>>	apply. Please feel free to let me know if you have any
>>>>>	questions. I
>>>>>>	hope you will agree to participate in the project. I
>>>>>>	think it
>>>>>>	could be a
>>>>>>	great experience and I look forward to working with you.
>>>>>>	
>>>>>	*Here's How We Typically Run Our Special Issues *
>>>>>>	
>>>>>>	Usually we set the submission deadline at 6 months
>>>>>>	past the
>>>>>>	initiation
>>>>>>	of the Special Issue (so if we initiated the special
>>>>>>	issue now, the
>>>>>>	submission deadline would be around April 2018).
>>>>>>	The Court E liter inside a solution of the term
>>>>>>	The Guest Editor invites a select group of the top
>>>>>>>>>>>>>>>>>>>>>>>>>>>>>>>>>>>>>>>	people in the field
>>>>>>>>>>>>>>>>>>>>>>>>>>>>>>>>>>>>>>>	
>>>>>>>>>>>>>>>>>>>>>>>>>>>>>>>>>>>>>>>	who may contribute a paper. The editorial office also
>>>>>>>>>>>>>>>>>>>>>>>>>>>>>>>>>>>>>>>	prepares a Special
>>>>>>	Special Issue (SI) announcement that they email to a selected,
>>>>>>	but somewhat
	out somewhat

>>>>>>	broader group of people active in the field. The
>>>>>>	announcement
>>>>>>	and the
>>>>>>	email list are prepared in consultation with the Guest
>>>>>>	Editor
>>>>>>	(GE). We
>>>>>>	thus receive articles from authors who were
>>>>>>	specifically invited
>>>>>>	by the
>>>>>>	GE and articles submitted in response to the SI
>>>>>>	announcement.
>>>>>>	
>>>>>>	As you might imagine, the quality of articles that we
>>>>>>	get from
>>>>>>	direct GE
>>>>>>	invites is usually higher than that of the unsolicited
>>>>>>	articles,
>>>>>>	so we
>>>>>	encourage GEs to invite as many of the best people as
>>>>>	possible.
>>>>>	
>>>>>	If you would prefer limiting your SI to authors you
>>>>>	specifically
>>>>>>	invite,
>>>>>	we will not send out a SI announcement. Ideally, we
>>>>>	would like
>>>>>	to have
>>>>>>	at least 10 articles per SI (some have had many more);
>>>>>>	a minimum
>>>>>	of five
>>>>>	is required to constitute a SI.
>>>>>	
>>>>>	Because Viruses is an open-access journal, it is
>>>>> free	
>>>>>	everyone and
>>>>>	there is no subscription fee. The journal thus needs
>>>>>>	to charge an
>>>>>	article processing charge for some of its articles.
>>>>>>	The journal
>>>>>	allows
>>>>>>	five articles per SI to be published free of charge
>>>>>>	(including an
>>>>>	article from the GE if he/she chooses to contribute);
>>>>>	the remaining
>>>>>>	articles incur an article processing fee.
>>>>>	
>>>>>>	Shan-Lu
>>>>>>	
>>>>>>	ignature_70484252
>>>>>>	
>>>>>>	Shan-Lu Liu, M.D., Ph.D.
>>>>>>	
>>>>>>	Professor
>>>>>>	
>>>>>>	Director, Viruses and Emerging Pathogens Program,

>>>>>>	Infectious
>>>>>>	Diseases
>>>>>>	Institute
>>>>>>	
>>>>>>	Investigator, Center for Retrovirus Research
>>>>>>	
>>>>>>	Department of Veterinary Biosciences
>>>>>>	· ·
>>>>>>	The Ohio State University
>>>>>>	·
>>>>>>	1900 Coffey Rd, Room 480 VMAB
>>>>>>	
>>>>>>	Columbus, Ohio 43210
>>>>>>	
>>>>>>	Phone: (614) 292-8690 <tel:%28614%29%20292-8690></tel:%28614%29%20292-8690>
>>>>>>	<tel:%28614%29%20292-8690></tel:%28614%29%20292-8690>
>>>>>>>	
>>>>>>	Fax: (614) 292-6473 <tel:%28614%29%20292-6473></tel:%28614%29%20292-6473>
>>>>>>	<tel:%28614%29%20292-6473></tel:%28614%29%20292-6473>
>>>>>>	
>>>>>>	Email: liu.6244@osu.edu <mailto:liu.6244@osu.edu></mailto:liu.6244@osu.edu>
>>>>>>	<mailto:liu.6244@osu.edu< th=""></mailto:liu.6244@osu.edu<>
>>>>>>	<mailto:liu.6244@osu.edu>&gt;<mailto:liu.6244@osu.edu< th=""></mailto:liu.6244@osu.edu<></mailto:liu.6244@osu.edu>
>>>>>>	<mailto:liu.6244@osu.edu></mailto:liu.6244@osu.edu>
>>>>>>	<mailto:liu.6244@osu.edu <mailto:liu.6244@osu.edu="">&gt;&gt;;</mailto:liu.6244@osu.edu>
>>>>>>	shan-lu.liu@osumc.edu <mailto:shan-lu.liu@osumc.edu></mailto:shan-lu.liu@osumc.edu>
>>>>>>	<mailto:shan-lu.liu@osumc.edu< th=""></mailto:shan-lu.liu@osumc.edu<>
>>>>>>	<mailto:shan-lu.liu@osumc.edu>&gt;<mailto:shan-lu.liu@osumc.edu< th=""></mailto:shan-lu.liu@osumc.edu<></mailto:shan-lu.liu@osumc.edu>
>>>>>>	<mailto:<u>shan-lu.liu@osumc.edu&gt;</mailto:<u>
>>>>>>	<mailto:shan-lu.liu@osumc.edu< td=""></mailto:shan-lu.liu@osumc.edu<>
>>>>>>	<mailto:shan-lu.liu@osumc.edu>&gt;&gt;</mailto:shan-lu.liu@osumc.edu>
>>>>>>	
>>>>>>	
>>>>>>	
>>>>>>>>>>>>>>>>>>>>>>>>>>>>>>>>>>>>>>>	
>>>>>>	
>>>>>>>>>>>>>>>>>>>>>>>>>>>>>>>>>>>>>>>	
>>>>>>>>>>>>>>>>>>>>>>>>>>>>>>>>>>>>>>>	*****************
>>>>>>>>>>>>>>>>>>>>>>>>>>>>>>>>>>>>>>>	Fang Li, Ph.D.
>>>>>>>>>>>>>>>>>>>>>>>>>>>>>>>>>>>>>>>	Associate Professor
>>>>>>>>>>>>>>>>>>>>>>>>>>>>>>>>>>>>>>>	Department of Veterinary and Biomedical Sciences
>>>>>>>>>>>>>>>>>>>>>>>>>>>>>>>>>>>>>>>	University of Minnesota Twin Cities
>>>>>>>>>>>>>>>>>>>>>>>>>>>>>>>>>>>>>>>	612-625-6149 <tel:612-625-6149>, lifang@umn.edu</tel:612-625-6149>
>>>>>>>>>>>>>>>>>>>>>>>>>>>>>>>>>>>>>>>	<mailto:<u>lifang@umn.edu&gt; <mailto:<u>lifang@umn.edu</mailto:<u></mailto:<u>
>>>>>>>>>>>>>>>>>>>>>>>>>>>>>>>>>>>>>>>	<mailto:lifang@umn.edu>&gt;</mailto:lifang@umn.edu>
>>>>>>>>>>>>>>>>>>>>>>>>>>>>>>>>>>>>>>>	http://www.msi.umn.edu/~lifang
>>>>>>>>>>>>>>>>>>>>>>>>>>>>>>>>>>>>>>>	< <u>http://www.msi.umn.edu/%7Elifang</u>
>>>>>>>>>>>>>>>>>>>>>>>>>>>>>>>>>>>>>>>	<a href="http://www.msi.umn.edu/%7Elifang">http://www.msi.umn.edu/%7Elifang&gt;&gt;</a>
>>>>>>>>>>>>>>>>>>>>>>>>>>>>>>>>>>>>>>>	<u>Inp.//www.inst.unin.cou//0/Entang</u> **********************************
>>>>>>>>>>>>>>>>>>>>>>>>>>>>>>>>>>>>>>>	
>>>>>>>>>>>>>>>>>>>>>>>>>>>>>>>>>>>>>>>	
>>>>>>>>>>>>>>>>>>>>>>>>>>>>>>>>>>>>>>>	
>>>>>>>>>>>>>>>>>>>>>>>>>>>>>>>>>>>>>>>	
>>>>>>>>>>>>>>>>>>>>>>>>>>>>>>>>>>>>>>>	
	 ***********************************
/	

>>>>> Fang Li, Ph.D. >>>>> Associate Professor >>>>> Department of Veterinary and Biomedical Sciences University of >>>>> Minnesota Twin Cities 612-625-6149, lifang@umn.edu >>>>> <mailto:lifang@umn.edu> http://www.msi.umn.edu/~lifang >>>>> <http://www.msi.umn.edu/%7Elifang> >>>>> <SI website request-MERS-CoV draft 030918.docx> >>>> >>> >>> [New York Blood Center]<http://www.nybloodcenter.org> >>> LIFESAVING INNOVATION SINCE 1964 >>> [New York Blood Center]<<u>https://www.facebook.com/newyorkbloodcenter</u>> [New York Blood Center] <<u>https://twitter.com/NYBloodCenter</u>> [New York Blood Center] <https://instagram.com/newyorkbloodcenter/> [New York Blood Center] <https://www.youtube.com/user/NewYorkBloodCenter> [New York Blood Center] <https://www.linkedin.com/company/new-york-blood-center> >>> Donate Blood<http://www.nybloodcenter.org/donate-blood/> | Volunteer<http://nybloodcenter.org/support-us/volunteer-nybc/> | Support NYBC<http://nybloodcenter.org/support-us/financial-contribution/> >>> >>> This email transmission and any documents, files or previous email messages attached to it may contain information that is confidential or legally privileged. If you are not the intended recipient or a person responsible for delivering this transmission to the intended recipient, you are hereby notified that you must not read this transmission and that any disclosure, copying, printing, distribution or use of this transmission is strictly prohibited. If you have received this transmission in error, please immediately notify the sender by telephone or return email and delete the original transmission and its attachments without reading or saving in any manner. >>> >>> >>> ><MERS-CoV.png> ><MERS-CoV-flyer.png>

--

Fang Li, Ph.D. Associate Professor Department of Veterinary and Biomedical Sciences University of Minnesota Twin Cities <u>612-625-6149</u>, <u>lifang@umn.edu</u>

http://www.msi.umn.edu/~lifang

--

Fang Li, Ph.D. Associate Professor Department of Veterinary and Biomedical Sciences University of Minnesota Twin Cities <u>612-625-6149</u>, <u>lifang@umn.edu</u> http://www.msi.umn.edu/~lifang

--

\*\*\*\*\*

Fang Li, Ph.D. Associate Professor Department of Veterinary and Biomedical Sciences University of Minnesota Twin Cities <u>612-625-6149</u>, <u>lifang@umn.edu</u> <u>http://www.msi.umn.edu/~lifang</u>

\_\_\_

Fang Li, Ph.D. Associate Professor Department of Veterinary and Biomedical Sciences University of Minnesota Twin Cities <u>612-625-6149</u>, <u>lifang@umn.edu</u> <u>http://www.msi.umn.edu/~lifang</u>

Fang Li, Ph.D. Associate Professor Department of Veterinary and Biomedical Sciences University of Minnesota Twin Cities 612-625-6149, <u>lifang@umn.edu</u> <u>http://www.msi.umn.edu/~lifang</u>

# Re: [Viruses] Special Issue "MERS-CoV " Invitation

From:	Allison Yang/MDPI <allison.yang@mdpi.com></allison.yang@mdpi.com>
To:	Du, Lanying <ldu@nybc.org>, Fang Li <lifang@umn.edu></lifang@umn.edu></ldu@nybc.org>
Cc:	viruses@mdpi.com
Sent:	March 28, 2018 11:11:58 PM CDT
Received:	March 28, 2018 11:12:04 PM CDT

Dear Lanying, dear Fang,

Thank you for having sent the invitations and for the information, I will follow-up and keep a record of the authors who accept/decline the invitation.

Thank you.

Best, Allison

On 3/28/2018 11:33 AM, Allison Yang/MDPI wrote:

Dear Lanying, dear Fang,

Thanks for your list. It looks good. We will appreciate it if you could send them personal invitations. I am also pleased to know you will contribute to this special issue.

Please copy me/the journal if you are sending any personal invitations (I would follow-up if people are interested). Feel free to let me know if I may be of any assistance.

Finally, I attach an image and a flyer that you may use in presentation(s) if you like.

Thank you, Allison

On 3/28/2018 11:06 AM, Du, Lanying wrote:

Dear Allison,

We have summarized a list of experts in the MERS-CoV field who might be able to contribute to this special issue (attached). Please let us know whether we need to send out invitations to these authors.

By the way, I plan to contribute a paper to this special issue. I have put my name on the list.

Best regards,

Lanying

From: Allison Yang/MDPI AG <allison.yang@mdpi.com> Sent: Wednesday, March 14, 2018 1:35 AM To: Du, Lanying; Fang Li Cc: viruses@mdpi.com Subject: Re: [Viruses] Special Issue "MERS-CoV " Invitation Templates

Dear Fang, dear Lanying,

Thanks for your reply. We are pleased to know you will share the list with us and send out personal invitations.

For your convenience, I am attaching you a template for the invitation, of course it is up to you if you want to use the template, or a personalized message.

Thank you, just let me know if I may be of any assistance.

Best, Allison

On 3/14/2018 1:33 AM, Du, Lanying wrote:

Dear Allison,

Thanks for the information.

Yes, we have a list of experts in the MERS-CoV field who might be able to contribute a research paper or a review article to this special issue. We are sorting out the list and will share with you once it is ready.

Sure, we will CC you and the Viruses Editorial Office if we send out personal invitations.

Best regards, Lanying

-----Original Message-----From: Allison Yang/MDPI AG [mailto:allison.yang@mdpi.com] Sent: Monday, March 12, 2018 11:29 PM To: Fang Li; Du, Lanying Cc: viruses@mdpi.com Subject: [Viruses] Special Issue "MERS-CoV " Website Is Ready

Dear Fang, dear Lanying,

The website is ready. You can access it at http://www.mdpi.com/journal/viruses/special\_issues/MERS\_CoV Please let us know if everything looks fine.

I would like to confirm with you if you are planning to send some personal invitations to some colleagues to contribute to the Special Issue (Do you have already a list of people you would like to invite yourself?). If so, would you please fill in the document attached with their names and email addresses. You may start sending out invitations according to your own schedule. However, we kindly ask you to CC me

(allison.yang@mdpi.com) and the Viruses Editorial Office (viruses@mdpi.com) in your e-mails, so that we can follow up with the contributors and assist them with the submission process.

Also, ResearchGate now offers scholars the possibility to show their new projects on their profile and this can be used to advertise projects like conferences, books or special issues. Please see two examples here: https://www.researchgate.net/project/Special-Issue-Viruses-Infection-and-Apoptosis-in-Viruses

https://www.researchgate.net/project/I-am-Guest-Editor-for-the-special-issue-Oncolytic-Viruses-as-a-Novel-Form-of-Immunotherapy-for-Cancer-in-the-journal-Biomedicines

Would you mind, if you have an account, adding our special issue "MERS-CoV" to your projects? This way, your network would be directly notified about it.

Thank you and I look forward to hearing from you again.

Best wishes, Allison

On 3/10/2018 9:51 AM, Allison Yang/MDPI AG wrote:

Dear Fang, dear Lanying,

Thank you for your summary. We will proceed to setting up the website as soon as possible and let you know when it's ready.

Yes, the first step after setting up the website, is to start with the Special Issue promotion. We will appreciate it if you will have a list of people you would like to invite yourself. I will provide you with more details once the website ready.

Have a nice weekend!

Best, Allison

On 3/10/2018 5:39 AM, Liu, Shan-Lu wrote:

Hi Fang and Lanying, That was great, and thanks for quickly put this together. The next step I guess to send the website to colleagues and to spread it by words.

Cheers!

Shan-Lu Liu sent from iPhone

On Mar 9, 2018, at 4:14 PM, Fang Li lifang@umn.edu <mailto:lifang@umn.edu>> wrote:

Dear Allison,

Please see attached the summary we drafted. If you have any questions, please let us know.

Best, Fang

On Mon, Mar 5, 2018 at 9:35 PM, Allison Yang/MDPI AG <allison.yang@mdpi.com <mailto:allison.yang@mdpi.com>> wrote:

Dear Fang, dear Lanying,

Thanks for your reply. I look forward to receiving your summary next week.

Please let me know if I may be of any assistance. I look forward to working with you!

Best, Allison

On 3/6/2018 3:49 AM, Fang Li wrote:

Dear Allison and Shan-Lu,

Thanks for giving Lanying and me the opportunity to guest edit this special issue on MERS coronavirus. We will try our best to make this issue reflect the cutting edge progress of the field. As the first step, we will draft the summary in the next week or so.

Best,

Fang

On Sun, Mar 4, 2018 at 11:58 PM, Allison Yang/MDPI AG <allison.yang@mdpi.com <mailto:allison.yang@mdpi.com>

<mailto:allison.yang@mdpi.com <mailto:allison.yang@mdpi.com>>> wrote:

Dear Fang and Lanying (if I may),

We are pleased you are willing to guest edit this special issue. I would like to follow-up on Shan-Lu's email and give you a few more details about the process:

 The first step would be to set-up the website of the special issue.
 In order to do that we would need a brief introduction to describe the aims and scope of the issue, a list of key words and details about the Guest Editor. Please find attached a form with the required details and some examples here:

http://www.mdpi.com/journal/viruses/special\_issues/smallpox40

<http://www.mdpi.com/journal/viruses/special\_issues/smallpox40>

<http://www.mdpi.com/journal/viruses/special\_issues/smallpox40

<http://www.mdpi.com/journal/viruses/special\_issues/smallpox40>>

http://www.mdpi.com/journal/viruses/special\_issues/hiv\_vaccines <a href="http://www.mdpi.com/journal/viruses/special\_issues/hiv\_vaccines">http://www.mdpi.com/journal/viruses/special\_issues/hiv\_vaccines</a>

<http://www.mdpi.com/journal/viruses/special\_issues/hiv\_vaccines

<http://www.mdpi.com/journal/viruses/special\_issues/hiv\_vaccines>>

Please also specify the exact title and the deadline for submissions (normally we allow 6-9 months).

2. Once the website is ready, we start the promotion as described by Shan-Lu in his previous email. If you are planning to attend a conference relevant to the topic of the special issue, we can produce a flyer for the special issue and offer a discount for all the participants of that conference, in case you want to invite people to contribute. It worked well in other occasions.

All the 'nitty-gritty' part of the process will be handled by in-house editors: inviting reviewers,sending reminders, collecting review reports, sending papers for revisions, then sending revised papers back to reviewers, etc. The GE approves each submitted paper and proposed reviewers before the papers are sent out for review.

However, we are open to organize the process as you wish, if the described outline does not work for you.

Look forward to hearing from you.

Kind regards, Allison

#### MDPI AG

Viruses Editorial Office St. Alban-Anlage 66, 4052 Basel, Switzerland Tel.: +41 61 683 77 34 <tel:%2B41%2061%20683%2077%2034> <tel:%2B41%2061%20683%2077%2034>; Fax: +41 61 302 89 18 <tel:%2B41%2061%20302%2089%2018> E-Mail: viruses@mdpi.com <mailto:viruses@mdpi.com> <mailto:viruses@mdpi.com <mailto:viruses@mdpi.com> http://www.mdpi.com/journal/viruses/ <http://www.mdpi.com/journal/viruses/>

<http://www.mdpi.com/journal/viruses/<http://www.mdpi.com/journal/viruses/>>

On 3/5/2018 11:35 AM, Liu, Shan-Lu wrote:

Dear Fang and Lanying:

Thank you so much for agreeing to be the Guest Editors of the special issue of "MERS-CoV (Coronaviruses)".

Below please find some basic information. \*//\*Allison will send you more detailed information.

\*/What Does a Guest Editor Do?/\* Most of the work flow involved in running the special issue will be handled by the editorial office, so the work load for you would not be heavy. Below is a list of the primary responsibilities of a Guest Editor:

 Preparing a short summary (about 150 words) and keywords to introduce this issue to authors and readers. See

here<http://www.mdpi.com/journal/viruses/special\_issues
<http://www.mdpi.com/journal/viruses/special\_issues
<http://www.mdpi.com/journal/viruses/special\_issues
<http://www.mdpi.com/journal/viruses/special\_issues>>> for
current
Special Issues (noting that many are still open and
will gather
further
papers in the coming months);

 Inviting leading investigators in the field to contribute articles (the /Viruses/ editorial office will also solicit some papers, in consultation with you);

3. Pre-checking new submissions before review, and later making the final decision as to whether a paper is acceptable or not after peer review and author's revision;

4. If the opportunity arises, promoting the Special

Issue when attending conferences.

\*//\*

\*/What Do You Get out of It? /\*Our Guest Editors tend to enjoy the experience, and it will give you a sample of editing at a journal without having to make the normal full commitment. Having seen how papers are viewed at the editorial level, I have personally learned a lot about how to write and present work to help it get noticed. As Guest Editor you are able to invite up to five papers that will qualify for a waiver of the Article Processing Charges (APC). Finally, also from my current situation submitting my dossier for tenure, the exposure and experience look good to the tenure committee.

### //

/Viruses/is a fully open access journal, with a current Impact Factor of 3.465. The Article Processing Charge (APC) for accepted papers is CHF 1500. For papers submitted after 1 January 2018, an APC of CHF 1600 will apply. Please feel free to let me know if you have any questions. I hope you will agree to participate in the project. I think it could be a great experience and I look forward to working

with you.

\*Here's How We Typically Run Our Special Issues \* Usually we set the submission deadline at 6 months past the initiation of the Special Issue (so if we initiated the special issue now, the submission deadline would be around April 2018). The Guest Editor invites a select group of the top people in the field who may contribute a paper. The editorial office also prepares a Special Issue (SI) announcement that they email to a selected. but somewhat broader group of people active in the field. The announcement and the email list are prepared in consultation with the Guest Editor (GE). We thus receive articles from authors who were specifically invited by the GE and articles submitted in response to the SI announcement. As you might imagine, the quality of articles that we get from direct GE invites is usually higher than that of the unsolicited articles, so we encourage GEs to invite as many of the best people as possible. If you would prefer limiting your SI to authors you specifically

invite, we will not send out a SI announcement. Ideally, we would like to have at least 10 articles per SI (some have had many more); a minimum of five is required to constitute a SI. Because Viruses is an open-access journal, it is free for everyone and there is no subscription fee. The journal thus needs to charge an article processing charge for some of its articles. The journal allows five articles per SI to be published free of charge (including an article from the GE if he/she chooses to contribute); the remaining articles incur an article processing fee.

Shan-Lu

ignature\_70484252

Shan-Lu Liu, M.D., Ph.D.

Professor

Director, Viruses and Emerging Pathogens Program, Infectious Diseases Institute

Investigator, Center for Retrovirus Research

Department of Veterinary Biosciences

The Ohio State University

1900 Coffey Rd, Room 480 VMAB

Columbus, Ohio 43210

Phone: (614) 292-8690 <tel:%28614%29%20292-8690> <tel:%28614%29%20292-8690>

Fax: (614) 292-6473 <tel:%28614%29%20292-6473>

#### <tel:%28614%29%20292-6473>

Email: liu.6244@osu.edu <mailto:liu.6244@osu.edu> <mailto:liu.6244@osu.edu <mailto:liu.6244@osu.edu>><mailto:liu.6244@osu.edu> <mailto:liu.6244@osu.edu> <mailto:liu.6244@osu.edu>>>; shan-lu.liu@osumc.edu <mailto:shan-lu.liu@osumc.edu> <mailto:shan-lu.liu@osumc.edu

<mailto:shan-lu.liu@osumc.edu>><mailto:shan-lu.liu@osumc.edu <mailto:shan-lu.liu@osumc.edu> <mailto:shan-lu.liu@osumc.edu <mailto:shan-lu.liu@osumc.edu>>>

--

\*\*\*\*\*

Fang Li, Ph.D. Associate Professor Department of Veterinary and Biomedical Sciences University of Minnesota Twin Cities 612-625-6149 <tel:612-625-6149>, lifang@umn.edu <mailto:lifang@umn.edu> <mailto:lifang@umn.edu <mailto:lifang@umn.edu> http://www.msi.umn.edu/~lifang <http://www.msi.umn.edu/%7Elifang <http://www.msi.umn.edu/%7Elifang>>

---

\*\*\*\*\*\*

Fang Li, Ph.D. Associate Professor Department of Veterinary and Biomedical Sciences University of Minnesota Twin Cities 612-625-6149, lifang@umn.edu <mailto:lifang@umn.edu> http://www.msi.umn.edu/~lifang <http://www.msi.umn.edu/%7Elifang>

<SI website request-MERS-CoV\_draft 030918.docx>

[New York Blood Center]<http://www.nybloodcenter.org> LIFESAVING INNOVATION SINCE 1964 [New York Blood Center]<https://www.facebook.com/newyorkbloodcenter> [New York Blood Center] <https://twitter.com/NYBloodCenter> [New York Blood Center] <https://instagram.com/newyorkbloodcenter/> [New York Blood Center] <https://www.youtube.com/user/NewYorkBloodCenter> [New York Blood Center] <https://www.linkedin.com/company/new-york-blood-center> Donate Blood<http://www.nybloodcenter.org/donate-blood/> ] Volunteer<http://nybloodcenter.org/support-us/volunteer-nybc/> | Support

NYBC<http://nybloodcenter.org/support-us/financial-contribution/>

This email transmission and any documents, files or previous email messages attached to it may contain information that is confidential or legally privileged. If you are not the intended recipient or a person responsible for delivering this transmission to the intended recipient, you are hereby notified that you must not read this transmission and that any disclosure, copying, printing, distribution or use of this transmission is strictly prohibited. If you have received this transmission in error, please immediately notify the sender by telephone or return email and delete the original transmission and its attachments without reading or saving in any manner.

# **Re: NRM review article**

From:	Jie Cui <jiecui@wh.iov.cn></jiecui@wh.iov.cn>
То:	zlshi <zlshi@wh.iov.cn></zlshi@wh.iov.cn>
Cc:	lifang <lifang@umn.edu></lifang@umn.edu>
Sent:	April 3, 2018 5:27:52 AM CDT
Received:	April 3, 2018 5:28:01 AM CDT

Dear Prof. Shi,

Pls find attached my edits of the outline. Given the large data used to generate the phylogenetic trees, I would roughly need two weeks to finalize the figs and tabs and writings of my sections.

All the best, Jie

--

Prof. Jie Cui Principal Investigator Virus Bioinformatics Group Wuhan Institute of Virology, CAS Tel: +86 (27)87199895 ORCID ID: <u>http://orcid.org/0000-0001-8176-9951</u>

-----原始邮件-----发件人:zlshi <zlshi@wh.iov.cn> 发送时间:2018-04-03 11:18:16 (星期二) 收件人: "崔杰" <jiecui@wh.iov.cn>, lifang <lifang@umn.edu> 抄送: 主题: NRM review article

Dear Jie, Fang,

Thank you again for your willing to particiapte in writing the review article. I'm sorry to send you the outline late. I've asked the journal give me two weeks of extention.

Can you please see attached outline of the manuscript. Please feel free to give me your any suggestions regarding the title and contents of the manuscript. I suggest you one each section, I'll be appreciated if you can help for other sections.

And also, please let me know the appropriate date for your sending me back your assigned section.

Looking forward to your suggestions.

Best regards,

Zhengli,

SHI Zhengli, Ph. D Senior Scientist & Professor Wuhan Institute of Virology, Chinese Academy of Sciences 44 Xiao Hong Shan 430071 Wuhan, Hubei China Tel & Fax: (0086) 27 87197240 Email: <u>zlshi@wh.iov.cn</u>

## Re: Re: NRM review article

From:	zlshi <zlshi@wh.iov.cn></zlshi@wh.iov.cn>
To:	崔杰 <jiecui@wh.iov.cn></jiecui@wh.iov.cn>
Cc:	lifang <lifang@umn.edu></lifang@umn.edu>
Sent:	April 3, 2018 7:51:25 AM CDT
Received:	April 3, 2018 7:51:40 AM CDT
Thanks.	

SHI Zhengli, Ph. D
Senior Scientist & Professor
Wuhan Institute of Virology, Chinese Academy of Sciences
44 Xiao Hong Shan
430071 Wuhan, Hubei
China
Tel & Fax: (0086) 27 87197240
Email: <u>zlshi@wh.iov.cn</u>

From: Jie Cui Date: 2018-04-03 18:27 To: zlshi CC: lifang Subject: Re: NRM review article

Dear Prof. Shi,

Pls find attached my edits of the outline. Given the large data used to generate the phylogenetic trees, I would roughly need two weeks to finalize the figs and tabs and writings of my sections.

All the best, Jie

--

Prof. Jie Cui Principal Investigator Virus Bioinformatics Group Wuhan Institute of Virology, CAS Tel: +86 (27)87199895 ORCID ID: http://orcid.org/0000-0001-8176-9951 -----原始邮件------发件人:zlshi <zlshi@wh.iov.cn> 发送时间:2018-04-03 11:18:16 (星期二) 收件人: "崔杰" <jiecui@wh.iov.cn>, lifang <lifang@umn.edu> 抄送:

## 主题: NRM review article

Dear Jie, Fang,

Thank you again for your willing to particiapte in writing the review article. I'm sorry to send you the outline late. I've asked the journal give me two weeks of extention.

Can you please see attached outline of the manuscript. Please feel free to give me your any suggestions regarding the title and contents of the manuscript. I suggest you one each section, I'll be appreciated if you can help for other sections.

And also, please let me know the appropriate date for your sending me back your assigned section.

Looking forward to your suggestions.

Best regards, Zhengli,

SHI Zhengli, Ph. D
Senior Scientist & Professor
Wuhan Institute of Virology, Chinese Academy of Sciences
44 Xiao Hong Shan
430071 Wuhan, Hubei
China
Tel & Fax: (0086) 27 87197240
Email: zlshi@wh.iov.cn

# **Re: NRM review article**

From:	Fang Li <lifang@umn.edu></lifang@umn.edu>
То:	zlshi <zlshi@wh.iov.cn></zlshi@wh.iov.cn>
Cc:	崔杰 <jiecui@wh.iov.cn></jiecui@wh.iov.cn>
Sent:	April 3, 2018 10:33:12 AM CDT
Received:	April 3, 2018 10:33:12 AM CDT
Looks good to me. Thanks.	

On Mon, Apr 2, 2018 at 10:18 PM, zlshi <<u>zlshi@wh.iov.cn</u>> wrote: Dear Jie, Fang,

Thank you again for your willing to particiapte in writing the review article. I'm sorry to send you the outline late. I've asked the journal give me two weeks of extention.

Can you please see attached outline of the manuscript. Please feel free to give me your any suggestions regarding the title and contents of the manuscript. I suggest you one each section, I'll be appreciated if you can help for other sections.

And also, please let me know the appropriate date for your sending me back your assigned section.

Looking forward to your suggestions.

Best regards, Zhengli,

SHI Zhengli, Ph. D
Senior Scientist & Professor
Wuhan Institute of Virology, Chinese Academy of Sciences
44 Xiao Hong Shan
430071 Wuhan, Hubei
China
Tel & Fax: (0086) 27 87197240
Email: zlshi@wh.iov.cn

Fang Li, Ph.D. Associate Professor Department of Veterinary and Biomedical Sciences University of Minnesota Twin Cities 612-625-6149, <u>lifang@umn.edu</u> <u>http://www.msi.umn.edu/~lifang</u>

# Re: Fw: JVI00116-18R1 Decision Letter

From: Fang Li fang@umn.edu>

To: 石正丽 <zlshi@wh.iov.cn>

Cc: Sent:

April 3, 2018 9:42:57 PM CDT

good job! cheers!

On Tue, Apr 3, 2018 at 7:48 PM 石正丽 <<u>zlshi@wh.iov.cn</u>> wrote: Congratulation!

-----原始邮件-----发件人:<u>asm@msubmit.net</u> 发送时间:2018-04-04 04:44:51 (星期三) 收件人: <u>zlshi@wh.iov.cn</u> 抄送: 主题: JVI00116-18R1 Decision Letter

Prof. Zheng-Li Shi Wuhan Institute of Virology, Chinese Academy of Sciences 44 Xiao Hong Shan Wuhan, Hubei 430071 China

Re: JVI00116-18R1 (Discovery of novel bat coronaviruses in south China that use the same receptor as MERS coronavirus)

Dear Prof. Zheng-Li Shi:

Your manuscript has been accepted, and I am forwarding it to the ASM Journals Department for publication. If your submission included supplemental material to be considered for publication, my decision regarding each supplemental file may be found at the bottom of this letter. For your reference, ASM Journals' address is given below. Before it can be scheduled for publication, your manuscript must be checked by the ASM production editor to make sure that all elements meet the technical requirements for publication. Julie Nachman, the production editor for Journal of Virology, will contact you if anything needs to be revised before copyediting and production can begin. Otherwise, you will be notified when your proofs are ready to be viewed.

The ASM Journals program strives for constant improvement in our submission and publication process. Please tell us how we can improve your experience by taking this quick <u>Author Survey</u>.

Authors who choose open access will be assessed an article processing charge (APC). For a **corresponding author who is an active member of ASM at the Contributing or Premium level,** the APC is \$2,300 (subject to change without notice). For a **nonmember or Supporting member corresponding author,** the APC is \$3,150 (subject to change without notice). (Note: Payment of this fee is not necessary to meet the NIH requirement for authors to make their accepted manuscripts publicly available within 12 months. Primary research published in ASM journals is automatically deposited in PubMed Central 6 months after publication.) Please contact the ASM production editor immediately if you wish to pay the APC for open access.

Authors who do not choose open access and whose research was supported by grants, special funds (including departmental and institutional), or contracts (including governmental) or whose research was done as part of their official duties (government or corporate, etc.) are required to pay page charges (based on the number of typeset pages, including illustrations, in the article). Page charges (subject to change without notice) will be assessed at \$80 per typeset page for a corresponding author who is such an ASM member or \$160 per typeset page for a nonmember or Supporting member corresponding author. If the research was not supported, you may send a request for a waiver of page charges to the Director, Journals. For more details, including types of articles not charged, see the Instructions to Authors.

To offset the costs associated with publishing journal article supplemental material, ASM charges a flat fee for authors who wish to publish supplemental material as an adjunct to their published article. The fee (subject to change without notice) is \$210 for a Contributing or Premium member corresponding author or \$320 for a nonmember or Supporting member corresponding author, with a limit of 10 supplemental files per article. (Exceptions: Minireviews and Commentaries are exempt from this fee.)

Nonmember corresponding authors may join ASM at any level except the Supporting member level to obtain discounts on publication fees, and corresponding authors who are Supporting members may change their membership level by contacting customer service at <u>Service@asmusa.org</u>. Former members who wish to renew their membership at the same level may do so <u>online</u>.

# If you are interested in providing an illustration, related to this manuscript, for the cover of JVI, contact Dr. Stacey Schultz-Cherry at <u>Stacey.Schultz-Cherry@StJude.org</u> for details.

PLEASE NOTE: For its primary-research journals, ASM posts online PDF versions of manuscripts that have been peer reviewed and accepted but not yet copyedited. This feature is called "JVI Accepts" and is accessible from the Journals website. The manuscripts are published online as soon as possible after acceptance, on a weekly basis, before the copyedited, typeset versions are published. They are posted "As Is" (i.e., as submitted by the authors at the modification stage), and corrections/changes are NOT accepted. Accordingly, there may be differences between the JVI Accepts version and the final, typeset version. The manuscripts remain listed on the JVI Accepts page until the final, typeset versions are published, at which point they are removed from the JVI Accepts page. Any supplemental material intended, and accepted, for publication is not posted until publication of the final, typeset article.

ASM Journals has partnered with <u>Kudos</u>, a new company that has developed a toolkit of easy-to-use guidelines and templates to help researchers take advantage of **social media**. Authors who register with Kudos' free service will be able to view the impact of social media efforts, including a Facebook share or tweet, on their Kudos Author Dashboard. To claim your published articles and learn more about Kudos, visit <u>www.growkudos.com</u>.

Embargo policy: a press release may be issued as soon as the accepted manuscript is published on the JVI Accepts page. To be notified as soon as your manuscript is published, please sign up for e-Alerts at <a href="http://journals.asm.org/cgi/alerts/etoc">http://journals.asm.org/cgi/alerts/etoc</a>.

IMPORTANT NOTICE: Effective April 2008, the NIH initiated a policy requiring that all investigators funded by the NIH either submit or have submitted for them to the National Library of Medicine's PubMed Central an electronic version of their final peer-reviewed manuscripts upon acceptance for publication, to be made publicly available no later than 12 months after the official date of publication. Authors of ASM journal articles are automatically in compliance with this policy and need take no action themselves. For the past several years, the ASM has deposited in PubMed Central all publications from all ASM journals. Further, all primary ASM literature is made available to everyone, free, 6 months after publication through PubMed Central, HighWire, and international PubMed Central-like repositories. By having initiated these policies, the ASM is in full compliance with NIH policy.

Thank you for submitting your paper to JVI.

Sincerely, Tom Gallagher Editor, Journal of Virology

Journals Department American Society for Microbiology <u>1752 N St., NW</u> <u>Washington, DC 20036</u> E-mail: jnachman@asmusa.org Phone: 1-202-942-9337 Fax: 1-202-942-9355

Fang Li, Ph.D. Associate Professor Department of Veterinary and Biomedical Sciences University of Minnesota Twin Cities 612-625-6149, <u>lifang@umn.edu</u> <u>http://www.msi.umn.edu/~lifang</u>

# Re: Accession numbers in JVI00116-18

From:	
To:	Esplin, Karen <kesplin@asmusa.org></kesplin@asmusa.org>
Cc:	zlshi <zlshi@wh.iov.cn>, Fang Li <lifang@umn.edu></lifang@umn.edu></zlshi@wh.iov.cn>
Sent:	April 4, 2018 7:55:04 PM CDT
Received:	April 4, 2018 7:55:05 PM CDT

Dear Karen,

We have requested GenBank to release the sequences MG021451 and MG021452 as soon as possible. We will let you know once it is released, or we get the feedback about the new release date from GenBank. Thank you very much!

Best regards,

On Wed, Apr 4, 2018 at 12:49 PM, Esplin, Karen <<u>kesplin@asmusa.org</u>> wrote:

RE: Discovery of novel bat coronaviruses in south China that use the same receptor as MERS coronavirus (JVI00116-18)

Dear Prof. Shi,

ASM policy requires that all accession numbers in an article be publicly available before the article is posted online. Please request that GenBank accession numbers MG021451 and MG021452 be released as soon as possible, and please let me know the expected release date. I must hold your manuscript at least until a release date has been set.

Regards,

Karen Esplin

Assistant Production Editor

Journal of Virology

American Society for Microbiology

1752 N Street, NW

Washington, DC 20036

Phone: 202-942-9235



# RE: Accession numbers in JVI00116-18

From:
To:
Cc:
Sent:
Received:

Esplin, Karen <kesplin@asmusa.org>

zlshi <zlshi@wh.iov.cn>, Fang Li <lifang@umn.edu> April 5, 2018 9:30:20 AM CDT April 5, 2018 9:30:23 AM CDT

Thanks.

### From:

Sent: Wednesday, April 04, 2018 8:55 PM To: Esplin, Karen Cc: zlshi; Fang Li Subject: Re: Accession numbers in JVI00116-18

Dear Karen,

We have requested GenBank to release the sequences MG021451 and MG021452 as soon as possible. We will let you know once it is released, or we get the feedback about the new release date from GenBank. Thank you very much!

Best regards,

On Wed, Apr 4, 2018 at 12:49 PM, Esplin, Karen <<u>kesplin@asmusa.org</u>> wrote: RE: Discovery of novel bat coronaviruses in south China that use the same receptor as MERS coronavirus (JVI00116-18)

Dear Prof. Shi,

ASM policy requires that all accession numbers in an article be publicly available before the article is posted online. Please request that GenBank accession numbers MG021451 and MG021452 be released as soon as possible, and please let me know the expected release date. I must hold your manuscript at least until a release date has been set.

### Regards,

Karen Esplin Assistant Production Editor Journal of Virology American Society for Microbiology <u>1752 N Street, NW</u> <u>Washington, DC 20036</u> Phone: 202-942-9235



# **RE:** request of submission extention for Article specifications for Nature Reviews Microbiology

From:	Francis, Georgia <georgia.francis@nature.com></georgia.francis@nature.com>
То:	zlshi <zlshi@wh.iov.cn></zlshi@wh.iov.cn>
Cc:	Hofer, Ursula <ursula.hofer1@nature.com>, 崔杰 <jiecui@wh.iov.cn>, lifang <lifang@umn.edu></lifang@umn.edu></jiecui@wh.iov.cn></ursula.hofer1@nature.com>
Sent:	April 9, 2018 3:49:33 AM CDT
Received:	April 9, 2018 3:49:38 AM CDT

Dear Zhengli,

Many thanks for your email and please accept my apologises for the slight delay in responding to you. Of course, a two week extension is fine and we are happy for you to submit your manuscript by the end of the month.

If you have any questions in the meantime, please do not hesitate to let either myself or Dr. Hofer know.

With best wishes,

Georgia

Georgia Francis Senior Editorial Assistant Nature Reviews | BioPharma Dealmakers Nature Research

4 Crinan Street London N1 9XW T: +44 207 0144294 E: georgia.francis@nature.com nature.com

---

----

Visitor address: Porters Gate Reception, Wharfdale Road, London, UK

Nature Research is a flagship portfolio of journals, products and services, including *Nature* and the Nature-branded journals. Nature Research is part of Springer Nature, one of the world's leading global research, educational and professional publishers.

From: zlshi [mailto:zlshi@wh.iov.cn] Sent: 03 April 2018 02:18 To: Francis, Georgia Cc: Hofer, Ursula; 崔杰; lifang Subject: request of submission extention for Article specifications for Nature Reviews Microbiology

Dear Georgia,

In view of recent coming tasks, I'm afraid we cann't submit the article by 19th April. Can we ask two week of extention and submit it by the end of this month?

Best regards, Zhengli,

SHI Zhengli, Ph. D Senior Scientist & Professor Wuhan Institute of Virology, Chinese Academy of Sciences 44 Xiao Hong Shan 430071 Wuhan, Hubei China Tel & Fax: (0086) 27 87197240 Email: <u>zlshi@wh.iov.cn</u>

From: Francis, Georgia Date: 2018-03-20 19:15 To: zlshi@wh.iov.cn CC: Hofer, Ursula Subject: RE: Article specifications for Nature Reviews Microbiology Dear Zhengli,

I hope you are well? I am just emailing to find out how things are progressing with the article that you are kindly preparing for Nature Reviews Microbiology, and to see whether a submission by 19<sup>TH</sup> April is still feasible?

As a reminder, please use the link below to submit your draft when it is ready to our online manuscript tracking system: <u>http://mts-nrmicro.nature.com/cgi-bin/main.plex?el=A3Z2DZv4A7Yqv1J3A9ftdzYIRsNsXwT4mN7zUqfUoAZ</u>

I look forward to hearing from you.

Best wishes,

Georgia

Georgia Francis Senior Editorial Assistant | Nature Reviews | BioPharma Dealmakers Nature Research

4 Crinan Street London N1 9XW T: +44 207 0144294 E: georgia.francis@nature.com nature.com

----

Visitor address: Porters Gate Reception, Wharfdale Road, London, UK

----

Nature Research is a flagship portfolio of journals, products and services, including *Nature* and the Nature-branded journals. Nature Research is part of Springer Nature, one of the world's leading global research, educational and professional publishers.

From: Hofer, Ursula
Sent: 20 December 2017 08:28
To: zlshi
Cc: Francis, Georgia
Subject: Re: Article specifications for Nature Reviews Microbiology

Dear Zhengli,

Both your suggested co-authors and the amended submission date for the first full draft of April 19 are fine. Georgia, can you update the deadline?

Thanks, Ursula From: zlshi <<u>zlshi@wh.iov.cn</u>>
Sent: Wednesday, December 20, 2017 2:35 AM
To: Hofer, Ursula
Subject: Re: Article specifications for Nature Reviews Microbiology

Hofer

Thanks for your information.

For the related subject of the review article, the most recent publication by my group was in 2015 at the *Virology Journal* (please see attached article).

Regarding the submisstion deadline, may I ask two months of extention (19 April 2018). My colleagues and I will work on our grant applications before the middle March.

For authorship, may I invite two experts in the field to write this article? They are: Prof. Fang Li from Minnesota University, who have been working on coronavirus interspecies transmission and structural biology for a very long time; Prof. Jie Cui who joined our Institute two year ago and is an expert on virus evolution. I believe they will have substantial contributions to the article and provide soem new intepretation and perspective on evolution and molelcular interspecies infection mechanism on the two pathogenic coronaviruses.

Looking forward to work with you.

Best regards,

Zhengli,

SHI Zhengli, Ph. D Senior Scientist & Professor Wuhan Institute of Virology, Chinese Academy of Sciences 44 Xiao Hong Shan 430071 Wuhan, Hubei China Tel & Fax: (0086) 27 87197240 Email: zlshi@wh.iov.cn

From: <u>ursula.hofer1</u> Date: 2017-12-18 23:49 To: <u>zlshi</u> Subject: Article specifications for Nature Reviews Microbiology Dear Dr. Shi,

Manuscript number: NRMICRO-17-293S Title: Origin and evolution of pathogenic coronaviruses Submission date: 19 February 2018

Many thanks for agreeing to write a Progress article for Nature Reviews Microbiology.

The guidelines for authors, which contain all the information you need regarding the formatting of the article, can be found here: <u>http://www.nature.com/reviews/pdf/progress-</u>

<u>Is.pdf</u> Please read these guidelines carefully before beginning to write.

The key specifications for this article are as follows:

\*Length 2,500 words plus 80 references maximum \*The article may contain a maximum of three display items (figure, table or box) \*Full article to be submitted by 19 February 2018

Please let me know if this deadline is feasible — we can be flexible and are happy to work with you around your schedule and other obligations.

Once a complete manuscript is submitted, I will provide feedback on the structure and flow of the text if necessary. (If the first submission, complete with display items, is in good shape, we might be able to skip this step.) After you revise the manuscript, I will send it for peer review. If the referees recommend publication, we will ask you to revise the article according to their suggestions. I will then edit the revised article for scientific clarity and readability and have the figures redrawn by our in-house art editor. Once accepted, the article will be passed to our copy editor to be edited for grammar and house style. Overall, your manuscript will go through several rounds of revision, which will result in a highly polished article.

In addition to the information in the guidelines for authors, there are a few points I'd be grateful if you could bear in mind:

- Please could you let me know if you have just written, or have agreed to write, an article on this or a related topic. We aim to avoid unnecessary overlap with other articles and to maximize the impact of the Nature Reviews article. In addition, the Nature Reviews journals use CrossCheck (for details, see the guidelines for authors); the journals will not knowingly publish an article containing text copied from previously published work, including your own work and work published in a language other than English.

- I'd be grateful if you could keep the total number of authors as low as possible. This helps to maximize the impact of our articles, as many readers express a preference for articles that provide them with the overview and opinions of someone who is a leader in the field. If you do wish to work with one or more co-authors, I'd be grateful if you could let me know their names and affiliations as soon as possible. Any other writing assistance should be acknowledged in the article.

- In the interests of transparency, the Nature Reviews journals require authors of Progress articles to declare any competing interests. A detailed explanation of the policy can be found here: <u>http://www.nature.com/authors/editorial\_policies/competing.html.</u> This information, alongside authorship contributions, is collected electronically as part of the submission process. We also require authors to complete paper forms to transfer copyright for articles.

Please don't hesitate to get in touch if you have any problems or questions. I'm really looking forward to working with you on this article.

Best wishes, Ursula Ursula Hofer, MD PhD Chief Editor, Nature Reviews Microbiology 4 Crinan Street London N1 9XW e-mail:ursula.hofer1@nature.com tel: +44 (0)20 7014 6648 http://www.nature.com/nrmicro

Follow @NatureRevMicro

P.S. In the future, you can access your account using the link above or by logging in at <u>http://mts-nrmicro.nature.com/cgi-bin/main.plex?el=A7Z2Cgf1A3Yqv2J3A9ftdom5yDwkkaY5gJdL0X1KqAZ.</u> To obtain your login details, please click on the 'Forgot my login details' link and provide your e-mail address.

If you have other accounts in Nature Research journals, you will be prompted to link your multiple accounts after you log in. By linking your accounts, you can create a single sign-on, view the status of all your manuscript submissions and reviews, access usage statistics for your published articles and download a record of your refereeing activity for the Nature journals.

In addition, Springer Nature encourages all authors and referees to associate an Open Researcher and Contributor Identifier (ORCID) to their account. ORCID is a communitybased initiative that provides an open, non-proprietary and transparent registry of unique identifiers to help disambiguate research contributions.

This email has been sent through the Springer Nature Tracking System NY-610A-NPG&MTS

Confidentiality Statement:

This e-mail is confidential and subject to copyright. Any unauthorised use or disclosure of its contents is prohibited. If you have received this email in error please notify our Manuscript Tracking System Helpdesk team at <a href="http://platformsupport.nature.com">http://platformsupport.nature.com</a>. Details of the confidentiality and pre-publicity policy may be found here <a href="http://www.nature.com/authors/policies/confidentiality.html">http://www.nature.com/authors/policies/confidentiality.html</a>. Privacy Policy | Update Profile

Please note that Macmillan Publishers Limited and their agents and affiliates do not accept any responsibility for viruses or malware that may be contained in this e-mail or its attachments and it is your responsibility to scan the e-mail and attachments (if any).

DISCLAIMER: This e-mail is confidential and should not be used by anyone who is not the original intended recipient. If you have received this e-mail in error please inform the sender and delete it from your mailbox or any other storage mechanism. Macmillan Publishers Limited does not accept liability for any statements made which are clearly the sender's own and not expressly made on behalf of Macmillan Publishers Ltd or one of their agents.

# **Re: RE: request of submission extention for Article specifications for Nature Reviews Microbiology**

From:	zlshi <zlshi@wh.iov.cn></zlshi@wh.iov.cn>
То:	Francis, Georgia <georgia.francis@nature.com></georgia.francis@nature.com>
Cc:	ursula.hofer1 <ursula.hofer1@nature.com>, 崔杰 <jiecui@wh.iov.cn>, lifang <lifang@umn.edu></lifang@umn.edu></jiecui@wh.iov.cn></ursula.hofer1@nature.com>
Sent:	April 10, 2018 2:55:13 AM CDT
Received:	April 10, 2018 2:55:27 AM CDT

Dear Grorgia,

Thank you for your reply. I attach an outline of our review which will focus on SARS and SARS-related coronaviruses. Please let me know if you have any suggestions.

Best regards, Zhengli,

SHI Zhengli, Ph. D
Senior Scientist & Professor
Wuhan Institute of Virology, Chinese Academy of Sciences
44 Xiao Hong Shan
430071 Wuhan, Hubei
China
Tel & Fax: (0086) 27 87197240
Email: <u>zlshi@wh.iov.cn</u>

From: Francis, Georgia Date: 2018-04-09 16:49 To: <u>zlshi</u> CC: <u>Hofer, Ursula</u>; 崔杰; <u>lifang</u> Subject: RE: request of submission extention for Article specifications for Nature Reviews Microbiology</u> Dear Zhengli,

Many thanks for your email and please accept my apologises for the slight delay in responding to you. Of course, a two week extension is fine and we are happy for you to submit your manuscript by the end of the month.

If you have any questions in the meantime, please do not hesitate to let either myself or Dr. Hofer know.

With best wishes,

Georgia

**Georgia Francis** 

Senior Editorial Assistant

### Nature Reviews | BioPharma Dealmakers

#### **Nature Research**

4 Crinan Street London N1 9XW T: +44 207 0144294 E: georgia.francis@nature.com nature.com

Visitor address: Porters Gate Reception, Wharfdale Road, London, UK

----

Nature Research is a flagship portfolio of journals, products and services, including *Nature* and the Nature-branded journals. Nature Research is part of Springer Nature, one of the world's leading global research, educational and professional publishers.

From: zlshi [mailto:zlshi@wh.iov.cn] Sent: 03 April 2018 02:18 To: Francis, Georgia Cc: Hofer, Ursula; 崔杰; lifang Subject: request of submission extention for Article specifications for Nature Reviews Microbiology

Dear Georgia,

In view of recent coming tasks, I'm afraid we cann't submit the article by 19th April. Can we ask two week of extention and submit it by the end of this month?

Best regards, Zhengli,

SHI Zhengli, Ph. D
Senior Scientist & Professor
Wuhan Institute of Virology, Chinese Academy of Sciences
44 Xiao Hong Shan
430071 Wuhan, Hubei
China
Tel & Fax: (0086) 27 87197240
Email: zlshi@wh.iov.cn

From: Francis, Georgia Date: 2018-03-20 19:15 To: zlshi@wh.iov.cn CC: Hofer, Ursula Subject: RE: Article specifications for Nature Reviews Microbiology Dear Zhengli,

I hope you are well? I am just emailing to find out how things are progressing with the article that you are kindly preparing for Nature Reviews Microbiology, and to see whether a submission by 19<sup>TH</sup> April is still feasible?

As a reminder, please use the link below to submit your draft when it is ready to our online manuscript tracking system: <u>http://mts-nrmicro.nature.com/cgi-bin/main.plex?el=A3Z2DZv4A7Yqv1J3A9ftdzYIRsNsXwT4mN7zUqfUoAZ</u>

I look forward to hearing from you.

Best wishes,

Georgia

Georgia Francis Senior Editorial Assistant | Nature Reviews | BioPharma Dealmakers Nature Research

4 Crinan Street London N1 9XW T: +44 207 0144294 E: georgia.francis@nature.com nature.com

----

Visitor address: Porters Gate Reception, Wharfdale Road, London, UK

#### ----

Nature Research is a flagship portfolio of journals, products and services, including *Nature* and the Naturebranded journals. Nature Research is part of Springer Nature, one of the world's leading global research, educational and professional publishers. To: zlshiCc: Francis, GeorgiaSubject: Re: Article specifications for Nature Reviews Microbiology

Dear Zhengli,

Both your suggested co-authors and the amended submission date for the first full draft of April 19 are fine. Georgia, can you update the deadline?

Thanks, Ursula

From: zlshi <<u>zlshi@wh.iov.cn</u>>
Sent: Wednesday, December 20, 2017 2:35 AM
To: Hofer, Ursula
Subject: Re: Article specifications for Nature Reviews Microbiology

Hofer

Thanks for your information.

For the related subject of the review article, the most recent publication by my group was in 2015 at the *Virology Journal* (please see attached article).

Regarding the submisstion deadline, may I ask two months of extention (19 April 2018). My colleagues and I will work on our grant applications before the middle March.

For authorship, may I invite two experts in the field to write this article? They are: Prof. Fang Li from Minnesota University, who have been working on coronavirus interspecies transmission and structural biology for a very long time; Prof. Jie Cui who joined our Institute two year ago and is an expert on virus evolution. I believe they will have substantial contributions to the article and provide soem new intepretation and perspective on evolution and molelcular interspecies infection mechanism on the two pathogenic coronaviruses.

Looking forward to work with you.

Best regards,

Zhengli,

SHI Zhengli, Ph. D
Senior Scientist & Professor
Wuhan Institute of Virology, Chinese Academy of Sciences
44 Xiao Hong Shan
430071 Wuhan, Hubei
China
Tel & Fax: (0086) 27 87197240
Email: <u>zlshi@wh.iov.cn</u>

From: <u>ursula.hofer1</u> Date: 2017-12-18 23:49 To: <u>zlshi</u> Subject: Article specifications for Nature Reviews Microbiology Dear Dr. Shi,

Manuscript number: NRMICRO-17-293S Title: Origin and evolution of pathogenic coronaviruses Submission date: 19 February 2018

Many thanks for agreeing to write a Progress article for Nature Reviews Microbiology.

The guidelines for authors, which contain all the information you need regarding the formatting of the article, can be found here: <a href="http://www.nature.com/reviews/pdf/progress-ls.pdf">http://www.nature.com/reviews/pdf/progress-ls.pdf</a> Please read these guidelines carefully before beginning to write.

The key specifications for this article are as follows:

\*Length 2,500 words plus 80 references maximum

\*The article may contain a maximum of three display items (figure, table or box)

\*Full article to be submitted by 19 February 2018

Please let me know if this deadline is feasible — we can be flexible and are happy to work with you around your schedule and other obligations.

Once a complete manuscript is submitted, I will provide feedback on the structure and flow of the text if necessary. (If the first submission, complete with display items, is in good shape, we might be able to skip this step.) After you revise the manuscript, I will send it for peer review. If the referees recommend publication, we will ask you to revise the article according to their suggestions. I will then edit the revised article for scientific clarity and readability and have the figures redrawn by our in-house art editor. Once accepted, the article will be passed to our copy editor to be edited for grammar and house style. Overall, your manuscript will go through several rounds of revision, which will result in a highly polished article.

In addition to the information in the guidelines for authors, there are a few points I'd be grateful if you could bear in mind:

- Please could you let me know if you have just written, or have agreed to write, an article on this or a related topic. We aim to avoid unnecessary overlap with other articles and to maximize the impact of the Nature Reviews article. In addition, the Nature Reviews journals use CrossCheck (for details, see the guidelines for authors); the journals will not knowingly publish an article containing text copied from previously published work, including your own work and work published in a language other than English.

- I'd be grateful if you could keep the total number of authors as low as possible. This helps to maximize the impact of our articles, as many readers express a preference for articles that provide them with the overview and opinions of someone who is a leader in the field. If you do wish to work with one or more co-authors, I'd be grateful if you could let me know their names and affiliations as soon as possible. Any other writing assistance should be acknowledged in the article.

- In the interests of transparency, the Nature Reviews journals require authors of Progress articles to declare any competing interests. A detailed explanation of the policy can be found here:

http://www.nature.com/authors/editorial\_policies/competing.html. This information, alongside authorship contributions, is collected electronically as part of the submission process. We also require authors to complete paper forms to transfer copyright for articles.

Please don't hesitate to get in touch if you have any problems or questions. I'm really looking forward to working with you on this article.

Best wishes, Ursula

Ursula Hofer, MD PhD Chief Editor, Nature Reviews Microbiology 4 Crinan Street London N1 9XW e-mail:ursula.hofer1@nature.com tel: +44 (0)20 7014 6648 http://www.nature.com/nrmicro

Follow @NatureRevMicro

e-mail address.

P.S. In the future, you can access your account using the link above or by logging in at <a href="http://mts-nrmicro.nature.com/cgi-bin/main.plex?el=A7Z2Cgf1A3Yqv2J3A9ftdom5yDwkkaY5gJdL0X1KqAZ">http://mts-nrmicro.nature.com/cgi-bin/main.plex?el=A7Z2Cgf1A3Yqv2J3A9ftdom5yDwkkaY5gJdL0X1KqAZ</a>. To obtain your login details, please click on the 'Forgot my login details' link and provide your

If you have other accounts in Nature Research journals, you will be prompted to link your multiple accounts after you log in. By linking your accounts, you can create a single sign-on, view the status of all your manuscript submissions and reviews, access usage statistics for your published articles and download a record of your refereeing activity for the Nature journals.

In addition, Springer Nature encourages all authors and referees to associate an Open Researcher and Contributor Identifier (ORCID) to their account. ORCID is a community-based initiative that provides an open, non-proprietary and transparent registry of unique identifiers to help disambiguate research contributions.

This email has been sent through the Springer Nature Tracking System NY-610A-NPG&MTS

### Confidentiality Statement:

This e-mail is confidential and subject to copyright. Any unauthorised use or disclosure of its contents is prohibited. If you have received this email in error please notify our Manuscript Tracking System Helpdesk team at <u>http://platformsupport.nature.com</u>. Details of the confidentiality and pre-publicity policy may be found here <u>http://www.nature.com/authors/policies/confidentiality.html</u> Privacy Policy | Update Profile

DISCLAIMER: This e-mail is confidential and should not be used by anyone who is not the original intended recipient. If you have received this e-mail in error please inform the sender and delete it from your mailbox or any other storage mechanism. Macmillan Publishers Limited does not accept liability for any statements made which are clearly the sender's

own and not expressly made on behalf of Macmillan Publishers Ltd or one of their agents.

Please note that Macmillan Publishers Limited and their agents and affiliates do not accept any responsibility for viruses or malware that may be contained in this e-mail or its attachments and it is your responsibility to scan the e-mail and attachments (if any).

# **NRM** review

From:	zlshi <zlshi@wh.iov.cn></zlshi@wh.iov.cn>
To:	lifang <lifang@umn.edu>, 崔杰 <jiecui@wh.iov.cn></jiecui@wh.iov.cn></lifang@umn.edu>
Sent:	April 20, 2018 8:23:45 AM CDT
Received:	April 20, 2018 8:24:00 AM CDT

Dear Fang and Jie,

Can you please send me the section assigned to you by next Wednesday (April 25). I'll integrate the contents of three and send you back for review be the end of next week. The first draft is expected to submit on May 1st.

Thank you,

Best regards, Zhengli,

SHI Zhengli, Ph. D
Senior Scientist & Professor
Wuhan Institute of Virology, Chinese Academy of Sciences
44 Xiao Hong Shan
430071 Wuhan, Hubei
China
Tel & Fax: (0086) 27 87197240
Email: <u>zlshi@wh.iov.cn</u>

# Re: Re: NRM review and Ab transportaion

From:	zlshi <zlshi@wh.iov.cn></zlshi@wh.iov.cn>	
To:	lifang <lifang@umn.edu></lifang@umn.edu>	
Cc:		<pre><chine.lcm@163.com></chine.lcm@163.com></pre>
Sent:	April 23, 2018 12:41:01 AM CDT	
Received:	April 23, 2018 12:41:12 AM CDT	

Dear Fang,

Thank you for your contribution to the review and suggestion for antobody shipment.

The meeting in October, sorry for missing the information.

Best regards, Zhengli,

SHI Zhengli, Ph. D Senior Scientist & Professor Wuhan Institute of Virology, Chinese Academy of Sciences 44 Xiao Hong Shan 430071 Wuhan, Hubei China Tel & Fax: (0086) 27 87197240 Email: <u>zlshi@wh.iov.cn</u>

Yes, I am working on the review and should be able to send you a draft in 2 or 3 days.

Which month is the meeting?

Thanks,

Fang

On Sun, Apr 22, 2018 at 8:56 PM, zlshi <<u>zlshi@wh.iov.cn</u>> wrote: Dear Fang,

I trust you are preparing the NRM review article.

and are expected

Third issue, our Institute will host a biennual meeting on emerging viral diseases from 20-22nd. We will be happy to invite you to particiapte in this meeting at your available time.

Best regards, Zhengli,

---

SHI Zhengli, Ph. D
Senior Scientist & Professor
Wuhan Institute of Virology, Chinese Academy of Sciences
44 Xiao Hong Shan
430071 Wuhan, Hubei
China
Tel & Fax: (0086) 27 87197240
Email: zlshi@wh.iov.cn

\*\*\*\*\*\*\*\*

Fang Li, Ph.D. Associate Professor Department of Veterinary and Biomedical Sciences University of Minnesota Twin Cities 612-625-6149, <u>lifang@umn.edu</u> <u>http://www.msi.umn.edu/~lifang</u>

## Re: Re: NRM review

From:	zlshi@wh.iov.cn
То:	lifang <lifang@umn.edu></lifang@umn.edu>
Sent:	April 25, 2018 9:55:05 AM CDT
Received:	April 25, 2018 9:55:21 AM CDT

Thanks.

zlshi@wh.iov.cn

From: Fang Li Date: 2018-04-25 12:11 To: zlshi Subject: Re: NRM review Dear Zhengli,

Please see attached the figure. I am finishing up the text part. Will send it to you tomorrow.

Thanks, Fang

On Fri, Apr 20, 2018 at 8:23 AM, zlshi <<u>zlshi@wh.iov.cn</u>> wrote: Dear Fang and Jie,

Can you please send me the section assigned to you by next Wednesday (April 25). I'll integrate the contents of three and send you back for review be the end of next week. The first draft is expected to submit on May 1st.

Thank you,

Best regards, Zhengli,

SHI Zhengli, Ph. D
Senior Scientist & Professor
Wuhan Institute of Virology, Chinese Academy of Sciences
44 Xiao Hong Shan
430071 Wuhan, Hubei
China
Tel & Fax: (0086) 27 87197240
Email: zlshi@wh.iov.cn

\*\*\*\*\*\*\*\*\*\*

--

Fang Li, Ph.D. Associate Professor Department of Veterinary and Biomedical Sciences University of Minnesota Twin Cities 612-625-6149, <u>lifang@umn.edu</u> <u>http://www.msi.umn.edu/~lifang</u>

# Re: SARS manuscript

From:	石正丽 <zlshi@wh.iov.cn></zlshi@wh.iov.cn>
То:	Fang Li <lifang@umn.edu></lifang@umn.edu>
Sent:	April 25, 2018 7:38:06 PM CDT
Received:	April 25, 2018 7:38:20 PM CDT

Dear Fang,

Thank you for your contribution. I'll let you know when futher modification is needed.

Best regards, Zhengli,

> -----原始邮件-----发件人:"Fang Li" <lifang@umn.edu> 发送时间:2018-04-26 07:05:07 (星期四) 收件人: "Zhengli Shi" <zlshi@wh.iov.cn> 抄送: 主题: SARS manuscript

Dear Zhengli,

Please see attached my portion of the SARS manuscript and also a figure. If you would like me to make changes to the text or figure, please free feel to let me know.

Thanks, Fang --Fang Li, Ph.D. Associate Professor Department of Veterinary and Biomedical Sciences University of Minnesota Twin Cities 612-625-6149, <u>lifang@umn.edu</u> <u>http://www.msi.umn.edu/~lifang</u>

# Re: SARS manuscript

 From:
 zlshi <zlshi@wh.iov.cn>

 To:
 lifang <lifang@umn.edu>

 Sent:
 April 25, 2018 9:39:52 PM CDT

 Received:
 April 25, 2018 9:40:03 PM CDT

Dear Fang,

I've read your manuscript and it's very good. Thank you!

# There two modifications I would suggest:

Thanks,

Best regards,

Zhengli,

SHI Zhengli, Ph. D Senior Scientist & Professor Wuhan Institute of Virology, Chinese Academy of Sciences 44 Xiao Hong Shan 430071 Wuhan, Hubei China Tel & Fax: (0086) 27 87197240 Email: <u>zlshi@wh.iov.cn</u>

From: Fang Li Date: 2018-04-26 07:05 To: Zhengli Shi Subject: SARS manuscript Dear Zhengli,

Please see attached my portion of the SARS manuscript and also a figure. If you would like me to make changes to the text or figure, please free feel to let me know.

Thanks,

# Fang

--

Fang Li, Ph.D. Associate Professor Department of Veterinary and Biomedical Sciences University of Minnesota Twin Cities 612-625-6149, <u>lifang@umn.edu</u> <u>http://www.msi.umn.edu/~lifang</u>

# **Re: SARS manuscript**

From:	zlshi <zlshi@wh.iov.cn></zlshi@wh.iov.cn>
То:	lifang <lifang@umn.edu></lifang@umn.edu>
Sent:	April 25, 2018 10:28:28 PM CDT
Received:	April 25, 2018 10:28:40 PM CDT
One more question, where is the ir	nformation of

One more question, where is the information of

SHI Zhengli, Ph. D Senior Scientist & Professor Wuhan Institute of Virology, Chinese Academy of Sciences 44 Xiao Hong Shan 430071 Wuhan, Hubei China Tel & Fax: (0086) 27 87197240 Email: zlshi@wh.iov.cn

From: Fang Li Date: 2018-04-26 07:05 To: Zhengli Shi Subject: SARS manuscript Dear Zhengli,

Please see attached my portion of the SARS manuscript and also a figure. If you would like me to make changes to the text or figure, please free feel to let me know.

Thanks, Fang Fang Li, Ph.D. Associate Professor Department of Veterinary and Biomedical Sciences University of Minnesota Twin Cities 612-625-6149, lifang@umn.edu http://www.msi.umn.edu/~lifang 

# Re: [Viruses] Special Issue "MERS-CoV " -Special Issue Announcement

From:	Du, Lanying <ldu@nybc.org></ldu@nybc.org>
To:	Allison Yang/MDPI <allison.yang@mdpi.com></allison.yang@mdpi.com>
Cc:	viruses@mdpi.com, Fang Li <lifang@umn.edu></lifang@umn.edu>
Sent:	May 1, 2018 4:36:28 PM CDT
Received:	May 1, 2018 4:36:35 PM CDT

# Hi Allison,

I have not received any replies from the people invited on April 21. You could send out a reminder.

I agree with Fang on the selection of more potential contributors. I have spoken to some other researchers in the field about this special issue (not yet sending out invitations). They expressed interest, but cannot decide now (I will check with them later). In the meantime, we will try to send out more invitations to the people in the field.

Best regards, Lanying From: Fang Li <lifang@umn.edu> Sent: Tuesday, May 01, 2018 11:59 AM To: Allison Yang/MDPI Cc: Du, Lanying; viruses@mdpi.com Subject: Re: [Viruses] Special Issue "MERS-CoV " -Special Issue Announcement

Dear Allison,

I myself am considering submitting a manuscript. I will let you know my final decision later.

I have notified you of all of the replies directed towards me only from the previous invitees.

I feel that the general list is long, many of the published work have low quality, and hence the quality of the submissions may not be guaranteed if many of these researchers submit their work. If that happens, probably many of the submissions will not be peer reviewed as it is not easy to find so many qualified reviewers or ask the same reviewers over and over again. Would that be ok with the journal?

So the question is what is the goal of the journal for this special issue: are 10 high quality papers enough for the issue? Besides, we can probably get a few more submissions if we try harder with targeted researchers.

Best, Fang

On Tue, May 1, 2018 at 4:07 AM, Allison Yang/MDPI <<u>allison.yang@mdpi.com</u>> wrote: Dear Lanying, dear Fang,

Thanks for having sent more invitations. Up to now, we have 9 planned papers in this issue. May I ask if you have received any replies from the people who you invited on 21 April? I could send a gentle reminder to them in case they missed the emails.

Also, I could send a general announcement from the editorial office if you agree. You can find attached a list of people who recently published in the field. Please feel free to add/remove names from the list if you like.

Thank you, I am looking forward to hearing from you soon.

Best, Allison

#### 

Fang Li, Ph.D. Associate Professor Department of Veterinary and Biomedical Sciences University of Minnesota Twin Cities 612-625-6149, <u>lifang@umn.edu</u> <u>http://www.msi.umn.edu/~lifang</u>

# LIFESAVING INNOVATION SINCE 1964

### Donate Blood | Volunteer | Support NYBC

This email transmission and any documents, files or previous email messages attached to it may contain information that is confidential or legally privileged. If you are not the intended recipient or a person responsible for delivering this transmission to the intended recipient, you are hereby notified that you must not read this transmission and that any disclosure, copying, printing, distribution or use of this transmission is strictly prohibited. If you have received this transmission in error, please immediately notify the sender by telephone or return email and delete the original transmission and its attachments without reading or saving in any manner.

# Re: [Viruses] Special Issue "MERS-CoV " -Special Issue Announcement

From:	Allison Yang/MDPI <allison.yang@mdpi.com></allison.yang@mdpi.com>
To:	Du, Lanying <ldu@nybc.org>, Fang Li <lifang@umn.edu></lifang@umn.edu></ldu@nybc.org>
Cc:	viruses@mdpi.com
Sent:	May 1, 2018 8:32:41 PM CDT
Received:	May 1, 2018 8:32:46 PM CDT

Dear Lanying, dear Fang,

Thanks for your reply. First, I am very grateful that you have spoken to some people in this field and Fang will also consider to submit.

I agree with you on the selection of high quality papers for this special issue (SI). Our aim is to get more papers of high quality in this issue. We like to have at least 10 articles per SI, and some have had many more. To that purpose, each general submission to the SI will be approved by our guest editors before sending out for peer review. And it would be great if you could send out more invitations to the targeted researchers.

Thanks again for your hard work to get more contributions. Please let me know if I may be of any assistance (for example, preparing another list of potential researchers).

Best, Allison

On 5/2/2018 5:36 AM, Du, Lanying wrote:

Hi Allison,

I have not received any replies from the people invited on April 21. You could send out a reminder.

I agree with Fang on the selection of more potential contributors. I have spoken to some other researchers in the field about this special issue (not yet sending out invitations). They expressed interest, but cannot decide now (I will check with them later). In the meantime, we will try to send out more invitations to the people in the field.

Best regards,

Lanying

\_\_\_\_\_

\*From:\* Fang Li <lifang@umn.edu>

\*Sent:\* Tuesday, May 01, 2018 11:59 AM

\*To:\* Allison Yang/MDPI

\*Cc:\* Du, Lanying; viruses@mdpi.com

\*Subject:\* Re: [Viruses] Special Issue "MERS-CoV " -Special Issue

Announcement Dear Allison,

I myself am considering submitting a manuscript. I will let you know my final decision later.

I have notified you of all of the replies directed towards me only from the previous invitees.

I feel that the general list is long, many of the published work have low quality, and hence the quality of the submissions may not be guaranteed if many of these researchers submit their work. If that happens, probably many of the submissions will not be peer reviewed as it is not easy to find so many qualified reviewers or ask the same reviewers over and over again. Would that be ok with the journal?

So the question is what is the goal of the journal for this special issue: are 10 high quality papers enough for the issue? Besides, we can probably get a few more submissions if we try harder with targeted researchers.

Best, Fang

On Tue, May 1, 2018 at 4:07 AM, Allison Yang/MDPI <allison.yang@mdpi.com <mailto:allison.yang@mdpi.com>> wrote:

Dear Lanying, dear Fang,

Thanks for having sent more invitations. Up to now, we have 9 planned papers in this issue. May I ask if you have received any replies from the people who you invited on 21 April? I could send a gentle reminder to them in case they missed the emails.

Also, I could send a general announcement from the editorial office if you agree. You can find attached a list of people who recently published in the field. Please feel free to add/remove names from the list if you like.

Thank you, I am looking forward to hearing from you soon.

Best, Allison

Fang Li, Ph.D. Associate Professor Department of Veterinary and Biomedical Sciences University of Minnesota Twin Cities 612-625-6149, lifang@umn.edu <mailto:lifang@umn.edu> http://www.msi.umn.edu/~lifang <http://www.msi.umn.edu/%7Elifang>

New York Blood Center <http://www.nybloodcenter.org> LIFESAVING INNOVATION SINCE 1964 New York Blood Center <https://www.facebook.com/newyorkbloodcenter> New York Blood Center <https://twitter.com/NYBloodCenter> New York Blood Center <https://instagram.com/newyorkbloodcenter/> New York Blood Center <https://www.youtube.com/user/NewYorkBloodCenter> New York Blood Center <https://www.linkedin.com/company/new-york-blood-center> Donate Blood <http://www.nybloodcenter.org/donate-blood/> | Volunteer <http://nybloodcenter.org/support-us/volunteer-nybc/> | Support NYBC <http://nybloodcenter.org/support-us/financial-contribution/>

This email transmission and any documents, files or previous email messages attached to it may contain information that is confidential or legally privileged. If you are not the intended recipient or a person responsible for delivering this transmission to the intended recipient, you are hereby notified that you must not read this transmission and that any disclosure, copying, printing, distribution or use of this transmission is strictly prohibited. If you have received this transmission in error, please immediately notify the sender by telephone or return email and delete the original transmission and its attachments without reading or saving in any manner.

# Award notice

From:	Du, Lanying <ldu@nybc.org></ldu@nybc.org>
То:	Fang Li <lifang@umn.edu>, Perlman, Stanley <stanley-perlman@uiowa.edu>, Jiang Zhu (jiang@scripps.edu) <jiang@scripps.edu></jiang@scripps.edu></stanley-perlman@uiowa.edu></lifang@umn.edu>
Cc:	Shibo Jiang (姜世勃) <shibojiang@fudan.edu.cn></shibojiang@fudan.edu.cn>
Sent:	May 21, 2018 9:27:29 PM CDT
Received:	May 21, 2018 9:27:40 PM CDT
Attachments:	NIH_NOA_1R01AI139092-01.PDF
Hi all,	

Our R01 has been funded, starting from today. The attached is the award notice. Our grant manager Theresa will contact you soon for subaward agreements. Congratulations!

Lanying

# LIFESAVING INNOVATION SINCE 1964

# Donate Blood | Volunteer | Support NYBC

This email transmission and any documents, files or previous email messages attached to it may contain information that is confidential or legally privileged. If you are not the intended recipient or a person responsible for delivering this transmission to the intended recipient, you are hereby notified that you must not read this transmission and that any disclosure, copying, printing, distribution or use of this transmission is strictly prohibited. If you have received this transmission in error, please immediately notify the sender by telephone or return email and delete the original transmission and its attachments without reading or saving in any manner.

# 1. NIH\_NOA\_1R01AI139092-01.PDF

Type:application/pdfSize:112 KB (115,506 bytes)

Notice of Award



Participant in the second seco

RESEARCH Department of Health and Human Services National Institutes of Health

NATIONAL INSTITUTE OF ALLERGY AND INFECTIOUS DISEASES

Grant Number:1R01AI139092-01FAIN:R01AI139092

**Principal Investigator(s):** Lanying Du, PHD

Project Title: Structure-based design of coronavirus subunit vaccines

Mr. Greene, Barry A., MPA Executive Director 310 East 67 Street New York, NY 100656275

Award e-mailed to: researchadmin@nybloodcenter.org

#### **Period Of Performance:**

Budget Period: 05/21/2018 – 04/30/2019 Project Period: 05/21/2018 – 04/30/2023

Dear Business Official:

The National Institutes of Health hereby awards a grant in the amount of \$911,083 (see "Award Calculation" in Section I and "Terms and Conditions" in Section III) to NEW YORK BLOOD CENTER in support of the above referenced project. This award is pursuant to the authority of 42 USC 241 42 CFR 52 and is subject to the requirements of this statute and regulation and of other referenced, incorporated or attached terms and conditions.

Acceptance of this award including the "Terms and Conditions" is acknowledged by the grantee when funds are drawn down or otherwise obtained from the grant payment system.

Each publication, press release, or other document about research supported by an NIH award must include an acknowledgment of NIH award support and a disclaimer such as "Research reported in this publication was supported by the National Institute Of Allergy And Infectious Diseases of the National Institutes of Health under Award Number R01Al139092. The content is solely the responsibility of the authors and does not necessarily represent the official views of the National Institutes of Health." Prior to issuing a press release concerning the outcome of this research, please notify the NIH awarding IC in advance to allow for coordination.

Award recipients must promote objectivity in research by establishing standards that provide a reasonable expectation that the design, conduct and reporting of research funded under NIH awards will be free from bias resulting from an Investigator's Financial Conflict of Interest (FCOI), in accordance with the 2011 revised regulation at 42 CFR Part 50 Subpart F. The Institution shall submit all FCOI reports to the NIH through the eRA Commons FCOI Module. The regulation does not apply to Phase I Small Business Innovative Research (SBIR) and Small Business Technology Transfer (STTR) awards. Consult the NIH website <a href="http://grants.nih.gov/grants/policy/coi/">http://grants.nih.gov/grants/policy/coi/</a> for a link to the regulation and additional important information.

If you have any questions about this award, please contact the individual(s) referenced in Section IV.

Sincerely yours,

Chernay L. Mason Grants Management Officer NATIONAL INSTITUTE OF ALLERGY AND INFECTIOUS DISEASES

Additional information follows

### SECTION I - AWARD DATA - 1R01AI139092-01

Award Calculation (U.S. Dollars) Salaries and Wages Fringe Benefits Personnel Costs (Subtotal) Materials & Supplies Travel Other Subawards/Consortium/Contractual Costs	\$82,628 \$27,268 \$109,896 \$16,000 \$3,000 \$30,000 \$569,748
Federal Direct Costs Federal F&A Costs Approved Budget Total Amount of Federal Funds Obligated (Federal Share) TOTAL FEDERAL AWARD AMOUNT	\$728,644 \$182,439 \$911,083 \$911,083 \$911,083
AMOUNT OF THIS ACTION (FEDERAL SHARE)	\$911,083

#### AMOUNT OF THIS ACTION (FEDERAL SHARE)

SUMMARY TOTALS F	FOR ALL YEARS
AWARD	CUMULATIVE TOTALS

	COMMANT TO TALGT ON ALL TLANG				
YR	THIS AWARD	CUMULATIVE TOTALS			
1	\$911,083	\$911,083			
2	\$845,133	\$845,133			
3	\$839,218	\$839,218			
4	\$831,474	\$831,474			
5	\$825,463	\$825,463			

Recommended future year total cost support, subject to the availability of funds and satisfactory progress of the project

#### **Fiscal Information:**

CFDA Name:	Allergy and Infectious Diseases Research
CFDA Number:	93.855
EIN:	1131949477A1
Document Number:	RAI139092A
PMS Account Type:	P (Subaccount)
Fiscal Year:	2018

IC	CAN	2018	2019	2020	2021	2022
AI	8472364	\$911,083	\$845,133	\$839,218	\$831,474	\$825,463

Recommended future year total cost support, subject to the availability of funds and satisfactory progress of the project

#### **NIH Administrative Data:**

PCC: M51C B / OC: 414A / Released: MASONC 05/15/2018 Award Processed: 05/21/2018 12:04:20 AM

## SECTION II - PAYMENT/HOTLINE INFORMATION - 1R01AI139092-01

For payment and HHS Office of Inspector General Hotline information, see the NIH Home Page at http://grants.nih.gov/grants/policy/awardconditions.htm

### SECTION III - TERMS AND CONDITIONS - 1R01AI139092-01

This award is based on the application submitted to, and as approved by, NIH on the above-titled project and is subject to the terms and conditions incorporated either directly or by reference in the following:

- a. The grant program legislation and program regulation cited in this Notice of Award.
- b. Conditions on activities and expenditure of funds in other statutory requirements, such as those included in appropriations acts.

- c. 45 CFR Part 75.
- d. National Policy Requirements and all other requirements described in the NIH Grants Policy Statement, including addenda in effect as of the beginning date of the budget period.
- e. Federal Award Performance Goals: As required by the periodic report in the RPPR or in the final progress report when applicable.
- f. This award notice, INCLUDING THE TERMS AND CONDITIONS CITED BELOW.

(See NIH Home Page at http://grants.nih.gov/grants/policy/awardconditions.htm for certain references cited above.)

**Research and Development (R&D):** All awards issued by the National Institutes of Health (NIH) meet the definition of "Research and Development" at 45 CFR Part§ 75.2. As such, auditees should identify NIH awards as part of the R&D cluster on the Schedule of Expenditures of Federal Awards (SEFA). The auditor should test NIH awards for compliance as instructed in Part V, Clusters of Programs. NIH recognizes that some awards may have another classification for purposes of indirect costs. The auditor is not required to report the disconnect (i.e., the award is classified as R&D for Federal Audit Requirement purposes but non-research for indirect cost rate purposes), unless the auditee is charging indirect costs at a rate other than the rate(s) specified in the award document(s).

An unobligated balance may be carried over into the next budget period without Grants Management Officer prior approval.

This grant is subject to Streamlined Noncompeting Award Procedures (SNAP).

This award is subject to the requirements of 2 CFR Part 25 for institutions to receive a Dun & Bradstreet Universal Numbering System (DUNS) number and maintain an active registration in the System for Award Management (SAM). Should a consortium/subaward be issued under this award, a DUNS requirement must be included. See

<u>http://grants.nih.gov/grants/policy/awardconditions.htm</u> for the full NIH award term implementing this requirement and other additional information.

This award has been assigned the Federal Award Identification Number (FAIN) R01Al139092. Recipients must document the assigned FAIN on each consortium/subaward issued under this award.

Based on the project period start date of this project, this award is likely subject to the Transparency Act subaward and executive compensation reporting requirement of 2 CFR Part 170. There are conditions that may exclude this award; see <u>http://grants.nih.gov/grants/policy/awardconditions.htm</u> for additional award applicability information.

In accordance with P.L. 110-161, compliance with the NIH Public Access Policy is now mandatory. For more information, see NOT-OD-08-033 and the Public Access website: <u>http://publicaccess.nih.gov/</u>.

In accordance with the regulatory requirements provided at 45 CFR 75.113 and Appendix XII to 45 CFR Part 75, recipients that have currently active Federal grants, cooperative agreements, and procurement contracts with cumulative total value greater than \$10,000,000 must report and maintain information in the System for Award Management (SAM) about civil, criminal, and administrative proceedings in connection with the award or performance of a Federal award that reached final disposition within the most recent five-year period. The recipient must also make semiannual disclosures regarding such proceedings. Proceedings information will be made publicly available in the designated integrity and performance system (currently the Federal Awardee Performance and Integrity Information System (FAPIIS)). Full reporting requirements and procedures are found in Appendix XII to 45 CFR Part 75. This term does not apply to NIH fellowships.

#### SECTION IV - AI Special Terms and Conditions - 1R01AI139092-01

Clinical Trial Indicator: No

This award does not support any NIH-defined Clinical Trials. See the NIH Grants Policy Statement Section 1.2 for NIH definition of Clinical Trial.

This Notice of Award (NoA) includes funds for activity with **University of Minnesota** in the amount of **\$184,600** (**\$120,000** direct costs + **\$64,600** F&A costs).

This Notice of Award (NoA) includes funds for activity with **Scripps Research Institute** in the amount of **\$232,200** (**\$120,000** direct costs + **\$112,200** F&A costs).

This Notice of Award (NoA) includes funds for activity with **University of Iowa** in the amount of **\$152,948** (**\$100,294** direct costs + **\$52,654** F&A costs).

\*\*\*\*\*

In accordance with the NIAID Financial Management Plan, NIAID does not provide funds for inflationary increases. Committed future year (s) funding was adjusted accordingly. See: <a href="https://www.niaid.nih.gov/grants-contracts/financial-management-plan">https://www.niaid.nih.gov/grants-contracts/financial-management-plan</a>.

The Research Performance Progress Report (RPPR), Section G.9 (Foreign component), includes reporting requirements for all research performed outside of the United States. Research conducted at the following site(s) must be reported in your RPPR:

#### Beijing Institute of Microbiology and Epidemiology, China

\*\*\*\*\*

This award may include collaborations with and/or between foreign organizations. Please be advised that short term travel visa expenses are an allowable expense on this grant, if justified as critical and necessary for the conduct of the project.

\*\*\*\*\*

The budget period anniversary start date for future year(s) will be **May 1**.

\*\*\*\*\*

Select Agents:

Awardee of a project that at any time involves a restricted experiment with a select agent, is responsible for notifying and receiving prior approval from the NIAID. Please be advised that changes in the use of a Select Agent will be considered a change in scope and require NIH awarding office prior approval. The approval is necessary for new select agent experiments as well as changes in on-going experiments that would require change in the biosafety plan and/or biosafety containment level. An approval to conduct a restricted experiment granted to an individual cannot be assumed an approval to other individuals who conduct the same restricted experiment as defined in the Select Agents Regulation 42 CFR Part 73, Section 13.b (http://www.selectagents.gov/Regulations.html).

#### Highly Pathogenic Agent:

NIAID defines a Highly Pathogenic Agent as an infectious Agent or Toxin that may warrant a biocontainment safety level of BSL3 or higher according to the current edition of the CDC/NIH Biosafety in Microbiological and Biomedical Laboratories (BMBL)

(<u>http://www.cdc.gov/OD/ohs/biosfty/bmbl5/bmbl5toc.htm</u>). Research funded under this grant must adhere to the BMBL, including using the BMBL-recommended biocontainment level at a minimum. If your Institutional Biosafety Committee (or equivalent body) or designated institutional biosafety official recommend a higher biocontainment level, the highest recommended containment level must be used.

When submitting future Progress Reports indicate at the beginning of the report:

If no research with a Highly Pathogenic Agent or Select Agent has been performed or is planned to be performed under this grant.

Page-5

If your IBC or equivalent body or official has determined, for example, by conducting a risk assessment, that the work being planned or performed under this grant may be conducted at a biocontainment safety level that is lower than BSL3.

If the work involves Select Agents and/or Highly Pathogenic Agents, also address the following points:

Any changes in the use of the Agent(s) or Toxin(s) including its restricted experiments that have resulted in a change in the required biocontainment level, and any resultant change in location, if applicable, as determined by your IBC or equivalent body or official.

If work with a new or additional Agent(s)/Toxin(s) is proposed in the upcoming project period, provide:

A list of the new and/or additional Agent(s) that will be studied;
 A description of the work that will be done with the Agent(s), and whether or not the work is a restricted experiment;

o The title and location for each biocontainment resource/facility, including the name of the organization that operates the facility, and the biocontainment level at which the work will be conducted, with documentation of approval by your IBC or equivalent body or official. It is important to note if the work is being done in a new location.

### **STAFF CONTACTS**

The Grants Management Specialist is responsible for the negotiation, award and administration of this project and for interpretation of Grants Administration policies and provisions. The Program Official is responsible for the scientific, programmatic and technical aspects of this project. These individuals work together in overall project administration. Prior approval requests (signed by an Authorized Organizational Representative) should be submitted in writing to the Grants Management Specialist. Requests may be made via e-mail.

Grants Management Specialist: Adam Graham Email: adam.graham@nih.gov Phone: 301-761-6260 Fax: 301-493-0597

Program Official: Erik J. Stemmy Email: erik.stemmy@nih.gov Phone: 240-627-3380

#### SPREADSHEET SUMMARY

**GRANT NUMBER:** 1R01AI139092-01

### **INSTITUTION: NEW YORK BLOOD CENTER**

Budget	Year 1	Year 2	Year 3	Year 4	Year 5
Salaries and Wages	\$82,628	\$82,628	\$82,628	\$82,628	\$82,628
Fringe Benefits	\$27,268	\$27,268	\$27,268	\$27,268	\$27,268
Personnel Costs (Subtotal)	\$109,896	\$109,896	\$109,896	\$109,896	\$109,896
Materials & Supplies	\$16,000	\$15,000	\$14,000	\$14,000	\$14,000
Travel	\$3,000	\$3,000	\$3,000	\$3,000	\$3,000
Other	\$30,000	\$28,000	\$27,000	\$24,000	\$22,000
Subawards/Consortium/Contractual	\$569,748	\$567,638	\$565,283	\$562,879	\$560,428
Costs					
TOTAL FEDERAL DC	\$728,644	\$723,534	\$719,179	\$713,775	\$709,324
TOTAL FEDERAL F&A	\$182,439	\$121,599	\$120,039	\$117,699	\$116,139
TOTAL COST	\$911,083	\$845,133	\$839,218	\$831,474	\$825,463

Facilities and Administrative Costs	Year 1	Year 2	Year 3	Year 4	Year 5
--	--------	--------	--------	--------	--------

F&A Cost Rate 1	78%	78%	78%	78%	78%
F&A Cost Base 1	\$233,896	\$155,896	\$153,896	\$150,896	\$148,896
F&A Costs 1	\$182,439	\$121,599	\$120,039	\$117,699	\$116,139

# **Re: Award notice**

From:Shibo Jiang (姜世勃) <shibojiang@fudan.edu.cn>To:Du, Lanying <LDu@nybc.org>Cc:Fang Li <lifang@umn.edu>, Perlman, Stanley <stanley-perlman@uiowa.edu>,<br/>Jiang Zhu (jiang@scripps.edu) <jiang@scripps.edu>Sent:May 21, 2018 9:32:49 PM CDTReceived:May 21, 2018 9:33:01 PM CDT

Congratulation to all!

Shibo

-----Original Messages-----From:"Du, Lanying" <LDu@nybc.org> Sent Time:2018-05-22 10:27:29 (Tuesday) To: "Fang Li" <lifang@umn.edu>, "Perlman, Stanley" <stanley-perlman@uiowa.edu>, "Jiang Zhu (jiang@scripps.edu)" <jiang@scripps.edu> Cc: "Shibo Jiang (姜世勃)" <shibojiang@fudan.edu.cn> Subject: Award notice

Hi all,

Our R01 has been funded, starting from today. The attached is the award notice. Our grant manager Theresa will contact you soon for subaward agreements. Congratulations! Lanying

# LIFESAVING INNOVATION SINCE 1964

# Donate Blood | Volunteer | Support NYBC

This email transmission and any documents, files or previous email messages attached to it may contain information that is confidential or legally privileged. If you are not the intended recipient or a person responsible for delivering this transmission to the intended recipient, you are hereby notified that you must not read this transmission and that any disclosure, copying, printing, distribution or use of this transmission is strictly prohibited. If you have received this transmission in error, please immediately notify the sender by telephone or return email and delete the original transmission and its attachments without reading or saving in any manner.

# **Re: Award notice**

From:	Perlman, Stanley <stanley-perlman@uiowa.edu></stanley-perlman@uiowa.edu>
То:	Du, Lanying <ldu@nybc.org>, Fang Li <lifang@umn.edu>, Jiang Zhu (jiang@scripps.edu) <jiang@scripps.edu></jiang@scripps.edu></lifang@umn.edu></ldu@nybc.org>
Cc:	Shibo Jiang (姜世勃) <shibojiang@fudan.edu.cn></shibojiang@fudan.edu.cn>
Sent:	May 21, 2018 9:35:33 PM CDT
Received:	May 21, 2018 9:35:37 PM CDT

great news! Stanley Perlman, M.D., Ph.D. Professor Department of Microbiology University of Iowa From: Du, Lanying <LDu@nybc.org> Sent: Monday, May 21, 2018 9:27:29 PM To: Fang Li; Perlman, Stanley; Jiang Zhu (jiang@scripps.edu) Cc: Shibo Jiang (姜世勃) Subject: Award notice

Hi all, Our R01 has been funded, starting from today. The attached is the award notice. Our grant manager Theresa will contact you soon for subaward agreements. Congratulations! Lanying

# LIFESAVING INNOVATION SINCE 1964

### Donate Blood | Volunteer | Support NYBC

This email transmission and any documents, files or previous email messages attached to it may contain information that is confidential or legally privileged. If you are not the intended recipient or a person responsible for delivering this transmission to the intended recipient, you are hereby notified that you must not read this transmission and that any disclosure, copying, printing, distribution or use of this transmission is strictly prohibited. If you have received this transmission in error, please immediately notify the sender by telephone or return email and delete the original transmission and its attachments without reading or saving in any manner.

# **RE: Award notice**

From:	Jiang Zhu <jiang@scripps.edu></jiang@scripps.edu>
То:	Du, Lanying <ldu@nybc.org>, Fang Li <lifang@umn.edu>, Perlman, Stanley <stanley-perlman@uiowa.edu></stanley-perlman@uiowa.edu></lifang@umn.edu></ldu@nybc.org>
Cc:	Shibo Jiang (姜世勃) <shibojiang@fudan.edu.cn></shibojiang@fudan.edu.cn>
Sent:	May 21, 2018 9:37:05 PM CDT
Received:	May 21, 2018 9:37:12 PM CDT
Congrats!!	
Best regards	

Jiang

From: Du, Lanying <LDu@nybc.org> Sent: Monday, May 21, 2018 7:27 PM To: Fang Li fang@umn.edu>; Perlman, Stanley <stanley-perlman@uiowa.edu>; Jiang Zhu <jiang@scripps.edu> Cc: Shibo Jiang (姜世勃) <shibojiang@fudan.edu.cn> Subject: Award notice Importance: High

Hi all.

Our R01 has been funded, starting from today. The attached is the award notice.

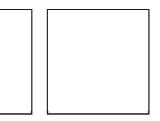
Our grant manager Theresa will contact you soon for subaward agreements.

**Congratulations!** 

Lanying

# LIFESAVING INNOVATION SINCE 1964





Donate Blood | Volunteer | Support NYBC

This email transmission and any documents, files or previous email messages attached to it may contain information that is confidential or legally privileged. If you are not the intended recipient or a person responsible for delivering this transmission to the intended recipient, you are hereby notified that you must not read this transmission and that any disclosure, copying, printing,

distribution or use of this transmission is strictly prohibited. If you have received this transmission in error, please immediately notify the sender by telephone or return email and delete the original transmission and its attachments without reading or saving in any manner.

# **RE: Award notice**

F	Fro	m
٦	To:	

Du, Lanying <LDu@nybc.org>

Jiang Zhu <jiang@scripps.edu>, Fang Li <lifang@umn.edu>

Sent: May 23, 2018 2:11:01 PM CDT

Received: May 23, 2018 2:11:10 PM CDT

Can you try if below TC call-in number works? It works from my side. If it does not work from your side, I will request a new number. USA Toll-Free:

Lanying

From: Jiang Zhu [mailto:jiang@scripps.edu] Sent: Wednesday, May 23, 2018 10:05 AM To: Fang Li; Perlman, Stanley Cc: Du, Lanying; Shibo Jiang (姜世勃) Subject: RE: Award notice

The week of June 4 works better for me. Thanks.

Best regards Jiang Zhu

-----

Associate Professor Integrative Structural and Computational Biology Immunology and Microbiology (Joint) The Scripps Research Institute 10550 N Torrey Pines Rd La Jolla, CA 92037 Email: jiang@scripps.edu Phone: 858-784-8157 Fax: 858-784-8720

From: Fang Li Fang@umn.edu> Sent: Wednesday, May 23, 2018 5:52 AM To: Perlman, Stanley <stanley-perlman@uiowa.edu>

Cc: Du, Lanying <LDu@nybc.org>; Jiang Zhu <jiang@scripps.edu>; Shibo Jiang (姜世勃) <shibojiang@fudan.edu.cn> Subject: Re: Award notice

Sorry, I won't be available on June 1. Can we do May 31 or the week of June 4? Thanks.

On Tue, May 22, 2018 at 12:01 PM, Perlman, Stanley <<u>stanley-perlman@uiowa.edu</u>> wrote:

June 1 will work for me, after 11:15 am CDT.

Stanley Perlman, MD, Ph.D. Professor Depts of Microbiology and Immunology, and Pediatrics BSB 3-712 University of Iowa Iowa City, IA 52242 319-335-8549

On May 22, 2018, at 11:56 AM, Du, Lanying <<u>LDu@nybc.org</u>> wrote:

Yes, we should have a TC as an initial start of the project.

I remember I have a TC call number. I will check if it works, otherwise I will set up a new number.

Will all of you are available for a call sometime next week (e.g., Friday) or other time at your convenience?

Best, Lanying

From: Fang Li [mailto:lifang@umn.edu] Sent: Tuesday, May 22, 2018 12:46 PM To: Du, Lanying Cc: Perlman, Stanley; Jiang Zhu (jiang@scripps.edu); Shibo Jiang (姜世勃) Subject: Re: Award notice

Congratulations to all! Should we have a teleconference to discuss our research plans moving forward?

Best, Fang

On Mon, May 21, 2018 at 9:27 PM, Du, Lanying <<u>LDu@nybc.org</u>> wrote:

Hi all,

Our R01 has been funded, starting from today. The attached is the award notice.

Our grant manager Theresa will contact you soon for subaward agreements.

Congratulations!

Lanying

# LIFESAVING INNOVATION SINCE 1964

### Donate Blood | Volunteer | Support NYBC

This email transmission and any documents, files or previous email messages attached to it may contain information that is confidential or legally privileged. If you are not the intended recipient or a person responsible for delivering this transmission to the intended recipient, you are hereby notified that you must not read this transmission and that any disclosure, copying, printing, distribution or use of this transmission is strictly prohibited. If you have received this transmission in error, please immediately notify the sender by telephone or return email and delete the original transmission and its attachments without reading or saving in any manner.

Fang Li, Ph.D. Associate Professor Department of Veterinary and Biomedical Sciences University of Minnesota Twin Cities 612-625-6149, <u>lifang@umn.edu</u> <u>http://www.msi.umn.edu/~lifang</u>

--

Fang Li, Ph.D. Associate Professor Department of Veterinary and Biomedical Sciences University of Minnesota Twin Cities 612-625-6149, <u>lifang@umn.edu</u> <u>http://www.msi.umn.edu/~lifang</u>

# Subcontract with NYBC for PI: Du, Lanying; 1 R01 Al139092-01

From:	Walton, Theresa <twalton@nybc.org></twalton@nybc.org>
То:	lifang@umn.edu
Cc:	Du, Lanying <ldu@nybc.org></ldu@nybc.org>
Sent:	May 24, 2018 9:45:24 AM CDT
Received:	May 24, 2018 9:46:49 AM CDT
Attachments:	NIH_NOA_1R01AI139092-01.PDF, WS00065439-RR_SubawardBudget.pdf, R01-budget-justification-Li-2017.doc

Hi Dr. Li

We received the notice of award for grant # 1R01AI13092-01 for the project titled "Structure-Based design of coronavirus subunit vaccines". Please verify if the attached documents are still correct and send your scope of work for this project. I'll also need the contact information for your grants/ contracts administrator so I can send the preliminary subaward agreement for your institutions review.

This Notice of Award (NoA) includes funds for activity with **University of Minnesota** in the amount of **\$184,600** (**\$120,000** direct costs + **\$64,600** F&A costs).

Please let me know if you have any questions.

Thanks, Theresa R. Walton, MPA Manager, Grants & Contract Proposals

Office of Sponsored Programs New York Blood Center 310 East 67th Street New York, NY 10065 T: 212-570-3150 twalton@nybc.org

From: era-notify@mail.nih.gov [mailto:era-notify@mail.nih.gov] Sent: Monday, May 21, 2018 12:04 AM To: ResearchAdmin Subject: NoA: 1 R01 AI139092-01 PI: Du, Lanying

Grant Number: 1 R01 AI139092-01 Principal Investigator: Du, Lanying Project Title: Structure-based design of coronavirus subunit vaccines Institution: NEW YORK BLOOD CENTER CFDA: 93.855 OC: 414A PCC: M51C B Award Issue Date: 05/21/2018 Grants Management Officer: Mason, Chernay Program Official: Stemmy, Erik Grants Specialist: Graham, Adam

# \*\*\* This is an automated notification - Please do not reply to this message. \*\*\*

# LIFESAVING INNOVATION SINCE 1964



This email transmission and any documents, files or previous email messages attached to it may contain information that is confidential or legally privileged. If you are not the intended recipient or a person responsible for delivering this transmission to the intended recipient, you are hereby notified that you must not read this transmission and that any disclosure, copying, printing, distribution or use of this transmission is strictly prohibited. If you have received this transmission in error, please immediately notify the sender by telephone or return email and delete the original transmission and its attachments without reading or saving in any manner.

# 1. NIH\_NOA\_1R01AI139092-01.PDF

Туре:	application/pdf		
Size:	112 KB (115,506 bytes)		

# 2. WS00065439-RR\_SubawardBudget.pdf

Туре:	application/pdf		
Size:	392 KB (402,307 bytes)		

# 3. R01-budget-justification-Li-2017.doc

Туре:	application/vnd.ms-word		
Size:	28 KB (29,184 bytes)		

Notice of Award



Participant in the second seco

RESEARCH Department of Health and Human Services National Institutes of Health

NATIONAL INSTITUTE OF ALLERGY AND INFECTIOUS DISEASES

Grant Number:1R01AI139092-01FAIN:R01AI139092

**Principal Investigator(s):** Lanying Du, PHD

Project Title: Structure-based design of coronavirus subunit vaccines

Mr. Greene, Barry A., MPA Executive Director 310 East 67 Street New York, NY 100656275

Award e-mailed to: researchadmin@nybloodcenter.org

#### **Period Of Performance:**

Budget Period: 05/21/2018 – 04/30/2019 Project Period: 05/21/2018 – 04/30/2023

Dear Business Official:

The National Institutes of Health hereby awards a grant in the amount of \$911,083 (see "Award Calculation" in Section I and "Terms and Conditions" in Section III) to NEW YORK BLOOD CENTER in support of the above referenced project. This award is pursuant to the authority of 42 USC 241 42 CFR 52 and is subject to the requirements of this statute and regulation and of other referenced, incorporated or attached terms and conditions.

Acceptance of this award including the "Terms and Conditions" is acknowledged by the grantee when funds are drawn down or otherwise obtained from the grant payment system.

Each publication, press release, or other document about research supported by an NIH award must include an acknowledgment of NIH award support and a disclaimer such as "Research reported in this publication was supported by the National Institute Of Allergy And Infectious Diseases of the National Institutes of Health under Award Number R01Al139092. The content is solely the responsibility of the authors and does not necessarily represent the official views of the National Institutes of Health." Prior to issuing a press release concerning the outcome of this research, please notify the NIH awarding IC in advance to allow for coordination.

Award recipients must promote objectivity in research by establishing standards that provide a reasonable expectation that the design, conduct and reporting of research funded under NIH awards will be free from bias resulting from an Investigator's Financial Conflict of Interest (FCOI), in accordance with the 2011 revised regulation at 42 CFR Part 50 Subpart F. The Institution shall submit all FCOI reports to the NIH through the eRA Commons FCOI Module. The regulation does not apply to Phase I Small Business Innovative Research (SBIR) and Small Business Technology Transfer (STTR) awards. Consult the NIH website <a href="http://grants.nih.gov/grants/policy/coi/">http://grants.nih.gov/grants/policy/coi/</a> for a link to the regulation and additional important information.

If you have any questions about this award, please contact the individual(s) referenced in Section IV.

Sincerely yours,

Chernay L. Mason Grants Management Officer NATIONAL INSTITUTE OF ALLERGY AND INFECTIOUS DISEASES

Additional information follows

### SECTION I - AWARD DATA - 1R01AI139092-01

Award Calculation (U.S. Dollars) Salaries and Wages Fringe Benefits Personnel Costs (Subtotal) Materials & Supplies Travel Other Subawards/Consortium/Contractual Costs	\$82,628 \$27,268 \$109,896 \$16,000 \$3,000 \$30,000 \$569,748
Federal Direct Costs Federal F&A Costs Approved Budget Total Amount of Federal Funds Obligated (Federal Share) TOTAL FEDERAL AWARD AMOUNT	\$728,644 \$182,439 \$911,083 \$911,083 \$911,083
AMOUNT OF THIS ACTION (FEDERAL SHARE)	\$911,083

#### AMOUNT OF THIS ACTION (FEDERAL SHARE)

SUMMARY TOTALS F	FOR ALL YEARS
AWARD	CUMULATIVE TOTALS

YR	THIS AWARD	CUMULATIVE TOTALS		
1	\$911,083	\$911,083		
2	\$845,133	\$845,133		
3	\$839,218	\$839,218		
4	\$831,474	\$831,474		
5	\$825,463	\$825,463		

Recommended future year total cost support, subject to the availability of funds and satisfactory progress of the project

#### **Fiscal Information:**

CFDA Name: Allergy and Infectious Diseases Resea			
CFDA Number:	93.855		
EIN:	1131949477A1		
Document Number:	RAI139092A		
PMS Account Type:	P (Subaccount)		
Fiscal Year:	2018		

IC	CAN	2018	2019	2020	2021	2022
AI	8472364	\$911,083	\$845,133	\$839,218	\$831,474	\$825,463

Recommended future year total cost support, subject to the availability of funds and satisfactory progress of the project

#### **NIH Administrative Data:**

PCC: M51C B / OC: 414A / Released: MASONC 05/15/2018 Award Processed: 05/21/2018 12:04:20 AM

## SECTION II - PAYMENT/HOTLINE INFORMATION - 1R01AI139092-01

For payment and HHS Office of Inspector General Hotline information, see the NIH Home Page at http://grants.nih.gov/grants/policy/awardconditions.htm

### SECTION III - TERMS AND CONDITIONS - 1R01AI139092-01

This award is based on the application submitted to, and as approved by, NIH on the above-titled project and is subject to the terms and conditions incorporated either directly or by reference in the following:

- a. The grant program legislation and program regulation cited in this Notice of Award.
- b. Conditions on activities and expenditure of funds in other statutory requirements, such as those included in appropriations acts.

- c. 45 CFR Part 75.
- d. National Policy Requirements and all other requirements described in the NIH Grants Policy Statement, including addenda in effect as of the beginning date of the budget period.
- e. Federal Award Performance Goals: As required by the periodic report in the RPPR or in the final progress report when applicable.
- f. This award notice, INCLUDING THE TERMS AND CONDITIONS CITED BELOW.

(See NIH Home Page at http://grants.nih.gov/grants/policy/awardconditions.htm for certain references cited above.)

**Research and Development (R&D):** All awards issued by the National Institutes of Health (NIH) meet the definition of "Research and Development" at 45 CFR Part§ 75.2. As such, auditees should identify NIH awards as part of the R&D cluster on the Schedule of Expenditures of Federal Awards (SEFA). The auditor should test NIH awards for compliance as instructed in Part V, Clusters of Programs. NIH recognizes that some awards may have another classification for purposes of indirect costs. The auditor is not required to report the disconnect (i.e., the award is classified as R&D for Federal Audit Requirement purposes but non-research for indirect cost rate purposes), unless the auditee is charging indirect costs at a rate other than the rate(s) specified in the award document(s).

An unobligated balance may be carried over into the next budget period without Grants Management Officer prior approval.

This grant is subject to Streamlined Noncompeting Award Procedures (SNAP).

This award is subject to the requirements of 2 CFR Part 25 for institutions to receive a Dun & Bradstreet Universal Numbering System (DUNS) number and maintain an active registration in the System for Award Management (SAM). Should a consortium/subaward be issued under this award, a DUNS requirement must be included. See

<u>http://grants.nih.gov/grants/policy/awardconditions.htm</u> for the full NIH award term implementing this requirement and other additional information.

This award has been assigned the Federal Award Identification Number (FAIN) R01Al139092. Recipients must document the assigned FAIN on each consortium/subaward issued under this award.

Based on the project period start date of this project, this award is likely subject to the Transparency Act subaward and executive compensation reporting requirement of 2 CFR Part 170. There are conditions that may exclude this award; see <u>http://grants.nih.gov/grants/policy/awardconditions.htm</u> for additional award applicability information.

In accordance with P.L. 110-161, compliance with the NIH Public Access Policy is now mandatory. For more information, see NOT-OD-08-033 and the Public Access website: <u>http://publicaccess.nih.gov/</u>.

In accordance with the regulatory requirements provided at 45 CFR 75.113 and Appendix XII to 45 CFR Part 75, recipients that have currently active Federal grants, cooperative agreements, and procurement contracts with cumulative total value greater than \$10,000,000 must report and maintain information in the System for Award Management (SAM) about civil, criminal, and administrative proceedings in connection with the award or performance of a Federal award that reached final disposition within the most recent five-year period. The recipient must also make semiannual disclosures regarding such proceedings. Proceedings information will be made publicly available in the designated integrity and performance system (currently the Federal Awardee Performance and Integrity Information System (FAPIIS)). Full reporting requirements and procedures are found in Appendix XII to 45 CFR Part 75. This term does not apply to NIH fellowships.

#### SECTION IV - AI Special Terms and Conditions - 1R01AI139092-01

Clinical Trial Indicator: No

This award does not support any NIH-defined Clinical Trials. See the NIH Grants Policy Statement Section 1.2 for NIH definition of Clinical Trial.

This Notice of Award (NoA) includes funds for activity with **University of Minnesota** in the amount of **\$184,600** (**\$120,000** direct costs + **\$64,600** F&A costs).

This Notice of Award (NoA) includes funds for activity with **Scripps Research Institute** in the amount of **\$232,200** (**\$120,000** direct costs + **\$112,200** F&A costs).

This Notice of Award (NoA) includes funds for activity with **University of Iowa** in the amount of **\$152,948** (**\$100,294** direct costs + **\$52,654** F&A costs).

\*\*\*\*\*

In accordance with the NIAID Financial Management Plan, NIAID does not provide funds for inflationary increases. Committed future year (s) funding was adjusted accordingly. See: <a href="https://www.niaid.nih.gov/grants-contracts/financial-management-plan">https://www.niaid.nih.gov/grants-contracts/financial-management-plan</a>.

The Research Performance Progress Report (RPPR), Section G.9 (Foreign component), includes reporting requirements for all research performed outside of the United States. Research conducted at the following site(s) must be reported in your RPPR:

#### Beijing Institute of Microbiology and Epidemiology, China

\*\*\*\*\*

This award may include collaborations with and/or between foreign organizations. Please be advised that short term travel visa expenses are an allowable expense on this grant, if justified as critical and necessary for the conduct of the project.

\*\*\*\*\*

The budget period anniversary start date for future year(s) will be **May 1**.

\*\*\*\*\*

Select Agents:

Awardee of a project that at any time involves a restricted experiment with a select agent, is responsible for notifying and receiving prior approval from the NIAID. Please be advised that changes in the use of a Select Agent will be considered a change in scope and require NIH awarding office prior approval. The approval is necessary for new select agent experiments as well as changes in on-going experiments that would require change in the biosafety plan and/or biosafety containment level. An approval to conduct a restricted experiment granted to an individual cannot be assumed an approval to other individuals who conduct the same restricted experiment as defined in the Select Agents Regulation 42 CFR Part 73, Section 13.b (http://www.selectagents.gov/Regulations.html).

#### Highly Pathogenic Agent:

NIAID defines a Highly Pathogenic Agent as an infectious Agent or Toxin that may warrant a biocontainment safety level of BSL3 or higher according to the current edition of the CDC/NIH Biosafety in Microbiological and Biomedical Laboratories (BMBL)

(<u>http://www.cdc.gov/OD/ohs/biosfty/bmbl5/bmbl5toc.htm</u>). Research funded under this grant must adhere to the BMBL, including using the BMBL-recommended biocontainment level at a minimum. If your Institutional Biosafety Committee (or equivalent body) or designated institutional biosafety official recommend a higher biocontainment level, the highest recommended containment level must be used.

When submitting future Progress Reports indicate at the beginning of the report:

If no research with a Highly Pathogenic Agent or Select Agent has been performed or is planned to be performed under this grant.

Page-5

If your IBC or equivalent body or official has determined, for example, by conducting a risk assessment, that the work being planned or performed under this grant may be conducted at a biocontainment safety level that is lower than BSL3.

If the work involves Select Agents and/or Highly Pathogenic Agents, also address the following points:

Any changes in the use of the Agent(s) or Toxin(s) including its restricted experiments that have resulted in a change in the required biocontainment level, and any resultant change in location, if applicable, as determined by your IBC or equivalent body or official.

If work with a new or additional Agent(s)/Toxin(s) is proposed in the upcoming project period, provide:

A list of the new and/or additional Agent(s) that will be studied;
 A description of the work that will be done with the Agent(s), and whether or not the work is a restricted experiment;

o The title and location for each biocontainment resource/facility, including the name of the organization that operates the facility, and the biocontainment level at which the work will be conducted, with documentation of approval by your IBC or equivalent body or official. It is important to note if the work is being done in a new location.

### **STAFF CONTACTS**

The Grants Management Specialist is responsible for the negotiation, award and administration of this project and for interpretation of Grants Administration policies and provisions. The Program Official is responsible for the scientific, programmatic and technical aspects of this project. These individuals work together in overall project administration. Prior approval requests (signed by an Authorized Organizational Representative) should be submitted in writing to the Grants Management Specialist. Requests may be made via e-mail.

Grants Management Specialist: Adam Graham Email: adam.graham@nih.gov Phone: 301-761-6260 Fax: 301-493-0597

Program Official: Erik J. Stemmy Email: erik.stemmy@nih.gov Phone: 240-627-3380

#### SPREADSHEET SUMMARY

**GRANT NUMBER:** 1R01AI139092-01

### **INSTITUTION: NEW YORK BLOOD CENTER**

Budget	Year 1	Year 2	Year 3	Year 4	Year 5
Salaries and Wages	\$82,628	\$82,628	\$82,628	\$82,628	\$82,628
Fringe Benefits	\$27,268	\$27,268	\$27,268	\$27,268	\$27,268
Personnel Costs (Subtotal)	\$109,896	\$109,896	\$109,896	\$109,896	\$109,896
Materials & Supplies	\$16,000	\$15,000	\$14,000	\$14,000	\$14,000
Travel	\$3,000	\$3,000	\$3,000	\$3,000	\$3,000
Other	\$30,000	\$28,000	\$27,000	\$24,000	\$22,000
Subawards/Consortium/Contractual	\$569,748	\$567,638	\$565,283	\$562,879	\$560,428
Costs					
TOTAL FEDERAL DC	\$728,644	\$723,534	\$719,179	\$713,775	\$709,324
TOTAL FEDERAL F&A	\$182,439	\$121,599	\$120,039	\$117,699	\$116,139
TOTAL COST	\$911,083	\$845,133	\$839,218	\$831,474	\$825,463

Facilities and Administrative Costs	Year 1	Year 2	Year 3	Year 4	Year 5
--	--------	--------	--------	--------	--------

F&A Cost Rate 1	78%	78%	78%	78%	78%
F&A Cost Base 1	\$233,896	\$155,896	\$153,896	\$150,896	\$148,896
F&A Costs 1	\$182,439	\$121,599	\$120,039	\$117,699	\$116,139

# Please wait...

If this message is not eventually replaced by the proper contents of the document, your PDF viewer may not be able to display this type of document.

You can upgrade to the latest version of Adobe Reader for Windows®, Mac, or Linux® by visiting http://www.adobe.com/go/reader\_download.

For more assistance with Adobe Reader visit http://www.adobe.com/go/acrreader.

Windows is either a registered trademark or a trademark of Microsoft Corporation in the United States and/or other countries. Mac is a trademark of Apple Inc., registered in the United States and other countries. Linux is the registered trademark of Linus Torvalds in the U.S. and other countries.

## **Budget justification**

### **Personnel Justification**

Fang Li, PhD, Principal Investigator (1.2 calendar months), 10% effort, will be responsible for laboratory management and supervision of the projects, including experimental design, execution, data analysis, and write-up.

One Postdoctoral Scientist (To be named) (12.00 calendar months), 100% effort, will be responsible for the designs, preparations, and biochemical and structural studies of coronavirus RBD vaccines (wild type or mutants).

## **Research Supplies Justification**

Research supplies will include reagents for molecular biology, insect and mammalian cell culture, protein expression and purification, protein-protein binding assays, pseudovirus entry assays, and protein crystallography. More specifically, these reagents will include cloning enzymes, restriction enzymes, plasmid purification kits, DNA retraction kits, DNA transfection reagents, insect cells, insect cell culture media, mammalian cells, mammalian cell culture media, protein purification columns, Biacore chips, crystallization kits and plates, and crystal freezing tools.

## Travel

For the PI and the postdoctoral scientist, on average there will be two trips to National synchrotron laboratories for X-ray data collection, and one trip to a national conference per year.

### Publication

On average three publications will be expected per year.

### Communications

Fax, long distance phone call, and shipping of experimental materials to collaborators.

### Equipment maintenance

Purchase of service contracts for equipments such as AKTA purification system, centrifuges, plate readers, and insect cell shaker/incubators.

### Lab service fees

Use of services from several on-campus labs, such as the electron microscopy lab, robot crystallization lab, mass spectrometry lab, and protein sequencing lab.

# **MERS** project

From: Du, Lanying <LDu@nybc.org>

To:Perlman, Stanley (stanley-perlman@uiowa.edu) <stanley-perlman@uiowa.edu>,<br/>Fang Li fang@umn.edu>, Jiang Zhu (jiang@scripps.edu) <jiang@scripps.edu>Sent:May 30, 2018 11:02:39 AM CDTReceived:May 30, 2018 11:02:48 AM CDT

Hi all,

Please see below Call-in information regarding our teleconference.

# Date and time:

June 07, 2018, Thursday; 3-4 pm, CDT: (1-2 pm PDT; 4-5 pm EST)

# Call-in number:

USA Toll-Free: <u>888-270-9936</u>; followed by

Best, Lanying

# LIFESAVING INNOVATION SINCE 1964

Donate Blood | Volunteer | Support NYBC

This email transmission and any documents, files or previous email messages attached to it may contain information that is confidential or legally privileged. If you are not the intended recipient or a person responsible for delivering this transmission to the intended recipient, you are hereby notified that you must not read this transmission and that any disclosure, copying, printing, distribution or use of this transmission is strictly prohibited. If you have received this transmission in error, please immediately notify the sender by telephone or return email and delete the original transmission and its attachments without reading or saving in any manner.

# RE: Subcontract with NYBC for PI: Du, Lanying; 1 R01 Al139092-01

From:	Walton, Theresa <twalton@nybc.org></twalton@nybc.org>
То:	Anne Mockovak <a-mock@umn.edu></a-mock@umn.edu>
Cc:	Du, Lanying <ldu@nybc.org>, Fang Li <lifang@umn.edu></lifang@umn.edu></ldu@nybc.org>
Sent:	June 6, 2018 8:33:54 AM CDT
Received:	June 6, 2018 8:34:04 AM CDT
Attachments:	NIH_Subaward_ADDITIONAL TERMS AND CONDITIONS_REV4.20.17 University of Minnesota.doc

Good Morning Anne,

We have not received a response to the email below. Can you have your institution review the attachment? We will need the statement of work for this project. Once the attachment is signed I can send the cost reimbursement agreement.

Hope you week is going well!

Thanks, Theresa R. Walton, MPA Manager, Grants & Contract Proposals

Office of Sponsored Programs New York Blood Center 310 East 67th Street New York, NY 10065 T: 212-570-3150 twalton@nybc.org

From: Fang Li [mailto:lifang@umn.edu]
Sent: Thursday, May 24, 2018 11:30 AM
To: Walton, Theresa; Anne Mockovak
Cc: Du, Lanying
Subject: Re: Subcontract with NYBC for PI: Du, Lanying; 1 R01 AI139092-01

Hi Theresa,

Thanks for your email. I am CC'ing our grant accountant Anne here. She will take over the paper work.

Best, Fang

On Thu, May 24, 2018 at 9:45 AM, Walton, Theresa <<u>TWalton@nybc.org</u>> wrote: Hi Dr. Li

We received the notice of award for grant # 1R01Al13092-01 for the project titled "Structure-Based design of coronavirus subunit vaccines". Please verify if the attached documents are still correct and send your scope of work for this project. I'll also need the contact information for your grants/ contracts administrator so I can send the preliminary subaward agreement for your institutions review.

This Notice of Award (NoA) includes funds for activity with **University of Minnesota** in the amount of **\$184,600** (**\$120,000** direct costs + **\$64,600** F&A costs).

Please let me know if you have any questions.


Thanks, Theresa R. Walton, MPA Manager, Grants & Contract Proposals

Office of Sponsored Programs New York Blood Center 310 East 67th Street New York, NY 10065 T: 212-570-3150 twalton@nybc.org

From: <u>era-notify@mail.nih.gov</u> [mailto:<u>era-notify@mail.nih.gov</u>]
Sent: Monday, May 21, 2018 12:04 AM
To: ResearchAdmin
Subject: NoA: 1 R01 AI139092-01 PI: Du, Lanying

Grant Number: 1 R01 AI139092-01 Principal Investigator: Du, Lanying Project Title: Structure-based design of coronavirus subunit vaccines Institution: NEW YORK BLOOD CENTER CFDA: 93.855 OC: 414A PCC: M51C B Award Issue Date: 05/21/2018 Grants Management Officer: Mason, Chernay Program Official: Stemmy, Erik Grants Specialist: Graham, Adam

\*\*\* This is an automated notification - Please do not reply to this message. \*\*\*



Donate Blood | Volunteer | Support NYBC

This email transmission and any documents, files or previous email messages attached to it may contain information that is confidential or legally privileged. If you are not the intended recipient or a person responsible for delivering this transmission to the intended recipient, you are hereby notified that you must not read this transmission and that any disclosure, copying, printing, distribution or use of this transmission is strictly prohibited. If you have received this transmission in error, please immediately notify

the sender by telephone or return email and delete the original transmission and its attachments without reading or saving in any manner.

Fang Li, Ph.D. Associate Professor Department of Veterinary and Biomedical Sciences University of Minnesota Twin Cities 612-625-6149, <u>lifang@umn.edu</u> <u>http://www.msi.umn.edu/~lifang</u>

# 1. NIH\_Subaward\_ADDITIONAL TERMS AND CONDITIONS\_REV4.20.17 University of Minnesota.doc

Type:application/vnd.ms-wordSize:70 KB (72,192 bytes)

#### ADDITIONAL TERMS AND CONDITIONS

# ТО

#### **RESEARCH SUBAWARD AGREEMENT**

#### BETWEEN

### **NEW YORK BLOOD CENTER, INC.** (Pass-Through Entity or Prime Recipient)

#### AND

# UNIVERSITY OF MINNESOTA (Subrecipient)

This Agreement is entered into and made effective on the last of the last signature set forth herein by and between the NEW YORK BLOOD CENTER, INC., a New York Not-for-Profit Corporation, with a place of business at 310 E. 67th Street, New York, New York 10065 ("NYBC" or "Pass-Through Entity" or "Prime Recipient") and Subrecipient (or "Subcontractor").

#### 1. Background

NYBC, with the assistance of Subcontractor and other collaborators, has received funding for research proposed in a grant application submitted to the National Institutes of Health ("NIH"), an agency of the United States Department of Health and Human Services ("HHS"). The NIH grant ("Prime Grant" or "Prime Award") contemplates that the research will be undertaken by a consortium of institutions, acting under the direction of NYBC, and further specifies that various aspects of the research will be undertaken at specified collaborating institutions, including Subcontractor. The purposes of this Agreement, a copy of which will be submitted to NIH if requested, is to set forth the responsibilities and obligations of each party to this Agreement. All requirements and conditions set forth in the Prime Grant, attached hereto, are hereby incorporated by reference into this Agreement.

#### 2. Statement of Work

Subcontractor shall provide the necessary personnel, services, equipment and facilities (except as otherwise specifically provided herein) to perform the work, as more fully set forth in the Statement of Work, as set forth in **Attachment 5** of the **Research Subaward Agreement** and incorporated herein (the "Research Project").

#### **3. Period of Performance**

The term of this Agreement shall be for the **Subaward Period of Performance**. Unless specifically identified in the grant application accepted by NIH, NYBC shall not reimburse Subcontractor for any expenses incurred prior to the Project Start Date or subsequent to the Project End Date. Nor may the Subcontractor seek reimbursement from NYBC for expenses other than those specified in the budget submitted to and approved by NIH as part of the Prime Grant. The period of this Agreement may be extended annually by the mutual written consent of both parties. This Agreement will not under any circumstances extend beyond the expiration or termination of the Prime Grant.

#### 4. Invoices and Payment

Subcontractor shall submit invoices to NYBC for payment of Subcontractor's costs that are allowable and allocable to this Agreement. Subcontractor's invoices shall be in the form and contain all certifications reasonably required by the Prime Grant and shall include the invoice date; the Prime Grant number; the names, titles, and percent effort of all personnel charged to the Prime Grant; and a complete breakout of the costs incurred by budget category for the goods or services encompassed by the invoice.

Invoices shall be submitted monthly, no later than 30 days after the last day of the month to which the invoice relates to:<u>APINVOICES@nybc.org</u>. All invoices should reference the Purchase Order # for the applicable time period.

A final invoice for each budget period must be submitted within 60 calendar days after the budget period's termination date and be marked *"Final Invoice."* 

Subcontractor's invoices shall be prepared in a manner that is consistent with the budget that has been submitted to and approved by the grants officer. Subcontractor shall not invoice NYBC for costs not included in that budget or in excess of the amounts set forth in the budget.

Payment of all invoices is contingent upon compliance with the terms and conditions of this Agreement and the Prime Grant application as it applies to Subcontractor, and the propriety of the costs incurred, as determined by NYBC. Subcontractor shall reimburse NYBC for any amounts contained in Subcontractor's invoices and paid by NYBC that are subsequently determined by NYBC or the NIH to be unallowable or unallocable to the performance of this Agreement.

If NYBC's Prime Grant is incrementally funded, it is understood that this Agreement is funded only to the extent funds are available to pay Subcontractor in accordance with the Prime Grant, and that Subcontractor will be paid only to the extent funds are available for allocation to Subcontractor under the Prime Grant. NYBC shall notify Subcontractor thirty (30) days in advance of any period for which the Prime Grant has not been funded. In the absence of funding available for allocation to Subcontractor under the Prime Grant, NYBC may direct Subcontractor to stop work until such time as funding becomes available. Such a direction to stop work shall not entitle Subcontractor to reimbursement for any additional cost.

Subcontractor agrees to incorporate the requirements of this section, including the applicability of the appropriate set of cost principles, in any lower-tier cost reimbursement sub-grant or subcontract it enters into.

### 5. Availability of Funds

This Agreement is subject to and contingent upon the continuing availability of federal funds for the purpose hereof.

### 6. Grantee, Principal Investigator, and Project Directors

Although each institution will be involved in performing important aspects of the proposed research, NYBC, as the grantee, is the sole entity legally responsible to the Secretary of HHS for ensuring that the research will be conducted as proposed in the Prime Grant. Accordingly, Subcontractor agrees that in carrying out its research responsibilities under this Agreement and the Prime Grant, it shall take direction from and abide by the decisions of NYBC and its Principal Investigator. Subcontractor shall address all questions concerning the scope of work or its performance of the scope of work to the NYBC Principal Investigator. Subcontractor shall provide all information reasonably requested by NYBC's Principal Investigator or his/her designee to permit NYBC to direct and monitor Subcontractor's work.

#### 7. Research Materials

It is contemplated that in performing services under this Agreement, that the parties will transfer and exchange biological and other research materials ("Research Materials") in connection with the Research Project. The following terms shall govern any transfer of Research Materials pursuant to the Research Project.

- a. It is expected that the Parties will transfer Research Materials to each other that are developed during the course of the Research Project, as well as Research Materials that each Party may have developed independent of the Research Project.
- Materials developed solely by NYBC, whether developed before or after the Effective b. Date, together with progeny and unmodified derivatives, will be owned solely by NYBC ("NYBC Research Materials"); materials developed solely by Subcontractor, whether developed before or after the Effective Date, together with progeny and unmodified derivatives, will be owned solely by Subcontractor ("Subcontractor Research Materials"); and materials developed jointly by researchers at NYBC and Subcontractor in the course of the Research Project will be owned jointly ("Jointly Developed Research Materials"). All materials that may be transferred hereunder are sometimes hereinafter referred to as "Research Materials," singly or collectively. Legal title to any Research Materials transferred hereunder shall be unaffected by this Agreement or the transfer made hereunder. Subcontractor shall use NYBC Research Materials only in work done in the course of the Research Project, and only in Subcontractor's laboratory in research by laboratory personnel under his/her immediate and direct control. Subcontractor shall not transfer or share any NYBC Research Materials with other institutions or entities without NYBC's written consent.

# 8. Reporting

Subcontractor acknowledges that the Prime Grant and applicable laws, regulations and NIH policies impose on NYBC certain reporting requirements (for example, periodic reports on the performance of the grant work, financial status reports, annual reports and final reports). Subcontractor agrees to provide NYBC with requested reports and with the information that NYBC needs concerning all aspects of Subcontractor's performance of its work so that NYBC may make full and accurate reports to appropriate government personnel. NYBC will inform Subcontractor of the information it needs and the date when such information is needed from Subcontractor. To the extent possible, NYBC will provide Subcontractor at least ten (10) business days to provide the information needed. Timely response to requests for information shall be a condition for payment of Subcontractor's invoices.

# 9. Confidentiality.

Subject to Section 10, below, each party shall cause all Confidential Information, that is disclosed to it by the other party in connection with the Research Project to be treated according to the same internal security procedures and with the same degree of care regarding its secrecy and confidentiality as the party receiving the disclosure treats similar information of its own within its organization. Confidential Information shall mean without limitation any information, data or know-how which relates to the research, business, services or products of the disclosing party, including, without limitation, any computer programs, algorithms, specifications, schematics, records, data, drawings, biological samples, notes, reports, processes, formulas, methodologies, conceptual or developmental products, compilations, trade secrets, copyrights, inventions, patent applications, financial information, business plans, or personnel, marketing or sales information, which is disclosed by the disclosing party or on its behalf, before or after the date hereof, to the receiving party either in writing, orally, by inspection or in any other form or medium, and may include information obtained from third parties which is subject to obligations of secrecy and confidentiality on behalf of the disclosing party. These obligations of confidentiality and non-use shall not apply to Confidential Information which:

- a. is in the public domain by use and/or publication before its receipt from the disclosing party, or thereafter enter the public domain through no fault of the receiving party;
- b. was already in the receiving party's possession prior to receipt from the disclosing party, as evidenced by the receiving party's written records;
- c. is properly obtained by the receiving party from a third party which has a valid right to disclose such information to the receiving party and is not under a confidentiality obligation to the disclosing party; or
- d. is developed independently by the receiving party without knowledge of the information provided by the disclosing party.

In addition, the receiving party may disclose Confidential Information if required by law, government regulation, or court order, provided that the disclosing party is promptly notified in writing in advance of any such requirement so that it has an opportunity to oppose or limit such disclosure.

#### 10. Publication and Rights to Data

The contemplated research is necessarily a collaborative effort of many scientists and institutions, including NYBC and Subcontractor. To ensure that articles, abstracts and related publications accurately reflect the scientific work of the collaborators, all documents, manuscripts or other disclosures reporting on data or other results of the research conducted under the Prime Grant must be reviewed in advance by the NYBC Principal Investigator. Furthermore, the NYBC Principal Investigator is authorized to resolve any authorship or authorship priority issues that may arise. The NYBC Principal Investigator may ask that a publication or presentation be temporarily delayed for no longer than sixty (60) days so as not to undermine intellectual property interests or rights of one or more of the collaborators.

Without limiting Subcontractor's publication rights or rights to data as set forth in this section, the original versions of all data collected or recorded pursuant to the Prime Grant shall be the sole property of NYBC. NYBC, however, shall provide all collaborating institutions, including Subcontractor, with such copies as they may request. Subcontractor agrees not to release or share any data generated or gathered under the Prime Grant with any person or entity, other than those collaborating on the proposed research, without the prior written consent of the NYBC Principal Investigator.

#### 11. Publicity

Subcontractor and NYBC shall not use, expressly or by implication, the name(s) or trademark(s) of the other party or its staff in any news release, publicity, policy recommendation, advertising or commercial communication without the prior written approval of the other party.

#### 12. Patent Rights

Patents and inventions shall be treated in accordance with P.L. 96-517, as amended, 35 U.S.C., Chapter 18, entitled **"Patent Rights in Inventions Made with Federal Assistance,"** the governmentwide implementing regulations in 37 C.F.R. Part 401, and Appendix 9 from the PHS Grants Policy Statement. Subcontractor warrants that it has in place a patent policy that complies with the provisions of federal law.

Under federal law, NYBC, as the grantee, is required to notify NIH of any inventions developed with NIH grant funds. To permit NYBC to discharge this responsibility, Subcontractor agrees to and Rev. 4.20.17

shall within 60 calendar days of learning that an invention had been conceived of by its employees or agents with funds made available under the Prime Grant or this Agreement (i) notify NYBC in writing of such invention and (ii) provide NYBC with such information about the invention so as to enable NYBC to fully notify NIH.

Any inventions created as a result of the work performed under this Agreement shall remain the property of the originating party; provided, however, that if such an invention is conceived of by at least one employee of the Subcontractor and no employee of NYBC is an inventor, then the Subcontractor shall grant to NYBC a non-exclusive, worldwide, royalty-free fully paid-up license to practice the invention for research purposes.

In the event of joint inventions, NYBC and Subcontractor shall establish their respective rights pursuant to good faith negotiations between them. The parties agree to consult with one another prior to taking any action to obtain patent protection of joint inventions and shall agree upon the patent filing and prosecution strategy of any joint invention. Subject to the terms of the Prime Grant, the parties agree to cooperate to utilize and exploit any joint invention. Neither party has any right to utilize or exploit any joint invention without the express written permission of the other party, which shall not be unreasonably withheld. Nothing in this paragraph shall alter the rights of the Government under federal law including without limitation rights in patents, technical data, computer software, copyrights and other intellectual property.

#### 13. Indemnification

To the extent authorized by law, Subcontractor shall indemnify, save and hold harmless NYBC, its employees and agents, against any and all claims, damages, liability and court awards including costs, expenses, and reasonable attorney's fees incurred as a result of any gross negligence, willful misconduct or omission by Subcontractor, or its employees, agents, subcontractors, or assignees in connection with its performance of the Agreement.

To the extent authorized by law, NYBC shall indemnify, save and hold harmless Subcontractor, its employees and agents, against any and all claims, damages, liability and court awards including costs, expenses, and reasonable attorney's fees incurred as a result of any gross negligence, willful misconduct or omission by NYBC, or its employees, agents subcontractors, assignees in connection with its performance of the Agreement.

#### 14. Insurance

Subcontractor agrees to maintain coverage for workmen's compensation, as required by applicable state law, and comprehensive general liability insurance and employer's liability insurance either through commercial insurance or a reasonable self-insurance mechanism in an amount no less than \$1million per incident and \$3 million in the aggregate.

### **15.** Equal Opportunity

Subcontractor will comply with all applicable federal laws regarding equal opportunity in employment, including without limitation Title VI of the Civil Rights Act of 1964; Executive Order 11246; and Section 504 of the Rehabilitation Act of 1973; as each may be amended.

This NYBC and Subcontractor shall abide by the requirements of 41 CFR §§ 60-1.4(a), 60-300.5(a) and 60-741.5(a). These regulations prohibit discrimination against qualified individuals based on their status as protected veterans or individuals with disabilities, and prohibit discrimination against all individuals based on their race, color, religion, sex, or national origin. Moreover, these regulations require that covered prime contractors and subcontractors take affirmative action to employ and advance

in employment individuals without regard to race, color, religion, sex, national origin, protected veteran status or disability.

# 16. Drug-Free Workplace Requirements

Subcontractor certifies that it will carry out the provisions relating to maintaining a drug-free workplace as required by 45 C.F.R. Part 76, subpart F.

### 17. Assignment

This Agreement is not assignable without the written consent of both parties. Any such attempted assignment shall be void and of no legal effect.

# 18. Termination

This Agreement may be terminated as follows: (i) Either party may terminate with cause upon thirty (30) days written notice; or (ii) NYBC may terminate, effective on the date Subcontractor receives written notice, if the Prime Grant terminates. Upon its issuance or receipt of a termination notice, Subcontractor shall cancel as many outstanding obligations as possible, work shall stop, and Subcontractor shall not incur new obligations after the effective date of termination.

At the conclusion of the Agreement, Subcontractor shall deliver to NYBC all work, materials and data produced or acquired under this Agreement. NYBC shall pay Subcontractor for costs incurred and/or irrevocably obligated prior to the effective date of termination in accordance with the applicable termination cost principle. In the event of termination by NYBC for Subcontractor's failure to perform, NYBC may proceed with the work in any manner deemed proper by NYBC.

# **19.** Independent Contractor Status

The relationship between the parties under this Agreement is that of independent contractors. Neither party is authorized or permitted to act as an agent or employee of the other. Neither party, by virtue of this Agreement, assumes any liability for any debts or obligations incurred by the other party to this Agreement.

### 20. Scientific Misconduct Certification

Subcontractor certifies that it has in place procedures for responding to allegations of **"misconduct in science"**.

In the event that Subcontractor learns of an allegation that any of its employees or agents, or any of the employees or agents of any lower-tier subcontractor performing work under this Agreement, has engaged in **"misconduct in science"** with respect to such work, Subcontractor shall immediately notify NYBC of such allegation and shall provide NYBC, NIH, or the Office of Research Integrity (**"ORI"**) with such information as each may request concerning said allegation.

Upon learning of an allegation of misconduct in science, as described above, Subcontractor shall immediately undertake an **"inquiry,"** and if warranted, an **"investigation"**. Subcontractor shall immediately notify NYBC of the results of any such inquiry and investigation and shall provide NYBC with any reports prepared by Subcontractor concerning the inquiry or investigation, as the case may be. In the event that the matter proceeds to an investigation, Subcontractor shall also advise ORI that Subcontractor intends to undertake such an investigation.

# 21. Physician Payment Sunshine Provisions

Subcontractor understands and acknowledges that, in accordance with the Physician Payment Sunshine Provision of the Patient Protection and Affordable Care Act of 2010 ("PPACA"), Section 6002, and all implementing regulations, NYBC is required to report to the Secretary of Health and Human Services for public disclosure all covered payments and transfers of value made under this Agreement from NYBC to Subcontractor if Subcontractor is a physician currently licensed to practice in the United States or is a teaching hospital, as defined by the PPACA and its implementing regulations ("Covered Recipient"). Such information required to be reported shall include the name and address of the Covered Recipient, the amount of the payment or transfer of value, the date of the payment or transfer of value, the nature and form of the payment or transfer of value, and, if the payment or transfer of value is related to research specific to a covered drug, device, biological or medical supply, the name of that covered drug, device, biological or medical supply.

#### 22. Animal Welfare Certification

If the grant application proposes research involving the care and use of animals, under federal law, each institution at which such research is to be conducted should have on file with OPRR an **"Assurance of Compliance with PHS Policy on Humane Care and Use of Laboratory Animals"** acceptable to OPRR which among other things describes the institution's program for animal care and use and which acknowledges that the institution has in place an Institutional Animal Care and Use Committee (**"IACUC"**).

In the event that there are animals involved in the proposed research which will be maintained under the aegis of Subcontractor, Subcontractor certifies that it has on file with OPRR an approved "Assurance of Compliance with PHS Policy on Humane Care and Use of Laboratory Animals" and further certifies that its IACUC approved those aspects of the grant application involving the care or use of animals. Subcontractor further agrees to take such actions as may be required to ensure the humane treatment of laboratory animals and to comply fully with the requirements of both the PHS Policy on Humane Care and Use of Laboratory Animals and 9 C.F.R. Part 2.

### 23. Significant Financial Interest and Financial Conflict of Interest Certification

Subcontractor certifies that it is in compliance with all the requirements of 42 C.F.R. Part 50, Subpart F and 45 C.F.R. Part 94, related to identifying, reporting and managing Significant Financial Interests and Financial Conflicts of Interest.

Subcontractor certifies that none of the investigators or other personnel responsible for the design, conduct or reporting of the research relevant to the Prime Grant or Research Project, nor any spouse, domestic partner or dependent child of such individual, has any Significant Financial Interest or Financial Conflict of Interest as defined in the above-referenced regulations.

In the event Subcontractor learns of any Significant Financial Interest or Financial Conflict of Interest, Subcontractor shall immediately notify NYBC of such and shall provide NYBC with any information it may request concerning such Significant Financial Interest or Financial Conflict of Interest. Subcontractor shall further undertake all measures required under the above-referenced regulations to properly report and manage the identified Significant Financial Interest or Financial Conflict of Interest.

### 24. Other Certifications

Acceptance of this Agreement constitutes certification that Subcontractor is not presently debarred, suspended, proposed for disbarment, declared ineligible or voluntarily excluded from covered transactions by any federal department or agency.

Acceptance of this Agreement constitutes certification that Subcontractor complies with the Uniform Guidance, will provide notice of the completion of required audits and any adverse findings which impact this subaward as required by parts 200.501-200.521, and will provide access to records as required by parts 200.336, 200.337 and 200.201, as applicable.

Acceptance of this Agreement constitutes certification that Subcontractor is not delinquent on any federal debt.

Acceptance of this Agreement constitutes certification that to the best of signatory's knowledge and belief:

(1) No federal appropriated funds have been paid or will be paid, by or on behalf of Subcontractor, to any person for influencing or attempting to influence an officer or employee of an agency, a Member of Congress, an officer or employee of Congress, or an employee of a Member of Congress in connection with the awarding of any federal contract, the making of any federal grant, the making of any federal loan, the entering into of any cooperative agreement, and the extension, continuation, renewal, amendment, or modification of any federal contract, grant, loan, or cooperative agreement.

(2) If funds other than federal appropriated funds have been paid or will be paid to any person for influencing or attempting to influence an officer or employee of any agency, a Member of Congress, an officer or employee of Congress, or an employee of a Member of Congress in connection with this federal contract, grant loan, or cooperative agreement, Subcontractor shall complete and submit Standard Form - LLL, "**Disclosure Form to Report Lobbying**," in accordance with its instructions.

(3) Subcontractor shall require that the language of this certification be included in the award documents for all sub-awards at all tiers (including subcontracts, sub-grants, and contracts under grants, loans, and cooperative agreements) and that all sub-recipients shall certify and disclose accordingly.

Subcontractor agrees to notify NYBC immediately if there is any change of status in the certifications above or other certifications or assurances required under law or by this Agreement.

### 25. Record Retention

As required by 45 CFR § 74.53, the Subcontractor agrees to retain for the "retention period" all records related in any way to the work performed under this Agreement. The retention period is three (3) years after the later of (i) receipt of final payment under this Agreement or (ii) all pending matters are closed. Provided, however, if an audit, administrative action, investigation, litigation or other action is commenced during the retention period, the records must be retained by the Subcontractor until all issues arising out of the action are fully and finally resolved or until the end of the normal retention period, whichever is later. This provision shall be included in any agreement between Subcontractor and a lower-tier subcontractor or subgrantee to perform work under this Agreement.

#### 26. Choice of Law; Jurisdiction

This Agreement shall be construed in the federal courts located in the State of New York and enforced in accordance with the laws of the State of New York, excluding its laws on conflicts of laws.

### 27. Force Majeure

The parties shall be excused from any performance required under this Agreement if performance is impossible or unfeasible due to any event beyond their reasonable control, including without limitation war, riot or insurrection; government action or inaction; lockouts or other serious labor disputes; or floods, fires, explosions, or other natural disasters. When such events abate, and in any event within one year, the parties' respective obligations will resume.

#### 28. Severability

Each clause of this Agreement is a distinct and severable clause and if any clause is deemed illegal, void or unenforceable, the validity, legality or enforceability of any other clause or portion of this Agreement will not be affected.

#### 29. Counterparts

This Agreement may be executed in one or more counterparts, all of which taken together shall constitute one original.

#### 30. Titles

All titles and article headings contained in this Agreement are inserted only as a matter of convenience and reference. They do not define, limit, extend or describe the scope of this Agreement or the intent of any of its provisions.

#### 31. Entire Agreement

NEW VORK BLOOD CENTER INC

This Agreement, together with any and all attachments incorporated by reference, constitutes the full and complete understanding of the parties regarding the subject matter hereof. No modification or alteration of or addition to this Agreement shall be effective to bind the parties hereto unless it shall be in writing and signed by authorized representatives of the parties.

IN WITNESS WHEREOF, the authorized officers of the respective parties do hereby set their hand.

UNIVERSITY OF MINNESOTA

THE W TORK BLOOD CENTER, INC.	UNIVERSITT OF MINULSOTA
New York, New York	Minneapolis, MN
Signed	Signed
Barry A. Greene, M.P.A Name	Name
Executive Director, Office of Sponsored Programs Title	Title
Date	Date

# RE: Subcontract with NYBC for PI: Du, Lanying; 1 R01 Al139092-01

From:	Walton, Theresa <twalton@nybc.org></twalton@nybc.org>
To:	Anne Mockovak <a-mock@umn.edu></a-mock@umn.edu>
Cc:	Du, Lanying <ldu@nybc.org>, Fang Li <lifang@umn.edu></lifang@umn.edu></ldu@nybc.org>
Sent:	June 6, 2018 9:11:20 AM CDT
Received:	June 6, 2018 9:11:30 AM CDT

# Thanks!

From: Anne Mockovak [mailto:a-mock@umn.edu]
Sent: Wednesday, June 06, 2018 10:11 AM
To: Walton, Theresa
Cc: Du, Lanying; Fang Li
Subject: Re: Subcontract with NYBC for PI: Du, Lanying; 1 R01 AI139092-01

# Theresa,

Your addendum to the NIH subcontract is being reviewed by our Sponsored Projects administrator, Brett Carlson. I've copied him on the email to make sure you have his information.

# Anne

Anne Mockovak Accountant Department of Veterinary and Biomedical Sciences 612.301.2143

On Wed, Jun 6, 2018 at 8:33 AM, Walton, Theresa <<u>TWalton@nybc.org</u>> wrote: Good Morning Anne,

We have not received a response to the email below. Can you have your institution review the attachment? We will need the statement of work for this project. Once the attachment is signed I can send the cost reimbursement agreement.

Hope you week is going well!

Thanks, Theresa R. Walton, MPA Manager, Grants & Contract Proposals

Office of Sponsored Programs New York Blood Center 310 East 67th Street New York, NY 10065 T: 212-570-3150 twalton@nybc.org

**From:** Fang Li [mailto:<u>lifang@umn.edu</u>] **Sent:** Thursday, May 24, 2018 11:30 AM **To:** Walton, Theresa; Anne Mockovak

# Cc: Du, Lanying Subject: Re: Subcontract with NYBC for PI: Du, Lanying; 1 R01 AI139092-01

Hi Theresa,

Thanks for your email. I am CC'ing our grant accountant Anne here. She will take over the paper work.

Best,

Fang

On Thu, May 24, 2018 at 9:45 AM, Walton, Theresa <<u>TWalton@nybc.org</u>> wrote: Hi Dr. Li

We received the notice of award for grant # 1R01Al13092-01 for the project titled "Structure-Based design of coronavirus subunit vaccines". Please verify if the attached documents are still correct and send your scope of work for this project. I'll also need the contact information for your grants/ contracts administrator so I can send the preliminary subaward agreement for your institutions review.

This Notice of Award (NoA) includes funds for activity with **University of Minnesota** in the amount of **\$184,600** (**\$120,000** direct costs + **\$64,600** F&A costs).

Please let me know if you have any questions.

Thanks, Theresa R. Walton, MPA Manager, Grants & Contract Proposals

Office of Sponsored Programs New York Blood Center 310 East 67th Street New York, NY 10065 T: 212-570-3150 twalton@nybc.org

From: <u>era-notify@mail.nih.gov</u> [mailto:<u>era-notify@mail.nih.gov</u>] Sent: Monday, May 21, 2018 12:04 AM To: ResearchAdmin Subject: NoA: 1 R01 AI139092-01 PI: Du, Lanying

Grant Number: 1 R01 AI139092-01 Principal Investigator: Du, Lanying Project Title: Structure-based design of coronavirus subunit vaccines Institution: NEW YORK BLOOD CENTER CFDA: 93.855 OC: 414A PCC: M51C B Award Issue Date: 05/21/2018 Grants Management Officer: Mason, Chernay \*\*\* This is an automated notification - Please do not reply to this message. \*\*\*

LIFESAVIN	G INNOVATION SINCE 1964	

Donate Blood | Volunteer | Support NYBC

This email transmission and any documents, files or previous email messages attached to it may contain information that is confidential or legally privileged. If you are not the intended recipient or a person responsible for delivering this transmission to the intended recipient, you are hereby notified that you must not read this transmission and that any disclosure, copying, printing, distribution or use of this transmission is strictly prohibited. If you have received this transmission in error, please immediately notify the sender by telephone or return email and delete the original transmission and its attachments without reading or saving in any manner.

Fang Li, Ph.D. Associate Professor Department of Veterinary and Biomedical Sciences University of Minnesota Twin Cities 612-625-6149, <u>lifang@umn.edu</u> <u>http://www.msi.umn.edu/~lifang</u>

# FW: No change in workscope Subcontract with NYBC for PI: Du, Lanying; 1 R01 AI139092-01

From:	Du, Lanying <ldu@nybc.org></ldu@nybc.org>
То:	Fang Li <lifang@umn.edu></lifang@umn.edu>
Sent:	June 7, 2018 12:01:55 PM CDT
Received:	June 7, 2018 12:02:31 PM CDT
Attachments:	NIH000554 NY Blood Ctr CONSORTIUM AGREEMENT.doc, NIH_Subaward_ADDITIONAL TERMS AND CONDITIONS_REV4.20.17 University of Minnesota.doc, NIH000554 - NGA AI139092-01.pdf

From: Walton, Theresa
Sent: Wednesday, June 06, 2018 2:27 PM
To: 'Brett Carlson'
Cc: Du, Lanying; Anne M Mockovak-1
Subject: RE: No change in workscope Subcontract with NYBC for PI: Du, Lanying; 1 R01 AI139092-01

Hi Brett,

My apologies, see attached. I am new to NYBC and did not find the original scope of work in our files which is why I requested in again.

Thanks, Theresa R. Walton, MPA Manager, Grants & Contract Proposals

Office of Sponsored Programs New York Blood Center 310 East 67th Street New York, NY 10065 T: 212-570-3150 twalton@nybc.org

From: Brett Carlson [mailto:carls234@umn.edu]
Sent: Wednesday, June 06, 2018 2:16 PM
To: Walton, Theresa
Cc: Du, Lanying; Anne M Mockovak-1
Subject: Re: No change in workscope Subcontract with NYBC for PI: Du, Lanying; 1 R01 AI139092-01

Ms. Walton,

I am the assigned grant & contract administrator in the University of Minnesota's Office of Sponsored Projects Administration. The attached "Additional Terms and Conditions" document that was sent appears to be part of the subaward agreement that will be coming to my office. We would generally receive the subaward with all terms and conditions and related attachments together. Please send the complete subaward and attachments together to my attention via email for review.

Also, according to our Principal Investigator, the scope of work has not changed from what was originally submitted.

Feel free to contact me with any questions.

Thank you,

Brett

Sr. Grant & Contract Administrator University of Minnesota Office of Sponsored Projects Administration 450 McNamara Alumni Center 200 Oak Street SE Minneapolis, MN 55455 Phone: 612-626-7441 Fax: 612-624-4843

------ Forwarded message ------From: Fang Li <<u>lifang@umn.edu</u>> Date: Thu, May 24, 2018 at 10:30 AM Subject: Re: Subcontract with NYBC for PI: Du, Lanying; 1 R01 AI139092-01 To: "Walton, Theresa" <<u>TWalton@nybc.org</u>>, Anne Mockovak <<u>a-mock@umn.edu</u>> Cc: "Du, Lanying" <<u>LDu@nybc.org</u>>

Hi Theresa,

Thanks for your email. I am CC'ing our grant accountant Anne here. She will take over the paper work.

Best, Fang

On Thu, May 24, 2018 at 9:45 AM, Walton, Theresa <<u>TWalton@nybc.org</u>> wrote: Hi Dr. Li

We received the notice of award for grant # 1R01Al13092-01 for the project titled "Structure-Based design of coronavirus subunit vaccines". Please verify if the attached documents are still correct and send your scope of work for this project. I'll also need the contact information for your grants/ contracts administrator so I can send the preliminary subaward agreement for your institutions review.

This Notice of Award (NoA) includes funds for activity with **University of Minnesota** in the amount of **\$184,600** (**\$120,000** direct costs + **\$64,600** F&A costs).


Please let me know if you have any questions.

Thanks, Theresa R. Walton, MPA Manager, Grants & Contract Proposals

Office of Sponsored Programs New York Blood Center <u>310 East 67th Street</u> <u>New York, NY 10065</u> T: 212-570-3150 <u>twalton@nybc.org</u> To: ResearchAdmin Subject: NoA: 1 R01 AI139092-01 PI: Du, Lanying

Grant Number: 1 R01 AI139092-01 Principal Investigator: Du, Lanying Project Title: Structure-based design of coronavirus subunit vaccines Institution: NEW YORK BLOOD CENTER CFDA: 93.855 OC: 414A PCC: M51C B Award Issue Date: 05/21/2018 Grants Management Officer: Mason, Chernay Program Official: Stemmy, Erik Grants Specialist: Graham, Adam

\*\*\* This is an automated notification - Please do not reply to this message. \*\*\*



Donate Blood | Volunteer | Support NYBC

This email transmission and any documents, files or previous email messages attached to it may contain information that is confidential or legally privileged. If you are not the intended recipient or a person responsible for delivering this transmission to the intended recipient, you are hereby notified that you must not read this transmission and that any disclosure, copying, printing, distribution or use of this transmission is strictly prohibited. If you have received this transmission in error, please immediately notify the sender by telephone or return email and delete the original transmission and its attachments without reading or saving in any manner.

Fang Li, Ph.D. Associate Professor Department of Veterinary and Biomedical Sciences University of Minnesota Twin Cities 612-625-6149, <u>lifang@umn.edu</u> <u>http://www.msi.umn.edu/~lifang</u>

# 1. NIH000554 NY Blood Ctr CONSORTIUM AGREEMENT.doc

Туре:	application/vnd.ms-word
Size:	101 KB (103,936 bytes)

# 2. NIH\_Subaward\_ADDITIONAL TERMS AND CONDITIONS\_REV4.20.17 University of Minnesota.doc

Туре:	application/vnd.ms-word
Size:	66 KB (68,096 bytes)

# 3. NIH000554 - NGA Al139092-01.pdf

Туре:	application/pdf
Size:	115 KB (118,236 bytes)



# CONSORTIUM AGREEMENT NIH000554

# BETWEEN

# NEW YORK BLOOD CENTER, INC. P.I: Dr. Lanying Du

# AND

# THE SCRIPPS RESEARCH INSTITUTE P.I.: Dr. Fang Li

This Agreement is entered into and made effective May 21, 2018 by and between the NEW YORK BLOOD CENTER, INC., a New York Not-for-Profit Corporation, with a place of business at 310 E. 67th Street, New York, New York 10065 ("NYBC" or "Grantee") and UNIVERSITY OF MINNESOTA ("Subcontractor" or "Subgrantee").

### 1. Background

NYBC, with the assistance of Subcontractor and other collaborators, has received funding for research proposed in a grant application submitted to the National Institutes of Health ("NIH"), an agency of the United States Department of Health and Human Services ("HHS"). The NIH grant 1R01AI139092-01 ("Prime Grant") contemplates that the research will be undertaken by a consortium of institutions, acting under the direction of NYBC, and further specifies that various aspects of the research will be undertaken at specified collaborating institutions, including Subcontractor. The purposes of this Agreement, a copy of which will be submitted to NIH if requested, is to set forth the responsibilities and obligations of each party to this Agreement.

### 2. Statement of Work

Subcontractor shall provide the necessary personnel, services, equipment and facilities (except as otherwise specifically provided herein) to perform the work, as more fully set forth in the Statement of Work, annexed hereto as Exhibit A to this Agreement (the "Research Project").

### **3. Period of Performance**

Performance under this Agreement shall commence on May 21, 2018 ("Project Start Date") and shall end on April 30, 2019 ("Project End Date"). Unless specifically identified in the grant application accepted by NIH, NYBC shall not reimburse Subcontractor for any expenses incurred prior to the Project Start Date or subsequent to the Project End Date. Nor may the Subcontractor seek reimbursement from NYBC for expenses other than those specified in the budget submitted to and approved by NIH as part of the Prime Grant. The period of this Agreement may be extended annually by the mutual written consent of both parties. This Agreement will not under any circumstances extend beyond the expiration or termination of the Prime Grant.

### 4. Invoices and Payment

Subcontractor shall submit invoices to NYBC for payment of Subcontractor's costs that are allowable and allocable to this Agreement. Subcontractor's invoices shall be in the form and contain all certifications reasonably required by the Prime Grant and shall include the invoice date; the Prime Grant number; the names, titles, and percent effort of all personnel charged to the Prime Grant; and a complete breakout of the costs incurred by budget category for the goods or services encompassed by the invoice.

Invoices shall be submitted monthly, no later than 30 days after the last day of the month to which the invoice relates to:

Office of Sponsored Programs NEW YORK BLOOD CENTER, INC. 310 East 67<sup>th</sup> Street New York, NY 10065 Attention: **Kenneth P. Mathis** 

A final invoice for each budget period must be submitted within 60 calendar days after the budget period's termination date and be marked *"Final Invoice."* 

Subcontractor's invoices shall be prepared in a manner that is consistent with the budget that has been submitted to and approved by the grants officer. That budget (Exhibit B) provides for a total payment to Subcontractor of no more than \$184,600 Subcontractor shall not invoice NYBC for costs not included in that budget or in excess of the amounts set forth in the budget.

Payment of all invoices is contingent upon compliance with the terms and conditions of this Agreement and the Prime Grant application as it applies to Subcontractor, and the propriety of the costs incurred, as determined by NYBC. Subcontractor shall reimburse NYBC for any amounts contained in Subcontractor's invoices and paid by NYBC that are subsequently determined by NYBC or the NIH to be unallowable or unallocable to the performance of this Agreement.

If NYBC's Prime Grant is incrementally funded, it is understood that this Agreement is funded only to the extent funds are available to pay Subcontractor in accordance with the Prime Grant, and that Subcontractor will be paid only to the extent funds are available for allocation to Subcontractor under the Prime Grant. NYBC shall notify Subcontractor thirty (30) days in advance of any period for which the Prime Grant has not been funded. In the absence of funding available for allocation to Subcontractor under the Prime Grant, NYBC may direct Subcontractor to stop work until such time as funding becomes available. Such a direction to stop work shall not entitle Subcontractor to reimbursement for any additional cost.

Subcontractor agrees to incorporate the requirements of this section, including the applicability of the appropriate set of cost principles, in any lower-tier cost reimbursement sub-grant or subcontract it enters into.

### 5. Availability of Funds

This Agreement is subject to and contingent upon the continuing availability of federal funds for the purpose hereof.

#### 6. Grantee, Principal Investigator, and Project Directors

Although each institution will be involved in performing important aspects of the proposed research, NYBC, as the Grantee, is the sole entity legally responsible to the Secretary of HHS for ensuring that the research will be conducted as proposed in the Prime Grant. Accordingly, Subcontractor agrees that in carrying out its research responsibilities under this Agreement and the Prime Grant, it shall

take direction from and abide by the decisions of NYBC and its Principal Investigator. Subcontractor shall address all questions concerning the scope of work or its performance of the scope of work to the NYBC Principal Investigator. Subcontractor shall provide all information reasonably requested by NYBC's Principal Investigator or his/her designee to permit NYBC to direct and monitor Subcontractor's work.

# 7. Research Materials

It is contemplated that in performing services under this Agreement, that the parties will transfer and exchange biological and other research materials ("Research Materials") in connection with the Research Project. The following terms shall govern any transfer of Research Materials pursuant to the Research Project.

- a. It is expected that the Parties will transfer Research Materials to each other that are developed during the course of the Research Project, as well as Research Materials that each Party may have developed independent of the Research Project.
- Materials developed solely by NYBC, whether developed before or after the Effective b. Date, together with progeny and unmodified derivatives, will be owned solely by NYBC ("NYBC Research Materials"); materials developed solely by Subcontractor, whether developed before or after the Effective Date, together with progeny and unmodified derivatives, will be owned solely by Subcontractor ("Subcontractor Research Materials"); and materials developed jointly by researchers at NYBC and Subcontractor in the course of the Research Project will be owned jointly ("Jointly Developed Research Materials"). All materials that may be transferred hereunder are sometimes hereinafter referred to as "Research Materials," singly or collectively. Legal title to any Research Materials transferred hereunder shall be unaffected by this Agreement or the transfer made hereunder. Subcontractor shall use NYBC Research Materials only in work done in the course of the Research Project, and only in Subcontractor's laboratory in research by laboratory personnel under his/her immediate and direct control. Subcontractor shall not transfer or share any NYBC Research Materials with other institutions or entities without NYBC's written consent.

# 8. Reporting

Subcontractor acknowledges that the Prime Grant and applicable laws, regulations and NIH policies impose on NYBC certain reporting requirements (for example, periodic reports on the performance of the grant work, financial status reports, annual reports and final reports). Subcontractor agrees to provide NYBC with requested reports and with the information that NYBC needs concerning all aspects of Subcontractor's performance of its work so that NYBC may make full and accurate reports to appropriate government personnel. NYBC will inform Subcontractor of the information it needs and the date when such information is needed from Subcontractor. To the extent possible, NYBC will provide Subcontractor at least ten (10) business days to provide the information needed.

# 9. Confidentiality.

Subject to Section 10, below, each party shall cause all Confidential Information, that is disclosed to it by the other party in connection with the Research Project to be treated according to the same internal security procedures and with the same degree of care regarding its secrecy and confidentiality as the party receiving the disclosure treats similar information of its own within its organization. Confidential Information shall mean without limitation any information, data or know-how which relates to the research, business, services or products of the disclosing party, including, without limitation, any computer programs, algorithms, specifications, schematics, records, data, drawings, biological samples, notes, reports, processes, formulas, methodologies, conceptual or developmental products, compilations,

trade secrets, copyrights, inventions, patent applications, financial information, business plans, or personnel, marketing or sales information, which is disclosed by the disclosing party or on its behalf, before or after the date hereof, to the receiving party either in writing, orally, by inspection or in any other form or medium, and may include information obtained from third parties which is subject to obligations of secrecy and confidentiality on behalf of the disclosing party. These obligations of confidentiality and non-use shall not apply to Confidential Information which:

- a. is in the public domain by use and/or publication before its receipt from the disclosing party, or thereafter enter the public domain through no fault of the receiving party;
- b. was already in the receiving party's possession prior to receipt from the disclosing party, as evidenced by the receiving party's written records;
- c. is properly obtained by the receiving party from a third party which has a valid right to disclose such information to the receiving party and is not under a confidentiality obligation to the disclosing party; or
- d. is developed independently by the receiving party without knowledge of the information provided by the disclosing party.

In addition, the receiving party may disclose Confidential Information if required by law, government regulation, or court order, provided that the disclosing party is promptly notified in writing in advance of any such requirement so that it has an opportunity to oppose or limit such disclosure.

### 10. Publication and Rights to Data

The contemplated research is necessarily a collaborative effort of many scientists and institutions, including NYBC and Subcontractor. To ensure that articles, abstracts and related publications accurately reflect the scientific work of the collaborators, all documents, manuscripts or other disclosures reporting on data or other results of the research conducted under the Prime Grant must be reviewed in advance by the NYBC Principal Investigator. Any authorship or authorship priority issues that may arise shall be resolved by the parties to this Agreement in good faith. The NYBC Principal Investigator may ask that a publication or presentation be temporarily delayed for no longer than sixty (60) days so as not to undermine intellectual property interests or rights of one or more of the collaborators.

### 11. Publicity

Subcontractor and NYBC shall not use, expressly or by implication, the name(s) or trademark(s) of the other party or its staff in any news release, publicity, policy recommendation, advertising or commercial communication without the prior written approval of the other party.

### 12. Patent Rights

Patents and inventions shall be treated in accordance with P.L. 96-517, as amended, 35 U.S.C., Chapter 18, entitled **"Patent Rights in Inventions Made with Federal Assistance,"** the governmentwide implementing regulations in 37 C.F.R. Part 401, and Appendix 9 from the PHS Grants Policy Statement. Subcontractor warrants that it has in place a patent policy that complies with the provisions of federal law.

Under federal law, NYBC, as the Grantee, is required to notify NIH of any inventions developed with NIH grant funds. To permit NYBC to discharge this responsibility, Subcontractor agrees to and shall within 30 calendar days of learning that an invention had been conceived of by its employees or agents with funds made available under the Prime Grant or this Agreement (i) notify NYBC in writing of such invention and (ii) provide NYBC with such information about the invention so as to enable NYBC to fully notify NIH.

Any inventions created as a result of the work performed under this Agreement shall remain the property of the originating party; provided, however, that if such an invention is conceived of by at least one employee of the Subcontractor and no employee of NYBC is an inventor, then the Subcontractor shall grant to NYBC a non-exclusive, worldwide, royalty-free fully paid-up license to practice the inventions solely for NYBC's to meet its obligations under the Prime Grant.

In the event of joint inventions, NYBC and Subcontractor shall establish their respective rights pursuant to good faith negotiations between them. The parties agree to consult with one another prior to taking any action to obtain patent protection of joint inventions and shall agree upon the patent filing and prosecution strategy of any joint invention. Subject to the terms of the Prime Grant, the parties agree to cooperate to utilize and exploit any joint invention. Neither party has any right to utilize or exploit any joint invention without the express written permission of the other party, which shall not be unreasonably withheld. Nothing in this paragraph shall alter the rights of the Government under federal law including without limitation rights in patents, technical data, computer software, copyrights and other intellectual property.

### 13. Indemnification

To the extent authorized by law, Subcontractor shall indemnify, defend and hold harmless NYBC, and its trustees, directors, officers, employees, agents, successors and assigns, from and against any and all claims, damages, liability, losses and court awards including without limitation costs, expenses, and reasonable attorney's fees incurred as a result of any gross negligence, willful misconduct or omission by Subcontractor, or its employees, agents, subcontractors, or assignees in connection with its performance of this Agreement.

To the extent authorized by law, NYBC shall indemnify, defend and hold harmless Subcontractor, and its trustees, directors, officers, employees, agents, successors and assigns, from and against any and all claims, damages, liability, losses and court awards including without limitation costs, expenses, and reasonable attorney's fees incurred as a result of any gross negligence, willful misconduct or omission by NYBC, or its employees, agents subcontractors, assignees in connection with its performance of this Agreement.

# 14. Insurance

The parties agree to maintain coverage for workmen's compensation, as required by applicable state law, and comprehensive general liability insurance and employer's liability insurance either through commercial insurance or a reasonable self-insurance mechanism in an amount no more than \$1 million per incident and \$3 million in the aggregate.

### 15. Equal Opportunity

Subcontractor will comply with all applicable federal laws regarding equal opportunity in employment, including without limitation Title VI of the Civil Rights Act of 1964; Executive Order 11246; and Section 504 of the Rehabilitation Act of 1973; as each may be amended.

### 16. Drug-Free Workplace Requirements

Subcontractor certifies that it will carry out the provisions relating to maintaining a drug-free workplace as required by 45 C.F.R. Part 76, subpart F.

#### 17. Assignment

This Agreement is not assignable without the written consent of both parties. Any such attempted assignment shall be void and of no legal effect.

#### 18. Termination

This Agreement may be terminated as follows: (i) Either party may terminate with cause upon thirty (30) days written notice; or (ii) NYBC may terminate, effective on the date Subcontractor receives written notice, if the Prime Grant terminates. Upon its issuance or receipt of a termination notice, Subcontractor shall cancel as many outstanding obligations as possible, work shall stop, and Subcontractor shall not incur new obligations after the effective date of termination.

At the conclusion of the Agreement, Subcontractor shall deliver to NYBC copies of all work, materials and data produced or acquired under this Agreement. NYBC shall pay Subcontractor for costs incurred and/or irrevocably obligated prior to the effective date of termination in accordance with the applicable termination cost principle. In the event of termination by NYBC for Subcontractor's failure to perform, NYBC may proceed with the work in any manner deemed proper by NYBC.

### **19.** Independent Contractor Status

The relationship between the parties under this Agreement is that of independent contractors. Neither party is authorized or permitted to act as an agent or employee of the other. Neither party, by virtue of this Agreement, assumes any liability for any debts or obligations incurred by the other party to this Agreement.

# 20. Scientific Misconduct Certification

Subcontractor certifies that it has in place procedures for responding to allegations of **"misconduct in science"**.

In the event that Subcontractor learns of an allegation that any of its employees or agents, or any of the employees or agents of any lower-tier subcontractor performing work under this Agreement, has engaged in **"misconduct in science"** with respect to such work, Subcontractor shall immediately notify NYBC of such allegation and shall provide NYBC, NIH, or the Office of Research Integrity (**"ORI"**) with such information as each may request concerning said allegation.

Upon learning of an allegation of misconduct in science, as described above, Subcontractor shall immediately undertake an **"inquiry,"** and if warranted, an **"investigation"**. Subcontractor shall immediately notify NYBC of the results of any such inquiry and investigation and shall provide NYBC with any reports prepared by Subcontractor concerning the inquiry or investigation, as the case may be. In the event that the matter proceeds to an investigation, Subcontractor shall also advise ORI that Subcontractor intends to undertake such an investigation.

### 21. Physician Payment Sunshine Provisions

Subcontractor understands and acknowledges that, in accordance with the Physician Payment Sunshine Provision of the Patient Protection and Affordable Care Act of 2010 ("PPACA"), Section 6002, and all implementing regulations, NYBC is required to report to the Secretary of Health and Human Services for public disclosure all covered payments and transfers of value made under this Agreement

from NYBC to Subcontractor if Subcontractor is a physician currently licensed to practice in the United States or is a teaching hospital, as defined by the PPACA and its implementing regulations ("Covered Recipient"). Such information required to be reported shall include the name and address of the Covered Recipient, the amount of the payment or transfer of value, the date of the payment or transfer of value, the nature and form of the payment or transfer of value, and, if the payment or transfer of value is related to research specific to a covered drug, device, biological or medical supply, the name of that covered drug, device, biological or medical supply.

### 22. Animal Welfare Certification

If the grant application proposes research involving the care and use of animals, under federal law, each institution at which such research is to be conducted should have on file with OPRR an **"Assurance of Compliance with PHS Policy on Humane Care and Use of Laboratory Animals"** acceptable to OPRR which among other things describes the institution's program for animal care and use and which acknowledges that the institution has in place an Institutional Animal Care and Use Committee (**"IACUC"**).

In the event that there are animals involved in the proposed research which will be maintained under the aegis of Subcontractor, Subcontractor certifies that it has on file with OPRR an approved "Assurance of Compliance with PHS Policy on Human Care and Use of Laboratory Animals" and further certifies that its IACUC approved those aspects of the grant application involving the care or use of animals. Subcontractor further agrees to take such actions as may be required to ensure the humane treatment of laboratory animals and to comply fully with the requirements of both the PHS Policy on Humane Care and Use of Laboratory Animals and 9 C.F.R. Part 2.

# 23. Significant Financial Interest and Financial Conflict of Interest Certification

Subcontractor certifies that it is in compliance with all the requirements of 42 C.F.R. Part 50, Subpart F and 45 C.F.R. Part 94, related to identifying, reporting and managing Significant Financial Interests and Financial Conflicts of Interest.

Subcontractor certifies that none of the investigators or other personnel responsible for the design, conduct or reporting of the research relevant to the Prime Grant or Research Project, nor any spouse, domestic partner or dependent child of such individual, has any Significant Financial Interest or Financial Conflict of Interest as defined in the above-referenced regulations.

In the event Subcontractor learns of any Significant Financial Interest or Financial Conflict of Interest, Subcontractor shall immediately notify NYBC of such and shall provide NYBC with any information it may request concerning such Significant Financial Interest or Financial Conflict of Interest. Subcontractor shall further undertake all measures required under the above-referenced regulations to properly report and manage the identified Significant Financial Interest or Financial Conflict of Interest.

### 24. Other Certifications

Acceptance of this Agreement constitutes certification that Subcontractor is not presently debarred, suspended, proposed for disbarment, declared ineligible or voluntarily excluded from covered transactions by any federal department or agency.

Acceptance of this Agreement constitutes certification that Subcontractor is not delinquent on any federal debt.

Acceptance of this Agreement constitutes certification that to the best of signatory's knowledge and belief:

(1) No federal appropriated funds have been paid or will be paid, by or on behalf of Subcontractor, to any person for influencing or attempting to influence an officer or employee of an agency, a Member of Congress, an officer or employee of Congress, or an employee of a Member of Congress in connection with the awarding of any federal contract, the making of any federal grant, the making of any federal loan, the entering into of any cooperative agreement, and the extension, continuation, renewal, amendment, or modification of any federal contract, grant, loan, or cooperative agreement.

(2) If funds other than federal appropriated funds have been paid or will be paid to any person for influencing or attempting to influence an officer or employee of any agency, a Member of Congress in connection with this federal contract, grant loan, or cooperative agreement, Subcontractor shall complete and submit Standard Form - LLL, "**Disclosure Form to Report Lobbying**," in accordance with its instructions.

(3) Subcontractor shall require that the language of this certification be included in the award documents for all sub-awards at all tiers (including subcontracts, sub-grants, and contracts under grants, loans, and cooperative agreements) and that all sub-recipients shall certify and disclose accordingly.

Subcontractor agrees to notify NYBC immediately if there is any change of status in the certifications above or other certifications or assurances required under law or by this Agreement.

### 25. Record Retention

As required by 45 CFR § 74.53, the Subcontractor agrees to retain for the "retention period" all records related in any way to the work performed under this Agreement. The retention period is three (3) years after the later of (i) receipt of final payment under this Agreement or (ii) all pending matters are closed. Provided, however, if an audit, administrative action, investigation, litigation or other action is commenced during the retention period, the records must be retained by the Subcontractor until all issues arising out of the action are fully and finally resolved or until the end of the normal retention period, whichever is later. This provision shall be included in any agreement between Subcontractor and a lower-tier subcontractor or subgrantee to perform work under this Agreement.

#### 26. Choice of Law; Jurisdiction

This Agreement shall be construed and enforced in accordance with the laws of the State of New York, excluding its laws on conflicts or choice of laws.

### 27. Force Majeure

With the exception of payment to Subcontractor for work performed under this Agreement, the parties shall be excused from any performance required under this Agreement if performance is impossible or unfeasible due to any event beyond their reasonable control, including without limitation war, riot or insurrection; government action or inaction; lockouts or other serious labor disputes; or floods, fires, explosions, or other natural disasters. When such events abate, and in any event within one year, the parties' respective obligations will resume.

#### 28. Severability

Each clause of this Agreement is a distinct and severable clause and if any clause is deemed illegal, void or unenforceable, the validity, legality or enforceability of any other clause or portion of this Agreement will not be affected.

### 29. Counterparts

This Agreement may be executed in one or more counterparts, all of which taken together shall constitute one original.

# 30. Titles

All titles and article headings contained in this Agreement are inserted only as a matter of convenience and reference. They do not define, limit, extend or describe the scope of this Agreement or the intent of any of its provisions.

#### 31. Entire Agreement

This Agreement, together with any and all attachments incorporated by reference, constitutes the full and complete understanding of the parties regarding the subject matter hereof. No modification or alteration of or addition to this Agreement shall be effective to bind the parties hereto unless it shall be in writing and signed by authorized representatives of the parties.

IN WITNESS WHEREOF, the authorized officers of the respective parties do hereby set their hand.

NEW YORK BLOOD CENTER, INC. New York, New York	The Scripps Research Institute La Jolla, California
Signed	Signed
Barry A. Greene, M.P.A Name	Name
Executive Director, Office of Sponsored Programs Title	Title
Date	Date

#### ADDITIONAL TERMS AND CONDITIONS

# ТО

#### **RESEARCH SUBAWARD AGREEMENT**

#### BETWEEN

### **NEW YORK BLOOD CENTER, INC.** (Pass-Through Entity or Prime Recipient)

#### AND

# UNIVERSITY OF MINNESOTA (Subrecipient)

This Agreement is entered into and made effective on the last of the last signature set forth herein by and between the NEW YORK BLOOD CENTER, INC., a New York Not-for-Profit Corporation, with a place of business at 310 E. 67th Street, New York, New York 10065 ("NYBC" or "Pass-Through Entity" or "Prime Recipient") and Subrecipient (or "Subcontractor").

#### 1. Background

NYBC, with the assistance of Subcontractor and other collaborators, has received funding for research proposed in a grant application submitted to the National Institutes of Health ("NIH"), an agency of the United States Department of Health and Human Services ("HHS"). The NIH grant ("Prime Grant" or "Prime Award") contemplates that the research will be undertaken by a consortium of institutions, acting under the direction of NYBC, and further specifies that various aspects of the research will be undertaken at specified collaborating institutions, including Subcontractor. The purposes of this Agreement, a copy of which will be submitted to NIH if requested, is to set forth the responsibilities and obligations of each party to this Agreement. All requirements and conditions set forth in the Prime Grant, attached hereto, are hereby incorporated by reference into this Agreement.

#### 2. Statement of Work

Subcontractor shall provide the necessary personnel, services, equipment and facilities (except as otherwise specifically provided herein) to perform the work, as more fully set forth in the Statement of Work, as set forth in **Attachment 5** of the **Research Subaward Agreement** and incorporated herein (the "Research Project").

#### **3. Period of Performance**

The term of this Agreement shall be for the **Subaward Period of Performance**. Unless specifically identified in the grant application accepted by NIH, NYBC shall not reimburse Subcontractor for any expenses incurred prior to the Project Start Date or subsequent to the Project End Date. Nor may the Subcontractor seek reimbursement from NYBC for expenses other than those specified in the budget submitted to and approved by NIH as part of the Prime Grant. The period of this Agreement may be extended annually by the mutual written consent of both parties. This Agreement will not under any circumstances extend beyond the expiration or termination of the Prime Grant.

#### 4. Invoices and Payment

Subcontractor shall submit invoices to NYBC for payment of Subcontractor's costs that are allowable and allocable to this Agreement. Subcontractor's invoices shall be in the form and contain all certifications reasonably required by the Prime Grant and shall include the invoice date; the Prime Grant number; the names, titles, and percent effort of all personnel charged to the Prime Grant; and a complete breakout of the costs incurred by budget category for the goods or services encompassed by the invoice.

Invoices shall be submitted monthly, no later than 30 days after the last day of the month to which the invoice relates to:<u>APINVOICES@nybc.org</u>. All invoices should reference the Purchase Order # for the applicable time period.

A final invoice for each budget period must be submitted within 60 calendar days after the budget period's termination date and be marked *"Final Invoice."* 

Subcontractor's invoices shall be prepared in a manner that is consistent with the budget that has been submitted to and approved by the grants officer. Subcontractor shall not invoice NYBC for costs not included in that budget or in excess of the amounts set forth in the budget.

Payment of all invoices is contingent upon compliance with the terms and conditions of this Agreement and the Prime Grant application as it applies to Subcontractor, and the propriety of the costs incurred, as determined by NYBC. Subcontractor shall reimburse NYBC for any amounts contained in Subcontractor's invoices and paid by NYBC that are subsequently determined by NYBC or the NIH to be unallowable or unallocable to the performance of this Agreement.

If NYBC's Prime Grant is incrementally funded, it is understood that this Agreement is funded only to the extent funds are available to pay Subcontractor in accordance with the Prime Grant, and that Subcontractor will be paid only to the extent funds are available for allocation to Subcontractor under the Prime Grant. NYBC shall notify Subcontractor thirty (30) days in advance of any period for which the Prime Grant has not been funded. In the absence of funding available for allocation to Subcontractor under the Prime Grant, NYBC may direct Subcontractor to stop work until such time as funding becomes available. Such a direction to stop work shall not entitle Subcontractor to reimbursement for any additional cost.

Subcontractor agrees to incorporate the requirements of this section, including the applicability of the appropriate set of cost principles, in any lower-tier cost reimbursement sub-grant or subcontract it enters into.

### 5. Availability of Funds

This Agreement is subject to and contingent upon the continuing availability of federal funds for the purpose hereof.

### 6. Grantee, Principal Investigator, and Project Directors

Although each institution will be involved in performing important aspects of the proposed research, NYBC, as the grantee, is the sole entity legally responsible to the Secretary of HHS for ensuring that the research will be conducted as proposed in the Prime Grant. Accordingly, Subcontractor agrees that in carrying out its research responsibilities under this Agreement and the Prime Grant, it shall take direction from and abide by the decisions of NYBC and its Principal Investigator. Subcontractor shall address all questions concerning the scope of work or its performance of the scope of work to the NYBC Principal Investigator. Subcontractor shall provide all information reasonably requested by NYBC's Principal Investigator or his/her designee to permit NYBC to direct and monitor Subcontractor's work.

#### 7. Research Materials

It is contemplated that in performing services under this Agreement, that the parties will transfer and exchange biological and other research materials ("Research Materials") in connection with the Research Project. The following terms shall govern any transfer of Research Materials pursuant to the Research Project.

- a. It is expected that the Parties will transfer Research Materials to each other that are developed during the course of the Research Project, as well as Research Materials that each Party may have developed independent of the Research Project.
- Materials developed solely by NYBC, whether developed before or after the Effective b. Date, together with progeny and unmodified derivatives, will be owned solely by NYBC ("NYBC Research Materials"); materials developed solely by Subcontractor, whether developed before or after the Effective Date, together with progeny and unmodified derivatives, will be owned solely by Subcontractor ("Subcontractor Research Materials"); and materials developed jointly by researchers at NYBC and Subcontractor in the course of the Research Project will be owned jointly ("Jointly Developed Research Materials"). All materials that may be transferred hereunder are sometimes hereinafter referred to as "Research Materials," singly or collectively. Legal title to any Research Materials transferred hereunder shall be unaffected by this Agreement or the transfer made hereunder. Subcontractor shall use NYBC Research Materials only in work done in the course of the Research Project, and only in Subcontractor's laboratory in research by laboratory personnel under his/her immediate and direct control. Subcontractor shall not transfer or share any NYBC Research Materials with other institutions or entities without NYBC's written consent.

# 8. Reporting

Subcontractor acknowledges that the Prime Grant and applicable laws, regulations and NIH policies impose on NYBC certain reporting requirements (for example, periodic reports on the performance of the grant work, financial status reports, annual reports and final reports). Subcontractor agrees to provide NYBC with requested reports and with the information that NYBC needs concerning all aspects of Subcontractor's performance of its work so that NYBC may make full and accurate reports to appropriate government personnel. NYBC will inform Subcontractor of the information it needs and the date when such information is needed from Subcontractor. To the extent possible, NYBC will provide Subcontractor at least ten (10) business days to provide the information needed. Timely response to requests for information shall be a condition for payment of Subcontractor's invoices.

# 9. Confidentiality.

Subject to Section 10, below, each party shall cause all Confidential Information, that is disclosed to it by the other party in connection with the Research Project to be treated according to the same internal security procedures and with the same degree of care regarding its secrecy and confidentiality as the party receiving the disclosure treats similar information of its own within its organization. Confidential Information shall mean without limitation any information, data or know-how which relates to the research, business, services or products of the disclosing party, including, without limitation, any computer programs, algorithms, specifications, schematics, records, data, drawings, biological samples, notes, reports, processes, formulas, methodologies, conceptual or developmental products, compilations, trade secrets, copyrights, inventions, patent applications, financial information, business plans, or personnel, marketing or sales information, which is disclosed by the disclosing party or on its behalf, before or after the date hereof, to the receiving party either in writing, orally, by inspection or in any other form or medium, and may include information obtained from third parties which is subject to obligations of secrecy and confidentiality on behalf of the disclosing party. These obligations of confidentiality and non-use shall not apply to Confidential Information which:

- a. is in the public domain by use and/or publication before its receipt from the disclosing party, or thereafter enter the public domain through no fault of the receiving party;
- b. was already in the receiving party's possession prior to receipt from the disclosing party, as evidenced by the receiving party's written records;
- c. is properly obtained by the receiving party from a third party which has a valid right to disclose such information to the receiving party and is not under a confidentiality obligation to the disclosing party; or
- d. is developed independently by the receiving party without knowledge of the information provided by the disclosing party.

In addition, the receiving party may disclose Confidential Information if required by law, government regulation, or court order, provided that the disclosing party is promptly notified in writing in advance of any such requirement so that it has an opportunity to oppose or limit such disclosure.

#### 10. Publication and Rights to Data

The contemplated research is necessarily a collaborative effort of many scientists and institutions, including NYBC and Subcontractor. To ensure that articles, abstracts and related publications accurately reflect the scientific work of the collaborators, all documents, manuscripts or other disclosures reporting on data or other results of the research conducted under the Prime Grant must be reviewed in advance by the NYBC Principal Investigator. Furthermore, the NYBC Principal Investigator is authorized to resolve any authorship or authorship priority issues that may arise. The NYBC Principal Investigator may ask that a publication or presentation be temporarily delayed for no longer than sixty (60) days so as not to undermine intellectual property interests or rights of one or more of the collaborators.

Without limiting Subcontractor's publication rights or rights to data as set forth in this section, the original versions of all data collected or recorded pursuant to the Prime Grant shall be the sole property of NYBC. NYBC, however, shall provide all collaborating institutions, including Subcontractor, with such copies as they may request. Subcontractor agrees not to release or share any data generated or gathered under the Prime Grant with any person or entity, other than those collaborating on the proposed research, without the prior written consent of the NYBC Principal Investigator.

#### 11. Publicity

Subcontractor and NYBC shall not use, expressly or by implication, the name(s) or trademark(s) of the other party or its staff in any news release, publicity, policy recommendation, advertising or commercial communication without the prior written approval of the other party.

#### 12. Patent Rights

Patents and inventions shall be treated in accordance with P.L. 96-517, as amended, 35 U.S.C., Chapter 18, entitled **"Patent Rights in Inventions Made with Federal Assistance,"** the governmentwide implementing regulations in 37 C.F.R. Part 401, and Appendix 9 from the PHS Grants Policy Statement. Subcontractor warrants that it has in place a patent policy that complies with the provisions of federal law.

Under federal law, NYBC, as the grantee, is required to notify NIH of any inventions developed with NIH grant funds. To permit NYBC to discharge this responsibility, Subcontractor agrees to and Rev. 4.20.17

shall within 60 calendar days of learning that an invention had been conceived of by its employees or agents with funds made available under the Prime Grant or this Agreement (i) notify NYBC in writing of such invention and (ii) provide NYBC with such information about the invention so as to enable NYBC to fully notify NIH.

Any inventions created as a result of the work performed under this Agreement shall remain the property of the originating party; provided, however, that if such an invention is conceived of by at least one employee of the Subcontractor and no employee of NYBC is an inventor, then the Subcontractor shall grant to NYBC a non-exclusive, worldwide, royalty-free fully paid-up license to practice the invention for research purposes.

In the event of joint inventions, NYBC and Subcontractor shall establish their respective rights pursuant to good faith negotiations between them. The parties agree to consult with one another prior to taking any action to obtain patent protection of joint inventions and shall agree upon the patent filing and prosecution strategy of any joint invention. Subject to the terms of the Prime Grant, the parties agree to cooperate to utilize and exploit any joint invention. Neither party has any right to utilize or exploit any joint invention without the express written permission of the other party, which shall not be unreasonably withheld. Nothing in this paragraph shall alter the rights of the Government under federal law including without limitation rights in patents, technical data, computer software, copyrights and other intellectual property.

#### 13. Indemnification

To the extent authorized by law, Subcontractor shall indemnify, save and hold harmless NYBC, its employees and agents, against any and all claims, damages, liability and court awards including costs, expenses, and reasonable attorney's fees incurred as a result of any gross negligence, willful misconduct or omission by Subcontractor, or its employees, agents, subcontractors, or assignees in connection with its performance of the Agreement.

To the extent authorized by law, NYBC shall indemnify, save and hold harmless Subcontractor, its employees and agents, against any and all claims, damages, liability and court awards including costs, expenses, and reasonable attorney's fees incurred as a result of any gross negligence, willful misconduct or omission by NYBC, or its employees, agents subcontractors, assignees in connection with its performance of the Agreement.

#### 14. Insurance

Subcontractor agrees to maintain coverage for workmen's compensation, as required by applicable state law, and comprehensive general liability insurance and employer's liability insurance either through commercial insurance or a reasonable self-insurance mechanism in an amount no less than \$1million per incident and \$3 million in the aggregate.

### **15.** Equal Opportunity

Subcontractor will comply with all applicable federal laws regarding equal opportunity in employment, including without limitation Title VI of the Civil Rights Act of 1964; Executive Order 11246; and Section 504 of the Rehabilitation Act of 1973; as each may be amended.

This NYBC and Subcontractor shall abide by the requirements of 41 CFR §§ 60-1.4(a), 60-300.5(a) and 60-741.5(a). These regulations prohibit discrimination against qualified individuals based on their status as protected veterans or individuals with disabilities, and prohibit discrimination against all individuals based on their race, color, religion, sex, or national origin. Moreover, these regulations require that covered prime contractors and subcontractors take affirmative action to employ and advance

in employment individuals without regard to race, color, religion, sex, national origin, protected veteran status or disability.

# 16. Drug-Free Workplace Requirements

Subcontractor certifies that it will carry out the provisions relating to maintaining a drug-free workplace as required by 45 C.F.R. Part 76, subpart F.

### 17. Assignment

This Agreement is not assignable without the written consent of both parties. Any such attempted assignment shall be void and of no legal effect.

# 18. Termination

This Agreement may be terminated as follows: (i) Either party may terminate with cause upon thirty (30) days written notice; or (ii) NYBC may terminate, effective on the date Subcontractor receives written notice, if the Prime Grant terminates. Upon its issuance or receipt of a termination notice, Subcontractor shall cancel as many outstanding obligations as possible, work shall stop, and Subcontractor shall not incur new obligations after the effective date of termination.

At the conclusion of the Agreement, Subcontractor shall deliver to NYBC all work, materials and data produced or acquired under this Agreement. NYBC shall pay Subcontractor for costs incurred and/or irrevocably obligated prior to the effective date of termination in accordance with the applicable termination cost principle. In the event of termination by NYBC for Subcontractor's failure to perform, NYBC may proceed with the work in any manner deemed proper by NYBC.

# **19.** Independent Contractor Status

The relationship between the parties under this Agreement is that of independent contractors. Neither party is authorized or permitted to act as an agent or employee of the other. Neither party, by virtue of this Agreement, assumes any liability for any debts or obligations incurred by the other party to this Agreement.

### 20. Scientific Misconduct Certification

Subcontractor certifies that it has in place procedures for responding to allegations of **"misconduct in science"**.

In the event that Subcontractor learns of an allegation that any of its employees or agents, or any of the employees or agents of any lower-tier subcontractor performing work under this Agreement, has engaged in **"misconduct in science"** with respect to such work, Subcontractor shall immediately notify NYBC of such allegation and shall provide NYBC, NIH, or the Office of Research Integrity (**"ORI"**) with such information as each may request concerning said allegation.

Upon learning of an allegation of misconduct in science, as described above, Subcontractor shall immediately undertake an **"inquiry,"** and if warranted, an **"investigation"**. Subcontractor shall immediately notify NYBC of the results of any such inquiry and investigation and shall provide NYBC with any reports prepared by Subcontractor concerning the inquiry or investigation, as the case may be. In the event that the matter proceeds to an investigation, Subcontractor shall also advise ORI that Subcontractor intends to undertake such an investigation.

# 21. Physician Payment Sunshine Provisions

Subcontractor understands and acknowledges that, in accordance with the Physician Payment Sunshine Provision of the Patient Protection and Affordable Care Act of 2010 ("PPACA"), Section 6002, and all implementing regulations, NYBC is required to report to the Secretary of Health and Human Services for public disclosure all covered payments and transfers of value made under this Agreement from NYBC to Subcontractor if Subcontractor is a physician currently licensed to practice in the United States or is a teaching hospital, as defined by the PPACA and its implementing regulations ("Covered Recipient"). Such information required to be reported shall include the name and address of the Covered Recipient, the amount of the payment or transfer of value, the date of the payment or transfer of value, the nature and form of the payment or transfer of value, and, if the payment or transfer of value is related to research specific to a covered drug, device, biological or medical supply, the name of that covered drug, device, biological or medical supply.

#### 22. Animal Welfare Certification

If the grant application proposes research involving the care and use of animals, under federal law, each institution at which such research is to be conducted should have on file with OPRR an **"Assurance of Compliance with PHS Policy on Humane Care and Use of Laboratory Animals"** acceptable to OPRR which among other things describes the institution's program for animal care and use and which acknowledges that the institution has in place an Institutional Animal Care and Use Committee (**"IACUC"**).

In the event that there are animals involved in the proposed research which will be maintained under the aegis of Subcontractor, Subcontractor certifies that it has on file with OPRR an approved "Assurance of Compliance with PHS Policy on Humane Care and Use of Laboratory Animals" and further certifies that its IACUC approved those aspects of the grant application involving the care or use of animals. Subcontractor further agrees to take such actions as may be required to ensure the humane treatment of laboratory animals and to comply fully with the requirements of both the PHS Policy on Humane Care and Use of Laboratory Animals and 9 C.F.R. Part 2.

#### 23. Significant Financial Interest and Financial Conflict of Interest Certification

Subcontractor certifies that it is in compliance with all the requirements of 42 C.F.R. Part 50, Subpart F and 45 C.F.R. Part 94, related to identifying, reporting and managing Significant Financial Interests and Financial Conflicts of Interest.

Subcontractor certifies that none of the investigators or other personnel responsible for the design, conduct or reporting of the research relevant to the Prime Grant or Research Project, nor any spouse, domestic partner or dependent child of such individual, has any Significant Financial Interest or Financial Conflict of Interest as defined in the above-referenced regulations.

In the event Subcontractor learns of any Significant Financial Interest or Financial Conflict of Interest, Subcontractor shall immediately notify NYBC of such and shall provide NYBC with any information it may request concerning such Significant Financial Interest or Financial Conflict of Interest. Subcontractor shall further undertake all measures required under the above-referenced regulations to properly report and manage the identified Significant Financial Interest or Financial Conflict of Interest.

#### 24. Other Certifications

Acceptance of this Agreement constitutes certification that Subcontractor is not presently debarred, suspended, proposed for disbarment, declared ineligible or voluntarily excluded from covered transactions by any federal department or agency.

Acceptance of this Agreement constitutes certification that Subcontractor complies with the Uniform Guidance, will provide notice of the completion of required audits and any adverse findings which impact this subaward as required by parts 200.501-200.521, and will provide access to records as required by parts 200.336, 200.337 and 200.201, as applicable.

Acceptance of this Agreement constitutes certification that Subcontractor is not delinquent on any federal debt.

Acceptance of this Agreement constitutes certification that to the best of signatory's knowledge and belief:

(1) No federal appropriated funds have been paid or will be paid, by or on behalf of Subcontractor, to any person for influencing or attempting to influence an officer or employee of an agency, a Member of Congress, an officer or employee of Congress, or an employee of a Member of Congress in connection with the awarding of any federal contract, the making of any federal grant, the making of any federal loan, the entering into of any cooperative agreement, and the extension, continuation, renewal, amendment, or modification of any federal contract, grant, loan, or cooperative agreement.

(2) If funds other than federal appropriated funds have been paid or will be paid to any person for influencing or attempting to influence an officer or employee of any agency, a Member of Congress, an officer or employee of Congress, or an employee of a Member of Congress in connection with this federal contract, grant loan, or cooperative agreement, Subcontractor shall complete and submit Standard Form - LLL, "**Disclosure Form to Report Lobbying**," in accordance with its instructions.

(3) Subcontractor shall require that the language of this certification be included in the award documents for all sub-awards at all tiers (including subcontracts, sub-grants, and contracts under grants, loans, and cooperative agreements) and that all sub-recipients shall certify and disclose accordingly.

Subcontractor agrees to notify NYBC immediately if there is any change of status in the certifications above or other certifications or assurances required under law or by this Agreement.

#### 25. Record Retention

As required by 45 CFR § 74.53, the Subcontractor agrees to retain for the "retention period" all records related in any way to the work performed under this Agreement. The retention period is three (3) years after the later of (i) receipt of final payment under this Agreement or (ii) all pending matters are closed. Provided, however, if an audit, administrative action, investigation, litigation or other action is commenced during the retention period, the records must be retained by the Subcontractor until all issues arising out of the action are fully and finally resolved or until the end of the normal retention period, whichever is later. This provision shall be included in any agreement between Subcontractor and a lower-tier subcontractor or subgrantee to perform work under this Agreement.

#### 26. Choice of Law; Jurisdiction

This Agreement shall be construed in the federal courts located in the State of New York and enforced in accordance with the laws of the State of New York, excluding its laws on conflicts of laws.

#### 27. Force Majeure

Rev. 4.20.17

The parties shall be excused from any performance required under this Agreement if performance is impossible or unfeasible due to any event beyond their reasonable control, including without limitation war, riot or insurrection; government action or inaction; lockouts or other serious labor disputes; or floods, fires, explosions, or other natural disasters. When such events abate, and in any event within one year, the parties' respective obligations will resume.

#### 28. Severability

Each clause of this Agreement is a distinct and severable clause and if any clause is deemed illegal, void or unenforceable, the validity, legality or enforceability of any other clause or portion of this Agreement will not be affected.

#### 29. Counterparts

This Agreement may be executed in one or more counterparts, all of which taken together shall constitute one original.

#### 30. Titles

All titles and article headings contained in this Agreement are inserted only as a matter of convenience and reference. They do not define, limit, extend or describe the scope of this Agreement or the intent of any of its provisions.

#### 31. Entire Agreement

NEW VORK BLOOD CENTER INC

This Agreement, together with any and all attachments incorporated by reference, constitutes the full and complete understanding of the parties regarding the subject matter hereof. No modification or alteration of or addition to this Agreement shall be effective to bind the parties hereto unless it shall be in writing and signed by authorized representatives of the parties.

IN WITNESS WHEREOF, the authorized officers of the respective parties do hereby set their hand.

UNIVERSITY OF MINNESOTA

THE W TORK BLOOD CENTER, INC.	UNIVERSITT OF MINULSOTA
New York, New York	Minneapolis, MN
Signed	Signed
Barry A. Greene, M.P.A Name	Name
Executive Director, Office of Sponsored Programs Title	Title
Date	Date

Rev. 4.20.17

Notice of Award



Participant in the second seco

RESEARCH Department of Health and Human Services National Institutes of Health

NATIONAL INSTITUTE OF ALLERGY AND INFECTIOUS DISEASES

Grant Number:1R01AI139092-01FAIN:R01AI139092

**Principal Investigator(s):** Lanying Du, PHD

Project Title: Structure-based design of coronavirus subunit vaccines

Mr. Greene, Barry A., MPA Executive Director 310 East 67 Street New York, NY 100656275

Award e-mailed to: researchadmin@nybloodcenter.org

#### **Period Of Performance:**

Budget Period: 05/21/2018 – 04/30/2019 Project Period: 05/21/2018 – 04/30/2023

Dear Business Official:

The National Institutes of Health hereby awards a grant in the amount of \$911,083 (see "Award Calculation" in Section I and "Terms and Conditions" in Section III) to NEW YORK BLOOD CENTER in support of the above referenced project. This award is pursuant to the authority of 42 USC 241 42 CFR 52 and is subject to the requirements of this statute and regulation and of other referenced, incorporated or attached terms and conditions.

Acceptance of this award including the "Terms and Conditions" is acknowledged by the grantee when funds are drawn down or otherwise obtained from the grant payment system.

Each publication, press release, or other document about research supported by an NIH award must include an acknowledgment of NIH award support and a disclaimer such as "Research reported in this publication was supported by the National Institute Of Allergy And Infectious Diseases of the National Institutes of Health under Award Number R01Al139092. The content is solely the responsibility of the authors and does not necessarily represent the official views of the National Institutes of Health." Prior to issuing a press release concerning the outcome of this research, please notify the NIH awarding IC in advance to allow for coordination.

Award recipients must promote objectivity in research by establishing standards that provide a reasonable expectation that the design, conduct and reporting of research funded under NIH awards will be free from bias resulting from an Investigator's Financial Conflict of Interest (FCOI), in accordance with the 2011 revised regulation at 42 CFR Part 50 Subpart F. The Institution shall submit all FCOI reports to the NIH through the eRA Commons FCOI Module. The regulation does not apply to Phase I Small Business Innovative Research (SBIR) and Small Business Technology Transfer (STTR) awards. Consult the NIH website <a href="http://grants.nih.gov/grants/policy/coi/">http://grants.nih.gov/grants/policy/coi/</a> for a link to the regulation and additional important information.

If you have any questions about this award, please contact the individual(s) referenced in Section IV.

Sincerely yours,

Chernay L. Mason Grants Management Officer NATIONAL INSTITUTE OF ALLERGY AND INFECTIOUS DISEASES

Additional information follows

#### SECTION I - AWARD DATA - 1R01AI139092-01

Award Calculation (U.S. Dollars) Salaries and Wages Fringe Benefits Personnel Costs (Subtotal) Materials & Supplies Travel Other Subawards/Consortium/Contractual Costs	\$82,628 \$27,268 \$109,896 \$16,000 \$3,000 \$30,000 \$569,748
Federal Direct Costs Federal F&A Costs Approved Budget Total Amount of Federal Funds Obligated (Federal Share) TOTAL FEDERAL AWARD AMOUNT	\$728,644 \$182,439 \$911,083 \$911,083 \$911,083
AMOUNT OF THIS ACTION (FEDERAL SHARE)	\$911,083

#### AMOUNT OF THIS ACTION (FEDERAL SHARE)

SUMMARY TOTALS F	FOR ALL YEARS
AWARD	CUMULATIVE TOTALS

YR	THIS AWARD	CUMULATIVE TOTALS	
1	\$911,083	\$911,083	
2	\$845,133	\$845,133	
3	\$839,218	\$839,218	
4	\$831,474	\$831,474	
5	\$825,463	\$825,463	

Recommended future year total cost support, subject to the availability of funds and satisfactory progress of the project

#### **Fiscal Information:**

CFDA Name:	Allergy and Infectious Diseases Research
CFDA Number:	93.855
EIN:	1131949477A1
Document Number:	RAI139092A
PMS Account Type:	P (Subaccount)
Fiscal Year:	2018

IC	CAN	2018	2019	2020	2021	2022
AI	8472364	\$911,083	\$845,133	\$839,218	\$831,474	\$825,463

Recommended future year total cost support, subject to the availability of funds and satisfactory progress of the project

#### **NIH Administrative Data:**

PCC: M51C B / OC: 414A / Released: MASONC 05/15/2018 Award Processed: 05/21/2018 12:04:20 AM

#### SECTION II - PAYMENT/HOTLINE INFORMATION - 1R01AI139092-01

For payment and HHS Office of Inspector General Hotline information, see the NIH Home Page at http://grants.nih.gov/grants/policy/awardconditions.htm

#### SECTION III - TERMS AND CONDITIONS - 1R01AI139092-01

This award is based on the application submitted to, and as approved by, NIH on the above-titled project and is subject to the terms and conditions incorporated either directly or by reference in the following:

- a. The grant program legislation and program regulation cited in this Notice of Award.
- b. Conditions on activities and expenditure of funds in other statutory requirements, such as those included in appropriations acts.

- c. 45 CFR Part 75.
- d. National Policy Requirements and all other requirements described in the NIH Grants Policy Statement, including addenda in effect as of the beginning date of the budget period.
- e. Federal Award Performance Goals: As required by the periodic report in the RPPR or in the final progress report when applicable.
- f. This award notice, INCLUDING THE TERMS AND CONDITIONS CITED BELOW.

(See NIH Home Page at http://grants.nih.gov/grants/policy/awardconditions.htm for certain references cited above.)

**Research and Development (R&D):** All awards issued by the National Institutes of Health (NIH) meet the definition of "Research and Development" at 45 CFR Part§ 75.2. As such, auditees should identify NIH awards as part of the R&D cluster on the Schedule of Expenditures of Federal Awards (SEFA). The auditor should test NIH awards for compliance as instructed in Part V, Clusters of Programs. NIH recognizes that some awards may have another classification for purposes of indirect costs. The auditor is not required to report the disconnect (i.e., the award is classified as R&D for Federal Audit Requirement purposes but non-research for indirect cost rate purposes), unless the auditee is charging indirect costs at a rate other than the rate(s) specified in the award document(s).

An unobligated balance may be carried over into the next budget period without Grants Management Officer prior approval.

This grant is subject to Streamlined Noncompeting Award Procedures (SNAP).

This award is subject to the requirements of 2 CFR Part 25 for institutions to receive a Dun & Bradstreet Universal Numbering System (DUNS) number and maintain an active registration in the System for Award Management (SAM). Should a consortium/subaward be issued under this award, a DUNS requirement must be included. See

<u>http://grants.nih.gov/grants/policy/awardconditions.htm</u> for the full NIH award term implementing this requirement and other additional information.

This award has been assigned the Federal Award Identification Number (FAIN) R01Al139092. Recipients must document the assigned FAIN on each consortium/subaward issued under this award.

Based on the project period start date of this project, this award is likely subject to the Transparency Act subaward and executive compensation reporting requirement of 2 CFR Part 170. There are conditions that may exclude this award; see <u>http://grants.nih.gov/grants/policy/awardconditions.htm</u> for additional award applicability information.

In accordance with P.L. 110-161, compliance with the NIH Public Access Policy is now mandatory. For more information, see NOT-OD-08-033 and the Public Access website: <u>http://publicaccess.nih.gov/</u>.

In accordance with the regulatory requirements provided at 45 CFR 75.113 and Appendix XII to 45 CFR Part 75, recipients that have currently active Federal grants, cooperative agreements, and procurement contracts with cumulative total value greater than \$10,000,000 must report and maintain information in the System for Award Management (SAM) about civil, criminal, and administrative proceedings in connection with the award or performance of a Federal award that reached final disposition within the most recent five-year period. The recipient must also make semiannual disclosures regarding such proceedings. Proceedings information will be made publicly available in the designated integrity and performance system (currently the Federal Awardee Performance and Integrity Information System (FAPIIS)). Full reporting requirements and procedures are found in Appendix XII to 45 CFR Part 75. This term does not apply to NIH fellowships.

#### SECTION IV - AI Special Terms and Conditions - 1R01AI139092-01

Clinical Trial Indicator: No

This award does not support any NIH-defined Clinical Trials. See the NIH Grants Policy Statement Section 1.2 for NIH definition of Clinical Trial.

This Notice of Award (NoA) includes funds for activity with **University of Minnesota** in the amount of **\$184,600** (**\$120,000** direct costs + **\$64,600** F&A costs).

This Notice of Award (NoA) includes funds for activity with **Scripps Research Institute** in the amount of **\$232,200** (**\$120,000** direct costs + **\$112,200** F&A costs).

This Notice of Award (NoA) includes funds for activity with **University of Iowa** in the amount of **\$152,948** (**\$100,294** direct costs + **\$52,654** F&A costs).

\*\*\*\*\*

In accordance with the NIAID Financial Management Plan, NIAID does not provide funds for inflationary increases. Committed future year (s) funding was adjusted accordingly. See: <a href="https://www.niaid.nih.gov/grants-contracts/financial-management-plan">https://www.niaid.nih.gov/grants-contracts/financial-management-plan</a>.

The Research Performance Progress Report (RPPR), Section G.9 (Foreign component), includes reporting requirements for all research performed outside of the United States. Research conducted at the following site(s) must be reported in your RPPR:

#### Beijing Institute of Microbiology and Epidemiology, China

\*\*\*\*\*

This award may include collaborations with and/or between foreign organizations. Please be advised that short term travel visa expenses are an allowable expense on this grant, if justified as critical and necessary for the conduct of the project.

\*\*\*\*\*

The budget period anniversary start date for future year(s) will be **May 1**.

\*\*\*\*\*

Select Agents:

Awardee of a project that at any time involves a restricted experiment with a select agent, is responsible for notifying and receiving prior approval from the NIAID. Please be advised that changes in the use of a Select Agent will be considered a change in scope and require NIH awarding office prior approval. The approval is necessary for new select agent experiments as well as changes in on-going experiments that would require change in the biosafety plan and/or biosafety containment level. An approval to conduct a restricted experiment granted to an individual cannot be assumed an approval to other individuals who conduct the same restricted experiment as defined in the Select Agents Regulation 42 CFR Part 73, Section 13.b (http://www.selectagents.gov/Regulations.html).

#### Highly Pathogenic Agent:

NIAID defines a Highly Pathogenic Agent as an infectious Agent or Toxin that may warrant a biocontainment safety level of BSL3 or higher according to the current edition of the CDC/NIH Biosafety in Microbiological and Biomedical Laboratories (BMBL)

(<u>http://www.cdc.gov/OD/ohs/biosfty/bmbl5/bmbl5toc.htm</u>). Research funded under this grant must adhere to the BMBL, including using the BMBL-recommended biocontainment level at a minimum. If your Institutional Biosafety Committee (or equivalent body) or designated institutional biosafety official recommend a higher biocontainment level, the highest recommended containment level must be used.

When submitting future Progress Reports indicate at the beginning of the report:

If no research with a Highly Pathogenic Agent or Select Agent has been performed or is planned to be performed under this grant.

Page-5

If your IBC or equivalent body or official has determined, for example, by conducting a risk assessment, that the work being planned or performed under this grant may be conducted at a biocontainment safety level that is lower than BSL3.

If the work involves Select Agents and/or Highly Pathogenic Agents, also address the following points:

Any changes in the use of the Agent(s) or Toxin(s) including its restricted experiments that have resulted in a change in the required biocontainment level, and any resultant change in location, if applicable, as determined by your IBC or equivalent body or official.

If work with a new or additional Agent(s)/Toxin(s) is proposed in the upcoming project period, provide:

A list of the new and/or additional Agent(s) that will be studied;
 A description of the work that will be done with the Agent(s), and whether or not the work is a restricted experiment;

o The title and location for each biocontainment resource/facility, including the name of the organization that operates the facility, and the biocontainment level at which the work will be conducted, with documentation of approval by your IBC or equivalent body or official. It is important to note if the work is being done in a new location.

#### **STAFF CONTACTS**

The Grants Management Specialist is responsible for the negotiation, award and administration of this project and for interpretation of Grants Administration policies and provisions. The Program Official is responsible for the scientific, programmatic and technical aspects of this project. These individuals work together in overall project administration. Prior approval requests (signed by an Authorized Organizational Representative) should be submitted in writing to the Grants Management Specialist. Requests may be made via e-mail.

Grants Management Specialist: Adam Graham Email: adam.graham@nih.gov Phone: 301-761-6260 Fax: 301-493-0597

Program Official: Erik J. Stemmy Email: erik.stemmy@nih.gov Phone: 240-627-3380

#### SPREADSHEET SUMMARY

**GRANT NUMBER:** 1R01AI139092-01

#### **INSTITUTION: NEW YORK BLOOD CENTER**

Budget	Year 1	Year 2	Year 3	Year 4	Year 5
Salaries and Wages	\$82,628	\$82,628	\$82,628	\$82,628	\$82,628
Fringe Benefits	\$27,268	\$27,268	\$27,268	\$27,268	\$27,268
Personnel Costs (Subtotal)	\$109,896	\$109,896	\$109,896	\$109,896	\$109,896
Materials & Supplies	\$16,000	\$15,000	\$14,000	\$14,000	\$14,000
Travel	\$3,000	\$3,000	\$3,000	\$3,000	\$3,000
Other	\$30,000	\$28,000	\$27,000	\$24,000	\$22,000
Subawards/Consortium/Contractual	\$569,748	\$567,638	\$565,283	\$562,879	\$560,428
Costs					
TOTAL FEDERAL DC	\$728,644	\$723,534	\$719,179	\$713,775	\$709,324
TOTAL FEDERAL F&A	\$182,439	\$121,599	\$120,039	\$117,699	\$116,139
TOTAL COST	\$911,083	\$845,133	\$839,218	\$831,474	\$825,463

Facilities and Administrative Costs	Year 1	Year 2	Year 3	Year 4	Year 5
--	--------	--------	--------	--------	--------

F&A Cost Rate 1	78%	78%	78%	78%	78%
F&A Cost Base 1	\$233,896	\$155,896	\$153,896	\$150,896	\$148,896
F&A Costs 1	\$182,439	\$121,599	\$120,039	\$117,699	\$116,139

## Re: FW: No change in workscope Subcontract with NYBC for PI: Du, Lanying; 1 R01 AI139092-01

From:	Fang Li <lifang@umn.edu></lifang@umn.edu>
To:	Du, Lanying <ldu@nybc.org>, Anne Mockovak <a-mock@umn.edu></a-mock@umn.edu></ldu@nybc.org>
Sent:	June 7, 2018 2:05:59 PM CDT
Received:	June 7, 2018 2:05:59 PM CDT

Scope of work for my group:

Dr. Fang Li's group will be responsible for the designs, preparations, and biochemical and structural studies of coronavirus RBD vaccines (wild type or mutants).

On Thu, Jun 7, 2018 at 12:01 PM, Du, Lanying <<u>LDu@nybc.org</u>> wrote:

From: Walton, Theresa
Sent: Wednesday, June 06, 2018 2:27 PM
To: 'Brett Carlson'
Cc: Du, Lanying; Anne M Mockovak-1
Subject: RE: No change in workscope Subcontract with NYBC for PI: Du, Lanying; 1 R01 AI139092-01

Hi Brett,

My apologies, see attached. I am new to NYBC and did not find the original scope of work in our files which is why I requested in again.

Thanks,

Theresa R. Walton, MPA

Manager, Grants & Contract Proposals

Office of Sponsored Programs

New York Blood Center

310 East 67th Street

New York, NY 10065

T: 212-570-3150

twalton@nybc.org

## MERS project\_proposal

From:	Du, Lanying <ldu@nybc.org></ldu@nybc.org>
То:	Fang Li <lifang@umn.edu>, Perlman, Stanley (stanley-perlman@uiowa.edu) <stanley-perlman@uiowa.edu>, Jiang Zhu (jiang@scripps.edu) <jiang@scripps.edu></jiang@scripps.edu></stanley-perlman@uiowa.edu></lifang@umn.edu>
Sent:	June 7, 2018 2:29:47 PM CDT
Received:	June 7, 2018 2:30:08 PM CDT
Attachments:	Submitted proposal.pdf
Hi all,	

The attached is the submitted proposal for your review.

Best regards,

Lanying

-----Original Appointment-----From: Du, Lanying Sent: Wednesday, May 30, 2018 12:03 PM To: Perlman, Stanley (stanley-perlman@uiowa.edu); Fang Li; Jiang Zhu (jiang@scripps.edu) Subject: MERS project When: Thursday, June 07, 2018 3:00 PM-4:00 PM (UTC-06:00) Central Time (US & Canada). Where:

Hi all,

Please see below Call-in information regarding our teleconference.

Date and time:

June 07, 2018, Thursday; 3-4 pm, CDT: (1-2 pm PDT; 4-5 pm EST)

Call-in number: USA Toll-Free: followed by

Best, Lanying

## LIFESAVING INNOVATION SINCE 1964

#### Donate Blood | Volunteer | Support NYBC

This email transmission and any documents, files or previous email messages attached to it may contain information that is confidential or legally privileged. If you are not the intended recipient or a person responsible for delivering this transmission to the intended recipient, you are hereby notified that you must not read this transmission and that any disclosure, copying, printing, distribution or use of this transmission is strictly prohibited. If you have received this transmission in error, please immediately notify the sender by telephone or return email and delete the original transmission and its attachments without reading or saving in any manner.

## 1. Submitted proposal.pdf

Туре:	application/pdf
Size:	1 MB (1,546,106 bytes)

#### **Project Summary**

Viral subunit vaccines are safe and convenient, but generally suffer low efficacy. Our overall hypothesis is that an intrinsic limitation is associated with subunit vaccine designs in which artificially exposed surfaces of subunit vaccines contain epitopes unfavorable for vaccine efficacy. The receptor-binding domain (RBD) of a coronavirus spike protein consists of a core subdomain that serves as the structural scaffold and a receptorbinding motif (RBM) that binds the receptor and contains neutralizing epitopes. The RBDs are prime candidates for subunit vaccine designs.



#### **Project Narrative**

This research establishes that artificially exposed unfavorable epitopes on viral subunit vaccines pose a severe intrinsic limitation to viral subunit vaccine designs. It further develops novel structure-based approaches to overcome this limitation in vaccine design. It produces highly effective subunit vaccines to combat the infections of highly pathogenic coronaviruses such as MERS and SARS coronaviruses, and also has implications for subunit vaccine design against other life-threatening viruses.

## **Bibliography & References Cited**

## (Papers by the PI and Collaborators are shown in bold)

- 1. Ludwig C, Wagner R. Virus-like particles-universal molecular toolboxes. *Curr. Opin. Biotechnol.* 2007;18:537-545. http://www.ncbi.nlm.nih.gov/pubmed/18083549
- 2. Jennings GT, Bachmann MF. The coming of age of virus-like particle vaccines. *Biol. Chem.* 2008;389:521-536. http://www.ncbi.nlm.nih.gov/pubmed/18953718
- 3. Kushnir N, Streatfield SJ, Yusibov V. Virus-like particles as a highly efficient vaccine platform: diversity of targets and production systems and advances in clinical development. *Vaccine* 2012;31:58-83. http://www.ncbi.nlm.nih.gov/pubmed/23142589
- Rodriguez-Limas WA, Sekar K, Tyo KE. Virus-like particles: the future of microbial factories and cellfree systems as platforms for vaccine development. *Curr. Opin. Biotechnol.* 2013;24:1089-1093. http://www.ncbi.nlm.nih.gov/pubmed/23481378
- 5. Zhao Q, Li S, Yu H, Xia N, Modis Y. Virus-like particle-based human vaccines: quality assessment based on structural and functional properties. *Trends Biotechnol.* 2013;31:654-663. http://www.ncbi.nlm.nih.gov/pubmed/24125746
- Kanekiyo M, Wei CJ, Yassine HM, McTamney PM, Boyington JC, Whittle JR, Rao SS, Kong WP, Wang L, Nabel GJ. Self-assembling influenza nanoparticle vaccines elicit broadly neutralizing H1N1 antibodies. *Nature* 2013;499:102-106. http://www.ncbi.nlm.nih.gov/pubmed/23698367
- Yassine HM, Boyington JC, McTamney PM, Wei CJ, Kanekiyo M, Kong WP, Gallagher JR, Wang L, Zhang Y, Joyce MG, Lingwood D, Moin SM, Andersen H, Okuno Y, Rao SS, Harris AK, Kwong PD, Mascola JR, Nabel GJ, Graham BS. Hemagglutinin-stem nanoparticles generate heterosubtypic influenza protection. *Nat. Med.* 2015;21:1065-1070. http://www.ncbi.nlm.nih.gov/pubmed/26301691
- 8. Zhou T, Zhu J, Yang Y, Gorman J, Ofek G, Srivatsan S, Druz A, Lees CR, Lu G, Soto C, Stuckey J, Burton DR, Koff WC, Connors M, Kwong PD. Transplanting supersites of HIV-1 vulnerability. *PLoS. One.* 2014;9:e99881. PMCID: PMC4084637
- 9. He L, Cheng Y, Kong L, Azadnia P, Giang E, Kim J, Wood MR, Wilson IA, Law M, Zhu J. Approaching rational epitope vaccine design for hepatitis C virus with meta-server and multivalent scaffolding. *Sci. Rep.* 2015;5:12501. PMCID: PMC4533164
- Sliepen K, Ozorowski G, Burger JA, van MT, Stunnenberg M, LaBranche C, Montefiori DC, Moore JP, Ward AB, Sanders RW. Presenting native-like HIV-1 envelope trimers on ferritin nanoparticles improves their immunogenicity. *Retrovirology*. 2015;12:82. PMCID: PMC4583754
- 11. He L, de VN, Morris CD, Vora N, Thinnes TC, Kong L, Azadnia P, Sok D, Zhou B, Burton DR, Wilson IA, Nemazee D, Ward AB, Zhu J. Presenting native-like trimeric HIV-1 antigens with self-assembling nanoparticles. *Nat. Commun.* 2016;7:12041. PMCID: PMC4931238
- Jardine JG, Ota T, Sok D, Pauthner M, Kulp DW, Kalyuzhniy O, Skog PD, Thinnes TC, Bhullar D, Briney B, Menis S, Jones M, Kubitz M, Spencer S, Adachi Y, Burton DR, Schief WR, Nemazee D. HIV-1 VACCINES. Priming a broadly neutralizing antibody response to HIV-1 using a germline-targeting immunogen. *Science* 2015;349:156-161. PMCID: PMC4669217
- 13. Jardine J, Julien JP, Menis S, Ota T, Kalyuzhniy O, McGuire A, Sok D, Huang PS, Macpherson S, Jones M, Nieusma T, Mathison J, Baker D, Ward AB, Burton DR, Stamatatos L, Nemazee D, Wilson IA, Schief WR. Rational HIV immunogen design to target specific germline B cell receptors. *Science* 2013;340:711-716. PMCID: PMC3689846
- Krebs SJ, McBurney SP, Kovarik DN, Waddell CD, Jaworski JP, Sutton WF, Gomes MM, Trovato M, Waagmeester G, Barnett SJ, DeBerardinis P, Haigwood NL. Multimeric scaffolds displaying the HIV-1 envelope MPER induce MPER-specific antibodies and cross-neutralizing antibodies when coimmunized with gp160 DNA. *PLoS One.* 2014;9:e113463. PMCID: PMC4267727

- 15. Du L, He Y, Zhou Y, Liu S, Zheng BJ, Jiang S. The spike protein of SARS-CoV--a target for vaccine and therapeutic development. *Nat. Rev. Microbiol.* 2009;7:226-236. PMCID: PMC2750777
- 16. Li F. Receptor recognition mechanisms of coronaviruses: a decade of structural studies. *J. Virol.* 2015;89:1954-1964. PMCID: PMC4338876
- 17. Du L, Tai W, Yang Y, Zhao G, Zhu Q, Sun S, Liu C, Tao X, Tseng CK, Perlman S, Jiang S, Zhou Y, Li F. Introduction of neutralizing immunogenicity index to the rational design of MERS coronavirus subunit vaccines. *Nat. Commun.* 2016;7:13473. PMCID: PMC5121417
- Weaver JM, Lazarski CA, Richards KA, Chaves FA, Jenks SA, Menges PR, Sant AJ. Immunodominance of CD4 T cells to foreign antigens is peptide intrinsic and independent of molecular context: implications for vaccine design. *J. Immunol.* 2008;181:3039-3048. PMCID: PMC2814425
- 19. Akram A, Inman RD. Immunodominance: a pivotal principle in host response to viral infections. *Clin. Immunol.* 2012;143:99-115. http://www.ncbi.nlm.nih.gov/pubmed/22391152
- 20. Patera AC, Graham CM, Thomas DB, Smith CA. Immunodominance with progenitor B cell diversity in the neutralizing antibody repertoire to influenza infection. *Eur. J. Immunol.* 1995;25:1803-1809. http://www.ncbi.nlm.nih.gov/pubmed/7621857
- 21. Ito HO, Nakashima T, So T, Hirata M, Inoue M. Immunodominance of conformation-dependent B-cell epitopes of protein antigens. *Biochem. Biophys. Res. Commun.* 2003;308:770-776. http://www.ncbi.nlm.nih.gov/pubmed/12927785
- 22. Garrity RR, Rimmelzwaan G, Minassian A, Tsai WP, Lin G, de Jong JJ, Goudsmit J, Nara PL. Refocusing neutralizing antibody response by targeted dampening of an immunodominant epitope. *J. Immunol.* 1997;159:279-289. http://www.ncbi.nlm.nih.gov/pubmed/9200464
- Schiffner T, Kong L, Duncan CJ, Back JW, Benschop JJ, Shen X, Huang PS, Stewart-Jones GB, DeStefano J, Seaman MS, Tomaras GD, Montefiori DC, Schief WR, Sattentau QJ. Immune focusing and enhanced neutralization induced by HIV-1 gp140 chemical cross-linking. *J. Virol.* 2013;87:10163-10172. PMCID: PMC3754013
- 24. Lin G, Nara PL. Designing immunogens to elicit broadly neutralizing antibodies to the HIV-1 envelope glycoprotein. *Curr. HIV. Res.* 2007;5:514-541. http://www.ncbi.nlm.nih.gov/pubmed/18045109
- 25. Ksiazek TG, Erdman D, Goldsmith CS, Zaki SR, Peret T, Emery S, Tong S, Urbani C, Comer JA, Lim W, Rollin PE, Dowell SF, Ling AE, Humphrey CD, Shieh WJ, Guarner J, Paddock CD, Rota P, Fields B, DeRisi J, Yang JY, Cox N, Hughes JM, LeDuc JW, Bellini WJ, Anderson LJ. A novel coronavirus associated with severe acute respiratory syndrome. *N. Engl. J. Med.* 2003;348:1953-1966. http://www.ncbi.nlm.nih.gov/pubmed/12690092
- Peiris JS, Lai ST, Poon LL, Guan Y, Yam LY, Lim W, Nicholls J, Yee WK, Yan WW, Cheung MT, Cheng VC, Chan KH, Tsang DN, Yung RW, Ng TK, Yuen KY. Coronavirus as a possible cause of severe acute respiratory syndrome. *Lancet* 2003;361:1319-1325. http://www.ncbi.nlm.nih.gov/pubmed/12711465
- 27. Zaki AM, van BS, Bestebroer TM, Osterhaus AD, Fouchier RA. Isolation of a novel coronavirus from a man with pneumonia in Saudi Arabia. *N. Engl. J. Med.* 2012;367:1814-1820. http://www.ncbi.nlm.nih.gov/pubmed/23075143
- de Groot RJ, Baker SC, Baric RS, Brown CS, Drosten C, Enjuanes L, Fouchier RA, Galiano M, Gorbalenya AE, Memish ZA, Perlman S, Poon LL, Snijder EJ, Stephens GM, Woo PC, Zaki AM, Zambon M, Ziebuhr J. Middle East Respiratory Syndrome Coronavirus (MERS-CoV): Announcement of the Coronavirus Study Group. *J. Virol.* 2013;87:7790-7792. PMCID: PMC3700179
- 29. Wang N, Shi X, Jiang L, Zhang S, Wang D, Tong P, Guo D, Fu L, Cui Y, Liu X, Arledge KC, Chen YH, Zhang L, Wang X. Structure of MERS-CoV spike receptor-binding domain complexed with human receptor DPP4. *Cell Res.* 2013;23:986-993. PMCID: PMC3731569
- 30. Lu G, Hu Y, Wang Q, Qi J, Gao F, Li Y, Zhang Y, Zhang W, Yuan Y, Bao J, Zhang B, Shi Y, Yan J, Gao GF. Molecular basis of binding between novel human coronavirus MERS-CoV and its receptor CD26. *Nature* 2013;500:227-231. http://www.ncbi.nlm.nih.gov/pubmed/23831647

- 31. Li F, Li W, Farzan M, Harrison SC. Structure of SARS coronavirus spike receptor-binding domain complexed with receptor. *Science* 2005;309:1864-1868. http://www.ncbi.nlm.nih.gov/pubmed/16166518
- 32. Chen Y, Rajashankar KR, Yang Y, Agnihothram SS, Liu C, Lin YL, Baric RS, Li F. Crystal structure of the receptor-binding domain from newly emerged Middle East respiratory syndrome coronavirus. *J. Virol.* 2013;10777-10783. PMCID: PMC3807420
- 33. Li W, Moore MJ, Vasilieva N, Sui J, Wong SK, Berne MA, Somasundaran M, Sullivan JL, Luzuriaga K, Greenough TC, Choe H, Farzan M. Angiotensin-converting enzyme 2 is a functional receptor for the SARS coronavirus. *Nature* 2003;426:450-454. http://www.ncbi.nlm.nih.gov/pubmed/14647384
- 34. Raj VS, Mou H, Smits SL, Dekkers DH, Muller MA, Dijkman R, Muth D, Demmers JA, Zaki A, Fouchier RA, Thiel V, Drosten C, Rottier PJ, Osterhaus AD, Bosch BJ, Haagmans BL. Dipeptidyl peptidase 4 is a functional receptor for the emerging human coronavirus-EMC. *Nature* 2013;495:251-254. http://www.ncbi.nlm.nih.gov/pubmed/23486063
- 35. He Y, Lu H, Siddiqui P, Zhou Y, Jiang S. Receptor-binding domain of severe acute respiratory syndrome coronavirus spike protein contains multiple conformation-dependent epitopes that induce highly potent neutralizing antibodies. *J. Immunol.* 2005;174:4908-4915. http://www.ncbi.nlm.nih.gov/pubmed/15814718
- 36. Du L, Zhao G, Kou Z, Ma C, Sun S, Poon VK, Lu L, Wang L, Debnath AK, Zheng BJ, Zhou Y, Jiang S. Identification of a receptor-binding domain in the S protein of the novel human coronavirus Middle East respiratory syndrome coronavirus as an essential target for vaccine development. *J. Virol.* 2013;87:9939-9942. PMCID: PMC3754113
- 37. Du L, Zhao G, He Y, Guo Y, Zheng BJ, Jiang S, Zhou Y. Receptor-binding domain of SARS-CoV spike protein induces long-term protective immunity in an animal model. *Vaccine* 2007;25:2832-2838. http://www.ncbi.nlm.nih.gov/pubmed/17092615
- 38. Zhang N, Jiang S, Du L. Current advancements and potential strategies in the development of MERS-CoV vaccines. *Expert. Rev. Vaccines.* 2014;13:761-774. PMCID: PMC4241375
- 39. Tai W, Wang Y, Fett CA, Zhao G, Li F, Perlman S, Jiang S, Zhou Y, Du L. Recombinant receptorbinding domains of multiple Middle East respiratory syndrome coronaviruses (MERS-CoVs) induce cross-neutralizing antibodies against divergent human and camel MERS-CoVs and antibody escape mutants. *J. Virol.* 2017;91. PMCID: PMC5165220
- 40. He Y, Li J, Li W, Lustigman S, Farzan M, Jiang S. Cross-neutralization of human and palm civet severe acute respiratory syndrome coronaviruses by antibodies targeting the receptor-binding domain of spike protein. *J. Immunol.* 2006;176:6085-6092. https://www.ncbi.nlm.nih.gov/pubmed/16670317
- Kirchdoerfer RN, Cottrell CA, Wang N, Pallesen J, Yassine HM, Turner HL, Corbett KS, Graham BS, McLellan JS, Ward AB. Pre-fusion structure of a human coronavirus spike protein. *Nature* 2016;531:118-121. PMCID: PMC4860016
- 42. Walls AC, Tortorici MA, Bosch BJ, Frenz B, Rottier PJ, DiMaio F, Rey FA, Veesler D. Cryo-electron microscopy structure of a coronavirus spike glycoprotein trimer. *Nature* 2016;531:114-117. PMCID: PMC5018210
- 43. Kwong PD, Mascola JR, Nabel GJ. Rational design of vaccines to elicit broadly neutralizing antibodies to HIV-1. *Cold Spring Harb. Perspect. Med.* 2011;1:a007278. PMCID: PMC3234457
- 44. Kulp DW, Schief WR. Advances in structure-based vaccine design. *Curr. Opin. Virol.* 2013;3:322-331. PMCID: PMC4102719
- 45. Dormitzer PR, Ulmer JB, Rappuoli R. Structure-based antigen design: a strategy for next generation vaccines. *Trends Biotechnol.* 2008;26:659-667. http://www.ncbi.nlm.nih.gov/pubmed/18977045
- 46. Dormitzer PR, Grandi G, Rappuoli R. Structural vaccinology starts to deliver. *Nat. Rev. Microbiol.* 2012;10:807-813. http://www.ncbi.nlm.nih.gov/pubmed/23154260

- 47. De Groot AS, Moise L. Prediction of immunogenicity for therapeutic proteins: state of the art. *Curr. Opin. Drug Discov. Devel.* 2007;10:332-340. http://www.ncbi.nlm.nih.gov/pubmed/17554860
- 48. Kessler JH, Bres-Vloemans SA, van Veelen PA, de RA, Huijbers IJ, Camps M, Mulder A, Offringa R, Drijfhout JW, Leeksma OC, Ossendorp F, Melief CJ. BCR-ABL fusion regions as a source of multiple leukemia-specific CD8+ T-cell epitopes. *Leukemia* 2006;20:1738-1750. http://www.ncbi.nlm.nih.gov/pubmed/16932347
- 49. Shirai M, Arichi T, Nishioka M, Nomura T, Ikeda K, Kawanishi K, Engelhard VH, Feinstone SM, Berzofsky JA. CTL responses of HLA-A2.1-transgenic mice specific for hepatitis C viral peptides predict epitopes for CTL of humans carrying HLA-A2.1. *J. Immunol.* 1995;154:2733-2742. http://www.ncbi.nlm.nih.gov/pubmed/7533182
- 50. Du L, Zhao G, Li L, He Y, Zhou Y, Zheng BJ, Jiang S. Antigenicity and immunogenicity of SARS-CoV S protein receptor-binding domain stably expressed in CHO cells. *Biochem. Biophys. Res. Commun.* 2009;384:486-490. PMCID: PMC2750803
- 51. Ma C, Li Y, Wang L, Zhao G, Tao X, Tseng CT, Zhou Y, Du L, Jiang S. Intranasal vaccination with recombinant receptor-binding domain of MERS-CoV spike protein induces much stronger local mucosal immune responses than subcutaneous immunization: Implication for designing novel mucosal MERS vaccines. *Vaccine* 2014;32:2100-2108. PMCID: PMC4194189
- 52. Du L, Kou Z, Ma C, Tao X, Wang L, Zhao G, Chen Y, Yu F, Tseng CT, Zhou Y, Jiang S. A truncated receptor-binding domain of MERS-CoV spike protein potently inhibits MERS-CoV infection and induces strong neutralizing antibody responses: implication for developing therapeutics and vaccines. *PLoS. One.* 2013;8:e81587. PMCID: PMC3852489
- 53. Du L, Ma C, Jiang S. Antibodies induced by receptor-binding domain in spike protein of SARS-CoV do not cross-neutralize the novel human coronavirus hCoV-EMC. *J. Infect.* 2013;67:348-350. http://www.ncbi.nlm.nih.gov/pubmed/23685240
- 54. Zhao G, Du L, Ma C, Li Y, Li L, Poon VK, Wang L, Yu F, Zheng BJ, Jiang S, Zhou Y. A safe and convenient pseudovirus-based inhibition assay to detect neutralizing antibodies and screen for viral entry inhibitors against the novel human coronavirus MERS-CoV. *Virol. J.* 2013;10:266. PMCID: PMC3765664
- 55. Du L, Zhao G, Chan CC, Li L, He Y, Zhou Y, Zheng BJ, Jiang S. A 219-mer CHO-expressing receptor-binding domain of SARS-CoV S protein induces potent immune responses and protective immunity. *Viral Immunol.* 2010;23:211-219. PMCID: PMC2883479
- 56. Du L, Tai W, Zhou Y, Jiang S. Vaccines for the prevention against the threat of MERS-CoV. *Expert. Rev. Vaccines* 2016;15:1123-1134. http://www.ncbi.nlm.nih.gov/pubmed/26985862
- 57. Zhang N, Channappanavar R, Ma C, Wang L, Tang J, Garron T, Tao X, Tasneem S, Lu L, Tseng CT, Zhou Y, Perlman S, Jiang S, Du L. Identification of an ideal adjuvant for receptor-binding domain-based subunit vaccines against Middle East respiratory syndrome coronavirus. *Cell Mol. Immunol.* 2016;13:180-190. PMCID: PMC4786625
- 58. Ma C, Wang L, Tao X, Zhang N, Yang Y, Tseng CT, Li F, Zhou Y, Jiang S, Du L. Searching for an ideal vaccine candidate among different MERS coronavirus receptor-binding fragments the importance of immunofocusing in subunit vaccine design. *Vaccine.* 2014;32:6170-6176. PMCID: PMC4194190
- 59. Tai W, Zhao G, Sun S, Guo Y, Wang Y, Tao X, Tseng CK, Li F, Jiang S, Du L, Zhou Y. A recombinant receptor-binding domain of MERS-CoV in trimeric form protects human dipeptidyl peptidase 4 (hDPP4) transgenic mice from MERS-CoV infection. *Virology* 2016;499:375-382. PMCID: PMC5167628
- 60. Du L, Zhao G, Yang Y, Qiu H, Wang L, Kou Z, Tao X, Yu H, Sun S, Tseng CT, Jiang S, Li F, Zhou Y. A conformation-dependent neutralizing monoclonal antibody specifically targeting receptorbinding domain in Middle East respiratory syndrome coronavirus spike protein. *J. Virol.* 2014;88:7045-7053. PMCID: PMC4054355

- 61. Ying T, Du L, Ju TW, Prabakaran P, Lau CC, Lu L, Liu Q, Wang L, Feng Y, Wang Y, Zheng BJ, Yuen KY, Jiang S, Dimitrov DS. Exceptionally potent neutralization of middle East respiratory syndrome coronavirus by human monoclonal antibodies. *J. Virol.* 2014;88:7796-7805. PMCID: PMC4097770
- 62. Ying T, Prabakaran P, Du L, Shi W, Feng Y, Wang Y, Wang L, Li W, Jiang S, Dimitrov DS, Zhou T. Junctional and allele-specific residues are critical for MERS-CoV neutralization by an exceptionally potent germline-like antibody. *Nat. Commun.* 2015;6:8223. PMCID: PMC4571279
- 63. Jiang S, Tao X, Xia S, Garron T, Yu F, Du L, Lu L, Tseng CK. Intranasally administered peptidic viral fusion inhibitor protected hDPP4 transgenic mice from MERS-CoV infection. *Lancet* 2015;386. http://www.thelancet.com/pdfs/journals/lancet/PIIS0140-6736(15)00625-X.pdf
- 64. Lu L, Liu Q, Zhu Y, Chan KH, Qin L, Li Y, Wang Q, Chan JF, Du L, Yu F, Ma C, Ye S, Yuen KY, Zhang R, Jiang S. Structure-based discovery of Middle East respiratory syndrome coronavirus fusion inhibitor. *Nat. Commun.* 2014;5:3067. https://www.ncbi.nlm.nih.gov/pubmed/24473083
- 65. Liu S, Xiao G, Chen Y, He Y, Niu J, Escalante CR, Xiong H, Farmar J, Debnath AK, Tien P, Jiang S. Interaction between heptad repeat 1 and 2 regions in spike protein of SARS-associated coronavirus: implications for virus fusogenic mechanism and identification of fusion inhibitors. *Lancet* 2004;363:938-947. https://www.ncbi.nlm.nih.gov/pubmed/15043961
- 66. Channappanavar R, Lu L, Xia S, Du L, Meyerholz DK, Perlman S, Jiang S. Protective effect of intranasal regimens containing peptidic Middle East respiratory syndrome coronavirus fusion inhibitor against MERS-CoV infection. *J. Infect. Dis.* 2015;212:1894-1903. PMCID: PMC4655857
- 67. He Y, Zhou Y, Liu S, Kou Z, Li W, Farzan M, Jiang S. Receptor-binding domain of SARS-CoV spike protein induces highly potent neutralizing antibodies: implication for developing subunit vaccine. *Biochem. Biophys. Res. Commun.* 2004;324:773-781. https://www.ncbi.nlm.nih.gov/pubmed/15474494
- 68. He Y, Li J, Heck S, Lustigman S, Jiang S. Antigenic and immunogenic characterization of recombinant baculovirus-expressed severe acute respiratory syndrome coronavirus spike protein: implication for vaccine design. *J. Virol.* 2006;80:5757-5767. PMCID: PMC1472569
- 69. Du L, Yang Y, Zhou Y, Lu L, Li F, Jiang S. MERS-CoV spike protein: a key target for antivirals. *Expert. Opin. Ther. Targets.* 2017;21:131-143. PMCID: PMC5457961
- 70. Li F. Structural analysis of major species barriers between humans and palm civets for severe acute respiratory syndrome coronavirus infections. *J. Virol.* 2008;82:6984-6991. PMCID: PMC2446986
- 71. Li F. Receptor recognition and cross-species infections of SARS coronavirus. *Antiviral Res.* 2013;100:246-254. PMCID: PMC3840050
- 72. Wu K, Li W, Peng G, Li F. Crystal structure of NL63 respiratory coronavirus receptor-binding domain complexed with its human receptor. *Proc. Natl. Acad. Sci. U. S. A* 2009;106:19970-19974. PMCID: PMC2785276
- 73. Peng G, Sun D, Rajashankar KR, Qian Z, Holmes KV, Li F. Crystal structure of mouse coronavirus receptor-binding domain complexed with its murine receptor. *Proc. Natl. Acad. Sci. U. S. A* 2011;108:10696-10701. PMCID: PMC3127895
- 74. Peng G, Xu L, Lin YL, Chen L, Pasquarella JR, Holmes KV, Li F. Crystal structure of bovine coronavirus spike protein lectin domain. *J. Biol. Chem.* 2012;287:41931-41938. PMCID: PMC3516740
- 75. Chen L, Lin YL, Peng G, Li F. Structural basis for multifunctional roles of mammalian aminopeptidase N. *Proc. Natl. Acad. Sci. U. S. A* 2012;109:17966-17971. PMCID: PMC3497818
- 76. Fett C, DeDiego ML, Regla-Nava JA, Enjuanes L, Perlman S. Complete protection against severe acute respiratory syndrome coronavirus-mediated lethal respiratory disease in aged mice by immunization with a mouse-adapted virus lacking E protein. *J. Virol.* 2013;87:6551-6559. PMCID: PMC3676143

- 77. Channappanavar R, Fett C, Zhao J, Meyerholz DK, Perlman S. Virus-specific memory CD8 T cells provide substantial protection from lethal severe acute respiratory syndrome coronavirus infection. *J. Virol.* 2014;88:11034-11044. PMCID: PMC4178831
- 78. DeDiego ML, Nieto-Torres JL, Jimenez-Guardeno JM, Regla-Nava JA, Alvarez E, Oliveros JC, Zhao J, Fett C, Perlman S, Enjuanes L. Severe acute respiratory syndrome coronavirus envelope protein regulates cell stress response and apoptosis. *PLoS. Pathog.* 2011;7:e1002315. PMCID: PMC3197621
- 79. Zhou H, Ferraro D, Zhao J, Hussain S, Shao J, Trujillo J, Netland J, Gallagher T, Perlman S. The N-terminal region of severe acute respiratory syndrome coronavirus protein 6 induces membrane rearrangement and enhances virus replication. *J. Virol.* 2010;84:3542-3551. PMCID: PMC2838104
- 80. Perlman S, Netland J. Coronaviruses post-SARS: update on replication and pathogenesis. *Nat. Rev. Microbiol.* 2009;7:439-450. PMCID: PMC2830095
- 81. Zhao J, Zhao J, Van RN, Perlman S. Evasion by stealth: inefficient immune activation underlies poor T cell response and severe disease in SARS-CoV-infected mice. *PLoS. Pathog.* 2009;5:e1000636. PMCID: PMC2762542
- 82. Barlan A, Zhao J, Sarkar MK, Li K, McCray PB, Jr., Perlman S, Gallagher T. Receptor variation and susceptibility to Middle East respiratory syndrome coronavirus infection. *J. Virol.* 2014;88:4953-4961. PMCID: PMC3993797
- 83. Zhao J, Alshukairi AN, Baharoon SA, Ahmed WA, Bokhari AA, Nehdi AM, Layqah LA, Alghamdi MG, Al Gethamy MM, Dada AM, Khalid I, Boujelal M, Al Johani SM, Vogel L, Subbarao K, Mangalam A, Wu C, Ten EP, Perlman S, Zhao J. Recovery from the Middle East respiratory syndrome is associated with antibody and T-cell responses. *Sci. Immunol.* 2017;2. PMCID: PMC5576145
- 84. Earnest JT, Hantak MP, Li K, McCray PB, Jr., Perlman S, Gallagher T. The tetraspanin CD9 facilitates MERS-coronavirus entry by scaffolding host cell receptors and proteases. *PLoS. Pathog.* 2017;13:e1006546. PMCID: PMC5552337
- 85. Zhao J, Li K, Wohlford-Lenane C, Agnihothram SS, Fett C, Zhao J, Gale MJ, Jr., Baric RS, Enjuanes L, Gallagher T, McCray PB, Jr., Perlman S. Rapid generation of a mouse model for Middle East respiratory syndrome. *Proc. Natl. Acad. Sci. U. S. A* 2014;111:4970-4975. PMCID: PMC3977243
- 86. Corti D, Zhao J, Pedotti M, Simonelli L, Agnihothram S, Fett C, Fernandez-Rodriguez B, Foglierini M, Agatic G, Vanzetta F, Gopal R, Langrish CJ, Barrett NA, Sallusto F, Baric RS, Varani L, Zambon M, Perlman S, Lanzavecchia A. Prophylactic and postexposure efficacy of a potent human monoclonal antibody against MERS coronavirus. *Proc. Natl. Acad. Sci. U. S. A* 2015;112:10473-10478. PMCID: PMC4547275
- 87. Wohlford-Lenane CL, Meyerholz DK, Perlman S, Zhou H, Tran D, Selsted ME, McCray PB, Jr. Rhesus theta-defensin prevents death in a mouse model of severe acute respiratory syndrome coronavirus pulmonary disease. *J. Virol.* 2009;83:11385-11390. PMCID: PMC2772759
- 88. Netland J, Meyerholz DK, Moore S, Cassell M, Perlman S. Severe acute respiratory syndrome coronavirus infection causes neuronal death in the absence of encephalitis in mice transgenic for human ACE2. *J. Virol.* 2008;82:7264-7275. PMCID: PMC2493326
- 89. DeDiego ML, Pewe L, Alvarez E, Rejas MT, Perlman S, Enjuanes L. Pathogenicity of severe acute respiratory coronavirus deletion mutants in hACE-2 transgenic mice. *Virology* 2008;376:379-389. PMCID: PMC2810402
- 90. McCray PB, Jr., Pewe L, Wohlford-Lenane C, Hickey M, Manzel L, Shi L, Netland J, Jia HP, Halabi C, Sigmund CD, Meyerholz DK, Kirby P, Look DC, Perlman S. Lethal infection of K18-hACE2 mice infected with severe acute respiratory syndrome coronavirus. *J. Virol.* 2007;81:813-821. PMCID: PMC1797474

- 91. Li Y, Wan Y, Liu P, Zhao J, Lu G, Qi J, Wang Q, Lu X, Wu Y, Liu W, Zhang B, Yuen KY, Perlman S, Gao GF, Yan J. A humanized neutralizing antibody against MERS-CoV targeting the receptorbinding domain of the spike protein. *Cell Res.* 2015;25:1237-1249. PMCID: PMC4650419
- 92. Li K, Wohlford-Lenane CL, Channappanavar R, Park JE, Earnest JT, Bair TB, Bates AM, Brogden KA, Flaherty HA, Gallagher T, Meyerholz DK, Perlman S, McCray PB, Jr. Mouse-adapted MERS coronavirus causes lethal lung disease in human DPP4 knockin mice. *Proc. Natl. Acad. Sci. U. S. A* 2017;114:E3119-E3128. PMCID: PMC5393213
- 93. Kong L, Ju B, Chen Y, He L, Ren L, Liu J, Hong K, Su B, Wang Z, Ozorowski G, Ji X, Hua Y, Chen Y, Deller MC, Hao Y, Feng Y, Garces F, Wilson R, Dai K, O'Dell S, McKee K, Mascola JR, Ward AB, Wyatt RT, Li Y, Wilson IA, Zhu J, Shao Y. Key gp120 glycans pose roadblocks to the rapid development of VRC01-Class antibodies in an HIV-1-infected Chinese donor. *Immunity.* 2016;44:939-950. PMCID: PMC4862659
- 94. He L, Sok D, Azadnia P, Hsueh J, Landais E, Simek M, Koff WC, Poignard P, Burton DR, Zhu J. Toward a more accurate view of human B-cell repertoire by next-generation sequencing, unbiased repertoire capture and single-molecule barcoding. *Sci. Rep.* 2014;4:6778. PMCID: PMC4894419
- 95. Zhu J, Ofek G, Yang Y, Zhang B, Louder MK, Lu G, McKee K, Pancera M, Skinner J, Zhang Z, Parks R, Eudailey J, Lloyd KE, Blinn J, Alam SM, Haynes BF, Simek M, Burton DR, Koff WC, Mullikin JC, Mascola JR, Shapiro L, Kwong PD. Mining the antibodyome for HIV-1-neutralizing antibodies with next-generation sequencing and phylogenetic pairing of heavy/light chains. *Proc. Natl. Acad. Sci. U. S. A* 2013;110:6470-6475. PMCID: PMC3631616
- 96. Zhou T, Zhu J, Wu X, Moquin S, Zhang B, Acharya P, Georgiev IS, Altae-Tran HR, Chuang GY, Joyce MG, Kwon YD, Longo NS, Louder MK, Luongo T, McKee K, Schramm CA, Skinner J, Yang Y, Yang Z, Zhang Z, Zheng A, Bonsignori M, Haynes BF, Scheid JF, Nussenzweig MC, Simek M, Burton DR, Koff WC, Mullikin JC, Connors M, Shapiro L, Nabel GJ, Mascola JR, Kwong PD. Multidonor analysis reveals structural elements, genetic determinants, and maturation pathway for HIV-1 neutralization by VRC01-class antibodies. *Immunity.* 2013;39:245-258. PMCID: PMC3985390
- 97. Zhu J, O'Dell S, Ofek G, Pancera M, Wu X, Zhang B, Zhang Z, Mullikin JC, Simek M, Burton DR, Koff WC, Shapiro L, Mascola JR, Kwong PD. Somatic populations of PGT135-137 HIV-1neutralizing antibodies identified by 454 pyrosequencing and bioinformatics. *Front Microbiol.* 2012;3:315. PMCID: PMC3441199
- 98. Morris CD, Azadnia P, de VN, Vora N, Honda A, Giang E, Saye-Francisco K, Cheng Y, Lin X, Mann CJ, Tang J, Sok D, Burton DR, Law M, Ward AB, He L, Zhu J. Differential antibody responses to conserved HIV-1 neutralizing epitopes in the context of multivalent scaffolds and native-like gp140 trimers. *MBio.* 2017;8. PMCID: PMC5347340
- 99. He L, Lin X, de Val N, Saye-Francisco KL, Mann CJ, Augst R, Morris CD, Azadnia P, Zhou B, Sok D, Ozorowski G, Ward AB, Burton DR, Zhu J. Hidden lineage complexity of glycan-dependent HIV-1 broadly neutralizing antibodies uncovered by digital panning and native-like gp140 trimer. *Front Immunol* 2017;8:1025. PMCID: PMC5573810
- 100. Yang Y, Du L, Liu C, Wang L, Ma C, Tang J, Baric RS, Jiang S, Li F. Receptor usage and cell entry of bat coronavirus HKU4 provide insight into bat-to-human transmission of MERS coronavirus. *Proc. Natl. Acad. Sci. U. S. A* 2014;111:12516-12521. PMCID: PMC4151778
- 101. Liu C, Tang J, Ma Y, Liang X, Yang Y, Peng G, Qi Q, Jiang S, Li J, Du L, Li F. Receptor usage and cell entry of porcine epidemic diarrhea coronavirus. *J. Virol.* 2015;89:6121-6125. PMCID: PMC4442452
- 102. Yang Y, Liu C, Du L, Jiang S, Shi Z, Baric RS, Li F. Two mutations were critical for bat-to-human transmission of Middle East respiratory syndrome coronavirus. *J. Virol.* 2015;89:9119-9123. PMCID: PMC4524054
- 103. Qiu H, Sun S, Xiao H, Feng J, Guo Y, Tai W, Wang Y, Du L, Zhao G, Zhou Y. Single-dose treatment with a humanized neutralizing antibody affords full protection of a human transgenic

mouse model from lethal Middle East respiratory syndrome (MERS)-coronavirus infection. *Antiviral Res.* 2016;132:141-148. PMCID: PMC5109928

- 104. Kornfeld R, Kornfeld S. Assembly of asparagine-linked oligosaccharides. *Annu. Rev. Biochem.* 1985;54:631-664. https://www.ncbi.nlm.nih.gov/pubmed/3896128
- 105. Du L, Zhao G, Chan CC, Sun S, Chen M, Liu Z, Guo H, He Y, Zhou Y, Zheng BJ, Jiang S. Recombinant receptor-binding domain of SARS-CoV spike protein expressed in mammalian, insect and E. coli cells elicits potent neutralizing antibody and protective immunity. *Virology* 2009;393:144-150. PMCID: PMC2753736
- 106. Zhang Y, Skolnick J. TM-align: a protein structure alignment algorithm based on the TM-score. *Nucleic Acids Res.* 2005;33:2302-2309. PMCID: PMC1084323
- 107. Yang Y, Zhan J, Zhao H, Zhou Y. A new size-independent score for pairwise protein structure alignment and its application to structure classification and nucleic-acid binding prediction. *Proteins* 2012;80:2080-2088. PMCID: PMC3393833
- 108. Kong L, He L, de VN, Vora N, Morris CD, Azadnia P, Sok D, Zhou B, Burton DR, Ward AB, Wilson IA, Zhu J. Uncleaved prefusion-optimized gp140 trimers derived from analysis of HIV-1 envelope metastability. *Nat. Commun.* 2016;7:12040. PMCID: PMC4931249
- 109. Ge XY, Li JL, Yang XL, Chmura AA, Zhu G, Epstein JH, Mazet JK, Hu B, Zhang W, Peng C, Zhang YJ, Luo CM, Tan B, Wang N, Zhu Y, Crameri G, Zhang SY, Wang LF, Daszak P, Shi ZL. Isolation and characterization of a bat SARS-like coronavirus that uses the ACE2 receptor. *Nature* 2013;503:535-538. http://www.ncbi.nlm.nih.gov/pubmed/24172901
- 110. Zhu J, Fan H, Periole X, Honig B, Mark AE. Refining homology models by combining replicaexchange molecular dynamics and statistical potentials. *Proteins* 2008;72:1171-1188. PMCID: PMC2761145
- 111. Kanekiyo M, Bu W, Joyce MG, Meng G, Whittle JR, Baxa U, Yamamoto T, Narpala S, Todd JP, Rao SS, McDermott AB, Koup RA, Rossmann MG, Mascola JR, Graham BS, Cohen JI, Nabel GJ. Rational design of an Epstein-Barr virus vaccine targeting the receptor-binding site. *Cell* 2015;162:1090-1100. PMCID: PMC4757492
- 112. Du L, Jiang S. Middle East respiratory syndrome: current status and future prospects for vaccine development. *Expert. Opin. Biol. Ther.* 2015;15:1647-1651. PMCID: PMC4636333
- 113. Zhang N, Tang J, Lu L, Jiang S, Du L. Receptor-binding domain-based subunit vaccines against MERS-CoV. *Virus Res.* 2015;202:151-159. PMCID: PMC4439384
- 114. He Y, Zhu Q, Liu S, Zhou Y, Yang B, Li J, Jiang S. Identification of a critical neutralization determinant of severe acute respiratory syndrome (SARS)-associated coronavirus: importance for designing SARS vaccines. *Virology* 2005;334:74-82. https://www.ncbi.nlm.nih.gov/pubmed/15749124
- 115. Roberts A, Deming D, Paddock CD, Cheng A, Yount B, Vogel L, Herman BD, Sheahan T, Heise M, Genrich GL, Zaki SR, Baric R, Subbarao K. A mouse-adapted SARS-coronavirus causes disease and mortality in BALB/c mice. *PLoS. Pathog.* 2007;3:e5. PMCID: PMC1769406
- 116. Li K, Wohlford-Lenane C, Perlman S, Zhao J, Jewell AK, Reznikov LR, Gibson-Corley KN, Meyerholz DK, McCray PB, Jr. Middle East respiratory syndrome coronavirus causes multiple organ damage and lethal disease in mice transgenic for human dipeptidyl peptidase 4. *J. Infect. Dis.* 2016;213:712-722. PMCID: PMC4747621
- 117. Zhao G, Jiang Y, Qiu H, Gao T, Zeng Y, Guo Y, Yu H, Li J, Kou Z, Du L, Tan W, Jiang S, Sun S, Zhou Y. Multi-Organ damage in human dipeptidyl peptidase 4 transgenic mice infected with Middle East respiratory syndrome-coronavirus. *PLoS. One.* 2015;10:e0145561. PMCID: PMC4689477

- 118. Dai K, He L, Khan SN, O'Dell S, McKee K, Tran K, Li Y, Sundling C, Morris CD, Mascola JR, Karlsson Hedestam GB, Wyatt RT, Zhu J. Rhesus macaque B-Cell responses to an HIV-1 trimer vaccine revealed by unbiased longitudinal repertoire analysis. *MBio.* 2015;6:e01375-15. PMCID: PMC4631801
- 119. Lai M, Gonzalez-Martin A, Cooper AB, Oda H, Jin HY, Shepherd J, He L, Zhu J, Nemazee D, Xiao C. Regulation of B-cell development and tolerance by different members of the miR-17 approximately 92 family microRNAs. *Nat. Commun.* 2016;7:12207. PMCID: PMC4974641
- 120. Saad M, Omrani AS, Baig K, Bahloul A, Elzein F, Matin MA, Selim MA, Al MM, Al ND, Al Aidaroos AY, Al SN, Al-Khashan HI, Memish ZA, Albarrak AM. Clinical aspects and outcomes of 70 patients with Middle East respiratory syndrome coronavirus infection: a single-center experience in Saudi Arabia. *Int J. Infect. Dis.* 2014;29:301-306. https://www.ncbi.nlm.nih.gov/pubmed/25303830
- 121. Peiris JS, Guan Y, Yuen KY. Severe acute respiratory syndrome. *Nat. Med.* 2004;10:S88-S97. https://www.ncbi.nlm.nih.gov/pubmed/15577937
- 122. Alraddadi B, Bawareth N, Omar H, Alsalmi H, Alshukairi A, Qushmaq I, Feteih M, Qutob M, Wali G, Khalid I. Patient characteristics infected with Middle East respiratory syndrome coronavirus infection in a tertiary hospital. *Ann. Thorac. Med.* 2016;11:128-131. PMCID: PMC4854059
- 123. Almekhlafi GA, Albarrak MM, Mandourah Y, Hassan S, Alwan A, Abudayah A, Altayyar S, Mustafa M, Aldaghestani T, Alghamedi A, Talag A, Malik MK, Omrani AS, Sakr Y. Presentation and outcome of Middle East respiratory syndrome in Saudi intensive care unit patients. *Crit Care* 2016;20:123. PMCID: PMC4859954
- 124. Knudsen NP, Olsen A, Buonsanti C, Follmann F, Zhang Y, Coler RN, Fox CB, Meinke A, D'Oro U, Casini D, Bonci A, Billeskov R, De GE, Rappuoli R, Harandi AM, Andersen P, Agger EM. Different human vaccine adjuvants promote distinct antigen-independent immunological signatures tailored to different pathogens. *Sci. Rep.* 2016;6:19570. PMCID: PMC4726129
- 125. Lee S, Nguyen MT. Recent advances of vaccine adjuvants for infectious diseases. *Immune. Netw.* 2015;15:51-57. PMCID: PMC4411509
- 126. Wang Y, Tai W, Yang J, Zhao G, Sun S, Tseng CK, Jiang S, Zhou Y, Du L, Gao J. Receptorbinding domain of MERS-CoV with optimal immunogen dosage and immunization interval protects human transgenic mice from MERS-CoV infection. *Hum. Vaccin. Immunother.* 2017;13:1615-1624. PMCID: PMC5512770
- 127. Chen WH, Du L, Chag SM, Ma C, Tricoche N, Tao X, Seid CA, Hudspeth EM, Lustigman S, Tseng CT, Bottazzi ME, Hotez PJ, Zhan B, Jiang S. Yeast-expressed recombinant protein of the receptor-binding domain in SARS-CoV spike protein with deglycosylated forms as a SARS vaccine candidate. *Hum. Vaccin. Immunother.* 2013;10:648-658. PMCID: PMC4130269
- 128. Tang J, Zhang N, Tao X, Zhao G, Guo Y, Tseng CT, Jiang S, Du L, Zhou Y. Optimization of antigen dose for a receptor-binding domain-based subunit vaccine against MERS coronavirus. *Hum. Vaccin. Immunother.* 2015;11:1244-1250. PMCID: PMC4514392
- 129. Tao X, Garron T, Agrawal AS, Algaissi A, Peng BH, Wakamiya M, Chan TS, Lu L, Du L, Jiang S, Couch RB, Tseng CK. Characterization and demonstration of the value of a lethal mouse model of Middle East respiratory dyndrome coronavirus infection and disease. *J. Virol.* 2015;90:57-67. PMCID: PMC4702581
- Guo Q, Liu Z, Gao J, Zhou J, Hu W, Cun Y, Li W, Liao G. Immunogenicity and safety of pandemic influenza H5N1 vaccines in healthy adults through Meta-analysis. *Cell Physiol Biochem.* 2016;40:921-932. https://www.ncbi.nlm.nih.gov/pubmed/27941323

- 131. Song JY, Cheong HJ, Hyun HJ, Seo YB, Lee J, Wie SH, Choi MJ, Choi WS, Noh JY, Yun JW, Yun JG, Kim WJ. Immunogenicity and safety of a 13-valent pneumococcal conjugate vaccine and an MF59-adjuvanted influenza vaccine after concomitant vaccination in 60-year-old adults. *Vaccine* 2017;35:313-320. https://www.ncbi.nlm.nih.gov/pubmed/27919632
- 132. Du L, Zhao G, Lin Y, Chan C, He Y, Jiang S, Wu C, Jin DY, Yuen KY, Zhou Y, Zheng BJ. Priming with rAAV encoding RBD of SARS-CoV S protein and boosting with RBD-specific peptides for T cell epitopes elevated humoral and cellular immune responses against SARS-CoV infection. *Vaccine* 2008;26:1644-1651. PMCID: PMC2600875
- 133. Du L, Zhao G, Lin Y, Sui H, Chan C, Ma S, He Y, Jiang S, Wu C, Yuen KY, Jin DY, Zhou Y, Zheng BJ. Intranasal vaccination of recombinant adeno-associated virus encoding receptor-binding domain of severe acute respiratory syndrome coronavirus (SARS-CoV) spike protein induces strong mucosal immune responses and provides long-term protection against SARS-CoV infection. *J. Immunol.* 2008;180:948-956. PMCID: PMC2603051
- 134. Agrawal AS, Garron T, Tao X, Peng BH, Wakamiya M, Chan TS, Couch RB, Tseng CT. Generation of a transgenic mouse model of middle East respiratory syndrome coronavirus infection and disease. *J. Virol.* 2015;89:3659-3670. PMCID: PMC4403411
- 135. Pascal KE, Coleman CM, Mujica AO, Kamat V, Badithe A, Fairhurst J, Hunt C, Strein J, Berrebi A, Sisk JM, Matthews KL, Babb R, Chen G, Lai KM, Huang TT, Olson W, Yancopoulos GD, Stahl N, Frieman MB, Kyratsous CA. Pre- and postexposure efficacy of fully human antibodies against Spike protein in a novel humanized mouse model of MERS-CoV infection. *Proc. Natl. Acad. Sci. U. S. A* 2015;112:8738-8743. PMCID: PMC4507189
- 136. Zhao J, Zhao J, Perlman S. T cell responses are required for protection from clinical disease and for virus clearance in severe acute respiratory syndrome coronavirus-infected mice. *J. Virol.* 2010;84:9318-9325. PMCID: PMC2937604
- 137. Zhao J, Zhao J, Legge K, Perlman S. Age-related increases in PGD(2) expression impair respiratory DC migration, resulting in diminished T cell responses upon respiratory virus infection in mice. *J. Clin. Invest* 2011;121:4921-4930. PMCID: PMC3226008
- 138. Yao Y, Bao L, Deng W, Xu L, Li F, Lv Q, Yu P, Chen T, Xu Y, Zhu H, Yuan J, Gu S, Wei Q, Chen H, Yuen KY, Qin C. An animal model of MERS produced by infection of rhesus macaques with MERS coronavirus. *J. Infect. Dis.* 2014;209:236-242. https://www.ncbi.nlm.nih.gov/pubmed/24218506

## Coronavirus project\_061218

From:	Du, Lanying <ldu@nybc.org></ldu@nybc.org>
То:	Fang Li <lifang@umn.edu>, Perlman, Stanley (stanley-perlman@uiowa.edu) <stanley-perlman@uiowa.edu>, Jiang Zhu (jiang@scripps.edu) <jiang@scripps.edu></jiang@scripps.edu></stanley-perlman@uiowa.edu></lifang@umn.edu>
Sent:	June 12, 2018 11:35:11 AM CDT
Received:	June 12, 2018 11:44:43 AM CDT
Attachments:	0601218 Coronavirus Project.docx
Hi all,	

The attached is the project summary and plan for the next 3 months. Please feel free to make any comments.

Depending on the progress, we could have another meeting in September, 2018.

Best, Lanying

## LIFESAVING INNOVATION SINCE 1964

#### Donate Blood | Volunteer | Support NYBC

This email transmission and any documents, files or previous email messages attached to it may contain information that is confidential or legally privileged. If you are not the intended recipient or a person responsible for delivering this transmission to the intended recipient, you are hereby notified that you must not read this transmission and that any disclosure, copying, printing, distribution or use of this transmission is strictly prohibited. If you have received this transmission in error, please immediately notify the sender by telephone or return email and delete the original transmission and its attachments without reading or saving in any manner.

## 1. 0601218 Coronavirus Project.docx

Type:application/vnd.openxmlformats-officedocument.wordprocessingml.documentSize:17 KB (17,778 bytes)

## Coronavirus project\_MERS-CoV S-RBD sequences

From:	Du, Lanying <ldu@nybc.org></ldu@nybc.org>
То:	Jiang Zhu (jiang@scripps.edu) <jiang@scripps.edu></jiang@scripps.edu>
Cc:	Fang Li <lifang@umn.edu></lifang@umn.edu>
Sent:	June 18, 2018 12:27:41 PM CDT
Received:	June 18, 2018 12:27:48 PM CDT
Attachments:	MERS-CoV spike RBD sequence.docx
Hi Jiang,	



Best, Lanying

# From: Du, Lanying Sent: Tuesday, June 12, 2018 12:35 PM To: Fang Li; Perlman, Stanley (stanley-perlman@uiowa.edu); Jiang Zhu (jiang@scripps.edu) Subject: Coronavirus project\_061218

Hi all,

The attached is the project summary and plan for the next 3 months. Please feel free to make any comments.

Depending on the progress, we could have another meeting in September, 2018.

Best,

Lanying

## LIFESAVING INNOVATION SINCE 1964

Donate Blood | Volunteer | Support NYBC

This email transmission and any documents, files or previous email messages attached to it may contain information that is confidential or legally privileged. If you are not the intended recipient or a person responsible for delivering this transmission to the intended recipient, you are hereby notified that you must not read this transmission and that any disclosure, copying, printing, distribution or use of this transmission is strictly prohibited. If you have received this transmission in error, please immediately notify the sender by telephone or return email and delete the original transmission and its attachments without reading or saving in any manner.

## RE: Coronavirus project\_MERS-CoV S-RBD sequences

From:	Jiang Zhu <jiang@scripps.edu></jiang@scripps.edu>
То:	Du, Lanying <ldu@nybc.org>, Fang Li <lifang@umn.edu></lifang@umn.edu></ldu@nybc.org>
Cc:	Linling He <linling@scripps.edu></linling@scripps.edu>
Sent:	June 18, 2018 1:41:21 PM CDT
Received:	June 18, 2018 1:41:30 PM CDT

Hi Lanying and Fang,

Thanks for sending the sequence. We already made the	. I think the results will come out in a
few days.	

I cc'd Linling on this email. She is in charge of all experimental projects in my lab.

Best regards

Jiang

From: Du, Lanying <LDu@nybc.org>
Sent: Monday, June 18, 2018 10:28 AM
To: Jiang Zhu <jiang@scripps.edu>
Cc: Fang Li <lifang@umn.edu>
Subject: Coronavirus project\_MERS-CoV S-RBD sequences

#### Hi Jiang,

The attached are MERS-CoV spike	sequences for your reference if you want to construct
for both	

Best, Lanying

From: Du, Lanying
Sent: Tuesday, June 12, 2018 12:35 PM
To: Fang Li; Perlman, Stanley (<u>stanley-perlman@uiowa.edu</u>); Jiang Zhu (<u>jiang@scripps.edu</u>)
Subject: Coronavirus project\_061218

Hi all,

The attached is the project summary and plan for the next 3 months. Please feel free to make any comments.

Depending on the progress, we could have another meeting in September, 2018.

Best, Lanying

## LIFESAVING INNOVATION SINCE 1964

#### Donate Blood | Volunteer | Support NYBC

This email transmission and any documents, files or previous email messages attached to it may contain information that is confidential or legally privileged. If you are not the intended recipient or a person responsible for delivering this transmission to the intended recipient, you are hereby notified that you must not read this transmission and that any disclosure, copying, printing, distribution or use of this transmission is strictly prohibited. If you have received this transmission in error, please immediately notify the sender by telephone or return email and delete the original transmission and its attachments without reading or saving in any manner.

## Re: Coronavirus project\_MERS-CoV S-RBD sequences

From: Fo: Cc: Sent: Received: Hi, Dr. Zhu,	Jiang Zhu (jiang@scripps.edu) <jiang@scripps.edu> Fang Li <lifang@umn.edu>, Du, Lanying <ldu@nybc.org> June 18, 2018 2:20:46 PM CDT June 18, 2018 2:21:29 PM CDT</ldu@nybc.org></lifang@umn.edu></jiang@scripps.edu>
Good afternoon! I	Could you please give me your detailed shipping address
o that I can ship t	he plasmid to you?
Thanks very much	! Any question please let me know.
Best,	
On Mon, Jun 18, 2 Hi	2018 at 1:30 PM, Fang Li < <u>lifang@umn.edu</u> > wrote:
Please get in tou	to him.
Thanks, Fang	
On Mon, Jun 18	3, 2018 at 12:27 PM, Du, Lanying < <u>LDu@nybc.org</u> > wrote:
Hi Jiang,	
The attached want to const	
Best,	
Lanying	
To: Fang Li; P	nying /, June 12, 2018 12:35 PM erlman, Stanley ( <u>stanley-perlman@uiowa.edu</u> ); Jiang Zhu ( <u>jiang@scripps.edu</u> ) onavirus project_061218

Hi all,

The attached is the project summary and plan for the next 3 months. Please feel free to make any comments.

Depending on the progress, we could have another meeting in September, 2018.

Best,

Lanying

## LIFESAVING INNOVATION SINCE 1964

#### Donate Blood | Volunteer | Support NYBC

This email transmission and any documents, files or previous email messages attached to it may contain information that is confidential or legally privileged. If you are not the intended recipient or a person responsible for delivering this transmission to the intended recipient, you are hereby notified that you must not read this transmission and that any disclosure, copying, printing, distribution or use of this transmission is strictly prohibited. If you have received this transmission in error, please immediately notify the sender by telephone or return email and delete the original transmission and its attachments without reading or saving in any manner.

Fang Li, Ph.D. Associate Professor Department of Veterinary and Biomedical Sciences University of Minnesota Twin Cities 612-625-6149, <u>lifang@umn.edu</u> <u>http://www.msi.umn.edu/~lifang</u>

## RE: Coronavirus project\_MERS-CoV S-RBD sequences

From:	Du, Lanying <ldu@nybc.org></ldu@nybc.org>
To:	Jiang Zhu <jiang@scripps.edu>, Fang Li <lifang@umn.edu></lifang@umn.edu></jiang@scripps.edu>
Cc:	Linling He <linling@scripps.edu></linling@scripps.edu>
Sent:	June 18, 2018 2:38:40 PM CDT
Received:	June 18, 2018 2:38:47 PM CDT
Liliang	

Hi Jiang,

We have not tested the efficacy of a **second second second**, but we did compare neutralizing activity of several longer and found this one induces the highest neutralizing activity

. Since you have constructed the we could just go ahead to test its neutralizing activity. Once you have it ready, please send some to us, and we can do immunization to compare it with RBD proteins.

Best, Lanying

From: Jiang Zhu [mailto:jiang@scripps.edu]
Sent: Monday, June 18, 2018 2:52 PM
To: Du, Lanying; Fang Li
Cc: Linling He
Subject: RE: Coronavirus project\_MERS-CoV S-RBD sequences

Hi Lanying,

I aligned the sequences and found that the construct we use is a bit shorter than yours.

Don't think it really matters...

## Re: [Viruses] Special Issue "MERS-CoV "- New candidates

From:	Allison Yang/MDPI <allison.yang@mdpi.com></allison.yang@mdpi.com>
To:	Du, Lanying <ldu@nybc.org>, lifang@umn.edu</ldu@nybc.org>
Cc:	viruses@mdpi.com
Sent:	June 20, 2018 9:47:09 PM CDT
Received:	June 20, 2018 9:47:12 PM CDT

Dear Lanying, dear Fang,

Thank you for checking the list and having sent out more invitations. I will follow up with these invitations.

Until now we have ten 'planned papers' for this special issue. Please feel free to invite more potential authors to participate in this project. Hopefully we could get more papers for this special issue.

Thanks for your input.

Best, Allison

On 6/21/2018 12:39 AM, Du, Lanying wrote:

Dear Allison,

We have sent out invitations to four more experts in the field. We did not send emails to other people listed in Sheet 2, who are either invited before and accepted (e.g., Vincent Jacobus Munster, Vincent J. Munster) or not appropriate.

Best regards, Lanying

-----Original Message-----From: Allison Yang/MDPI [mailto:allison.yang@mdpi.com] Sent: Wednesday, June 20, 2018 2:06 AM To: Du, Lanying; lifang@umn.edu Cc: viruses@mdpi.com Subject: [Viruses] Special Issue "MERS-CoV "- New candidates

Dear Lanying, dear Fang,

I have looked for some new experts in MERS-CoV field who might be able to contribute to the special issue. Could you have a look at these candidates in Sheet 2? We will appreciate it if you could consider inviting some people from the list.

Thanks for your consideration. I look forward to hearing from you.

Best, Allison

On 5/28/2018 9:47 PM, Du, Lanying wrote:

Dear Allison,

Thanks for the update. Yes, please send a reminder to the people I invited on May 15..

Best regards, Lanying

From: Allison Yang/MDPI <allison.yang@mdpi.com> Sent: Monday, May 28, 2018 4:50 AM To: Du, Lanying; lifang@umn.edu Cc: liu.6244@osu.edu; viruses@mdpi.com Subject: [Viruses] Special Issue "MERS-CoV "- Status Report

Dear Lanying, dear Fang,

I am sending you the May update on your Special Issue "MERS-CoV".

Please find below the current status of the SI and attached the "planned papers" file.

Submission deadline: 30 November 2018 Published papers: 0 Planned papers: 10

Thank you for contacting 10 authors to contribute to this special issue. I have updated the responses received recently in attached Excel table and would like to share if you got new replies in the past days.

Lanying, I will be glad to send a gentle reminders to the people who you invited on 15 May if you did not hear from them. Fang, would you also consider submitting a manuscript to this issue?

Thank you. Please feel free to let me know if you have any questions.

Best regards,

Allison

[New York Blood Center]<http://www.nybloodcenter.org>

LIFESAVING INNOVATION SINCE 1964

[New York Blood Center]<https://www.facebook.com/newyorkbloodcenter> [New York Blood Center]
<https://twitter.com/NYBloodCenter> [New York Blood Center] <https://instagram.com/newyorkbloodcenter/> [New
York Blood Center] <https://www.youtube.com/user/NewYorkBloodCenter> [New York Blood Center]
<https://www.linkedin.com/company/new-york-blood-center>
Donate Blood<http://www.nybloodcenter.org/donate-blood/> | Volunteer<http://nybloodcenter.org/support-us/volunteer-</pre>

nybc/> | Support NYBC<http://nybloodcenter.org/support-us/financial-contribution/>

This email transmission and any documents, files or previous email messages attached to it may contain information that is confidential or legally privileged. If you are not the intended recipient or a person responsible for delivering this

transmission to the intended recipient, you are hereby notified that you must not read this transmission and that any disclosure, copying, printing, distribution or use of this transmission is strictly prohibited. If you have received this transmission in error, please immediately notify the sender by telephone or return email and delete the original transmission and its attachments without reading or saving in any manner.

## Re: [Viruses] Manuscript ID: viruses-326414 - Pre Peer-Review Approval

From:	Fang Li <lifang@umn.edu></lifang@umn.edu>
To:	Wynne Wang <wynne.wang@mdpi.com>, Viruses Editorial Office <viruses@mdpi.com></viruses@mdpi.com></wynne.wang@mdpi.com>
Cc:	Du, Lanying <ldu@nybc.org></ldu@nybc.org>
Sent:	June 25, 2018 11:52:55 AM CDT
Received:	June 25, 2018 11:52:55 AM CDT

I think it can be sent out for peer review. Thanks.

On Sun, Jun 24, 2018 at 10:40 PM, Allison Yang <<u>allison.yang@mdpi.com</u>> wrote: Dear Lanying, dear Fang,

The paper below is a new submission to Viruses. Could you please check it and give us your opinion as to whether it can be sent for peer-review? I would also like to confirm with you whether this paper is invited by you since Dr. Shibo Jiang is co-author of this paper.

You can find the manuscript file at the following link: http://susy.mdpi.com/user/pre\_decision/process\_form/409478/q081VhkLr3oW

You will see there is a list of recommended reviewers provided by either authors or our in-house editors. If any of these are unsuitable, please click the button "Not suitable for this manuscript" to remove them. It would be of great assistance if you could also suggest any people who would make suitable reviews so that we could get in touch with them.

Manuscript ID: viruses-326414 Type of manuscript: Article Title: A human DPP4-knockin mouse model susceptible to infection by authentic and pseudotyped MERS-CoV Authors: Changfa Fan, Xi Wu, Qiang Liu, Qiangian Li, Susu Liu, Jianjun Lu, Yanwei Yang, Yuan Cao, Weijin Huang, Chunnan Liang, Tianlei Ying, Shibo Jiang, Youchun Wang \* Received: 24 June 2018 E-mails: fancf@nifdc.org.cn, wuxi@nifdc.org.cn, liuqiang@nifdc.org.cn, 980932706@qq.com, liususu@nifdc.org.cn, lujianjun@nifdc.org.cn, yangyanwei@nifdc.org.cn, caoyuan0512@163.com, huangweijin@nifdc.org.cn, chunnan liang@nifdc.org.cn, tlying@fudan.edu.cn, shibojiang@fudan.edu.cn, wangvc@nifdc.org.cn Submitted to section: Animal Viruses, http://www.mdpi.com/journal/viruses/sections/animal viruses MERS-CoV http://www.mdpi.com/journal/viruses/special issues/MERS CoV

Thank you very much for your time, I look forward to hearing from you.

Kind regards, Allison Yang Assistant Editor E-Mail: <u>allison.yang@mdpi.com</u>

MDPI Viruses Editorial Office St. Alban-Anlage 66, 4052 Basel, Switzerland Tel.: +41 61 683 77 34; Fax: +41 61 302 89 18 E-Mail: <u>viruses@mdpi.com</u> <u>http://www.mdpi.com/journal/viruses/</u>

### Re: Coronavirus project\_MERS-CoV S-RBD sequences

From:
To:
Cc:
Sent:
Received:
U'D 71

Jiang Zhu <jiang@scripps.edu>, Linling He <linling@scripps.edu> Fang Li <lifang@umn.edu>, Du, Lanying <LDu@nybc.org> July 2, 2018 11:27:08 PM CDT July 2, 2018 11:27:51 PM CDT

Hi, Dr. Zhu,

Sorry for the late reply. After the discussion with Dr. Li, we are going to send you and Dr. Du the

Thanks a lot! Any question please let me know.

Best,

On Sun, Jul 1, 2018 at 4:07 PM, Jiang Zhu <jiang@scripps.edu> wrote:

Hi

Below is our shipping address:

Dr. Linling He

Scripps Research Institute-California

IMM 306

9365 WAPLES ST STEE

SAN DIEGO, CA 92121

<u>USA</u>

I am also wondering if you can ship us the plasmid of described in the proposal.

Thanks.

Best regards

Jiang Zhu

-----

Associate Professor

Integrative Structural and Computational Biology

Immunology and Microbiology (Joint)

The Scripps Research Institute

10550 N Torrey Pines Rd

La Jolla, CA 92037

Email: jiang@scripps.edu

Phone: 858-784-8157

Fax: 858-784-8720

-----

From: Sent: Monday, June 18, 2018 12:21 PM To: Jiang Zhu <<u>jiang@scripps.edu</u>> Cc: Fang Li <<u>lifang@umn.edu</u>>; Du, Lanying <<u>LDu@nybc.org</u>> Subject: Re: Coronavirus project\_MERS-CoV S-RBD sequences

Hi, Dr. Zhu,

Good afternoon! I'm	from Dr. Fang Li's lab.	We have prepared the	
		Could you please give	me your detailed shipping
address so that I can ship the	to you?		

Thanks very much! Any question please let me know.

Best,

On Mon, Jun 18, 2018 at 1:30 PM, Fang Li <<u>lifang@umn.edu</u>> wrote:

Hi

Thanks,

Fang

On Mon, Jun 18, 2018 at 12:27 PM, Du, Lanying <<u>LDu@nybc.org</u>> wrote:

Hi Jiang,

The attached are want to construct	for both	sequences for your reference if you mutant.
Best,		
Lanying		

From: Du, Lanying
Sent: Tuesday, June 12, 2018 12:35 PM
To: Fang Li; Perlman, Stanley (<u>stanley-perlman@uiowa.edu</u>); Jiang Zhu (<u>jiang@scripps.edu</u>)
Subject: Coronavirus project\_061218

Hi all,

The attached is the project summary and plan for the next 3 months. Please feel free to make any comments.

Depending on the progress, we could have another meeting in September, 2018.

Best,

Lanying

LIFESAVING INNOVATION SINCE 1964



#### Donate Blood | Volunteer | Support NYBC

This email transmission and any documents, files or previous email messages attached to it may contain information that is confidential or legally privileged. If you are not the intended recipient or a person responsible for delivering this transmission to the intended recipient, you are hereby notified that you must not read this transmission and that any disclosure, copying, printing, distribution or use of this transmission is strictly prohibited. If you have received this transmission in error, please immediately notify the sender by telephone or return email and delete the original transmission and its attachments without reading or saving in any manner.

\_\_\_

#### \*\*\*\*\*

#### **Re: Nature review Microbiology**

From:	Fang Li <lifang@umn.edu></lifang@umn.edu>
То:	zlshi <zlshi@wh.iov.cn></zlshi@wh.iov.cn>
Sent:	July 16, 2018 8:31:55 PM CDT
Received:	July 16, 2018 8:31:55 PM CDT

Dear Zhengli,

Could you let me know what I am supposed to do with my section of the manuscript? The editor didn't make any suggestion on my section, and so I am not sure what I need to do with it.

Thanks, Fang

On Sun, Jul 15, 2018 at 10:23 PM, zlshi <<u>zlshi@wh.iov.cn</u>> wrote: Dear Fang, Jie,

The submission deadline of our review is due on 5th August. Can you please send me your section at least 10 days before the submission?

Thank you for your collaboration.

Best regards, Zhengli,

SHI Zhengli, Ph. D
Senior Scientist & Professor
Wuhan Institute of Virology, Chinese Academy of Sciences
44 Xiao Hong Shan
430071 Wuhan, Hubei
China
Tel & Fax: (0086) 27 87197240
Email: <u>zlshi@wh.iov.cn</u>

### Re: Re: Fw: Initial editorial feedback for manuscript NRMICRO-17-293S

From:	石正丽 <zlshi@wh.iov.cn></zlshi@wh.iov.cn>
То:	Fang Li <lifang@umn.edu></lifang@umn.edu>
Sent:	July 17, 2018 7:52:48 PM CDT
Received:	July 17, 2018 7:52:58 PM CDT
I don't have specific plan. and Thanks.	I think you just need to add a paragraph on the interactions between
  原始邮件	

发件人:"Fang Li" <lifang@umn.edu> 发送时间:2018-07-18 00:12:02 (星期三) 收件人: "zlshi@wh.iov.cn" <zlshi@wh.iov.cn> 抄送: 主题: Re: Fw: Initial editorial feedback for manuscript NRMICRO-17-293S

Hi Zhengli,

So should I write a paragraph on the interactions between ? Could you be more specific about the plan?

thanks. Fang

On Mon, Jul 16, 2018 at 8:40 PM, zlshi@wh.iov.cn <zlshi@wh.iov.cn> wrote: Dear Fang,

I forward you again the email from the editor. She asked us to add MERS-CoV progress in the manuscript. Please help us to complete this section. Thanks.

Best regards, Zhengli,

zlshi@wh.iov.cn

From: ursula.hofer1 Date: 2018-06-06 20:36 To: zlshi Subject: Initial editorial feedback for manuscript NRMICRO-17-293S Dear Zenghli,

Manuscript number: NRMICRO-17-293S Title: Genetic evolution and pathogenesis of SARS-related coronaviruses Authors: Zheng-Li Shi, Jie Cui, and Fang Li Submission date for revisions: 9th July 2018

I hope this e-mail finds you well. Below and in the attached edited manuscript, I have provided some initial editorial feedback on your article before peer review. At this stage, my aim is to focus on the overall structure, flow and clarity of the manuscript, so my edits and comments are intended to improve these aspects before the article is seen by referees. Please feel free to

discuss any of the suggested changes with me.

You are above our word limit and the current article is narrower than we had expected, so my suggestion would be to make your article a proper review instead of progress article. Regular reviews can have up to 4500 words in the main text (excluding abstract, boxes, figure legends, tables and references). So, this would give you the space to expand on background information about coronaviruses, which might be helpful for unfamiliar readers, and to also include the origin and evolution of MERS coronavirus. Considering the broad microbiology audience that we have, we felt both points, background information and a broad scope, were important. I've made some suggestions for both the text and the display items in the attached word file.

I would be grateful if you could return a revised version of the article to me by 9th July 2018.

If at any time you think you will be unable to meet this deadline, please contact me at your earliest convenience to discuss a new date.

Please use the following link to upload your revised manuscript:

Thank you very much for all your hard work on this piece so far. Please don't hesitate to contact me if you have any questions or wish to discuss any points in this letter. Finally, I would be very grateful if you could acknowledge receipt of this e-mail and confirm whether you will be able to return your revised draft by the suggested date.

Best wishes, Ursula

Ursula Hofer, MD PhD Chief Editor, Nature Reviews Microbiology <u>4 Crinan Street</u> <u>London</u> <u>N1 9XW</u> <u>e-mail:ursula.hofer1@nature.com</u> tel: +44 (0)20 7014 6648 <u>http://www.nature.com/nrmicro</u>

Follow @NatureRevMicro

This email has been sent through the Springer Nature Tracking System NY-610A-NPG&MTS

Confidentiality Statement:

This e-mail is confidential and subject to copyright. Any unauthorised use or disclosure of its contents is prohibited. If you have received this email in error please notify our Manuscript Tracking System Helpdesk team at <u>http://platformsupport.nature.com</u>.

Details of the confidentiality and pre-publicity policy may be found here <u>http://www.nature.com/authors/policies/confidentiality.html</u>

Privacy Policy | Update Profile

From:	Meng, X.J. <xjmeng@vt.edu></xjmeng@vt.edu>
From: To:	Meng, X.J. <xymeng@vt.edu> Liu, Shan-Lu <li><li><li><li><li><li><li><li></li><li></li><li></li><li></li><li></li><li></li><li></li><li></li><li></li><li></li><li></li><li></li><li></li><li></li><li></li><li></li><li></li><li></li><li></li><li></li><li></li><li></li><li></li><li></li><li></li><li></li><li></li><li></li><li></li><li></li><li></li><li></li><li></li><li></li><li></li><li></li><li></li><li></li><li></li><li></li><li></li><li></li><li></li><li></li><li></li><li></li><li></li><li></li><li></li><li></li><li></li><li></li><li></li><li></li><li></li><li></li><li></li><li></li><li></li><li></li><li></li><li></li><li></li><li></li><li></li><li></li><li></li><li></li><li></li><li></li><li></li><li></li><li></li><li></li><li></li><li></li><li></li><li></li><li></li><li></li><li></li><li></li><li></li><li></li><li></li><li></li><li></li><li></li><li></li><li></li><li></li><li></li><li></li><li></li><li></li><li></li><li></li><li></li><li></li><li></li><li></li><li></li><li></li><li></li><li></li><li></li><li></li><li></li><li></li><li></li><li></li><li></li><li></li><li></li><li></li><li></li><li></li><li></li><li></li><li></li><li></li><li></li><li></li><li></li><li></li><li></li><li></li><li></li><li></li><li></li><li></li><li></li><li></li><li></li><li></li><li></li><li></li><li></li><li></li><li></li><li></li><li></li><li></li><li></li><li></li><li></li><li></li><li></li><li></li><li></li><li></li><li></li><li></li><li></li><li></li><li></li><li></li><li></li><li></li><li></li><li></li><li></li><li></li><li></li><li></li><li></li><li></li><li></li><li></li><li></li><li></li><li></li><li></li><li></li><li></li><li></li><li></li><li></li><li></li><li></li><li></li><li></li><li></li><li></li><li></li><li></li><li></li><li></li><li></li><li></li><li></li><li></li><li></li><li></li><li></li><li></li><li></li><li></li><li></li><li></li><li></li><li></li><li></li><li></li><li></li><li></li><li></li><li></li><li></li><li></li><li></li><li></li><li></li><li></li><li></li><li></li><li></li><li></li><li><!--</td--></li></li></li></li></li></li></li></li></xymeng@vt.edu>
Sent:	July 19, 2018 5:18:34 PM CDT
Poppiyod:	10 2018 5:10:02 PM CDT

Received: July 19, 2018 5:19:02 PM CDT

Dear Shan-Lu: Thanks for your leadership, time and efforts! I recognized quite a few familiar faces in the picture. Sorry that I could not attend this historic meeting (was in Clymer NY at the time). Best, --XJ

\*\*\*\*\*

X.J. Meng, M.D., Ph.D. University Distinguished Professor Department of Biomedical Sciences and Pathobiology Virginia-Maryland College of Veterinary Medicine

Professor of Internal Medicine Department of Internal Medicine Virginia Tech Carilion School of Medicine

"tzhou@mail.nih.gov" <tzhou@mail.nih.gov>, "GCheng@mednet.ucla.edu" <GCheng@mednet.ucla.edu>, "liangy@umn.edu" <liangy@umn.edu>, "rli@vcu.edu" <rli@vcu.edu>, "wma@vet.kstate.edu" <wma@vet.kstate.edu>, "X.J. Meng" <xjmeng@vt.edu>, "Zhijian.Chen@UTSouthwestern.edu" <Zhijian.Chen@UTSouthwestern.edu>, "mluo@gsu.edu" <mluo@gsu.edu>, Yanjin Zhang <zhangyj@umd.edu>, XiaoPing Zhu <xzhu1@umd.edu>, "jqiu@kumc.edu" <jqiu@kumc.edu>, "lijun@uic.edu" <lijun@uic.edu>, "fengwei.bai@usm.edu" <fengwei.bai@usm.edu>, "andyu@iupui.edu" <andyu@iupui.edu>, "Wang, Xiaofeng" <reachxw@vt.edu>, "gluo@uab.edu" <gluo@uab.edu>, "Idu@nybc.org" <Idu@nybc.org>, "hxu@tulane.edu" <hxu@tulane.edu>, "Iiu\_fy@berkeley.edu" shitao.li@okstate.edu"shitao.li@okstate.edu"shitao.li@okstate.edu>, "Shan.lu@umassmed.edu" <Shan.lu@umassmed.edu>, "haihu@UTMB.edu" <haihu@UTMB.edu>, "wenzheho@temple.edu" <wenzheho@temple.edu>, "Qfeng4@central.uh.edu" <Qfeng4@central.uh.edu>, "tang@bio.fsu.edu" <tang@bio.fsu.edu>, "feng.li@sdstate.edu" <feng.li@sdstate.edu>, "ruilu@lsu.edu" <ruilu@lsu.edu>, "sxiang2@unl.edu" <sxiang2@unl.edu>, "qiyi.tang@howard.edu" <qiyi.tang@howard.edu>, "dingsw@ucr.edu" <dingsw@ucr.edu>, "guohua@missouri.edu" <guohua@missouri.edu>, "bling@tulane.edu" <bling@tulane.edu>, "junwang@pharmacy.arizona.edu" <junwang@pharmacy.arizona.edu>, "lifang@umn.edu" <lifang@umn.edu>, "wang518@umd.edu" <wang518@umd.edu>, "gaos8@upmc.edu" <gaos8@upmc.edu>, "pewang@uchc.edu" <pewang@uchc.edu>, "xiangy@uthscsa.edu" <xiangy@uthscsa.edu>, "fzhu@bio.fsu.edu" <fzhu@bio.fsu.edu>, "chen.liang@mcgill.ca" <chen.liang@mcgill.ca>, Lijuan Yuan <lyuan@vt.edu>, "fgao@duke.edu" <fgao@duke.edu>, "wangjw28@163.com" <wangjw28@163.com>, "xfyu1@zju.edu.cn" <xfyu1@zju.edu.cn>, "bzhao@partners.org" <bzhao@partners.org>, "jianw@musc.edu" <jianw@musc.edu>, "zyang@ksu.edu" <zyang@ksu.edu>, "yu.cong@nih.gov" <yu.cong@nih.gov>, "weiming.yuan@usc.edu" <weiming.yuan@usc.edu>, "Zongdi.feng@nationwidechildrens.org" <Zongdi.feng@nationwidechildrens.org>, Jianming Hu <juh13@psu.edu>, "hengx@missouri.edu" <hengx@missouri.edu>, "lsu@med.unc.edu" <lsu@med.unc.edu>, "ywu8@gmu.edu" <ywu8@gmu.edu>, "jwu@whu.edu.cn" <jwu@whu.edu.cn>, "tshuo@uic.edu" <tshuo@uic.edu>, "Shibojiang@fudan.edu.cn" <Shibojiang@fudan.edu.cn>, "sjiang@nybc.org" <sjiang@nybc.org>, "pinwang@usc.edu" <pinwang@usc.edu>, "rzhao@som.umaryland.edu" <rzhao@som.umaryland.edu>, "shuylong@mail.sysu.edu.cn" <shuylong@mail.sysu.edu.cn>, "xuefeng.liu@georgetown.edu" <xuefeng.liu@georgetown.edu>, "yuxingli@som.umaryland.edu" <yuxingli@som.umaryland.edu>, "shixia.wang@umassmed.edu" <shixia.wang@umassmed.edu>, "yhe@ipbcams.ac.cn" <yhe@ipbcams.ac.cn>, "Pinghui.feng@usc.edu" <Pinghui.feng@usc.edu>, "jutao.guo@bblumberg.org" <jutao.guo@bblumberg.org>, "lin.liu@okstate.edu" <lin.liu@okstate.edu>, "hua.zhu@rutgers.edu" <hua.zhu@rutgers.edu>, "Jinhong.chang@bblumberg.org" <Jinhong.chang@bblumberg.org>, "jianzhu1012@gmail.com" <jianzhu1012@gmail.com>, "ronghai@ucr.edu" <ronghai@ucr.edu>, "jun.zhu@nih.gov" <jun.zhu@nih.gov>, "jliu4@uams.edu" <jliu4@uams.edu>, "xiangpeng.kong@med.nyu.edu" <xiangpeng.kong@med.nyu.edu>, "haoquanwu@outlook.com" <haoquanwu@outlook.com>, "Wenjun.liu@defence.gov.au" <Wenjun.liu@defence.gov.au>, "Liang.shan@wustl.edu" <Liang.shan@wustl.edu>, "hliao@duke.edu" <hliao@duke.edu>, "Yuan, Yan" <yuan2@upenn.edu>, "zxing@umn.edu" <zxing@umn.edu>, "hongmin.li@health.ny.gov" <hongmin.li@health.ny.gov>, "pzheng@ihv.umaryland.edu" <pzheng@ihv.umaryland.edu>, "yaliu@ihv.umaryland.edu" <yaliu@ihv.umaryland.edu> Cc: "Liu, Shan-Lu" <liu.6244@osu.edu> Subject: ACVA email list

Dear colleagues,

This is a test for our new mailing list.

Attached please also find a group photo (high resolution – sorry for the large size) of our first meeting held in College Park, Maryland on July 15, 2018. It was unfortunate that many of you were unable to make it. If you want to learn more about the meeting or see more photos, kindly let me know.

Thank you, and hope you all have a great summer.

Shan-Lu Liu

#### **RE: ACVA email list**

From:	Zheng, Zhi-Ming (Thomas) (NIH/NCI) [E] <zhengt@exchange.nih.gov></zhengt@exchange.nih.gov>
From: To:	Liu, Shan-Lu <li>Liu, Shan-Lu <li>Liu, Shan-Lu <li>Liu, Shan-Lu <li>Equation (NIH/VRC) [E] <tzhou@mail.nih.gov>, GCheng@mednet.ucla.edu, liangy@umn.edu, rli@vcu.edu, wma@vet.kstate.edu, xjmeng@vt.edu, Zhijian.Chen@UTSouthwestern.edu, mluo@gsu.edu, zhangyj@umd.edu, xzhu1@umd.edu, jqiu@kumc.edu, lijun@uic.edu, fengwei.bai@usm.edu, andyu@iupui.edu, reachxw@vt.edu, gluo@uab.edu, ldu@nybc.org, hxu@tulane.edu, liu_fy@berkeley.edu, shitao.li@okstate.edu, Shan.lu@umassmed.edu, haihu@UTMB.edu, wenzheho@temple.edu, Qfeng4@central.uh.edu, tang@bio.fsu.edu, feng.li@sdstate.edu, ruilu@lsu.edu, sxiang2@unl.edu, qiyi.tang@howard.edu, dingsw@ucr.edu, guohua@missouri.edu, bling@tulane.edu, junwang@pharmacy.arizona.edu, lifang@umn.edu, wang518@umd.edu, gaos8@upmc.edu, pewang@uchc.edu, xiangy@uthscsa.edu, fzhu@bio.fsu.edu, chen.liang@mcgill.ca, lyuan@vt.edu, fgao@duke.edu, wangjw28@163.com, xfyu1@zju.edu.cn, bzhao@partners.org, jianw@musc.edu, zyang@ksu.edu, Cong, Yu (NIH/NIAID) [C] <yu.cong@nih.gov>, weiming.yuan@usc.edu, Zongdi.feng@nationwidechildrens.org, juh13@psu.edu, hengx@missouri.edu, lsu@med.unc.edu, ywu8@gmu.edu, jwu@whu.edu.cn, tshuo@uic.edu, xuefeng.liu@georgetown.edu, yuxingli@som.umaryland.edu, shixia.wang@umassmed.edu, yhe@ipbcams.ac.cn, Pinghui.feng@usc.edu, jutao.guo@bblumberg.org, jianzhu1012@gmail.com, ronghai@ucr.edu, Zhu, Jun (NIH/NHLBI) [E] <jun.zhu@nih.gov>, jiiu4@uams.edu, xiangpeng.kong@med.nyu.edu, haoquanwu@outlook.com,</jun.zhu@nih.gov></yu.cong@nih.gov></tzhou@mail.nih.gov></li></li></li></li>
	Wenjun.liu@defence.gov.au, Liang.shan@wustl.edu, hliao@duke.edu, Yuan, Yan <yuan2@upenn.edu>, zxing@umn.edu, hongmin.li@health.ny.gov, pzheng@ihv.umaryland.edu, yaliu@ihv.umaryland.edu</yuan2@upenn.edu>
Sent:	July 19, 2018 6:08:53 PM CDT
Received:	July 19, 2018 6:09:17 PM CDT

Many thanks for this great gathering to everyone. Shan-Lu, this email works for me and thank you and Tongqing for the photo. I have downloaded and saved it in a secured folder. Due to NIH regulation on the massive email messages, please use my private email at <u>zhengzhiming4@gmail.com</u> for any future contact.

Looking forward to seeing many upcoming SCBA-ACVA Virology gathering and scientific events!

Cheers,

Zhi-Ming

Zhi-Ming Zheng, MD., Ph.D. Senior Investigator and Chief Tumor Virus RNA Biology Section RNA Biology Laboratory Center for Cancer Research National Cancer Institute National Institutes of Health

Bldg. 560, Rm. 11-86 Frederick, MD 21702 Tel. 301-846-7634 (O) Fax. 301-846-6846 Email: <u>zhengt@exchange.nih.gov</u> Website: <u>https://ccr.cancer.gov/zhi-ming-zheng</u> From: Liu, Shan-Lu [mailto:liu.6244@osu.edu] Sent: Thursday, July 19, 2018 12:54 PM

To: Zheng, Zhi-Ming (Thomas) (NIH/NCI) [E] <zhengt@exchange.nih.gov>; haitguo@iupui.edu; Zhou, Tongqing (NIH/VRC) [E] <tzhou@mail.nih.gov>; GCheng@mednet.ucla.edu; liangy@umn.edu; rli@vcu.edu; wma@vet.kstate.edu; xjmeng@vt.edu; Zhijian.Chen@UTSouthwestern.edu; mluo@gsu.edu; zhangyj@umd.edu; xzhu1@umd.edu; jqiu@kumc.edu; lijun@uic.edu; fengwei.bai@usm.edu; andyu@iupui.edu; reachxw@vt.edu; gluo@uab.edu; ldu@nybc.org; hxu@tulane.edu; liu\_fy@berkeley.edu; shitao.li@okstate.edu; Shan.lu@umassmed.edu; haihu@UTMB.edu; wenzheho@temple.edu; Qfeng4@central.uh.edu; tang@bio.fsu.edu; feng.li@sdstate.edu; ruilu@lsu.edu; sxiang2@unl.edu; qiyi.tang@howard.edu; dingsw@ucr.edu; guohua@missouri.edu; bling@tulane.edu; junwang@pharmacy.arizona.edu; lifang@umn.edu; wang518@umd.edu; gaos8@upmc.edu; pewang@uchc.edu; xiangy@uthscsa.edu; fzhu@bio.fsu.edu; chen.liang@mcgill.ca; lyuan@vt.edu; fgao@duke.edu; wangjw28@163.com; xfyu1@zju.edu.cn; bzhao@partners.org; jianw@musc.edu; zyang@ksu.edu; Cong, Yu (NIH/NIAID) [C] <yu.cong@nih.gov>; weiming.yuan@usc.edu; Zongdi.feng@nationwidechildrens.org; juh13@psu.edu; hengx@missouri.edu; lsu@med.unc.edu; ywu8@gmu.edu; jwu@whu.edu.cn; tshuo@uic.edu; Shibojiang@fudan.edu.cn; sjiang@nybc.org; pinwang@usc.edu; rzhao@som.umaryland.edu; shuylong@mail.sysu.edu.cn; xuefeng.liu@georgetown.edu; yuxingli@som.umaryland.edu; shixia.wang@umassmed.edu; yhe@ipbcams.ac.cn; Pinghui.feng@usc.edu; jutao.guo@bblumberg.org; lin.liu@okstate.edu; hua.zhu@rutgers.edu; Jinhong.chang@bblumberg.org; jianzhu1012@gmail.com; ronghai@ucr.edu; Zhu, Jun (NIH/NHLBI) [E] <jun.zhu@nih.gov>; jliu4@uams.edu; xiangpeng.kong@med.nyu.edu; haoquanwu@outlook.com; Wenjun.liu@defence.gov.au; Liang.shan@wustl.edu; hliao@duke.edu; Yuan, Yan <yuan2@upenn.edu>; zxing@umn.edu; hongmin.li@health.ny.gov; pzheng@ihv.umaryland.edu; yaliu@ihv.umaryland.edu Cc: Liu, Shan-Lu <liu.6244@osu.edu> Subject: ACVA email list

Dear colleagues,

This is a test for our new mailing list.

Attached please also find a group photo (high resolution – sorry for the large size) of our first meeting held in College Park, Maryland on July 15, 2018. It was unfortunate that many of you were unable to make it. If you want to learn more about the meeting or see more photos, kindly let me know.

Thank you, and hope you all have a great summer.

Shan-Lu Liu

### **RE: ACVA email list**

From:	Lu, Shan <shan.lu@umassmed.edu></shan.lu@umassmed.edu>
To:	Liu, Shan-Lu <li>Liu, Shan-Lu (liu.6244@osu.edu&gt;, zhengt@exchange.nih.gov, haitguo@iupui.edu, tzhou@mail.nih.gov, GCheng@mednet.ucla.edu, liangy@umn.edu, rli@vcu.edu, wma@vet.kstate.edu, xjmeng@vt.edu, Zhijian.Chen@UTSouthwestern.edu, mluo@gsu.edu, zhangyj@umd.edu, xzhu1@umd.edu, jqiu@kumc.edu, lijun@uic.edu, fengwei.bai@usm.edu, andyu@iupui.edu, reachxw@vt.edu, gluo@uab.edu, ldu@nybc.org, hxu@tulane.edu, liu_fy@berkeley.edu, shitao.li@okstate.edu, haihu@UTMB.edu, wenzheho@temple.edu, Qfeng4@central.uh.edu, tang@bio.fsu.edu, feng.li@sdstate.edu, ruilu@lsu.edu, sxiang2@unl.edu, qiyi.tang@howard.edu, dingsw@ucr.edu, guohua@missouri.edu, bling@tulane.edu, junwang@pharmacy.arizona.edu, lifang@umn.edu, wang518@umd.edu, gaos8@upmc.edu, pewang@uchc.edu, xiangy@uthscsa.edu, fzhu@bio.fsu.edu, chen.liang@mcgill.ca, lyuan@vt.edu, fgao@duke.edu, wangjw28@163.com, xfyu1@zju.edu.cn, bzhao@partners.org, jianw@musc.edu, zyang@ksu.edu, yu.cong@nih.gov, weiming.yuan@usc.edu, Zongdi.feng@nationwidechildrens.org, juh13@psu.edu, hengx@missouri.edu, lsu@med.unc.edu, ywu8@gmu.edu, jwu@whu.edu.cn, tshuo@uic.edu, Shibojiang@fudan.edu.edu, sujang@nybc.org, pinwang@usc.edu, zuefeng.liu@georgetown.edu, yuxingli@som.umaryland.edu, Wang, Shixia <shixia <shixia wang@umassmed.edu="">, yhe@ipbcams.ac.cn, Pinghui.feng@usc.edu, jutao.guo@bblumberg.org, jianzhu1012@gmail.com, ronghai@ucr.edu, jun.zhu@nih.gov, jliu4@uams.edu, xiangpeng.kong@med.nyu.edu, haoquanwu@outlook.com, Wenjun.liu@defence.gov.au, Liang.shan@wustl.edu, hliao@duke.edu, Yuan, Yan <yuan2@upenn.edu>, zxing@umn.edu, hongmin.li@health.ny.gov, pzheng@ihv.umaryland.edu, yaliu@ihv.umaryland.edu</yuan2@upenn.edu></shixia></shixia </li>
Sent:	July 19, 2018 6:26:33 PM CDT
Received:	July 19, 2018 6:27:33 PM CDT
Chan Lu Liu	

Shan-Lu Liu,

Thanks for the nice photo!

I wonder if you can try to label on who is who. Typically, you copy the picture but only keep each person's shape but no details. Then add a number to each person. On the side, indicate who has what number. Just for your reference.

Best.

Shan

From: Liu, Shan-Lu <liu.6244@osu.edu>

Sent: Thursday, July 19, 2018 12:54 PM

To: zhengt@exchange.nih.gov; haitguo@iupui.edu; tzhou@mail.nih.gov; GCheng@mednet.ucla.edu; liangy@umn.edu; rli@vcu.edu; wma@vet.kstate.edu; xjmeng@vt.edu; Zhijian.Chen@UTSouthwestern.edu; mluo@gsu.edu; zhangyj@umd.edu; xzhu1@umd.edu; jqiu@kumc.edu; lijun@uic.edu; fengwei.bai@usm.edu; andyu@iupui.edu; reachxw@vt.edu; gluo@uab.edu; ldu@nybc.org; hxu@tulane.edu; liu\_fy@berkeley.edu; shitao.li@okstate.edu; Lu, Shan <Shan.Lu@umassmed.edu>; haihu@UTMB.edu; wenzheho@temple.edu; Qfeng4@central.uh.edu; tang@bio.fsu.edu; feng.li@sdstate.edu; ruilu@lsu.edu; sxiang2@unl.edu; qiyi.tang@howard.edu; dingsw@ucr.edu; guohua@missouri.edu; bling@tulane.edu; junwang@pharmacy.arizona.edu; lifang@umn.edu; wang518@umd.edu; gaos8@upmc.edu; pewang@uchc.edu; xiangy@uthscsa.edu; fzhu@bio.fsu.edu; chen.liang@mcgill.ca; lyuan@vt.edu; fgao@duke.edu; wangjw28@163.com; xfyu1@zju.edu.cn; bzhao@partners.org; jianw@musc.edu; zyang@ksu.edu; yu.cong@nih.gov; weiming.yuan@usc.edu; Zongdi.feng@nationwidechildrens.org; juh13@psu.edu; hengx@missouri.edu; Isu@med.unc.edu; ywu8@gmu.edu; jwu@whu.edu.cn; tshuo@uic.edu; Shibojiang@fudan.edu.cn; sjiang@nybc.org; pinwang@usc.edu; rzhao@som.umaryland.edu; shuylong@mail.sysu.edu.cn; xuefeng.liu@georgetown.edu; yuxingli@som.umaryland.edu; Wang, Shixia <Shixia.Wang@umassmed.edu>; yhe@ipbcams.ac.cn; Pinghui.feng@usc.edu; jutao.guo@bblumberg.org; lin.liu@okstate.edu; hua.zhu@rutgers.edu; Jinhong.chang@bblumberg.org; jianzhu1012@gmail.com; ronghai@ucr.edu; jun.zhu@nih.gov; jliu4@uams.edu; xiangpeng.kong@med.nyu.edu; haoquanwu@outlook.com; Wenjun.liu@defence.gov.au; Liang.shan@wustl.edu; hliao@duke.edu; Yuan, Yan <yuan2@upenn.edu>; zxing@umn.edu; hongmin.li@health.ny.gov; pzheng@ihv.umaryland.edu; yaliu@ihv.umaryland.edu
Cc: Liu, Shan-Lu <liu.6244@osu.edu>
Subject: ACVA email list

Dear colleagues,

This is a test for our new mailing list.

Attached please also find a group photo (high resolution – sorry for the large size) of our first meeting held in College Park, Maryland on July 15, 2018. It was unfortunate that many of you were unable to make it. If you want to learn more about the meeting or see more photos, kindly let me know.

Thank you, and hope you all have a great summer.

Shan-Lu Liu

From:	Zhi-Ming Zheng <zhengzhiming4@gmail.com></zhengzhiming4@gmail.com>
То:	
To: Cc:	Liu, Shan-Lu <li>lui.6244@osu.edu&gt; GCheng@mednet.ucla.edu, Jinhong.chang@bblumberg.org, Liang.shan@wustl.edu, Pinghui.feng@usc.edu, Qfeng4@central.uh.edu, Shan.lu@umassmed.edu, Shibojiang@fudan.edu.cn, Wenjun.liu@defence.gov.au, Zhijian.Chen@UTSouthwestern.edu <zhijjan.chen@utsouthwestern.edu>, Zongdi.feng@nationwidechildrens.org, andyu@iupui.edu, bling@tulane.edu, bzhao@partners.org, chen.liang@mcgill.ca, dingsw@ucr.edu, feng.li@sdstate.edu, fengwei.bai@usm.edu, fgao@duke.edu, fzhu@bio.fsu.edu, gaos8@upmc.edu, gluo@uab.edu, guohua@missouri.edu, haihu@UTMB.edu <haihu@utmb.edu>, haitguo@iupui.edu, haoquanwu@outlook.com, hengx@missouri.edu, hliao@duke.edu, jianw@musc.edu, jianzhu1012@gmail.com, jliu4@uams.edu, jqiu@kumc.edu, ju- tao.guo@bblumberg.org, juh13@psu.edu, juu.zhu@nih.gov, junwang@pharmacy.arizona.edu, jwu@whu.edu.cn, jxw103@case.edu, ldu@nybc.org, liangy@umn.edu, lifang@umn.edu, lijun@uic.edu, in.liu@okstate.edu, liu_fy@berkeley.edu, lsu@med.unc.edu, lyuan@vt.edu, mluo@gsu.edu, pewang@uchc.edu, pinwang@usc.edu, pzheng@ihv.umaryland.edu, qiyi.tang@howard.edu, reachxw@vt.edu, rli@vcu.edu, ronghai@ucr.edu, ruilu@lsu.edu, rzhao@som.umaryland.edu, shitao.li@okstate.edu, shixia.wang@umassmed.edu, shitao.li@okstate.edu, shixia.wang@umassmed.edu, wangjw28@163.com, weiming.yuan@usc.edu, wenzheho@temple.edu, wima@ksu.edu, xfvu1@zju.edu.cn, xiangguo.qiu@canada.ca, xiangpeng.kong@med.nyu.edu, xiang@uthscsa.edu, xjmeng@vt.edu, xuefeng.liu@georgetown.edu, xzhu1@umd.edu, yaliu@ihv.umaryland.edu, xuefeng.liu@georgetown.edu, xzhu1@umd.edu, yaliu@ihv.umaryland.edu, yhe@ipbcams.ac.cn, yu.cong@nih.gov, yuan2@upenn.edu,</haihu@utmb.edu></zhijjan.chen@utsouthwestern.edu></li>
	yuxingli@som.umaryland.edu, ywu8@gmu.edu, zhangyj@umd.edu, zxing@umn.edu, zyang@ksu.edu
Sent:	July 19, 2018 7:17:40 PM CDT
Received:	July 19, 2018 7:17:53 PM CDT
Thanks! I got it!	

Zhu-Ming

On Thu, Jul 19, 2018 at 7:34 PM Liu, Shan-Lu <<u>liu.6244@osu.edu</u>> wrote:

XJ: thank you for your kind word. We appreciate you and everybody's input, help and support. Hope to see you next time.

Zhi-Ming: I have modified your email address and used it in this new email. Hope it works.

Others: I have corrected or modified the email address of several others as per requests. Feel free to contact me if you have questions or concerns.

Shan-Lu



Shan-Lu Liu, M.D., Ph.D.

Professor

Director, Viruses and Emerging Pathogens Program

Infectious Diseases Institute

Center for Retrovirus Research

Department of Veterinary Biosciences, Microbial Infection and Immunity, and Microbiology

The Ohio State University

1900 Coffey Rd, Room 480 VMAB

Columbus, Ohio 43210

Phone: (614) 292-8690

Fax: (614) 292-6473

Email: liu.6244@osu.edu; shan-lu.liu@osumc.edu

From: "Meng, X.J." <<u>xjmeng@vt.edu</u>>

Date: Thursday, July 19, 2018 at 6:18 PM

To: Shan-Lu Liu <<u>liu.6244@osu.edu</u>>, "<u>zhengt@exchange.nih.gov</u>" <<u>zhengt@exchange.nih.gov</u>>, "haitguo@iupui.edu" <haitguo@iupui.edu>, "tzhou@mail.nih.gov" <tzhou@mail.nih.gov>, "GCheng@mednet.ucla.edu" <GCheng@mednet.ucla.edu>, "liangy@umn.edu" liangy@umn.edu>, "rli@vcu.edu" <rli@vcu.edu>, "wma@vet.kstate.edu" <wma@vet.kstate.edu>, Zhijian Chen <Zhijian.Chen@UTSouthwestern.edu>, "mluo@gsu.edu" <mluo@gsu.edu>, "zhangyj@umd.edu" <zhangyj@umd.edu>, "xzhu1@umd.edu" <xzhu1@umd.edu>, Jianming Qiu <jqiu@kumc.edu>, "lijun@uic.edu" <lijun@uic.edu>, "fengwei.bai@usm.edu" <fengwei.bai@usm.edu>, "andyu@iupui.edu" <andyu@iupui.edu>, "Wang, Xiaofeng" <reachxw@vt.edu>, "gluo@uab.edu" <gluo@uab.edu>, "ldu@nybc.org" <ldu@nybc.org>, "hxu@tulane.edu" <hxu@tulane.edu>, "liu fy@berkeley.edu" <u>liu fy@berkeley.edu</u>>, "<u>shitao.li@okstate.edu</u>" <<u>shitao.li@okstate.edu</u>>, "<u>Shan.lu@umassmed.edu</u>" <<u>Shan.lu@umassmed.edu</u>>, "haihu@UTMB.edu" <haihu@UTMB.edu>, "wenzheho@temple.edu" <wenzheho@temple.edu>, "Qfeng4@central.uh.edu" <Qfeng4@central.uh.edu>, "tang@bio.fsu.edu" <tang@bio.fsu.edu>, "feng.li@sdstate.edu" <feng.li@sdstate.edu>, "ruilu@lsu.edu" <ruilu@lsu.edu>, Shi-Hua Xiang <<u>sxiang2@unl.edu</u>>, "<u>qiyi.tang@howard.edu</u>" <<u>qiyi.tang@howard.edu</u>>, "dingsw@ucr.edu" <dingsw@ucr.edu>, "guohua@missouri.edu" <guohua@missouri.edu>, "<u>bling@tulane.edu</u>" <<u>bling@tulane.edu</u>>, "junwang@pharmacy.arizona.edu" <junwang@pharmacy.arizona.edu>, "lifang@umn.edu" <lifang@umn.edu>, "wang518@umd.edu" <wang518@umd.edu>, "gaos8@upmc.edu" <gaos8@upmc.edu>, "pewang@uchc.edu" ewang@uchc.edu>, "xiangy@uthscsa.edu" <xiangy@uthscsa.edu>, "fzhu@bio.fsu.edu" <fzhu@bio.fsu.edu>, chen liang <chen.liang@mcgill.ca>, "Yuan, Lijuan" <lyuan@vt.edu>, "fgao@duke.edu" <fgao@duke.edu>, "wangjw28@163.com" <wangjw28@163.com>, "xfyu1@zju.edu.cn" <xfyu1@zju.edu.cn>, "bzhao@partners.org" <bzhao@partners.org>, "jianw@musc.edu" <jianw@musc.edu>, "zyang@ksu.edu" <zyang@ksu.edu>, "yu.cong@nih.gov" <vu.cong@nih.gov>, "weiming.yuan@usc.edu" <weiming.yuan@usc.edu>,

"Zongdi.feng@nationwidechildrens.org" <Zongdi.feng@nationwidechildrens.org>, Jianming Hu <juh13@psu.edu>, "hengx@missouri.edu" <hengx@missouri.edu>, "lsu@med.unc.edu" su@med.unc.edu>, "ywu8@gmu.edu" <ywu8@gmu.edu>, "jwu@whu.edu.cn" <jwu@whu.edu.cn>, "tshuo@uic.edu" <tshuo@uic.edu>, Jiang Shibo <<u>Shibojiang@fudan.edu.cn</u>>, "<u>sjiang@nybc.org</u>" <sjiang@nybc.org>, "pinwang@usc.edu" <pinwang@usc.edu>, "rzhao@som.umaryland.edu" <rr>hao@som.umaryland.edu>, "shuylong@mail.sysu.edu.cn" <shuylong@mail.sysu.edu.cn>, "xuefeng.liu@georgetown.edu" <xuefeng.liu@georgetown.edu>, "yuxingli@som.umaryland.edu" <yuxingli@som.umaryland.edu>, "shixia.wang@umassmed.edu" <shixia.wang@umassmed.edu>, "yhe@ipbcams.ac.cn" <yhe@ipbcams.ac.cn>, "Pinghui.feng@usc.edu" <Pinghui.feng@usc.edu>, "jutao.guo@bblumberg.org" <jutao.guo@bblumberg.org>, "lin.liu@okstate.edu" <lin.liu@okstate.edu>, "hua.zhu@rutgers.edu" <hua.zhu@rutgers.edu>, "Jinhong.chang@bblumberg.org" <Jinhong.chang@bblumberg.org>, "jianzhu1012@gmail.com" <jianzhu1012@gmail.com>, "ronghai@ucr.edu" <ronghai@ucr.edu>, "jun.zhu@nih.gov" <jun.zhu@nih.gov>, "jliu4@uams.edu" <jliu4@uams.edu>, "xiangpeng.kong@med.nyu.edu" <xiangpeng.kong@med.nyu.edu>, "haoquanwu@outlook.com" <haoquanwu@outlook.com>, Jenna Liu <Wenjun.liu@defence.gov.au>, "Liang.shan@wustl.edu" <Liang.shan@wustl.edu>, "hliao@duke.edu" <hliao@duke.edu>, "Yuan, Yan" <yuan2@upenn.edu>, Zheng Xing <zxing@umn.edu>, "hongmin.li@health.ny.gov" <hongmin.li@health.ny.gov>, "pzheng@ihv.umaryland.edu" <pzheng@ihv.umaryland.edu>, "yaliu@ihv.umaryland.edu" <yaliu@ihv.umaryland.edu> Subject: Re: ACVA email list

Dear Shan-Lu: Thanks for your leadership, time and efforts! I recognized quite a few familiar faces in the picture. Sorry that I could not attend this historic meeting (was in Clymer NY at the time). Best, --XJ

\*\*\*\*\*

X.J. Meng, M.D., Ph.D.

University Distinguished Professor

Department of Biomedical Sciences and Pathobiology

Virginia-Maryland College of Veterinary Medicine

Professor of Internal Medicine

Department of Internal Medicine

Virginia Tech Carilion School of Medicine

Virginia Polytechnic Institute and State University

1981 Kraft Drive

Blacksburg, Virginia 24061-0913

Phone: 540-231-6912

E-mail: <u>xjmeng@vt.edu</u>

\*\*\*\*\*\*

#### From: "Liu, Shan-Lu" <<u>liu.6244@osu.edu</u>>

Date: Thursday, July 19, 2018 at 12:56 PM To: Zhi-Ming Zheng <zhengt@exchange.nih.gov>, "haitguo@iupui.edu" <haitguo@iupui.edu>, "tzhou@mail.nih.gov" <tzhou@mail.nih.gov>, "GCheng@mednet.ucla.edu" <GCheng@mednet.ucla.edu>, "liangy@umn.edu" liangy@umn.edu>, "rli@vcu.edu" <rli@vcu.edu>, "wma@vet.kstate.edu" <wma@vet.kstate.edu>, "X.J. Meng" <xjmeng@vt.edu>, "Zhijian.Chen@UTSouthwestern.edu" <Zhijian.Chen@UTSouthwestern.edu>, "mluo@gsu.edu" <<u>mluo@gsu.edu</u>>, Yanjin Zhang <<u>zhangyj@umd.edu</u>>, XiaoPing Zhu <<u>xzhu1@umd.edu</u>>, "jqiu@kumc.edu" <jqiu@kumc.edu>, "lijun@uic.edu" <lijun@uic.edu>, "fengwei.bai@usm.edu" <fengwei.bai@usm.edu>, "andyu@iupui.edu" <andyu@iupui.edu>, "Wang, Xiaofeng" <reachxw@vt.edu>, "gluo@uab.edu" <gluo@uab.edu>, "ldu@nybc.org" <ldu@nybc.org>, "hxu@tulane.edu" <hxu@tulane.edu>, "liu fy@berkeley.edu" <liu fy@berkeley.edu>, "shitao.li@okstate.edu" <shitao.li@okstate.edu>, "Shan.lu@umassmed.edu" <Shan.lu@umassmed.edu>, "haihu@UTMB.edu" <haihu@UTMB.edu>, "wenzheho@temple.edu" <wenzheho@temple.edu>, "Qfeng4@central.uh.edu" <Qfeng4@central.uh.edu>, "tang@bio.fsu.edu" <tang@bio.fsu.edu>, "feng.li@sdstate.edu" <feng.li@sdstate.edu>, "ruilu@lsu.edu" <ruilu@lsu.edu>, "sxiang2@unl.edu" <sxiang2@unl.edu>, "givi.tang@howard.edu" <givi.tang@howard.edu>, "dingsw@ucr.edu" <dingsw@ucr.edu>, "guohua@missouri.edu" <guohua@missouri.edu>, "bling@tulane.edu" <br/><br/>bling@tulane.edu>, "junwang@pharmacy.arizona.edu" <junwang@pharmacy.arizona.edu>, "lifang@umn.edu" <lifang@umn.edu>, "wang518@umd.edu" <wang518@umd.edu>, "gaos8@upmc.edu" <gaos8@upmc.edu>, "pewang@uchc.edu" <pewang@uchc.edu>. "xiangy@uthscsa.edu" <xiangy@uthscsa.edu>, "fzhu@bio.fsu.edu" <fzhu@bio.fsu.edu>, "chen.liang@mcgill.ca" <chen.liang@mcgill.ca>, Lijuan Yuan <lyuan@vt.edu>, "fgao@duke.edu" <fgao@duke.edu>, "wangjw28@163.com" <wangjw28@163.com>, "xfyu1@zju.edu.cn" <xfyu1@zju.edu.cn>, "bzhao@partners.org" <bzhao@partners.org>, "jianw@musc.edu" <jianw@musc.edu>, "zyang@ksu.edu" <zyang@ksu.edu>, "yu.cong@nih.gov" <yu.cong@nih.gov>, "weiming.yuan@usc.edu" <weiming.yuan@usc.edu>, "Zongdi.feng@nationwidechildrens.org" <Zongdi.feng@nationwidechildrens.org>. Jianming Hu <iuh13@psu.edu>, "hengx@missouri.edu" <hengx@missouri.edu>, "lsu@med.unc.edu" <lsu@med.unc.edu>, "ywu8@gmu.edu" <ywu8@gmu.edu>, "jwu@whu.edu.cn" <jwu@whu.edu.cn>, "tshuo@uic.edu" <tshuo@uic.edu>, "Shibojiang@fudan.edu.cn" <Shibojiang@fudan.edu.cn>, "sjiang@nybc.org" <sjiang@nybc.org>, "pinwang@usc.edu" <pinwang@usc.edu>, "rzhao@som.umaryland.edu" <rzhao@som.umaryland.edu>, "shuylong@mail.sysu.edu.cn" <shuylong@mail.sysu.edu.cn>, "xuefeng.liu@georgetown.edu" <xuefeng.liu@georgetown.edu>, "yuxingli@som.umaryland.edu" <yuxingli@som.umaryland.edu>, "shixia.wang@umassmed.edu" <shixia.wang@umassmed.edu>, "yhe@ipbcams.ac.cn" <vhe@ipbcams.ac.cn>. "Pinghui.feng@usc.edu" <Pinghui.feng@usc.edu>. "jutao.guo@bblumberg.org" <jutao.guo@bblumberg.org>, "lin.liu@okstate.edu" <lin.liu@okstate.edu>, "hua.zhu@rutgers.edu" <hua.zhu@rutgers.edu>, "Jinhong.chang@bblumberg.org" <Jinhong.chang@bblumberg.org>, "jianzhu1012@gmail.com" <jianzhu1012@gmail.com>, "ronghai@ucr.edu" <ronghai@ucr.edu>, "jun.zhu@nih.gov" <jun.zhu@nih.gov>, "jliu4@uams.edu" <jliu4@uams.edu>, "xiangpeng.kong@med.nyu.edu" <xiangpeng.kong@med.nyu.edu>, "haoquanwu@outlook.com" <haoquanwu@outlook.com>, "Wenjun.liu@defence.gov.au" <Wenjun.liu@defence.gov.au>, "Liang.shan@wustl.edu" <Liang.shan@wustl.edu>, "hliao@duke.edu" <hliao@duke.edu>, "Yuan, Yan" <yuan2@upenn.edu>, "zxing@umn.edu" <zxing@umn.edu>, "hongmin.li@health.ny.gov" <hongmin.li@health.ny.gov>, "pzheng@ihv.umaryland.edu" <pzheng@ihv.umaryland.edu>, "yaliu@ihv.umaryland.edu" <yaliu@ihv.umaryland.edu> Cc: "Liu, Shan-Lu" <liu.6244@osu.edu> Subject: ACVA email list

Dear colleagues,

This is a test for our new mailing list.

Attached please also find a group photo (high resolution – sorry for the large size) of our first meeting held in College Park, Maryland on July 15, 2018. It was unfortunate that many of you were unable to make it. If you want to learn more about the meeting or see more photos, kindly let me know.

Thank you, and hope you all have a great summer.

Shan-Lu Liu

From:	wenzheho <wenzheho@temple.edu></wenzheho@temple.edu>
To: Cc:	Liu, Shan-Lu <li>Liu, Shan-Lu <li>Liu, Shan-Lu <li>Liu, Shan-Lu <li>Liu, Shan-Lu <li>Liu, Shan-Lu <li>Lua, edu, liangy@umn.edu, tzhou@mail.nih.gov, GCheng@mednet.ucla.edu, liangy@umn.edu, rli@vcu.edu, wjma@ksu.edu, xjmeng@vt.edu, Zhijian.Chen@UTSouthwestern.edu, mluo@gsu.edu, zhangyj@umd.edu, xzhu1@umd.edu, jqiu@kumc.edu, lijun@uic.edu, fengwei.bai@usm.edu, andyu@iupui.edu, reachxw@vt.edu, gluo@uab.edu, ldu@nybc.org, hxu@tulane.edu, liu_fy@berkeley.edu, shitao.li@okstate.edu, Shan.lu@umassmed.edu, haihu@UTMB.edu, Qfeng4@central.uh.edu, tang@bio.fsu.edu, feng.li@sdstate.edu, ruilu@lsu.edu, sxiang2@unl.edu, qiyi.tang@howard.edu, dingsw@ucr.edu, guohua@missouri.edu, bling@tulane.edu, junwang@pharmacy.arizona.edu, lifang@umn.edu, wang518@umd.edu, gaos8@upmc.edu, pewang@uchc.edu, xiangy@uthscsa.edu, fzhu@bio.fsu.edu, chen.liang@mcgill.ca, lyuan@vt.edu, fgao@duke.edu, wangjw28@163.com, xfyu1@zju.edu.cn, bzhao@partners.org, jianw@musc.edu, zyang@ksu.edu, yu.cong@nih.gov, weiming.yuan@usc.edu, Zongdi.feng@nationwidechildrens.org, juh13@psu.edu, hengx@missouri.edu, lsu@med.unc.edu, ywu8@gmu.edu, jwu@whu.edu.cn, tshuo@uic.edu, Shibojiang@fudan.edu.cn, sjiang@nybc.org, pinwang@usc.edu, rzhao@som.umaryland.edu, shuylong@mail.sysu.edu.cn, xuefeng.liu@georgetown.edu, yuxingli@som.umaryland.edu, shixia.wang@umassmed.edu, yhe@ipbcams.ac.cn, Pinghui.feng@usc.edu, ju- tao.guo@bblumberg.org, lin.liu@okstate.edu, hua.zhu@rutgers.edu, Jinhong.chang@bblumberg.org, jianzhu1012@gmail.com, ronghai@ucr.edu, jun.zhu@nih.gov, jliu4@uams.edu, xiangpeng.kong@med.nyu.edu, haoquanwu@outlook.com, Wenjun.liu@defence.gov.au, Liang.shan@wustl.edu, hliao@duke.edu, yuan2@upenn.edu, zxing@umn.edu, hongmin.li@health.ny.gov, pzheng@ihv.umaryland.edu,</li></li></li></li></li></li>
-	yaliu@ihv.umaryland.edu, jxw103@case.edu, xiangguo.qiu@canada.ca
Sent:	July 19, 2018 7:36:09 PM CDT
Received:	July 19, 2018 7:38:19 PM CDT
Thanks!	

Sent from my iPhone

On Jul 19, 2018, at 4:40 PM, Liu, Shan-Lu <<u>liu.6244@osu.edu</u>> wrote:

All,

A quick note - from now on, please use this new email list if you want to write or reply to all – some email addresses have been modified or corrected thus updated.

Thank you.

Shan-Lu

### Re: Re: Initial editorial feedback for manuscript NRMICRO-17-293S

From:	zlshi <zlshi@wh.iov.cn></zlshi@wh.iov.cn>
To:	lifang <lifang@umn.edu></lifang@umn.edu>
Sent:	July 24, 2018 9:28:43 PM CDT
Received:	July 24, 2018 9:28:57 PM CDT

Sure. I'll forward your email to the committe organizers.

SHI Zhengli, Ph. D Senior Scientist & Professor Wuhan Institute of Virology, Chinese Academy of Sciences 44 Xiao Hong Shan 430071 Wuhan, Hubei China Tel & Fax: (0086) 27 87197240 Email: <u>zlshi@wh.iov.cn</u>

From: Fang Li Date: 2018-07-25 10:12 To: zlshi Subject: Re: Re: Initial editorial feedback for manuscript NRMICRO-17-293S Thanks, Zhengli.

You once mentioned that your institute will hold a virology conference in late October, right? I am interested in attending it and also giving a seminar on my recent cryo-EM work. Will that work?

Best, Fang

On Tue, Jul 24, 2018 at 8:05 PM, zlshi <<u>zlshi@wh.iov.cn</u>> wrote: Dear Fang,

Thank you for your contribution. I'll let you know when there is any change from you.

Best regards, Zhengli,

SHI Zhengli, Ph. D
Senior Scientist & Professor
Wuhan Institute of Virology, Chinese Academy of Sciences
44 Xiao Hong Shan
430071 Wuhan, Hubei

China Tel & Fax: (0086) 27 87197240 Email: <u>zlshi@wh.iov.cn</u>

From: Fang Li Date: 2018-07-25 08:46 To: 石正丽 Subject: Re: Re: Fw: Initial editorial feedback for manuscript NRMICRO-17-293S Dear Zhengli,

Please see attached. Let me know if you would like me to make any changes.

Thanks,

Fang

On Tue, Jul 17, 2018 at 7:52 PM, 石正丽 <<u>zlshi@wh.iov.cn</u>> wrote:

I don't have specific plan. I think	you just need to add a paragraph on the interactions
between	Thanks.

-----原始邮件-----发件人:"Fang Li" <<u>lifang@umn.edu</u>> 发送时间:2018-07-18 00:12:02 (星期三) 收件人: "<u>zlshi@wh.iov.cn</u>" <<u>zlshi@wh.iov.cn</u>> 抄送: 主题: Re: Fw: Initial editorial feedback for manuscript NRMICRO-17-293S

Hi Zhengli,

So should I write a paragraph on the interactions between ?? Could you be more specific about the plan?

thanks, Fang

On Mon, Jul 16, 2018 at 8:40 PM, <u>zlshi@wh.iov.cn</u> <<u>zlshi@wh.iov.cn</u>> wrote: Dear Fang,

I forward you again the email from the editor. She asked us to add MERS-CoV progress in the manuscript. Please help us to complete this section. Thanks.

Best regards, Zhengli,

#### <u>zlshi@wh.iov.cn</u>

From: <u>ursula.hofer1</u> Date: 2018-06-06 20:36 To: <u>zlshi</u> Subject: Initial editorial feedback for manuscript NRMICRO-17-293S Dear Zenghli,

Manuscript number: NRMICRO-17-293S Title: Genetic evolution and pathogenesis of SARS-related coronaviruses Authors: Zheng-Li Shi, Jie Cui, and Fang Li Submission date for revisions: 9th July 2018

I hope this e-mail finds you well. Below and in the attached edited manuscript, I have provided some initial editorial feedback on your article before peer review. At this stage, my aim is to focus on the overall structure, flow and clarity of the manuscript, so my edits and comments are intended to improve these aspects before the article is seen by referees. Please feel free to discuss any of the suggested changes with me.

You are above our word limit and the current article is narrower than we had expected, so my suggestion would be to make your article a proper review instead of progress article. Regular reviews can have up to 4500 words in the main text (excluding abstract, boxes, figure legends, tables and references). So, this would give you the space to expand on background information about coronaviruses, which might be helpful for unfamiliar readers, and to also include the origin and evolution of MERS coronavirus. Considering the broad microbiology audience that we have, we felt both points, background information and a broad scope, were important. I've made some suggestions for both the text and the display items in the attached word file.

I would be grateful if you could return a revised version of the article to me by 9th July 2018.

If at any time you think you will be unable to meet this deadline, please contact me at your earliest convenience to discuss a new date.

Please use the following link to upload your revised manuscript:

Thank you very much for all your hard work on this piece so far. Please don't hesitate to contact me if you have any questions or wish to discuss any points in this letter. Finally, I would be very grateful if you could acknowledge receipt of this e-mail and confirm whether you will be able to return your revised draft by the suggested date.

Best wishes, Ursula

Ursula Hofer, MD PhD Chief Editor, Nature Reviews Microbiology <u>4 Crinan Street</u> London <u>N1 9XW</u> <u>e-mail:ursula.hofer1@nature.com</u> tel: +44 (0)20 7014 6648 <u>http://www.nature.com/nrmicro</u>

Follow @NatureRevMicro

This email has been sent through the Springer Nature Tracking System NY-610A-NPG&MTS

Confidentiality Statement:

This e-mail is confidential and subject to copyright. Any unauthorised use or disclosure of its contents is prohibited. If you have received this email in error please notify our Manuscript Tracking System Helpdesk team at <u>http://platformsupport.nature.com</u>. Details of the confidentiality and pre-publicity policy may be found here <u>http://www.nature.com/authors/policies/confidentiality.html</u>

Privacy Policy | Update Profile

\*\*\*\*\*\*

Fang Li, Ph.D. Associate Professor Department of Veterinary and Biomedical Sciences University of Minnesota Twin Cities 612-625-6149, <u>lifang@umn.edu</u> http://www.msi.umn.edu/~lifang

\*\*\*\*\*\*

Fang Li, Ph.D. Associate Professor Department of Veterinary and Biomedical Sciences University of Minnesota Twin Cities 612-625-6149, <u>lifang@umn.edu</u> <u>http://www.msi.umn.edu/~lifang</u>

#### Re: Re: new figure and table

From:	石正丽 <zlshi@wh.iov.cn></zlshi@wh.iov.cn>
То:	Fang Li <lifang@umn.edu></lifang@umn.edu>
Sent:	August 2, 2018 9:15:27 PM CDT
Received:	August 2, 2018 9:15:39 PM CDT

Dear Fang,

I've received all your emails. Thank you for the contribution. I'll let you know when I need further information.

Best regards,

Zhengli,

-----原始邮件-----发件人:"Fang Li" <lifang@umn.edu> 发送时间:2018-08-03 05:53:49 (星期五) 收件人: "Zhengli Shi" <zlshi@wh.iov.cn> 抄送: 主题: Re: new figure and table

Please see attached the legends for the above figure and table. Thanks.

On Thu, Aug 2, 2018 at 4:09 PM, Fang Li <<u>lifang@umn.edu</u>> wrote:

On Thu, Aug 2, 2018 at 4:09 PM, Fang Li <<u>lifang@umn.edu</u>> wrote:

please see attached. Thanks.

Fang Li, Ph.D. Associate Professor Department of Veterinary and Biomedical Sciences University of Minnesota Twin Cities 612-625-6149, <u>lifang@umn.edu</u> <u>http://www.msi.umn.edu/~lifang</u>

## Invitation to contribute an article: [Viruses] journal Special Issue on "MERS-CoV"

From:	Du, Lanying <ldu@nybc.org></ldu@nybc.org>
То:	zhaojincun@gird.cn
Cc:	Fang Li <lifang@umn.edu>, Allison Yang/MDPI AG (allison.yang@mdpi.com) <allison.yang@mdpi.com>, viruses@mdpi.com</allison.yang@mdpi.com></lifang@umn.edu>
Sent:	August 16, 2018 10:23:42 AM CDT
Received:	August 16, 2018 10:23:49 AM CDT

Dr. Jincun Zhao

State Key Laboratory of Respiratory Disease Guangzhou Institute of Respiratory Disease First Affiliated Hospital of Guangzhou Medical University Guangzhou, China

Dear Dr. Zhao,

The following Special Issue of which Dr. Fang Li and I are serving as Guest Editors will be published in *Viruses* (IF 3.761, <u>http://www.mdpi.com/journal/viruses</u>), and is now open to receive submissions of full research articles and comprehensive review papers for peer-review and possible publication:

Special Issue: MERS-CoV Website: <u>http://www.mdpi.com/journal/viruses/special\_issues/MERS\_CoV</u> Deadline for submissions: 30 November 2018

Given your interesting work and contributions in the MERS-CoV field, we invite you and your colleagues to submit a research or review article for this special issue, in which over ten of the leading experts will describe their work, ideas, and findings. Please feel free to select your topic.

*Viruses* is an Open Access journal and indexed by Web of Science, PubMed and other databases. It will charge a modest processing fee to publish your manuscript. *Viruses* places a high priority on rapid publication. All papers accepted for publication will be immediately published.

You may send your manuscript now and until the deadline 30 November 2018. For further details on the submission process, please see the instructions for authors at the journal website (<u>http://www.mdpi.com/journal/viruses/instructions</u>).

If you accept our invitation, please send a tentative title or short abstract to us (<u>lifang@umn.edu</u>; <u>LDu@nybc.org</u>) and the Editorial Office (<u>viruses@mdpi.com</u>) in advance.

Please do not hesitate to contact us if you need any further information.

We hope to get your positive reply soon.

Best regards,

Fang Li Lanying Du Guest Editors Viruses

Fang Li, Ph.D. Associate Professor Department of Veterinary and Biomedical Sciences University of Minnesota Twin Cities 612-625-6149, lifang@umn.edu.

## http://www.msi.umn.edu/~lifang

Lanying Du, Ph.D. Associate Member & Co-Head Viral Immunology Laboratory Lindsley F. Kimball Research Institute New York Blood Center 310 East 67th Street New York, NY 10065, USA Tel: 212-570-3459; Email: <u>ldu@nybc.org</u>.

LIFESAVING INNOVATION SINCE 1964

Donate Blood | Volunteer | Support NYBC

This email transmission and any documents, files or previous email messages attached to it may contain information that is confidential or legally privileged. If you are not the intended recipient or a person responsible for delivering this transmission to the intended recipient, you are hereby notified that you must not read this transmission and that any disclosure, copying, printing, distribution or use of this transmission is strictly prohibited. If you have received this transmission in error, please immediately notify the sender by telephone or return email and delete the original transmission and its attachments without reading or saving in any manner.

\*\*\*\*\*\*\*

# Re: [Viruses] Manuscript ID: viruses-326414 - Academic Editor - Final Decision Request

From:	Fang Li <lifang@umn.edu></lifang@umn.edu>
То:	Wynne Wang <wynne.wang@mdpi.com></wynne.wang@mdpi.com>
Cc:	Lanying Du <ldu@nybc.org></ldu@nybc.org>
Sent:	August 16, 2018 4:47:57 PM CDT
Received:	August 16, 2018 4:47:57 PM CDT

I recommend the manuscript be accepted for publication. Thanks.

On Mon, Aug 13, 2018 at 8:36 PM, Viruses Editorial Office <<u>viruses@mdpi.com</u>> wrote: Dear Fang, dear Lanying,

We have received the second revised version of the manuscript below and are kindly asking you to give us a \*final decision\*. The authors have addressed all the reviewers' comments. You can find the revised manuscript file, the referees' comments, and the authors' response at the following link (attached too):

http://susy.mdpi.com/user/decision/process\_form/667448/h2bKw8Ea

For your convenience, below is the summary of review reports: Reviewer 1: major/minor (the author has addressed all comments) Reviewer 2: major/minor (the author has addressed all comments) Reviewer 3: accept (the author has addressed all comments)

If you have any queries regarding this manuscript, please do not hesitate to contact us.

Manuscript ID: viruses-326414 Type of manuscript: Article Title: A human DPP4-knockin mouse model susceptible to infection by authentic and pseudotyped MERS-CoV Authors: Changfa Fan, Xi Wu, Qiang Liu, Qiangian Li, Susu Liu, Jianjun Lu, Yanwei Yang, Yuan Cao, Weijin Huang, Chunnan Liang, Tianlei Ying, Shibo Jiang, Youchun Wang \* Received: 24 June 2018 E-mails: fancf@nifdc.org.cn, wuxi@nifdc.org.cn, liuqiang@nifdc.org.cn, 980932706@qq.com, liususu@nifdc.org.cn, lujianjun@nifdc.org.cn, yangyanwei@nifdc.org.cn, caoyuan0512@163.com, huangweijin@nifdc.org.cn, chunnan liang@nifdc.org.cn, tlying@fudan.edu.cn, shibojiang@fudan.edu.cn, wangvc@nifdc.org.cn Submitted to section: Animal Viruses, http://www.mdpi.com/journal/viruses/sections/animal viruses MERS-CoV http://www.mdpi.com/journal/viruses/special issues/MERS CoV

Thank you very much in advance and we look forward to hearing from you soon.

Kind regards, Ms. Wynne Wang Assistant Editor Follow us on Twitter: @VirusesMDPI Viruses (http://www.mdpi.com/journal/viruses) Open for Applicants: Viruses Travel Awards 2019 Viruses Young Investigator Award 2019 http://www.mdpi.com/journal/viruses/awards

#### MDPI

Viruses Editorial Office St. Alban-Anlage 66 4052 Basel Switzerland Tel.: +41 61 683 77 34; Fax: +41 61 302 89 18 E-Mail: <u>viruses@mdpi.com</u> <u>http://www.mdpi.com/journal/viruses/</u>

## Re:Invitation to contribute an article: [Viruses] journal Special Issue on "MERS-CoV"

From:	赵金存 <zhaojincun@gird.cn></zhaojincun@gird.cn>
То:	Du, Lanying <ldu@nybc.org></ldu@nybc.org>
Cc:	Fang Li <lifang@umn.edu>, Allison Yang/MDPI AG (allison.yang@mdpi.com) <allison.yang@mdpi.com>, viruses@mdpi.com</allison.yang@mdpi.com></lifang@umn.edu>
Sent:	August 16, 2018 9:22:26 PM CDT
Received:	August 16, 2018 9:23:27 PM CDT

Dear Lanying,

Thank you for your invitation.

We are finishing up a manucripint soon, I will let you know if it fits in Viruses. Thanks!

Jincun

--

Jincun Zhao Ph.D. State Key Laboratory of Respiratory Disease Guangzhou Institute of Respiratory Health Guangzhou Medical University 195 Dongfeng Xi Road, Yuexiu District, Guangzhou, Guangdong 510182

At 2018-08-16 23:23:42, "Du, Lanying" <LDu@nybc.org> wrote:

Dr. Jincun Zhao State Key Laboratory of Respiratory Disease Guangzhou Institute of Respiratory Disease First Affiliated Hospital of Guangzhou Medical University Guangzhou, China

Dear Dr. Zhao,

The following Special Issue of which Dr. Fang Li and I are serving as Guest Editors will be published in *Viruses* (IF 3.761, <u>http://www.mdpi.com/journal/viruses</u>), and is now open to receive submissions of full research articles and comprehensive review papers for peer-review and possible publication:

Special Issue: MERS-CoV

Website: http://www.mdpi.com/journal/viruses/special issues/MERS CoV

Deadline for submissions: 30 November 2018

Given your interesting work and contributions in the MERS-CoV field, we invite you and your colleagues to submit a research or review article for this special issue, in which over ten of the leading experts will describe their work, ideas, and findings. Please feel free to select your topic.

*Viruses* is an Open Access journal and indexed by Web of Science, PubMed and other databases. It will charge a modest processing fee to publish your manuscript. *Viruses* places a high priority on rapid publication. All papers accepted for publication will be immediately published.

You may send your manuscript now and until the deadline 30 November 2018. For further details on the submission process, please see the instructions for authors at the journal website (http://www.mdpi.com/journal/viruses/instructions).

If you accept our invitation, please send a tentative title or short abstract to us (<u>lifang@umn.edu</u>; <u>LDu@nybc.org</u>) and the Editorial Office (<u>viruses@mdpi.com</u>) in advance.

Please do not hesitate to contact us if you need any further information.

We hope to get your positive reply soon.

Best regards,

Fang Li Lanying Du Guest Editors *Viruses* 

Fang Li, Ph.D. Associate Professor Department of Veterinary and Biomedical Sciences University of Minnesota Twin Cities <u>612-625-6149</u>, <u>lifang@umn.edu</u>. <u>http://www.msi.umn.edu/~lifang</u> Lanying Du, Ph.D.

\*\*\*\*\*

Associate Member & Co-Head Viral Immunology Laboratory Lindsley F. Kimball Research Institute New York Blood Center 310 East 67th Street New York, NY 10065, USA Tel: 212-570-3459; Email: <u>ldu@nybc.org</u>.

LIFESAVING INNOVATION SINCE 1964

Donate Blood | Volunteer | Support NYBC

This email transmission and any documents, files or previous email messages attached to it may contain information that is confidential or legally privileged. If you are not the intended recipient or a person responsible for delivering this transmission to the intended recipient, you are hereby notified that you must not read this transmission and that any disclosure, copying, printing, distribution or use of this transmission is strictly prohibited. If you have received this transmission in error, please immediately notify the sender by telephone or return email and delete the original transmission and its attachments without reading or saving in any manner.

# Fw: NIH Automated Email: Progress Report for Grant 5 R01 Al139092-02, Due by 03/15/2019

From:	Du, Lanying <ldu@nybc.org></ldu@nybc.org>
To:	Fang Li <lifang@umn.edu>, stanley-perlman@uiowa.edu, Jiang Zhu <jiang@scripps.edu></jiang@scripps.edu></lifang@umn.edu>
Sent:	January 15, 2019 6:42:18 AM CST
Received:	January 15, 2019 6:42:24 AM CST

From: Du, Lanying

Sent: Tuesday, January 15, 2019 7:39 AM

To: Fang Li; 'Perlman, Stanley'; 'Jiang Zhu'

Subject: Fw: NIH Automated Email: Progress Report for Grant 5 R01 AI139092-02, Due by 03/15/2019

Hi all,

Our first progress report is due on Mar. 15, 2019. Below are several key questions, among others, to be addressed in the report. Please let me know if you have any changes on effort, greater than 25% carryover, and publications during the report period.

Our grant manager Theresa will send you a list of documents required for this report.

Can we have a conference call next week or the week after next to update the project?

Best regards,

Lanying

# **C.1 PUBLICATIONS**

Are there publications or manuscripts accepted for publication in a journal or other publication (e.g., book, one-time publication, monograph) during the reporting period resulting directly from this award?

# **D.2.a Level of Effort**

Will there be, in the next budget period, either (1) a reduction of 25% or more in the level of effort from what was approved by the agency for the PD/PI(s) or other senior/key personnel designated in the Notice of Award, or (2) a reduction in the level of effort below the minimum amount of effort required by the Notice of Award?

# G.10 ESTIMATED UNOBLIGATED BALANCE

G.10.a Is it anticipated that an estimated unobligated balance (including prior year carryover) will be greater than 25% of the current year's total approved budget?

From: era-notify@mail.nih.gov <era-notify@mail.nih.gov>

Sent: Tuesday, January 15, 2019 6:02 AM

# To: Du, Lanying

Subject: NIH Automated Email: Progress Report for Grant 5 R01 Al139092-02, Due by 03/15/2019

\*\*\* This is an automated notification - Please do not reply to this message. \*\*\*

# The progress report for NIH Grant Number is due by 03/15/2019.

<u>The next budget period start date for the above-referenced award is 05/01/2019.</u> The due date for Progress Reports for grants excluded from the Streamlined Non-Competing Award Process (SNAP) authorities grants is the 1st of the month preceding the month in which the current budget period ends (e.g., if the budget period ends 11/30, the due date is 10/1). If the 1st falls on a weekend or Federal holiday, the due date is automatically extended to the next business day. If you are unsure whether the award is excluded from SNAP authorities, check the Notice of Award (NoA) under Section III Terms and Conditions.

**NOTE: NIH POLICY REQUIRES ELECTRONIC SUBMISSION OF ALL ANNUAL PROGRESS REPORTS USING THE RPPR MODULE IN eRA COMMONS** (see <u>NOT-OD-15-014</u>). RPPR instructions and resoures can be found at <u>http://grants.nih.gov/grants/rppr/index.htm</u>. Questions regarding the eRA Commons should be addressed to:

eRA Commons Help Desk

Web: http://era.nih.gov/help/ (Preferred method of contact)

Toll-free: 1-866-504-9552

Phone:301-402-7469

Hours: Mon-Fri, 7 a.m. to 8 p.m. Eastern Time

Please submit the progress report by the due date noted above. If you have already submitted the progress report, disregard this notice.

Thank you.

# LIFESAVING INNOVATION SINCE 1964

# Donate Blood | Volunteer | Support NYBC

This email transmission and any documents, files or previous email messages attached to it may contain information that is confidential or legally privileged. If you are not the intended recipient or a person responsible for delivering this transmission to the intended recipient, you are hereby notified that you must not read this transmission and that any disclosure, copying, printing, distribution or use of this transmission is strictly prohibited. If you have received this transmission in error, please immediately notify the sender by telephone or return email and delete the original transmission and its attachments without reading or saving in any manner.

# TC: January 31, 2019, Thursday; 3-4 pm, CDT: (1-2 pm PDT; 4-5 pm EST)

From: Du, Lanying <LDu@nybc.org>

To:Perlman, Stanley (stanley-perlman@uiowa.edu) <stanley-perlman@uiowa.edu>,<br/>Fang Li fang@umn.edu>, Jiang Zhu <jiang@scripps.edu>Sent:January 28, 2019 12:37:33 PM CSTReceived:January 28, 2019 12:37:43 PM CSTHi all,Hi all,

Let's have a conference call this Thursday. Below is the Call-in information.

# Date and time:

January 31, 2019, Thursday; 3-4 pm, CDT: (1-2 pm PDT; 4-5 pm EST)

followed by

# Call-in number:

USA Toll-Free:

Best, Lanying



From: Du, Lanying
Sent: Tuesday, January 15, 2019 7:39 AM
To: Fang Li; 'Perlman, Stanley'; 'Jiang Zhu'
Subject: Fw: NIH Automated Email: Progress Report for Grant 5 R01 Al139092-02, Due by 03/15/2019

Hi all,

Our first progress report is due on Mar. 15, 2019. Below are several key questions, among others, to be addressed in the report. Please let me know if you have any changes on effort, greater than 25% carryover, and publications during the report period.

Our grant manager Theresa will send you a list of documents required for this report.

Can we have a conference call next week or the week after next to update the project?

Best regards, Lanying

# **C.1 PUBLICATIONS**

Are there publications or manuscripts accepted for publication in a journal or other publication (e.g., book, one-time publication, monograph) during the reporting period resulting directly from this award?

# **D.2.a Level of Effort**

Will there be, in the next budget period, either (1) a reduction of 25% or more in the level of effort from what was approved by the agency for the PD/PI(s) or other senior/key personnel designated in the Notice of Award, or (2) a reduction in the level of effort below the minimum amount of effort required by the Notice of Award?

# G.10 ESTIMATED UNOBLIGATED BALANCE

G.10.a Is it anticipated that an estimated unobligated balance (including prior year carryover) will be greater than 25% of the current year's total approved budget?



From: era-notify@mail.nih.gov <era-notify@mail.nih.gov</li>
Sent: Tuesday, January 15, 2019 6:02 AM
To: Du, Lanying
Subject: NIH Automated Email: Progress Report for Grant 5 R01 AI139092-02, Due by 03/15/2019

\*\*\* This is an automated notification - Please do not reply to this message. \*\*\*

The progress report for NIH Grant Number is due by 03/15/2019.

The next budget period start date for the above-referenced award is 05/01/2019. The due date for Progress Reports for grants excluded from the Streamlined Non-Competing Award Process (SNAP) authorities grants is the 1st of the month preceding the month in which the current budget period ends (e.g., if the budget period ends 11/30, the due date is 10/1). If the 1st falls on a weekend or Federal holiday, the due date is automatically extended to the next business day. If you are unsure whether the award is excluded from SNAP authorities, check the Notice of Award (NoA) under Section III Terms and Conditions.

NOTE: NIH POLICY REQUIRES ELECTRONIC SUBMISSION OF ALL ANNUAL PROGRESS REPORTS USING THE RPPR MODULE IN eRA COMMONS (see <u>NOT-OD-15-014</u>). RPPR instructions and resoures can be found at <u>http://grants.nih.gov/grants/rppr/index.htm</u>.

Questions regarding the eRA Commons should be addressed to:

eRA Commons Help Desk

Web: http://era.nih.gov/help/ (Preferred method of contact)

Toll-free: 1-866-504-9552

Phone:301-402-7469

Hours: Mon-Fri, 7 a.m. to 8 p.m. Eastern Time

Please submit the progress report by the due date noted above. If you have already submitted the progress report, disregard this notice.

Thank you.

# LIFESAVING INNOVATION SINCE 1964

#### Donate Blood | Volunteer | Support NYBC

This email transmission and any documents, files or previous email messages attached to it may contain information that is confidential or legally privileged. If you are not the intended recipient or a person responsible for delivering this transmission to the intended recipient, you are hereby notified that you must not read this transmission and that any disclosure, copying, printing, distribution or use of this transmission is strictly prohibited. If you have received this transmission in error, please immediately notify the sender by telephone or return email and delete the original transmission and its attachments without reading or saving in any manner.

# CoV project

From:	Du, Lanying <ldu@nybc.org></ldu@nybc.org>
То:	Perlman, Stanley (stanley-perlman@uiowa.edu) <stanley-perlman@uiowa.edu>, Fang Li <lifang@umn.edu>, Jiang Zhu (jiang@scripps.edu) <jiang@scripps.edu></jiang@scripps.edu></lifang@umn.edu></stanley-perlman@uiowa.edu>
Sent:	January 28, 2019 12:47:51 PM CST
Received:	January 28, 2019 12:48:00 PM CST
<b>Date and time</b> : January 31, 2019, <sup>-</sup>	Thursday; 3-4 pm, CDT: (1-2 pm PDT; 4-5 pm EST)
Call-in number:	

USA Toll-Free:

followed by

# LIFESAVING INNOVATION SINCE 1964

# Donate Blood | Volunteer | Support NYBC

This email transmission and any documents, files or previous email messages attached to it may contain information that is confidential or legally privileged. If you are not the intended recipient or a person responsible for delivering this transmission to the intended recipient, you are hereby notified that you must not read this transmission and that any disclosure, copying, printing, distribution or use of this transmission is strictly prohibited. If you have received this transmission in error, please immediately notify the sender by telephone or return email and delete the original transmission and its attachments without reading or saving in any manner.

# [Viruses] Special Issue "MERS-CoV "- Status Report

From:	Allison Yang/MDPI <allison.yang@mdpi.com></allison.yang@mdpi.com>
To:	LDu@nybc.org, lifang@umn.edu
Cc:	viruses@mdpi.com, liu.6244@osu.edu
Sent:	January 30, 2019 3:03:23 AM CST
Received:	January 30, 2019 3:03:33 AM CST
Attachments:	MERS-CoV - planned papers_20190130.xlsx

Dear Lanying, dear Fang,

I am sending you the January update on your Special Issue "MERS-CoV".

Please find below the current status of the SI and attached the "planned papers" file.

Submission deadline: 30 November 2018 (closed) Published papers: 12 Processing papers: 2 Planned papers: 4

12 papers have been published in this issue, that's great! David Veesler and Bart L. Haagmans promise to submit by the end of January, Emmie de Wit is a newly agreed author in January, while I still have not heard from Jason McLellan. I will check back with them and hope that they can submit in February.

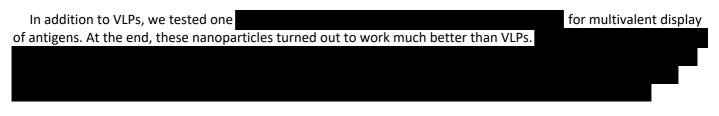
Thank you, feel free to let me know if you have any questions.

Best, Allison

# RE: [EXTERNAL] Re: CoV project

From:	Jiang Zhu <jiang@scripps.edu></jiang@scripps.edu>
То:	Fang Li <lifang@umn.edu>, Du, Lanying <ldu@nybc.org></ldu@nybc.org></lifang@umn.edu>
Cc:	Perlman, Stanley (stanley-perlman@uiowa.edu) <stanley-perlman@uiowa.edu></stanley-perlman@uiowa.edu>
Sent:	February 1, 2019 10:30:14 AM CST
Received:	February 1, 2019 10:30:22 AM CST
Hi Fang,	

Thanks for sending this paper. Actually, our neck domain is quite similar to their PA domain, but we only selected proteins of viral origin as the neck.



We can certainly display various components of the S spike on these nanoparticles. Let us finish the test of RBDneck-nanoparticles. If they work, we can immediately extend the design to other S subunits.

Best regards Jiang

From: Fang Li Fang@umn.edu>
Sent: Thursday, January 31, 2019 1:29 PM
To: Du, Lanying <LDu@nybc.org>
Cc: Perlman, Stanley (stanley-perlman@uiowa.edu) <stanley-perlman@uiowa.edu>; Jiang Zhu <jiang@scripps.edu>
Subject: [EXTERNAL] Re: CoV project

# [External] This Message originated outside your organization.

mers nanoparticle paper as attached.

On Mon, Jan 28, 2019 at 12:48 PM Du, Lanying <<u>LDu@nybc.org</u>> wrote:

Date and time: January 31, 2019, Thursday; 3-4 pm, CDT: (1-2 pm PDT; 4-5 pm EST)

**Call-in number**: USA Toll-Free:

; followed by

# LIFESAVING INNOVATION SINCE 1964

# Donate Blood | Volunteer | Support NYBC

This email transmission and any documents, files or previous email messages attached to it may contain information that is confidential or legally privileged. If you are not the intended recipient or a person responsible for delivering this transmission to the intended recipient, you are hereby notified that you must not read this transmission and that any disclosure, copying, printing, distribution or use of this transmission is strictly prohibited. If you have received this transmission in error, please immediately notify the sender by telephone or return email and delete the original transmission and its attachments without reading or saving in any manner.

Fang Li, Ph.D. Associate Professor Department of Veterinary and Biomedical Sciences University of Minnesota Twin Cities 612-625-6149, <u>lifang@umn.edu</u> <u>http://www.msi.umn.edu/~lifang</u>

# FW: Request Progress Report for Grant 5 R01 Al139092-02, Due by 03/15/2019

From:	Walton, Theresa <twalton@nybc.org></twalton@nybc.org>
To:	Fang Li <lifang@umn.edu></lifang@umn.edu>
Cc:	Brett Carlson <carls234@umn.edu>, Du, Lanying <ldu@nybc.org></ldu@nybc.org></carls234@umn.edu>
Sent:	February 1, 2019 11:18:07 AM CST
Received:	February 1, 2019 11:18:26 AM CST
Attachments:	2590-fp1.pdf, 2590-fp6.pdf, 2590-fp7.pdf, non-competing_othersupport.pdf

Good Afternoon Dr. Li,

We are preparing the progress report for grant # 5 R01 Al139092-02 below is a list of items/documents we will need to complete the report. Please send the requested items to us by **February 18, 2019.** 

# Attachments

- PHS 2590 Face Page (Form Page 1, attached) signed by Institutional Official
- A PHS 2590 Checklist Page (Form Page 6,attached)
- All Personnel Report (Form Page 7,attached) Will there be, in the next budget period, either (1) a reduction of 25% or more in the level of effort from what was approved by the agency for the PD/PI(s) or other senior/key personnel designated in the Notice of Award, or (2) a reduction in the level of effort below the minimum amount of effort required by the Notice of Award?
- Biosketches for any **NEW key personnel** as needed.
- Other Support if there has been a change in Active Support of any Key Personnel (sample attached)

# Scientific Progress made including any publications (please provide the below in word documents) if applicable

**B.** Accomplishments

Section C. Products (which includes all publications) PUBLICATIONS

Are there publications or manuscripts accepted for publication in a journal or other publication (e.g., book, one-time publication, monograph) during the reporting period resulting directly from this award?

# G.10 ESTIMATED UNOBLIGATED BALANCE

G.10.a Is it anticipated that an estimated unobligated balance (including prior year carryover) will be greater than 25% of the current year's total approved budget?

Please let me know if you have any questions.

Thanks, Theresa R. Walton, MPA Manager, Grants & Contract Proposals

Office of Sponsored Programs New York Blood Center 310 East 67th Street New York, NY 10065 T: 212-570-3150 twalton@nybc.org \*\*\* This is an automated notification - Please do not reply to this message. \*\*\*

The progress report for NIH Grant Number is due by 03/15/2019.

The next budget period start date for the above-referenced award is 05/01/ 2019. The due date for Progress Reports for grants excluded from the Streamlined Non-Competing Award Process (SNAP) authorities grants is the 1st of the month preceding the month in which the current budget period ends (e.g., if the budget period ends 11/30, the due date is 10/1). If the 1st falls on a weekend or Federal holiday, the due date is automatically extended to the next business day. If you are unsure whether the award is excluded from SNAP authorities, check the Notice of Award (NoA) under Section III Terms and Conditions.

**NOTE: NIH POLICY REQUIRES ELECTRONIC SUBMISSION OF ALL ANNUAL PROGRESS REPORTS USING THE RPPR MODULE IN eRA COMMONS** (see <u>NOT-OD-15-014</u>). RPPR instructions and resoures can be found at <u>http://grants.nih.gov/grants/rppr/index.htm</u>.

Questions regarding the eRA Commons should be addressed to:

eRA Commons Help Desk

Web: http://era.nih.gov/help/ (Preferred method of contact)

Toll-free: 1-866-504-9552

Phone:301-402-7469

Hours: Mon-Fri, 7 a.m. to 8 p.m. Eastern Time

Please submit the progress report by the due date noted above. If you have already submitted the progress report, disregard this notice.

Thank you.

# LIFESAVING INNOVATION SINCE 1964

# Donate Blood | Volunteer | Support NYBC

This email transmission and any documents, files or previous email messages attached to it may contain information that is confidential or legally privileged. If you are not the intended recipient or a person responsible for delivering this transmission to the intended recipient, you are hereby notified that you must not read this transmission and that any disclosure, copying, printing, distribution or use of this transmission is strictly prohibited. If you have received this transmission in error, please immediately notify the sender by telephone or return email and delete the original transmission and its attachments without reading or saving in any manner.

# 1. 2590-fp1.pdf

Туре:	application/pdf
Size:	241 KB (247,184 bytes)

# 2. 2590-fp6.pdf

Туре:	application/pdf			
Size:	197 KB (202,734 bytes)			

# 3. 2590-fp7.pdf

Туре:	application/pdf			
Size:	618 KB (633,201 bytes)			

# 4. non-competing\_othersupport.pdf

Туре:	application/pdf			
Size:	87 KB (89,949 bytes)			

Form Approved Throug	gh 10/31/20	18					OMB No. 0925-0002
Department of Health and Human Services Public Health Services			Review Group	Туре	Activity	Grant Number	
				Total Project Period	1		
•	-			From:		Thr	ough:
Grant Progress Report		Requested Budget	Period		5		
			From:		Thr	ough:	
1. TITLE OF PROJEC	СТ						ougn.
2a. PROGRAM DIREC (Name and addres				2b. E-MAIL ADDRE	SS		
				2c. DEPARTMENT,	SERVICE,	LABORATC	ORY, OR EQUIVALENT
				2d. MAJOR SUBDIV	/ISION		
				2e. Tel:		Fax	C.
3a. APPLICANT ORG (Name and address			code)	3b. Tel:		Fax	κ.
				3c. DUNS:			
				4. ENTITY IDENTI	FICATION	NUMBER	
6. HUMAN SUBJECT	S No	)	Yes	5. NAME. TITLE A	ND ADDRE	SS OF ADM	IINISTRATIVE OFFICIAL
6a. Research	If Exempt (	"Yes" in	If Not Exempt ("No" in				
Exempt	6a): Exemption	No	6a):				
No Yes	Exemption	INU.	IRB approval date				
6b. Federal Wide Ass	uranco No			Tel:		Fax	<i>.</i>
						Faz	λ.
6c. NIH-Defined Phase Clinical Trial	_			E-MAIL:			
7. VERTEBRATE ANI	MALS	No	Yes	10. PROJECT/PERF	ORMANC	E SITE(S)	
7a. If "Yes," IACUC ap	oproval Date	9		Organizational Name	e:		
7b. Animal Welfare As	surance No.			DUNS:			
8. COSTS REQUEST	FED FOR N	EXT BUDG	BET PERIOD	Street 1:			
8a. DIRECT \$		8b. TOTA	∟\$	Street 2:			
9. INVENTIONS AND	PATENTS	□No	Tes Yes	City: County:			unty:
lf "Yes, 🗌 Previou	usly Reporte	d		State:		Pro	ovince:
	eviously Rep			Country:		Zip	/Postal Code:
				Congressional Distri	cts:		
11. NAME AND TITLE	E OF OFFIC	IAL SIGNI	NG FOR APPLICANT C	DRGANIZATION (Iter	n 13)		
TEL:			FAX:			E-MAIL:	
12. Corrections to Pag	e 1 Face Pa	ige	I				
		-					
statements herein are obligation to comply v result of this application	e true, comple vith Public He on. I am awa	te and accur alth Services re that any fa	CATION AND ACCEPTA rate to the best of my know s terms and conditions if a alse, fictitious, or fraudulent ive peoplice	ledge, and accept the grant is awarded as a	SIGNATUR 11. <i>(In ink</i>		CIAL NAMED IN DATE
may subject me to cri PHS 2590 (Rev. 03/16)		ฉนาาแทรแลแ		Face Page			Form Page

Program Director/Principal Investigator (Last, first, middle):

GRANT NUMBER								
CHECKLIST								
<b>1. PROGRAM INCOME (See instru</b> All applications must indicate whether anticipated, use the format below to re	program income is anticipated duri	ng the period(s) for which g	rant support is requested. If program income	is				
Budget Period	Anticipated Amount		Source(s)					
certifications listed in the application	e, the authorized organizational reprint instuctions when applicable. Des	criptions of individual ass	ly with the policies, assurances and/or urances/certifications are provided in Part cable, provide an explanation and place it afte	r				
<b>3. FACILITIES AND ADMINSTRATI</b> Indicate the applicant organization established with the appropriate DHH for-profit organizations, the rate est Agency Cost Advisory Office.	n's most recent F&A cost rate IS Regional Office, or, in the case of	organizations, grants t additional instruction Institutional National Innovation Research/	e paid on construction grants, grants to Fed to individuals, and conference grants. Follow is provided for Research Career Awa Research Service Awards, Small Busin 'Small Business Technology Transfer Gra ecialized grant applications.	any rds, iess				
HHS Agreement dated:		🗆 No	Facilities and Administrative Costs Requester	d.				
No HHS Agreement, but rate e	established with		Date					
CALCULATION*	Enter Rate as	s a decimal (e.g., 0.25 for 3	25%, 0.495 for 49.5%)					
Entire proposed budget period:	Amount of base \$ Add to total direct costs	x Rate applied from Form Page 2 and ente	% = F&A costs \$ r new total on Face Page, Item 8b.					
*Check appropriate box(es):	_							
Salary and wages base	Modified total dire	ect cost base	Other base <i>(Explain)</i>					
Off-site, other special rate, or m	ore than one rate involved (Explain,	1						
Explanation (Attach separate sheet	t, if necessary.):							

Program Director/Principal Investigator (Last, First, Middle):

# ALL PERSONNEL REPORT

GRANT NUMBER

Place this form at the end of the signed original copy of the application. Do not duplicate.

Always list the PD/PI(s). In addition, list all other personnel who participated in the project during the current budget period for at least one person month or more, regardless of the source of compensation (a person month equals approximately 160 hours or 8.3% of annualized effort). Use the following abbreviated categories for describing Role on Project:

- PD/PI
- Co-Investigator
- Faculty
- Postdoctoral (scholar, fellow, or other postdoctoral position)
- Technician
- Staff Scientist (doctoral level)

- Statistician
- Graduate Student (research assistant)
- Non-student Research Assistant
- Undergraduate Student
- High School Student
- Consultant
- Other (please specify)

If personnel are supported by a Reentry or Diversity Supplement please indicate such after the Role on Project, using the following abbreviations: RS - Reentry Supplement; DS - Diversity Supplement.

Use Cal (calendar), Acad, or Summer to enter months devoted to project.

Commons ID	Name	Degree(s)	SSN (last 4 digits)	Role on Project	DoB (MM /YY)	Cal	Acad	Summer
	Nane	Degree(3)	uigitaj			Uai	Acau	ounnier

# PHS 2590/RPPR OTHER SUPPORT FORMAT PAGE

Submit other support for all new senior/key personnel, and updated other support for all senior/key personnel for whom there has been a change since the last reporting period.

Provide only active support for all new senior/key personnel. Provide updated other supported for all senior/key personnel for whom there has been a change in other support. If a previously active grant has terminated and/or if a previously pending grant is now active, update by annotating accordingly.

Other Support includes all financial resources, whether Federal, non-Federal, commercial or institutional, available in direct support of an individual's research endeavors, including but not limited to research grants, cooperative agreements, contracts, and/or institutional awards. Training awards, prizes, or gifts do not need to be included. Effort devoted to projects must be reported in person months; indicate calendar, academic, and/or summer months associated with each project.

Use the suggested format shown below and continuation pages as necessary. The sample format below provides guidance regarding the type and extent of information that should be provided.

Format

NAME OF INDIVIDUAL		
<u>ACTIVE/INACTIVE</u>		
Project Number or Name (PD/PI name)	Dates of Approved/Proposed Project	Person Months
Source of Support	Annual Direct Costs	(Calendar/Academic/
Title of Project or Subproject		Summer)
The major goals of this project are		
OVERLAP (summarized for each individual)		

# Examples

#### **NEW SENIOR/KEY PERSONNEL (D.2.b)**

#### **BENNETT**, P.

#### <u>ACTIVE</u>

Investigator Award (Bennett)9/1/2015 - 8/31/20206.0 calendarHoward Hughes Medical Institute\$581,317Gene Cloning and Targeting for Neurological Disease GenesThis award supports the PI's program to map and clone the gene(s) implicated in the development of<br/>Alzheimer's disease and to target expression of the cloned gene(s) to relevant cells.

5 R01 HG 000000-07 (Daumier) NIH/NHGRI Identification of the Risk Factor Genes for Alzheimer's Disease 3.6 calendar \$196,639

The major goals of this project are to identify of new Alzheimer's disease genes and predicting Alzheimer's disease.

(THIS AWARD)3/1/2002 – 2/28/20171.2 calendar2 R01 HL 000000-14 (Anderson)3/1/2002 – 2/28/20171.2 calendarNIH/NHLBI\$186,529529Chloride and Sodium Transport in Airway Epithelial Cells53

OVERLAP No Overlap

**RICHARDS, L.** No Other Support

OMB No. 0925-0002 (Rev. 06/15 Approved Through 10/31/2018) CHANGES IN OTHER SUPPORT (D.2.c)		
ANDERSON, R.R. ACTIVE		
(THIS AWARD) 2 R01 HL 000000-14 (Anderson) NIH/NHLBI Chloride and Sodium Transport in Airway Epithelial C	3/1/2002 – 2/28/2017 \$186,529 ells	3.6 calendar
The major goals of this project are to define the bioch epithelial cells and clone the gene(s) involved in trans		n transport in airway
5 R01 HL 00000-04 (Baker) NIH/NHLBI Ion Transport in Lungs	4/1/2012 – 3/31/2016 \$122,717	1.2 calendar
The major goal of this project is to study chloride and	sodium transport in normal ar	nd diseased lungs.
R000 (Anderson) Cystic Fibrosis Foundation Gene Transfer of CFTR to the Airway Epithelium	9/1/2001 – 8/31/2016 \$43,123	1.2 calendar
The major goals of this project are to identify and isole human CFTR in airway epithelial cells.	ate airway epithelium progenit	or cells and express
(NEW) R01 DK00000-01 (Zimmerman) NIH/NIDDK Cystic Fibrosis Related Diabetes and Lung Function	9/1/2015 – 8/31/2019 \$187,265	1.2 calendar
The major goals of this project are to determine how	CFRD contributes to lung func	tion decline.
OVERLAP No Overlap		
INACTIVE		
DCB 950000 (Anderson) National Science Foundation Liposome Membrane Composition and Function	12/1/2008 – 11/30/2011 \$82,163	2.4 calendar
The major goals of this project are to define biochemi and maximize liposome uptake into cells.	cal properties of liposome me	mbrane components

# HERNANDEZ, M.

<u>ACTIVE</u>	
5 R01	CA 00000-08 (Hernan
NIH/N	CI

5 R01 CA 00000-08 (Hernandez)	4/1/2007 – 3/31/2017	3.6 academic
NIH/NCI	\$110,532	3.0 summer
Gene Therapy for Small Cell Lung Carcinoma		

The major goals of this project are to use viral strategies to express the normal p53 gene in human SCLC cell lines and to study the effect on growth and invasiveness of the lines.

 
 OMB No. 0925-0002 (Rev. 06/15 Approved Through 10/31/2018) (NEW)
 7/1/2011 – 6/30/2016
 1.8 academic

 5 P01 CA 00000-02 (Chen)
 7/1/2011 – 6/30/2016
 1.8 academic

 NIH/NCI
 \$104,428 (sub only)
 1.8 academic

 Mutations in p53 in Progression of Small Cell Lung Carcinoma
 1.8 academic

The major goals of this subproject are to define the p53 mutations in SCLC and their contribution to tumor progression and metastasis.

BE 00000 (Hernandez)	9/1/1999 – 8/31/2016	1.8 academic
American Cancer Society	\$86,732	
p53 Mutations in Breast Cancer		

The major goals of this project are to define the spectrum of p53 mutations in human breast cancer samples and correlate the results with clinical outcome.

(THIS AWARD)2 R01 HL 000000-13 (Anderson)3/1/2002 - 2/28/2017NIH/NHLBI\$186,529Chloride and Sodium Transport in Airway Epithelial Cells

<u>OVERLAP</u> There was scientific overlap between aim 2 of 5 R01 CA 00000-08 and aim 4 of project 2 in 5 P01 CA 00000-02. In conjunction with agency staff, it was decided to remove aim 4 of project 2 from the P01 and adjust the budget and PI level of effort accordingly.

0.6 calendar

# LFKRI upcoming Seminar Series -Scheduled for Friday, March 22nd - New York Blood Center, 310 E67th Street, NY

From:	DeVard, Theresa <tdevard@nybc.org></tdevard@nybc.org>
То:	lifang@umn.edu
Cc:	Du, Lanying <ldu@nybc.org></ldu@nybc.org>
Sent:	March 11, 2019 11:52:59 AM CDT
Received:	March 11, 2019 11:53:16 AM CDT
Attachments:	BLANK W9.pdf, ACH2 Authorization Agreement.pdf

Greetings Dr. Fang Li, Ph.D.,

I hope that my e-mail finds you well.

I will be assisting you with LFKRI upcoming Seminar Series -scheduled for Friday, March 22<sup>nd</sup> at 11:00am.

To get started, please provide me with the topic of your talk, CV and if you require any special IT needs (i.e.: mac setup).

I will see that hotel accommodations are arranged for 2 nights, March 21<sup>st</sup> and March 22<sup>nd</sup>. Once finalized, you will receive a confirmation via e-mail. For any travel reimbursement, please complete and send back the attached forms W9 and ACH form which is optional.

Best, Theresa

# Theresa DeVard, Executive Assistant

New York Blood Center 310 East 67<sup>th</sup> Street New York, NY 10065 Email: <u>tdevard@nybc.org</u> Office: 212.570.3136

Fax: 212 570-3195

# LIFESAVING INNOVATION SINCE 1964

# Donate Blood | Volunteer | Support NYBC

This email transmission and any documents, files or previous email messages attached to it may contain information that is confidential or legally privileged. If you are not the intended recipient or a person responsible for delivering this transmission to the intended recipient, you are hereby notified that you must not read this transmission and that any disclosure, copying, printing, distribution or use of this transmission is strictly prohibited. If you have received this transmission in error, please immediately notify the sender by telephone or return email and delete the original transmission and its attachments without reading or saving in any manner.

# 1. BLANK W9.pdf

Туре:	application/pdf
Size:	116 KB (119,331 bytes)

# 2. ACH2 Authorization Agreement.pdf

Туре:	application/pdf
Size:	209 KB (214,181 bytes)

Form **W-9** (Rev. December 2014) Department of the Treasury Internal Revenue Service

# Request for Taxpayer Identification Number and Certification

	1 Name (as shown on your income tax return). Name is required on this line; do not leave this line blank.		·	
page 2.	2 Business name/disregarded entity name, if different from above			
u	Check appropriate box for federal tax classification; check only <b>one</b> of the following seven boxes:     Individual/sole proprietor or     C Corporation     S Corporation     Partnership	Trust/estate	4 Exemptions (codes apply only to certain entities, not individuals; see instructions on page 3):	
Print or type c Instructions	single-member LLC Limited liability company. Enter the tax classification (C=C corporation, S=S corporation, P=partners)	hip) 🕨	Exempt payee code (if any)	
r t	Note. For a single-member LLC that is disregarded, do not check LLC; check the appropriate box in		Exemption from FATCA reporting	
istr o	the tax classification of the single-member owner.		code (if any)	
ъ Ъ	□ Other (see instructions) ►		(Applies to accounts maintained outside the U.S.)	)
Specific	5 Address (number, street, and apt. or suite no.)	Requester's name a	and address (optional)	
See S	6 City, state, and ZIP code			
	7 List account number(s) here (optional)			
Par	t I Taxpayer Identification Number (TIN)			
	your TIN in the appropriate box. The TIN provided must match the name given on line 1 to avo		curity number	_
reside entitie	IP withholding. For individuals, this is generally your social security number (SSN). However, for int alien, sole proprietor, or disregarded entity, see the Part I instructions on page 3. For other is, it is your employer identification number (EIN). If you do not have a number, see <i>How to get</i>	a		
	1 page 3.	Or Employer	identification number	

Note. If the account is in more than one name, see the instructions for line 1 and the chart on page 4 for guidelines on whose number to enter.

#### Part II Certification

Under penalties of perjury, I certify that:

- 1. The number shown on this form is my correct taxpayer identification number (or I am waiting for a number to be issued to me); and
- 2. I am not subject to backup withholding because: (a) I am exempt from backup withholding, or (b) I have not been notified by the Internal Revenue Service (IRS) that I am subject to backup withholding as a result of a failure to report all interest or dividends, or (c) the IRS has notified me that I am no longer subject to backup withholding; and
- 3. I am a U.S. citizen or other U.S. person (defined below); and
- 4. The FATCA code(s) entered on this form (if any) indicating that I am exempt from FATCA reporting is correct.

**Certification instructions.** You must cross out item 2 above if you have been notified by the IRS that you are currently subject to backup withholding because you have failed to report all interest and dividends on your tax return. For real estate transactions, item 2 does not apply. For mortgage interest paid, acquisition or abandonment of secured property, cancellation of debt, contributions to an individual retirement arrangement (IRA), and generally, payments other than interest and dividends, you are not required to sign the certification, but you must provide your correct TIN. See the instructions on page 3.

Sign	Signature of
Here	U.S. person

# **General Instructions**

Section references are to the Internal Revenue Code unless otherwise noted. **Future developments**. Information about developments affecting Form W-9 (such as legislation enacted after we release it) is at *www.irs.gov/fw9*.

#### **Purpose of Form**

An individual or entity (Form W-9 requester) who is required to file an information return with the IRS must obtain your correct taxpayer identification number (TIN) which may be your social security number (SSN), individual taxpayer identification number (ITIN), adoption taxpayer identification number (ATIN), or employer identification number (EIN), to report on an information return the amount paid to you, or other amount reportable on an information return. Examples of information returns include, but are not limited to, the following:

- Form 1099-INT (interest earned or paid)
- Form 1099-DIV (dividends, including those from stocks or mutual funds)

Form 1099-MISC (various types of income, prizes, awards, or gross proceeds)
Form 1099-B (stock or mutual fund sales and certain other transactions by brokers)

- Form 1099-S (proceeds from real estate transactions)
- Form 1099-K (merchant card and third party network transactions)

Date **•** 

- Form 1098 (home mortgage interest), 1098-E (student loan interest), 1098-T (tuition)
- Form 1099-C (canceled debt)
- Form 1099-A (acquisition or abandonment of secured property)
- Use Form W-9 only if you are a U.S. person (including a resident alien), to provide your correct TIN.
- If you do not return Form W-9 to the requester with a TIN, you might be subject to backup withholding. See What is backup withholding? on page 2.
  - By signing the filled-out form, you:

1. Certify that the TIN you are giving is correct (or you are waiting for a number to be issued),  $% \left( {{{\rm{D}}_{\rm{A}}}} \right)$ 

2. Certify that you are not subject to backup withholding, or

3. Claim exemption from backup withholding if you are a U.S. exempt payee. If applicable, you are also certifying that as a U.S. person, your allocable share of any partnership income from a U.S. trade or business is not subject to the withholding tax on foreign partners' share of effectively connected income, and

4. Certify that FATCA code(s) entered on this form (if any) indicating that you are exempt from the FATCA reporting, is correct. See *What is FATCA reporting?* on page 2 for further information.

**Note.** If you are a U.S. person and a requester gives you a form other than Form W-9 to request your TIN, you must use the requester's form if it is substantially similar to this Form W-9.

**Definition of a U.S. person.** For federal tax purposes, you are considered a U.S. person if you are:

• An individual who is a U.S. citizen or U.S. resident alien;

• A partnership, corporation, company, or association created or organized in the United States or under the laws of the United States;

• An estate (other than a foreign estate); or

• A domestic trust (as defined in Regulations section 301.7701-7).

**Special rules for partnerships.** Partnerships that conduct a trade or business in the United States are generally required to pay a withholding tax under section 1446 on any foreign partners' share of effectively connected taxable income from such business. Further, in certain cases where a Form W-9 has not been received, the rules under section 1446 require a partnership to presume that a partner is a foreign person, and pay the section 1446 withholding tax. Therefore, if you are a U.S. person that is a partner in a partnership to enducting a trade or business in the United States, provide Form W-9 to the partnership to establish your U.S. status and avoid section 1446 withholding on your share of partnership income.

In the cases below, the following person must give Form W-9 to the partnership for purposes of establishing its U.S. status and avoiding withholding on its allocable share of net income from the partnership conducting a trade or business in the United States:

• In the case of a disregarded entity with a U.S. owner, the U.S. owner of the disregarded entity and not the entity;

• In the case of a grantor trust with a U.S. grantor or other U.S. owner, generally, the U.S. grantor or other U.S. owner of the grantor trust and not the trust; and

• In the case of a U.S. trust (other than a grantor trust), the U.S. trust (other than a grantor trust) and not the beneficiaries of the trust.

**Foreign person.** If you are a foreign person or the U.S. branch of a foreign bank that has elected to be treated as a U.S. person, do not use Form W-9. Instead, use the appropriate Form W-8 or Form 8233 (see Publication 515, Withholding of Tax on Nonresident Aliens and Foreign Entities).

Nonresident alien who becomes a resident alien. Generally, only a nonresident alien individual may use the terms of a tax treaty to reduce or eliminate U.S. tax on certain types of income. However, most tax treaties contain a provision known as a "saving clause." Exceptions specified in the saving clause may permit an exemption from tax to continue for certain types of income even after the payee has otherwise become a U.S. resident alien for tax purposes.

If you are a U.S. resident alien who is relying on an exception contained in the saving clause of a tax treaty to claim an exemption from U.S. tax on certain types of income, you must attach a statement to Form W-9 that specifies the following five items:

1. The treaty country. Generally, this must be the same treaty under which you claimed exemption from tax as a nonresident alien.

2. The treaty article addressing the income.

3. The article number (or location) in the tax treaty that contains the saving clause and its exceptions.

4. The type and amount of income that qualifies for the exemption from tax.

5. Sufficient facts to justify the exemption from tax under the terms of the treaty article.

**Example.** Article 20 of the U.S.-China income tax treaty allows an exemption from tax for scholarship income received by a Chinese student temporarily present in the United States. Under U.S. law, this student will become a resident alien for tax purposes if his or her stay in the United States exceeds 5 calendar years. However, paragraph 2 of the first Protocol to the U.S.-China treaty (dated April 30, 1984) allows the provisions of Article 20 to continue to apply even after the Chinese student becomes a resident alien of the United States. A Chinese student who qualifies for this exception (under paragraph 2 of the first protocol) and is relying on this exception to claim an exemption from tax on his or her scholarship or fellowship income would attach to Form W-9 a statement that includes the information described above to support that exemption.

If you are a nonresident alien or a foreign entity, give the requester the appropriate completed Form W-8 or Form 8233.

#### **Backup Withholding**

What is backup withholding? Persons making certain payments to you must under certain conditions withhold and pay to the IRS 28% of such payments. This is called "backup withholding." Payments that may be subject to backup withholding include interest, tax-exempt interest, dividends, broker and barter exchange transactions, rents, royalties, nonemployee pay, payments made in settlement of payment card and third party network transactions, and certain payments from fishing boat operators. Real estate transactions are not subject to backup withholding.

You will not be subject to backup withholding on payments you receive if you give the requester your correct TIN, make the proper certifications, and report all your taxable interest and dividends on your tax return.

#### Payments you receive will be subject to backup withholding if:

1. You do not furnish your TIN to the requester,

2. You do not certify your TIN when required (see the Part II instructions on page 3 for details),

3. The IRS tells the requester that you furnished an incorrect TIN,

4. The IRS tells you that you are subject to backup withholding because you did not report all your interest and dividends on your tax return (for reportable interest and dividends only), or

5. You do not certify to the requester that you are not subject to backup withholding under 4 above (for reportable interest and dividend accounts opened after 1983 only).

Certain payees and payments are exempt from backup withholding. See *Exempt* payee code on page 3 and the separate Instructions for the Requester of Form W-9 for more information.

Also see Special rules for partnerships above.

#### What is FATCA reporting?

The Foreign Account Tax Compliance Act (FATCA) requires a participating foreign financial institution to report all United States account holders that are specified United States persons. Certain payees are exempt from FATCA reporting. See *Exemption from FATCA reporting code* on page 3 and the Instructions for the Requester of Form W-9 for more information.

#### Updating Your Information

You must provide updated information to any person to whom you claimed to be an exempt payee if you are no longer an exempt payee and anticipate receiving reportable payments in the future from this person. For example, you may need to provide updated information if you are a C corporation that elects to be an S corporation, or if you no longer are tax exempt. In addition, you must furnish a new Form W-9 if the name or TIN changes for the account; for example, if the grantor of a grantor trust dies.

#### **Penalties**

Failure to furnish TIN. If you fail to furnish your correct TIN to a requester, you are subject to a penalty of \$50 for each such failure unless your failure is due to reasonable cause and not to willful neglect.

**Civil penalty for false information with respect to withholding.** If you make a false statement with no reasonable basis that results in no backup withholding, you are subject to a \$500 penalty.

Criminal penalty for falsifying information. Willfully falsifying certifications or affirmations may subject you to criminal penalties including fines and/or imprisonment

**Misuse of TINs.** If the requester discloses or uses TINs in violation of federal law, the requester may be subject to civil and criminal penalties.

# **Specific Instructions**

#### Line 1

You must enter one of the following on this line; **do not** leave this line blank. The name should match the name on your tax return.

If this Form W-9 is for a joint account, list first, and then circle, the name of the person or entity whose number you entered in Part I of Form W-9.

a. Individual. Generally, enter the name shown on your tax return. If you have changed your last name without informing the Social Security Administration (SSA) of the name change, enter your first name, the last name as shown on your social security card, and your new last name.

**Note. ITIN applicant:** Enter your individual name as it was entered on your Form W-7 application, line 1a. This should also be the same as the name you entered on the Form 1040/1040A/1040EZ you filed with your application.

b. **Sole proprietor or single-member LLC.** Enter your individual name as shown on your 1040/1040A/1040EZ on line 1. You may enter your business, trade, or "doing business as" (DBA) name on line 2.

c. Partnership, LLC that is not a single-member LLC, C Corporation, or S Corporation. Enter the entity's name as shown on the entity's tax return on line 1 and any business, trade, or DBA name on line 2.

d. **Other entities.** Enter your name as shown on required U.S. federal tax documents on line 1. This name should match the name shown on the charter or other legal document creating the entity. You may enter any business, trade, or DBA name on line 2.

e. **Disregarded entity.** For U.S. federal tax purposes, an entity that is disregarded as an entity separate from its owner is treated as a "disregarded entity." See Regulations section 301.7701-2(c)(2)(iii). Enter the owner's name on line 1. The name of the entity entered on line 1 should never be a disregarded entity. The name on line 1 should be the name shown on the income tax return on which the income should be reported. For example, if a foreign LLC that is treated as a disregarded entity for U.S. federal tax purposes has a single owner that is a U.S. person, the U.S. owner's name is required to be provided on line 1. If the direct owner of the entity is also a disregarded entity, enter the first owner that is not disregarded for federal tax purposes. Enter the disregarded entity's name on line 2, "Business name/disregarded entity name." If the owner of the Gisregarded entity w-8 instead of a Form W-9. This is the case even if the foreign person has a U.S. IN.

#### Line 2

If you have a business name, trade name, DBA name, or disregarded entity name, you may enter it on line 2.

#### Line 3

Check the appropriate box in line 3 for the U.S. federal tax classification of the person whose name is entered on line 1. Check only one box in line 3.

Limited Liability Company (LLC). If the name on line 1 is an LLC treated as a partnership for U.S. federal tax purposes, check the "Limited Liability Company" box and enter "P" in the space provided. If the LLC has filed Form 8832 or 2553 to be taxed as a corporation, check the "Limited Liability Company" box and in the space provided enter "C" for C corporation or "S" for S corporation. If it is a single-member LLC that is a disregarded entity, do not check the "Limited Liability Company" box; instead check the first box in line 3 "Individual/sole proprietor or single-member LLC."

#### Line 4, Exemptions

If you are exempt from backup withholding and/or FATCA reporting, enter in the appropriate space in line 4 any code(s) that may apply to you.

#### Exempt payee code.

 Generally, individuals (including sole proprietors) are not exempt from backup withholding.

• Except as provided below, corporations are exempt from backup withholding for certain payments, including interest and dividends.

• Corporations are not exempt from backup withholding for payments made in settlement of payment card or third party network transactions.

 Corporations are not exempt from backup withholding with respect to attorneys' fees or gross proceeds paid to attorneys, and corporations that provide medical or health care services are not exempt with respect to payments reportable on Form 1099-MISC.

The following codes identify payees that are exempt from backup withholding. Enter the appropriate code in the space in line 4.

1 - An organization exempt from tax under section 501(a), any IRA, or a custodial account under section 403(b)(7) if the account satisfies the requirements of section 401(f)(2)

2-The United States or any of its agencies or instrumentalities

3-A state, the District of Columbia, a U.S. commonwealth or possession, or any of their political subdivisions or instrumentalities

4-A foreign government or any of its political subdivisions, agencies, or instrumentalities

5-A corporation

6-A dealer in securities or commodities required to register in the United States, the District of Columbia, or a U.S. commonwealth or possession

 $7-\mathrm{A}$  futures commission merchant registered with the Commodity Futures Trading Commission

8-A real estate investment trust

 $9-\mathrm{An}$  entity registered at all times during the tax year under the Investment Company Act of 1940

10-A common trust fund operated by a bank under section 584(a)

11-A financial institution

 $12\mathchar`-A$  middleman known in the investment community as a nominee or custodian

13—A trust exempt from tax under section 664 or described in section 4947 The following chart shows types of payments that may be exempt from backup

withholding. The chart applies to the exempt payees listed above, 1 through 13.

IF the payment is for	THEN the payment is exempt for
Interest and dividend payments	All exempt payees except for 7
Broker transactions	Exempt payees 1 through 4 and 6 through 11 and all C corporations. S corporations must not enter an exempt payee code because they are exempt only for sales of noncovered securities acquired prior to 2012.
Barter exchange transactions and patronage dividends	Exempt payees 1 through 4
Payments over \$600 required to be reported and direct sales over \$5,000 <sup>1</sup>	Generally, exempt payees 1 through 5 <sup>2</sup>
Payments made in settlement of payment card or third party network transactions	Exempt payees 1 through 4

<sup>1</sup>See Form 1099-MISC, Miscellaneous Income, and its instructions.

<sup>2</sup> However, the following payments made to a corporation and reportable on Form 1099-MISC are not exempt from backup withholding: medical and health care payments, attorneys' fees, gross proceeds paid to an attorney reportable under section 6045(f), and payments for services paid by a federal executive agency.

**Exemption from FATCA reporting code.** The following codes identify payees that are exempt from reporting under FATCA. These codes apply to persons submitting this form for accounts maintained outside of the United States by certain foreign financial institutions. Therefore, if you are only submitting this form for an account you hold in the United States, you may leave this field blank. Consult with the person requesting this form if you are uncertain if the financial institution is subject to these requirements. A requester may indicate that a code is not required by providing you with a Form W-9 with "Not Applicable" (or any similar indication) written or printed on the line for a FATCA exemption code.

A—An organization exempt from tax under section 501(a) or any individual retirement plan as defined in section 7701(a)(37)

B-The United States or any of its agencies or instrumentalities

C-A state, the District of Columbia, a U.S. commonwealth or possession, or any of their political subdivisions or instrumentalities

D-A corporation the stock of which is regularly traded on one or more established securities markets, as described in Regulations section 1.1472-1(c)(1)(i)

E-A corporation that is a member of the same expanded affiliated group as a corporation described in Regulations section 1.1472-1(c)(1)(i)

F-A dealer in securities, commodities, or derivative financial instruments (including notional principal contracts, futures, forwards, and options) that is registered as such under the laws of the United States or any state

G-A real estate investment trust

 $\rm H-A$  regulated investment company as defined in section 851 or an entity registered at all times during the tax year under the Investment Company Act of 1940

I-A common trust fund as defined in section 584(a)

J-A bank as defined in section 581

K—A broker

L-A trust exempt from tax under section 664 or described in section 4947(a)(1)

M-A tax exempt trust under a section 403(b) plan or section 457(g) plan

Note. You may wish to consult with the financial institution requesting this form to determine whether the FATCA code and/or exempt payee code should be completed.

#### Line 5

Enter your address (number, street, and apartment or suite number). This is where the requester of this Form W-9 will mail your information returns.

#### Line 6

Enter your city, state, and ZIP code.

#### Part I. Taxpayer Identification Number (TIN)

Enter your TIN in the appropriate box. If you are a resident alien and you do not have and are not eligible to get an SSN, your TIN is your IRS individual taxpayer identification number (ITIN). Enter it in the social security number box. If you do not have an ITIN, see *How to get a TIN* below.

If you are a sole proprietor and you have an EIN, you may enter either your SSN or EIN. However, the IRS prefers that you use your SSN.

If you are a single-member LLC that is disregarded as an entity separate from its owner (see *Limited Liability Company (LLC)* on this page), enter the owner's SSN (or EIN, if the owner has one). Do not enter the disregarded entity's EIN. If the LLC is classified as a corporation or partnership, enter the entity's EIN.

Note. See the chart on page 4 for further clarification of name and TIN combinations.

How to get a TIN. If you do not have a TIN, apply for one immediately. To apply for an SSN, get Form SS-5, Application for a Social Security Card, from your local SSA office or get this form online at *www.ssa.gov*. You may also get this form by calling 1-800-772-1213. Use Form W-7, Application for IRS Individual Taxpayer Identification Number, to apply for an TIN, or Form SS-4, Application for Employer Identification Number, to apply for an EIN. You can apply for an EIN online by accessing the IRS website at *www.irs.gov/businesses* and clicking on Employer Identification Number (EIN) under Starting a Business. You can get Forms W-7 and SS-4 from the IRS by visiting IRS.gov or by calling 1-800-TAX-FORM (1-800-829-3676).

If you are asked to complete Form W-9 but do not have a TIN, apply for a TIN and write "Applied For" in the space for the TIN, sign and date the form, and give it to the requester. For interest and dividend payments, and certain payments made with respect to readily tradable instruments, generally you will have 60 days to get a TIN and give it to the requester before you are subject to backup withholding on payments. The 60-day rule does not apply to other types of payments. You will be subject to backup withholding on all such payments until you provide your TIN to the requester.

Note. Entering "Applied For" means that you have already applied for a TIN or that you intend to apply for one soon.

**Caution:** A disregarded U.S. entity that has a foreign owner must use the appropriate Form W-8.

#### Part II. Certification

To establish to the withholding agent that you are a U.S. person, or resident alien, sign Form W-9. You may be requested to sign by the withholding agent even if items 1, 4, or 5 below indicate otherwise.

For a joint account, only the person whose TIN is shown in Part I should sign (when required). In the case of a disregarded entity, the person identified on line 1 must sign. Exempt payees, see *Exempt payee code* earlier.

Signature requirements. Complete the certification as indicated in items 1 through 5 below.

1. Interest, dividend, and barter exchange accounts opened before 1984 and broker accounts considered active during 1983. You must give your correct TIN, but you do not have to sign the certification.

2. Interest, dividend, broker, and barter exchange accounts opened after 1983 and broker accounts considered inactive during 1983. You must sign the certification or backup withholding will apply. If you are subject to backup withholding and you are merely providing your correct TIN to the requester, you must cross out item 2 in the certification before signing the form.

**3. Real estate transactions.** You must sign the certification. You may cross out item 2 of the certification.

4. Other payments. You must give your correct TIN, but you do not have to sign the certification unless you have been notified that you have previously given an incorrect TIN. "Other payments" include payments made in the course of the requester's trade or business for rents, royalties, goods (other than bills for merchandise), medical and health care services (including payments to corporations), payments to a nonemployee for services, payments made in settlement of payment card and third party network transactions, payments to certain fishing boat crew members and fishermen, and gross proceeds paid to attorneys (including payments to corporations).

5. Mortgage interest paid by you, acquisition or abandonment of secured property, cancellation of debt, qualified tuition program payments (under section 529), IRA, Coverdell ESA, Archer MSA or HSA contributions or distributions, and pension distributions. You must give your correct TIN, but you do not have to sign the certification.

#### What Name and Number To Give the Requester

For this type of account:	Give name and SSN of:
<ol> <li>Individual</li> <li>Two or more individuals (joint account)</li> </ol>	The individual The actual owner of the account or, if combined funds, the first individual on the account
<ol> <li>Custodian account of a minor (Uniform Gift to Minors Act)</li> </ol>	The minor <sup>2</sup>
<ol> <li>a. The usual revocable savings trust (grantor is also trustee)</li> <li>b. So-called trust account that is not a legal or valid trust under state law</li> </ol>	The grantor-trustee' The actual owner'
<ol> <li>Sole proprietorship or disregarded entity owned by an individual</li> </ol>	The owner <sup>3</sup>
6. Grantor trust filing under Optional Form 1099 Filing Method 1 (see Regulations section 1.671-4(b)(2)(i) (A))	The grantor*
For this type of account:	Give name and EIN of:
7. Disregarded entity not owned by an individual	The owner
<b></b>	
8. A valid trust, estate, or pension trust	Legal entity <sup>4</sup>
<ol> <li>A valid trust, estate, or pension trust</li> <li>Corporation or LLC electing corporate status on Form 8832 or Form 2553</li> </ol>	Legal entity⁴ The corporation
9. Corporation or LLC electing corporate status on Form 8832 or	• •
<ol> <li>9. Corporation or LLC electing corporate status on Form 8832 or Form 2553</li> <li>10. Association, club, religious, charitable, educational, or other tax-</li> </ol>	The corporation
<ol> <li>9. Corporation or LLC electing corporate status on Form 8832 or Form 2553</li> <li>10. Association, club, religious, charitable, educational, or other tax- exempt organization</li> </ol>	The corporation
<ol> <li>9. Corporation or LLC electing corporate status on Form 8832 or Form 2553</li> <li>10. Association, club, religious, charitable, educational, or other tax- exempt organization</li> <li>11. Partnership or multi-member LLC</li> </ol>	The corporation The organization The partnership

<sup>1</sup>List first and circle the name of the person whose number you furnish. If only one person on a joint account has an SSN, that person's number must be furnished.

<sup>2</sup> Circle the minor's name and furnish the minor's SSN.

(B))

<sup>3</sup> You must show your individual name and you may also enter your business or DBA name on the "Business name/disregarded entity" name line. You may use either your SSN or EIN (if you have one), but the IRS encourages you to use your SSN.

<sup>4</sup> List first and circle the name of the trust, estate, or pension trust. (Do not furnish the TIN of the personal representative or trustee unless the legal entity itself is not designated in the account title.) Also see *Special rules for partnerships* on page 2. \*Note. Grantor also must provide a Form W-9 to trustee of trust.

Note. If no name is circled when more than one name is listed, the number will be considered to be that of the first name listed.

#### Secure Your Tax Records from Identity Theft

Identity theft occurs when someone uses your personal information such as your name, SSN, or other identifying information, without your permission, to commit fraud or other crimes. An identity thief may use your SSN to get a job or may file a tax return using your SSN to receive a refund.

- To reduce your risk:
- Protect your SSN,
- · Ensure your employer is protecting your SSN, and
- Be careful when choosing a tax preparer.

If your tax records are affected by identity theft and you receive a notice from the IRS, respond right away to the name and phone number printed on the IRS notice or letter.

If your tax records are not currently affected by identity theft but you think you are at risk due to a lost or stolen purse or wallet, questionable credit card activity or credit report, contact the IRS Identity Theft Hotline at 1-800-908-4490 or submit Form 14039.

For more information, see Publication 4535, Identity Theft Prevention and Victim Assistance.

Victims of identity theft who are experiencing economic harm or a system problem, or are seeking help in resolving tax problems that have not been resolved through normal channels, may be eligible for Taxpayer Advocate Service (TAS) assistance. You can reach TAS by calling the TAS toll-free case intake line at 1-877-777-4778 or TTY/TDD 1-800-829-4059.

Protect yourself from suspicious emails or phishing schemes. Phishing is the creation and use of email and websites designed to mimic legitimate business emails and websites. The most common act is sending an email to a user falsely claiming to be an established legitimate enterprise in an attempt to scam the user into surrendering private information that will be used for identity theft.

The IRS does not initiate contacts with taxpayers via emails. Also, the IRS does not request personal detailed information through email or ask taxpayers for the PIN numbers, passwords, or similar secret access information for their credit card, bank, or other financial accounts.

If you receive an unsolicited email claiming to be from the IRS, forward this message to *phishing@irs.gov*. You may also report misuse of the IRS name, logo, or other IRS property to the Treasury Inspector General for Tax Administration (TIGTA) at 1-800-366-4484. You can forward suspicious emails to the Federal Trade Commission at: *spam@uce.gov* or contact them at *www.ftc.gov/idtheft* or 1-877-IDTHEFT (1-877-438-4338).

Visit IRS.gov to learn more about identity theft and how to reduce your risk.

#### **Privacy Act Notice**

Section 6109 of the Internal Revenue Code requires you to provide your correct TIN to persons (including federal agencies) who are required to file information returns with the IRS to report interest, dividends, or certain other income paid to you; mortgage interest you paid; the acquisition or abandonment of secured property; the cancellation of debt; or contributions you made to an IRA, Archer MSA, or HSA. The person collecting this form uses the information on the form to file information returns with the IRS, reporting the above information. Routine uses of this information include giving it to the Department of Justice for civil and criminal litigation and to cities, states, the District of Columbia, and U.S. commonwealths and possessions for use in administering their laws. The information also may be disclosed to other countries under a treaty, to federal and state agencies to enforce civil and criminal laws, or to federal law enforcement and intelligence agencies to combat terrorism. You must provide your TIN whether or not you are required to file a tax return. Under section 3406, payers must generally withhold a percentage of taxable interest, dividend, and certain other payments to a payee who does not give a TIN to the payer. Certain penalties may also apply for providing false or fraudulent information.

# A New York Blood Center

# **ACH Authorization Agreement**

EMPLOYEE INFORMATI	ON		
Employee Name:			
Address:			
City:	State:	Zip:	
E-Mail Address for Rem	ittance Advice:		
SSN:			
BANKING INFORMATIC			
Bank Name:			
Name on Account:			
Address:			
City:	State:	Zip:	
Phone:			
Routing Number:		Account Number	
Signature:			
		Title:	
Date:		Phone:	

The above named Vendor hereby authorizes the New York Blood Center (NYBC) to make electronic funds transfer (EFT) payments to Vendor's account, as indicated above, for payments of goods and/or services. All payment for goods or services by EFT transactions pursuant to this Agreement shall be governed by Article 4A of the Uniform Commercial Code. Vendor acknowledges that Vendor's bank may charge Vendor a fee for receipt of payment via EFT. By the signature of its authorized representative above, Vendor hereby certifies that the representative signing is authorized to execute this Agreement on behalf of Vendor. Vendor may change any portion of the information provided by giving at least thirty (30) days written notice to NYBC. Vendor understands NYBC may suspend this agreement at any time.

Please email completed FORM to KFORDE@NYBC.ORG

# Re: LFKRI upcoming Seminar Series -Scheduled for Friday, March 22nd - New York Blood Center, 310 E67th Street, NY

From:	Fang Li <lifang@umn.edu></lifang@umn.edu>
То:	DeVard, Theresa <tdevard@nybc.org></tdevard@nybc.org>
Cc:	Du, Lanying <ldu@nybc.org></ldu@nybc.org>
Sent:	March 11, 2019 4:00:07 PM CDT
Attachments:	FangLi_CV_March2019_NYBC.pdf

Hi Theresa,

Thanks for your email and help. Please see attached my CV. The title of my talk is: "SARS and MERS coronaviruses: cross-species transmission and vaccine design"

I will probably need IT help on mac set up.

Best, Fang

On Mon, Mar 11, 2019 at 11:53 AM DeVard, Theresa <<u>TDeVard@nybc.org</u>> wrote:

Greetings Dr. Fang Li, Ph.D.,

I hope that my e-mail finds you well.

I will be assisting you with LFKRI upcoming Seminar Series -scheduled for Friday, March 22<sup>nd</sup> at 11:00am.

To get started, please provide me with the topic of your talk, CV and if you require any special IT needs (i.e.: mac set-up).

I will see that hotel accommodations are arranged for 2 nights, March 21<sup>st</sup> and March 22<sup>nd</sup>. Once finalized, you will receive a confirmation via e-mail. For any travel reimbursement, please complete and send back the attached forms W9 and ACH form which is optional.

Best,

Theresa

# Theresa DeVard, Executive Assistant

New York Blood Center

310 East 67<sup>th</sup> Street

New York, NY 10065

Email: tdevard@nybc.org

Office: 212.570.3136

Fax: 212 570-3195

A New York Blood Center

# LIFESAVING INNOVATION SINCE 1964

#### Donate Blood | Volunteer | Support NYBC

This email transmission and any documents, files or previous email messages attached to it may contain information that is confidential or legally privileged. If you are not the intended recipient or a person responsible for delivering this transmission to the intended recipient, you are hereby notified that you must not read this transmission and that any disclosure, copying, printing, distribution or use of this transmission is strictly prohibited. If you have received this transmission in error, please immediately notify the sender by telephone or return email and delete the original transmission and its attachments without reading or saving in any manner.

Fang Li, Ph.D. Associate Professor Department of Veterinary and Biomedical Sciences University of Minnesota Twin Cities 612-625-6149, <u>lifang@umn.edu</u> <u>http://www.msi.umn.edu/~lifang</u>

# 1. FangLi\_CV\_March2019\_NYBC.pdf

Type:application/pdfSize:176 KB (181,004 bytes)

# **CURRICULUM VITAE**

# FANG LI

#### **PROFESSIONAL ADDRESS**

Department of Veterinary and Biomedical Sciences College of Veterinary Medicine 1988 Finch Avenue Animal Science/Veterinary Medicine Building Saint Paul, MN 55108-6009 Phone: 612-625-6149 Email: <u>lifang@umn.edu</u> Web: <u>http://www.msi.umn.edu/~lifang</u>

#### **IDENTIFYING INFORMATION**

#### Education

Degree	Institution	Date Degree Granted
B.S.	Beijing University Biochemistry & Molecular Biology	1996
Ph.D. [Advisor: Dr. Thomas Steitz]	Yale University Molecular Biophysics & Biochemistry	2002
Postdoctoral Fellow [Mentor: Dr. Thomas Steitz]	Yale University Molecular Biophysics & Biochemistry	2002-2003
Postdoctoral Fellow [Mentor: Dr. Steven Harrison]	Harvard University/Boston Children's Hospital	2003-2006

# **Academic Appointments**

University of Minnesota, Twin Cities Campus (2007-present)	
Assistant Professor (tenure track), Department of Pharmacology	2007-2014
Associate Professor (with tenure), Department of Pharmacology	2014-2017
Associate Professor (with tenure), Department of Veterinary & Biomedical Sciences	2017-present

**RESEARCH SUPPORT** 

# Active

National Institutes of Health R01AI089728 (competitively renewed in 2016) **Receptor Recognition and Cell Entry of Coronaviruses** Role: Principal Investigator Total amount: \$2,322,200 Direct cost: \$300,000/year

Goal: This research investigates the molecular and structural mechanisms for the receptor recognition and cell entry of coronaviruses. It explores novel principles governing viral evolution, receptor recognition, cell entry, host ranges, cross-species infections, and tissue tropisms. These studies are critical for evaluating the emerging disease potentials of coronaviruses and for preventing, controlling and treating the spread of coronaviruses in humans or other animals.

National Institutes of Health R01AI110700

# Mechanisms of MERS-CoV Entry, Cross-species Transmission and Pathogenesis

Role: Principal Investigator (The other PI: Ralph Baric, University of North Carolina) Total amount: \$1,862,000 to Fang Li

Direct cost: \$245,000/year to Fang Li

Goal: This research investigates genetic pathways regulating MERS coronavirus cross species transmission and receptor homolog usage, establishes robust animal models of human disease, and discovers critical reagents for therapeutic and vaccine testing.

National Institutes of Health R01AI139092

# Structure-based design of coronavirus subunit vaccines

Role: Co-Investigator (PI: Lanying Du, New York Blood Center)

Total amount: \$922,801 to Fang Li

Direct cost: \$120,000/year to Fang Li

Goal: This research establishes that artificially exposed unfavorable epitopes on viral subunit vaccines pose a severe intrinsic limitation to viral subunit vaccine designs. It further develops novel structurebased approaches to overcome this limitation in vaccine design. It produces highly effective subunit vaccines to combat the infections of highly pathogenic coronaviruses such as MERS and SARS coronaviruses, and also has implications for subunit vaccine design against other life-threatening viruses.

# Pending

National Institutes of Health R01

# Cyclic peptide protease inhibitors for the treatment of prostate cancer

Role: Co-Investigator (PI: Aaron LeBeau, University of Minnesota)

Goal: This research is to develop clinically relevant therapeutics by targeting a cell surface protease overexpressed in aggressive variant prostate carcinoma with novel cyclic peptides. This approach has significant clinical potential to result in an effective treatment modality for a form of prostate cancer that is incurable.

04/1/2015 - 03/31/2020

05/21/2018 - 04/30/2023

06/7/2016 - 05/31/2021

10/01/2019 - 09/30/2024

**Completed** 

National Institutes of Health R01AI089728 **Receptor Recognition Mechanisms of Coronaviruses** Role: Principal Investigator Total amount: \$1,887,500 Direct cost: \$250,000/year Goal: This research investigates how coronaviruses recognize their receptors and how they interact with

receptors from different hosts. It explores novel principles governing viral evolution, virus-receptor interactions, viral host ranges and cross-species infections, and may lead to new approaches in the prevention and treatment of coronavirus infections in humans and other animals.

University of Minnesota AHC Faculty Research Development Grant Receptor recognition and cross-species infections by human coronaviruses Role: Principal Investigator Total amount: \$244,725 Direct cost: \$81,575/year Goal: This research elucidates mechanisms whereby the SARS and NL63 viruses recognize their common receptor. It deciphers how two apparently different viruses recognize the same protein receptor, a major puzzle in virology. This research also elucidates mechanisms whereby the SARS and NL63 viruses jump between different hosts, and sheds light on their animal reservoirs.

University of Minnesota

AHC Faculty Research Development Grant

Development of biological and structural approaches to Zika virus drug discovery Role: Co-Principal Investigator (The other co-PI: Robert Geraghty, University of Minnesota) Total amount: \$60,000 to Fang Li Direct cost: \$30,000/year to Fang Li Goal: This research develops and implements the tools necessary to identify small molecule inhibitors of

Zika virus, and also elucidates the structure/function of the viral RNA-dependent RNA polymerase.

# **PUBLICATIONS**

#### **Publication Summary**

As the primary author (first or correspondence), I have published 34 papers, including 1 in Science, 4 in PNAS, 1 in Cell, 1 in Nature Communications, 13 in Journal of Virology, 6 in Journal of Biological Chemistry, 1 in PLOS Pathogens, 1 in Structure, and 1 in Annual Review of Virology. I have published 13 other papers as a *middle author*.

#### List of Peer Reviewed Publications

1. Cui, J., Li, F., Shi, Z.L. (2019) Origin and evolution of pathogenic coronaviruses. Nature Reviews *Microbiology*, 17, 181-192 (PMID: 30531947)

09/1/2016 - 08/31/2018

05/15/2010 - 04/30/2015

01/01/2009-12/31/2011

- Zheng, Y., Shang, J., Yang, Y., Liu, C., Wan, Y., Geng, Q., Wang, M., Baric, R., Li, F. (2018) Lysosomal proteases are a determinant of coronavirus tropism. *Journal of Virology*, e01504-18 (PMID: 30258004)
- Algaissi, A., Agrawal, A.S., Han, S., Peng, B.H., Luo, C., Li, F., Chan, T.S., Couch, R.B., Tseng, C.K. (2018) Elevated Human Dipeptidyl Peptidase 4 Expression Reduces the Susceptibility of hDPP4 Transgenic Mice to Middle East Respiratory Syndrome Coronavirus Infection and Disease. *Journal of Infectious Diseases*, 219, 829-835 (PMID: 30256968)
- 4. Gunaratne, G.S., Yang, Y., Li, F., Walseth, T.F., Marchant, J.S. (2018) NAADP-dependent Ca2+ signaling regulates Middle East respiratory syndrome-coronavirus pseudovirus translocation through the endolysosomal system. *Cell Calcium*, 75, 30-41 (PMID: 30121440)
- Zhao, G., He, L., Sun, S., Qiu, H., Tai, W., Chen, J., Li, J., Chen, Y., Guo, Y., Wang, Y., Shang, J., Ji, K., Fan, R., Du, E., Jiang, S., Li, F., Du, L., Zhou, Y. (2018) A novel nanobody targeting Middle East Respiratory Syndrome Coronavirus (MERS-CoV) receptor-binding domain has potent cross-neutralizing activity and protective efficacy against MERS-CoV. *Journal of Virology*, 92, e00116-18 (PMID: 29669833)
- 6. Shang, J., Zheng, Y., Yang, Y., Liu, C., Geng, Q., Luo, C., Zhang, W., Li, F. (2018) Cryo-EM structure of infectious bronchitis coronavirus spike protein reveals structural and functional evolution of coronavirus spike proteins. *PLOS Pathogens*, 14, e1007009 (PMID: 29684066)
- Luo, C.M., Wang, N., Yang, X.L., Liu, H.Z., Zhang, W., Li, B., Hu, B., Peng, C., Geng, Q.B., Zhu, G.J., Li, F. \*, Shi, Z.L. \* (\* co-correspondence) (2018) Discovery of novel bat coronaviruses in south China that use the same receptor as MERS coronavirus. *Journal of Virology*, 92, e00116-18 (PMID: 29669833)
- Tai, W., He, L., Wang, Y., Sun, S., Zhao, G., Luo, C., Li, P., Zhao, H., Fremont, D.H., Li, F., Jiang, S., Zhou, Y., Du, L. (2018) Critical neutralizing fragment of Zika virus EDIII elicits crossneutralization and protection against divergent Zika viruses. *Emerging Microbes & Infections*, 7 (PMID: 29362446)
- Shang, J., Zheng, Y., Yang, Y., Liu, C., Geng, Q., Tai, W., Du, L., Zhou, Y., Zhang, W., Li, F. (2018) Cryo-electron microscopy structure of porcine delta coronavirus spike protein in the prefusion state. *Journal of Virology*, 92, e01556-17 (PMID: 29070693)
- Joshi, S., Chen, L., Winter, M., Lin, Y.L., Yang, Y., Shapovalova, M., Smith, P., Liu, C., Li, F. \*, LeBeau, A. \* (\* co-correspondence) (2017) The rational design of therapeutic peptides for aminopeptidase N using a substrate-based approach. *Scientific Reports*, 7, 1424 (PMID: 28465619)
- Peng, G., Yang, Y., Pasquarella, J., Xu, L., Qian, Z., Holms, K.V., Li, F. (2017) Structural and molecular evidence suggesting coronavirus-driven evolution of mouse receptor. *Journal of Biological Chemistry*, 292, 2174-2181 (PMID: 28035001)
- 12. Du, L., Yang, Y., Zhou, Y., Lu, L., Li, F., Jiang, S. (2017) MERS-CoV spike protein: a key target for antivirals. *Expert Opinion On Therapeutic Targets*, 21, 131-143 (PMID: 27936982)
- 13. Du, L., Tai, W., Yang, Y., Zhao, G., Zhu, Q., Sun, S., Liu, C., Tao, X., Tseng, C., Perlman, S., Jiang, S., Zhou, Y., Li, F. (2016) Introduction of neutralizing immunogenicity index to the

rational design of MERS coronavirus subunit vaccines. *Nature Communications*, 7, 13473 (PMID: 27874853)

- 14. Tai, W., Wang, Y., Fett, C., Zhao, G., Li, F., Perlman, S., Jiang, S., Zhou, Y., Du, L. (2016) Recombinant receptor-binding domains of multiple Middle East Respiratory Syndrome Coronaviruses (MERS-CoVs) induce cross-neutralizing antibodies against divergent human and camel MERS-coronaviruses and antibody-escape mutant. *Journal of Virology*, 91, e01651-16. (PMID: 27795425)
- Tai, W., Zhao, G., Sun, S., Guo, Y., Wang, Y., Tao, X., Tseng, C., Li, F., Jiang, S., Du, L., Zhou, Y. (2016) A recombinant receptor-binding domain of MERS-CoV in trimeric form protects human dipeptidyl peptidase 4 (hDPP4) transgenic mice from MERS-CoV infection. *Virology*, 499, 375-382 (PMID: 27750111)
- Liu, C., Ma, Y., Yang, Y., Zheng, Y., Shang, J., Zhou, Y., Jiang, S., Du, L., Li, J., Li, F. (2016) Cell entry of porcine epidemic diarrhea coronavirus is activated by lysosomal proteases. *Journal* of Biological Chemistry, 291, 27779-24786 (PMID: 27729455)
- 17. Li, F. (2016) Structure, function and evolution of coronavirus spike proteins. *Annual Review of Virology*, 3, 237-261 (PMID: 27578435).
- Yang, Y., Liu, C., Du, L., Jiang, S., Shi, Z., Baric, R.S., Li, F. (2015) Two mutations were critical for bat-to-human transmission of MERS coronavirus. *Journal of Virology*, 89, 9119-9123 (PMID: 26063432)
- Liu, C., Tang, J., Ma, Y., Liang, X., Yang, Y., Peng, G., Qi, Q., Jiang, S., Li, J., Du, L., Li, F. (2015) Receptor usage and cell entry of porcine epidemic diarrhea coronavirus. *Journal of Virology*, 89, 6121-6125 (PMID: 25787280)
- 20. Li, F. (2015) Receptor recognition mechanisms of coronaviruses: a decade of structural studies. *Journal of Virology*, 89, 1954-1964 (PMID: 25428871)
- Du, L., Zhao, G., Yang, Y., Qiu, H., Wang, L., Kou, Z., Tao, X., Yu, H., Sun, S., Tseng, K.C., Jiang. S., Li, F. \*, Zhou, Y. \* (\* co-correspondence) (2014) A conformation-dependent neutralizing monoclonal antibody specifically targeting receptor-binding domain in Middle East respiratory syndrome coronavirus spike protein. *Journal of Virology*, 88, 7045-7053 (PMID: 24719424)
- 22. Yang, Y., Du, L., Liu, C., Wang, L., Ma, C., Tang, J., Baric, R.S., Jiang, S., Li, F. (2014) Receptor usage and cell entry of bat coronavirus HKU4 provide insight into bat-to-human transmission of MERS coronavirus. *Proceedings of the National Academy of Sciences USA*, 111, 12516-12521 (PMID: 25114257)
- Ma, C., Wang, L., Tao, X., Zhang, N., Yang, Y., Tseng, K.C., Li, F., Zhou, Y., Jiang, S., Du, L. (2014) Searching for an ideal vaccine candidate among different MERS coronavirus receptorbinding fragments – the importance of immunofocusing in subunit vaccine design. *Vaccine*, 32, 6170-6176 (PMID: 25240756)
- Liu, C., Yang, Y., Chen, L., Lin, Y.L., Li, F. (2014) A unified mechanism for aminopeptidase Nbased tumor cell motility and tumor-homing therapy. *Journal of Biological Chemistry*, 289, 34520-34529 (PMID: 25359769)

- 25. Chen, L., **Li**, **F**. (2013) Structural analysis of the evolutionary origins of influenza virus hemagglutinin and other viral lectins. *Journal of Virology*, 87, 4118-4120 (PMID: 23365425)
- Yang, Y., Liu, C., Lin, Y.L., Li F. (2013) Structural insights into central hypertension regulation by human aminopeptidase A. *Journal of Biological Chemistry*, 288, 25638-25645 (PMID: 23888046)
- Chen, Y., Rajashankar, K.R., Yang, Y., Agnihothram, S.S., Liu, C., Lin, Y.L., Baric, R.S., Li, F. (2013) Crystal structure of the receptor-binding domain from newly emerged middle East respiratory syndrome coronavirus. *Journal of Virology*, 87, 10777-10783 (PMID: 23903833)
- 28. Li, F. (2013) Receptor recognition and cross-species infections of SARS coronavirus. *Antiviral Research*, 100, 246-254 (PMID: 23994189)
- 29. Li, F. (2012) Evidence for a common evolutionary origin of coronavirus spike protein receptorbinding subunits. *Journal of Virology*, 86, 2856-2858 (PMID: 22205723)
- Wu, K., Peng, G., Wilken, M., Geraghty, R., Li, F. (2012) Mechanisms of host receptor adaptation by severe acute respiratory syndrome coronavirus. *Journal of Biological Chemistry*, 287, 8904-8911 (PMID: 22291007)
- Chen, L., Lin, Y.L., Peng, G., Li, F. (2012) Structural basis for multifunctional roles of mammalian aminopeptidase N. *Proceedings of the National Academy of Sciences USA*, 109, 17966-17971 (PMID: 23071329)
- Peng, G., Xu, L., Lin, Y.L., Chen, L., Pasquarella, J., Holmes, K.V., Li, F. (2012) Crystal structure of bovine coronavirus spike protein lectin domain. *Journal of Biological Chemistry*, 287, 41931-41938 (PMID: 23091051)
- 33. Li, W., Li, F. (2011) Cross-crystal averaging with search models to improve molecular replacement phases. *Structure*, 19, 155-161 (PMID: 21300285)
- Wu, K., Chen, L., Peng, G., Zhou, W., Pennell, C., Mansky, L., Geraghty, R., Li, F. (2011) A virus-binding hotspot on human angiotensin-converting enzyme 2 is critical for binding of two different coronaviruses. *Journal of Virology*, 85, 5331-5337 (PMID: 21411533)
- Peng, G., Sun, D., Rajashankar, K., Qian, Z., Holmes, K., Li, F. (2011) Crystal structure of mouse coronavirus receptor-binding domain complexed with its receptor murine CEACAM1a. *Proceedings of the National Academy of Sciences USA*, 108, 10696-10701 (PMID: 21670291)
- Hou, Y., Peng, C., Yu, M., Li, Y., Han, Z., Li, F., Wang, L.F., Shi, Z. (2010) Angiotensin converting enzyme-2 (ACE2) proteins of different bat species display variable susceptibility to SARS-CoV entry. *Archives of Virology*, 155, 1563-1569 (PMID: 20567988)
- Wu, K., Li, W., Peng, G., Li, F. (2009) Crystal structure of NL63 respiratory coronavirus receptor-binding domain complexed with its human receptor. *Proceedings of the National Academy of Sciences USA*, 106, 19970-19974 (PMID: 19901337)
- Li, F. (2008) Structural analysis of major species barriers between humans and palm civets for SARS coronavirus infections. *Journal of Virology*, 82, 6984-6991 (PMID: 18448527)

- Huang, I.C., Bosch, B.J., Li, F., Li, W., Lee, K.H., Ghiran, H., Vasilieva, N., Dermody, T.S., Harrison, S.C., Dormitzer, P.R., Farzan, M., Rottier, P.M., Choe, H. (2006) SARS coronavirus, but not human coronavirus NL63, utilizes cathepsin L to infect ACE2-expressing cells. *Journal of Biological Chemistry*, 281, 3198-3203 (PMID: 16339146)
- Li, W., Wong, S.K., Li, F., Kuhn, J.H., Huang, I.C., Choe, H., Farzan, M. (2006) Animal origins of the severe acute respiratory syndrome coronavirus: insight from ACE2-S-protein interactions. *Journal of Virology*, 80, 4211-4219 (PMID: 16611880)
- 41. Li, F., Berardi, M., Li, W., Farzan, M., Dormitzer, P.R., Harrison, S.C. (2006) Conformational states of the severe acute respiratory syndrome coronavirus spike protein ectodomain. *Journal of Virology*, 80, 6794-6800 (PMID: 16809285)
- 42. Li, F., Li, W., Farzan, M., Harrison, S.C. (2006) Interactions between SARS coronavirus and its receptor. *Advances in Experimental Medicine and Biology*, 581, 229-234 (PMID: 17037534)
- 43. Li, F., Li, W., Farzan, M., Harrison S.C. (2005) Structure of SARS coronavirus spike receptorbinding domain complexed with receptor. *Science*, 309, 1864-1868 (PMID: 16166518)
- 44. Li, F., Steitz, T.A. (2003) A novel method of determining the number of macromolecules per asymmetric unit from accurate crystal-volume measurements. *Acta Crystallographica Section D: Biological Crystallography*, 59, 1793-1796 (PMID: 14501119)
- Xiong, Y., Li, F., Wang, J., Weiner, A.M., Steitz, T.A. (2003) Crystal structures of an archaeal class I CCA-adding enzyme and its nucleotide complexes. *Molecular Cell*, 12, 1165-1172 (PMID: 14636575)
- 46. Li, F., Xiong, Y., Wang, J., Cho, H.D., Tomita, K., Weiner, A.M., Steitz, T.A. (2002) Crystal structures of the Bacillus stearothermophilus CCA-adding enzyme and its complexes with ATP or CTP. *Cell*, 111, 815-824 (PMID: 12526808)
- Li, F., Wang, J., Steitz, T.A. (2000) Sulfolobus shibatae CCA-adding enzyme forms a tetramer upon binding two tRNA molecules: a scrunching-shuttling model of CCA specificity. *Journal of Molecular Biology*, 304, 483-492 (PMID: 11090289)

#### **TEACHING AND CURRICULUM DEVELOPMENT**

#### **Course List**

- CMB 5340 *Structural biology in biomedical research* Role: course director and instructor Graduate lecture course 30 teaching hours per year 2019-present (annually)
- PHCL 4003 Anti-infective drugs – drugs that kill invaders

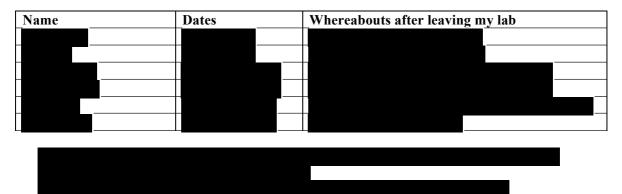
Role: course co-director and co-instructor Undergraduate lecture course 11 teaching hours per year 2013-2016 (annually)

• PHCL 8211 *Advanced medical pharmacology* Role: course co-instructor Graduate seminar course 9 teaching hours per year 2013-2016 (annually)

• PHCL 5112 *Graduate Toolkit* Role: course co-instructor Graduate lecture course 4 teaching hours per year 2011-2016 (annually)

# ADVISING

Graduate students



Undergraduate students

Name	Dates	Whereabouts after leaving my lab

**Research** scientists

Name	Dates	Whereabouts after leaving my lab
	2018-present	

# Postdoctoral fellows

Name	Dates	Whereabouts after leaving my lab
	2015-present	Current postdoctoral fellow in my lab
	2017-present	Current postdoctoral fellow in my lab
	2018-present	Current postdoctoral fellow in my lab
	2007-2010	
	2008-2012	
	2010-2012	
	2011-2012	
	2011-2013	
	2012-2014	

# FW: Progress Report for Grant 5 R01 Al139092-02, Due by 03/15/2019\_need your carryover information ASAP

From:Du, Lanying <LDu@nybc.org>To:Perlman, Stanley (stanley-perlman@uiowa.edu) <stanley-perlman@uiowa.edu>,<br/>Jiang Zhu <jiang@scripps.edu>, Fang Li <lifang@umn.edu>Sent:March 13, 2019 10:46:41 AM CDTReceived:March 13, 2019 10:46:55 AM CDTHi all,

I am in the final step of the progress report. I assume that our total carryover will not be greater than 25%, so I will select "NO" here.

If you think your carryover will be greater than 25% by the budget year end of April 30, 2019, please let me know ASAP. How much your estimated unobligated balance will be, and provide a general description of how the funds will be spent.

I need this information by end of today if possible.

Thanks, Lanying

#### G.10 Estimated Unobligated Balance

G.10.a Is it anticipated that an estimated unobligated balance (including prior year carryover) will be greater than 25% of the current year's <u>AHRQ Special Instructions</u>

The "total approved budget" equals the current fiscal year award authorization plus any approved carryover of funds from a prior year(s). The numerator equals the total amount available for carryover and the denominator equals the current year's total approved budget.

If yes, provide the estimated unobligated balance.

#### G.10.b Provide an explanation for unobligated balance below (Limit is 700

characters or approximately 1/4 of a page.)

Total remaining allowed limit is 700 characters.

G.10.c If authorized to carryover the balance, provide a general description of how it is anticipated that the funds will be spent. To determine carryover authorization, see the <u>Notice of Award</u> (Limit is 1300 characters or approximately 1/2 of a page.)

Total remaining allowed limit is 1300 characters.

From: era-notify@mail.nih.gov <era-notify@mail.nih.gov>
Sent: Friday, February 15, 2019 6:00 AM
To: Du, Lanying <LDu@nybc.org>
Subject: NIH Automated Email: Progress Report for Grant 5 R01 AI139092-02, Due by 03/15/2019

\*\*\* This is an automated notification - Please do not reply to this message. \*\*\*

The progress report for NIH Grant Number is due by 03/15/2019.

The next budget period start date for the above-referenced award is 05/01/ 2019. The due date for Progress Reports for grants excluded from the Streamlined Non-Competing Award Process (SNAP) authorities grants is the 1st of the month preceding the month in which the current budget period ends (e.g., if the budget period ends 11/30, the due date is 10/1). If the 1st falls on a weekend or Federal holiday, the due date is automatically extended to the next business day. If you are unsure whether the award is excluded from SNAP authorities, check the Notice of Award (NoA) under Section III Terms and Conditions.

**NOTE: NIH POLICY REQUIRES ELECTRONIC SUBMISSION OF ALL ANNUAL PROGRESS REPORTS USING THE RPPR MODULE IN eRA COMMONS** (see <u>NOT-OD-15-014</u>). RPPR instructions and resoures can be found at <u>http://grants.nih.gov/grants/rppr/index.htm</u>.

Questions regarding the eRA Commons should be addressed to:

eRA Commons Help Desk

Web: http://era.nih.gov/help/ (Preferred method of contact)

Toll-free: 1-866-504-9552

Phone:301-402-7469

Hours: Mon-Fri, 7 a.m. to 8 p.m. Eastern Time

Please submit the progress report by the due date noted above. If you have already submitted the progress report, disregard this notice.

Thank you.

LIFESAVING INNOVATION SINCE 1964

Donate Blood | Volunteer | Support NYBC

This email transmission and any documents, files or previous email messages attached to it may contain information that is confidential or legally privileged. If you are not the intended recipient or a person responsible for delivering this transmission to the intended recipient, you are hereby notified that you must not read this transmission and that any disclosure, copying, printing, distribution or use of this transmission is strictly prohibited. If you have received this transmission in error, please immediately notify the sender by telephone or return email and delete the original transmission and its attachments without reading or saving in any manner.

# RE: Progress Report for Grant 5 R01 Al139092-02, Due by 03/15/2019\_need your carryover information ASAP

From: Du, Lanying <LDu@nybc.org>

To: Perlman, Stanley (stanley-perlman@uiowa.edu) <stanley-perlman@uiowa.edu>, Jiang Zhu <jiang@scripps.edu>, Fang Li <lifang@umn.edu>

Sent: March 13, 2019 1:11:28 PM CDT

Received: March 13, 2019 1:11:38 PM CDT

May check with your schools to calculate the total funds that have been invoiced, and make sure you last invoice for year 1 needs to be dated by end of year 1 budget year (e.g., end of April), otherwise it might be charged to year 2.

Based on the funds you have spent, you may calculate the estimated carryover. Let me know if it is greater than 25%.

From: Du, Lanying

Sent: Wednesday, March 13, 2019 11:47 AM

To: Perlman, Stanley (stanley-perlman@uiowa.edu) <stanley-perlman@uiowa.edu>; 'Jiang Zhu'

<jiang@scripps.edu>; 'Fang Li' <lifang@umn.edu>

**Subject:** FW: Progress Report for Grant 5 R01 Al139092-02, Due by 03/15/2019\_need your carryover information ASAP

Hi all,

I am in the final step of the progress report. I assume that our total carryover will not be greater than 25%, so I will select "NO" here.

If you think your carryover will be greater than 25% by the budget year end of April 30, 2019, please let me know ASAP. How much your estimated unobligated balance will be, and provide a general description of how the funds will be spent.

I need this information by end of today if possible.

Thanks, Lanying

#### G.10 Estimated Unobligated Balance

G.10.a Is it anticipated that an estimated unobligated balance (including prior year carryover) will be greater than 25% of the current year's <u>AHRQ Special Instructions</u>

The "total approved budget" equals the current fiscal year award authorization plus any approved carryover of funds from a prior year(s). The numerator equals the total amount available for carryover and the denominator equals the current year's total approved budget.

If yes, provide the estimated unobligated balance.

**G.10.b Provide an explanation for unobligated balance below** (Limit is 700 characters or approximately 1/4 of a page.)

Total remaining allowed limit is **700** characters.

G.10.c If authorized to carryover the balance, provide a general description of how it is anticipated that the funds will be spent. To determine carryover authorization, see the <u>Notice of Award</u> (Limit is 1300 characters or approximately 1/2

of a page.)

Total remaining allowed limit is **1300** characters.

From: era-notify@mail.nih.gov <era-notify@mail.nih.gov>
Sent: Friday, February 15, 2019 6:00 AM
To: Du, Lanying <<u>LDu@nybc.org</u>>
Subject: NIH Automated Email: Progress Report for Grant 5 R01 AI139092-02, Due by 03/15/2019

\*\*\* This is an automated notification - Please do not reply to this message. \*\*\* The progress report for NIH Grant Number is due by 03/15/2019.

The next budget period start date for the above-referenced award is 05/01/ 2019. The due date for Progress Reports for grants excluded from the Streamlined Non-Competing Award Process (SNAP) authorities grants is the 1st of the month preceding the month in which the current budget period ends (e.g., if the budget period ends 11/30, the due date is 10/1). If the 1st falls on a weekend or Federal holiday, the due date is automatically extended to the next business day. If you are unsure whether the award is excluded from SNAP authorities, check the Notice of Award (NoA) under Section III Terms and Conditions.

**NOTE: NIH POLICY REQUIRES ELECTRONIC SUBMISSION OF ALL ANNUAL PROGRESS REPORTS USING THE RPPR MODULE IN eRA COMMONS** (see <u>NOT-OD-15-014</u>). RPPR instructions and resoures can be found at <u>http://grants.nih.gov/grants/rppr/index.htm</u>.

Questions regarding the eRA Commons should be addressed to:

eRA Commons Help Desk

Web: <u>http://era.nih.gov/help/</u> (Preferred method of contact)

Toll-free: 1-866-504-9552

Phone:301-402-7469

Hours: Mon-Fri, 7 a.m. to 8 p.m. Eastern Time

Please submit the progress report by the due date noted above. If you have already submitted the progress report, disregard this notice.

Thank you.

LIFESAVING INNOVATION SINCE 1964

Donate Blood | Volunteer | Support NYBC

This email transmission and any documents, files or previous email messages attached to it may contain information that is confidential or legally privileged. If you are not the intended recipient or a person responsible for delivering this transmission to the intended recipient, you are hereby notified that you must not read this transmission and that any disclosure, copying, printing, distribution or use of this transmission is strictly prohibited. If you have received this transmission in error, please immediately notify the sender by telephone or return email and delete the original transmission and its attachments without reading or saving in any manner.

# Open Letter to be published in Science this week

From:	Liu, Shan-Lu <liu.6244@osu.edu></liu.6244@osu.edu>
To:	zhengzhiming4@gmail.com, haitguo@iupui.edu, tzhou@mail.nih.gov,
10.	GCheng@mednet.ucla.edu, liangy@umn.edu, rli@vcu.edu, wjma@ksu.edu,
	xjmeng@vt.edu, Zhijian.Chen@UTSouthwestern.edu, mluo@gsu.edu,
	zhangyj@umd.edu, xzhu1@umd.edu, jqiu@kumc.edu, lijun@uic.edu,
	fengwei.bai@usm.edu, andyu@iupui.edu, reachxw@vt.edu, gluo@uab.edu,
	ldu@nybc.org, hxu@tulane.edu, liu_fy@berkeley.edu, shitao.li@okstate.edu,
	Shan.lu@umassmed.edu, haihu@UTMB.edu, wenzheho@temple.edu,
	Qfeng4@central.uh.edu, tang@bio.fsu.edu, feng.li@sdstate.edu, ruilu@lsu.edu, sxiang2@unl.edu, qiyi.tang@howard.edu, dingsw@ucr.edu,
	guohua@missouri.edu, bling@tulane.edu, junwang@pharmacy.arizona.edu,
	lifang@umn.edu, wang518@umd.edu, gaos8@upmc.edu, pewang@uchc.edu,
	xiangy@uthscsa.edu, fzhu@bio.fsu.edu, chen.liang@mcgill.ca, lyuan@vt.edu,
	fgao@duke.edu, wangjw28@163.com, xfyu1@zju.edu.cn, bzhao@partners.org,
	jianw@musc.edu, zyang@ksu.edu, yu.cong@nih.gov, weiming.yuan@usc.edu,
	Zongdi.feng@nationwidechildrens.org, juh13@psu.edu, hengx@missouri.edu,
	lsu@med.unc.edu, ywu8@gmu.edu, jwu@whu.edu.cn, tshuo@uic.edu, Shibojiang@fudan.edu.cn, sjiang@nybc.org, pinwang@usc.edu,
	rzhao@som.umaryland.edu, shuylong@mail.sysu.edu.cn,
	xuefeng.liu@georgetown.edu, yuxingli@som.umaryland.edu,
	shixia.wang@umassmed.edu, yhe@ipbcams.ac.cn, Pinghui.feng@usc.edu, ju-
	tao.guo@bblumberg.org, lin.liu@okstate.edu, hua.zhu@rutgers.edu,
	Jinhong.chang@bblumberg.org, jianzhu1012@gmail.com, ronghai@ucr.edu,
	jun.zhu@nih.gov, jliu4@uams.edu, xiangpeng.kong@med.nyu.edu,
	haoquanwu@outlook.com, Wenjun.liu@defence.gov.au, Liang.shan@wustl.edu,
	hliao@duke.edu, yuan2@upenn.edu, zxing@umn.edu, hongmin.li@health.ny.gov, pzheng@ihv.umaryland.edu,
	yaliu@ihv.umaryland.edu, jxw103@case.edu, xiangguo.qiu@canada.ca, Feng
	Shao <shaofeng@nibs.ac.cn>, zlshi@wh.iov.cn, klan@whu.edu.cn,</shaofeng@nibs.ac.cn>
	zengmsh@mail.sysu.edu.cn, Nan Yan <nan.yan@utsouthwestern.edu>,</nan.yan@utsouthwestern.edu>
	Zhang, Rong <rongzhang@wustl.edu>, liliwang@upenn.edu, Linheng Li</rongzhang@wustl.edu>
	<lil@stowers.org>, kli1@uthsc.edu, tsx@case.edu, ssun@mdanderson.org,</lil@stowers.org>
	ysang@tnstate.edu, Liu, Shan-Lu <liu.6244@osu.edu>, zihai@musc.edu,</liu.6244@osu.edu>
	wu@crystal.harvard.edu, Sun.Jie@mayo.edu, peijun@strubi.ox.ac.uk, jiayu@coh.org, bchen@crystal.harvard.edu, Wen, Haitao
	Haitao.Wen@osumc.edu>, Qu, Feng <qu.28@osu.edu>,</qu.28@osu.edu>
	Hezhao.Ji@umanitoba.ca
Sent:	March 19, 2019 8:52:32 AM CDT
Received:	March 19, 2019 8:54:01 AM CDT
	as and friands:

Dear colleagues and friends:

I would like to share the news that our open letter entitled "Racial Profiling Harms Science" will be published in Science this Friday and should become online 2 pm this Thursday. The NIH response letter authored by Francis Collins and his leadership team will be published at the same time. Because both letters are still embargoed until 2 PM this Thursday, I am unable to share their contents at this time. SCBA members should receive an email alert today and tomorrow.

Please note changes have been made during the submission and revision process, and that CAHON and CBIS have joined to sign the letter. I will recap the details of this event sometime in the future, but in the meantime, I would like to sincerely thank all of you for your patience and support.

特别致谢卢山,李子海和郑志明三位教授!

Cheers!

## Re: Open Letter to be published in Science this week

From:	Jianming Hu <juh13@psu.edu></juh13@psu.edu>
То:	Shan-Lu Liu <liu.6244@osu.edu></liu.6244@osu.edu>
Received:	March 19, 2019 10:02:06 AM CDT
Attachments:	smime.p7s
	Simile.p/S
Shan-Lu, Congratulations! And many thanks to	you and all involved in drafting and revising the letter.

Look forward to reading it in press.

Jianming

On Mar 19, 2019, at 6:52 AM, Liu, Shan-Lu <<u>liu.6244@osu.edu</u>> wrote:

Dear colleagues and friends:

I would like to share the news that our open letter entitled "Racial Profiling Harms Science" will be published in Science this Friday and should become online 2 pm this Thursday. The NIH response letter authored by Francis Collins and his leadership team will be published at the same time. Because both letters are still embargoed until 2 PM this Thursday, I am unable to share their contents at this time. SCBA members should receive an email alert today and tomorrow.

Please note changes have been made during the submission and revision process, and that CAHON and CBIS have joined to sign the letter. I will recap the details of this event sometime in the future, but in the meantime, I would like to sincerely thank all of you for your patience and support.

特别致谢卢山,李子海和郑志明三位教授!

Cheers!

## 1. smime.p7s

Type:application/pkcs7-signatureSize:1 KB (1,644 bytes)

# RE: Open Letter to be published in Science this week

From: To:	Qiu, Xiangguo (PHAC/ASPC) <xiangguo.qiu@canada.ca></xiangguo.qiu@canada.ca>
10:	Liu, Shan-Lu <liu.6244@osu.edu>, zhengzhiming4@gmail.com, haitguo@iupui.edu, tzhou@mail.nih.gov, GCheng@mednet.ucla.edu,</liu.6244@osu.edu>
	liangy@umn.edu, rli@vcu.edu, wjma@ksu.edu, xjmeng@vt.edu,
	Zhijian.Chen@UTSouthwestern.edu, mluo@gsu.edu, zhangyj@umd.edu,
	xzhu1@umd.edu, jqiu@kumc.edu, lijun@uic.edu, fengwei.bai@usm.edu, andyu@iupui.edu, reachxw@vt.edu, gluo@uab.edu, ldu@nybc.org,
	hxu@tulane.edu, liu fy@berkeley.edu, shitao.li@okstate.edu,
	Shan.lu@umassmed.edu, haihu@UTMB.edu, wenzheho@temple.edu,
	Qfeng4@central.uh.edu, tang@bio.fsu.edu, feng.li@sdstate.edu, ruilu@lsu.edu, sxiang2@unl.edu, qiyi.tang@howard.edu, dingsw@ucr.edu,
	guohua@missouri.edu, bling@tulane.edu, junwang@pharmacy.arizona.edu,
	lifang@umn.edu, wang518@umd.edu, gaos8@upmc.edu, pewang@uchc.edu, xiangy@uthscsa.edu, fzhu@bio.fsu.edu, chen.liang@mcgill.ca, lyuan@vt.edu,
	fgao@duke.edu, wangjw28@163.com, xfyu1@zju.edu.cn, bzhao@partners.org,
	jianw@musc.edu, zyang@ksu.edu, yu.cong@nih.gov, weiming.yuan@usc.edu,
	Zongdi.feng@nationwidechildrens.org, juh13@psu.edu, hengx@missouri.edu,
	lsu@med.unc.edu, ywu8@gmu.edu, jwu@whu.edu.cn, tshuo@uic.edu,
	Shibojiang@fudan.edu.cn, sjiang@nybc.org, pinwang@usc.edu, rzhao@som.umaryland.edu, shuylong@mail.sysu.edu.cn,
	xuefeng.liu@georgetown.edu, yuxingli@som.umaryland.edu,
	shixia.wang@umassmed.edu, yhe@ipbcams.ac.cn, Pinghui.feng@usc.edu, ju-
	tao.guo@bblumberg.org, lin.liu@okstate.edu, hua.zhu@rutgers.edu,
	Jinhong.chang@bblumberg.org, jianzhu1012@gmail.com, ronghai@ucr.edu,
	jun.zhu@nih.gov, jliu4@uams.edu, xiangpeng.kong@med.nyu.edu,
	haoquanwu@outlook.com, Wenjun.liu@defence.gov.au, Liang.shan@wustl.edu, hliao@duke.edu, yuan2@upenn.edu, zxing@umn.edu,
	hongmin.li@health.ny.gov, pzheng@ihv.umaryland.edu,
	yaliu@ihv.umaryland.edu, jxw103@case.edu, Feng Shao
	<shaofeng@nibs.ac.cn>, zlshi@wh.iov.cn, klan@whu.edu.cn,</shaofeng@nibs.ac.cn>
	zengmsh@mail.sysu.edu.cn, Nan Yan <nan.yan@utsouthwestern.edu>,</nan.yan@utsouthwestern.edu>
	Zhang, Rong <rongzhang@wustl.edu>, liliwang@upenn.edu, Linheng Li <lil@stowers.org>, kli1@uthsc.edu, tsx@case.edu, ssun@mdanderson.org,</lil@stowers.org></rongzhang@wustl.edu>
	ysang@tnstate.edu, zihai@musc.edu, wu@crystal.harvard.edu,
	Sun.Jie@mayo.edu, peijun@strubi.ox.ac.uk, jiayu@coh.org,
	bchen@crystal.harvard.edu, Wen, Haitao <haitao.wen@osumc.edu>, Qu, Feng</haitao.wen@osumc.edu>
	<qu.28@osu.edu>, Hezhao.Ji@umanitoba.ca</qu.28@osu.edu>
Sent:	March 19, 2019 10:16:06 AM CDT
Received:	March 19, 2019 10:16:37 AM CDT

Shan-Lu,

Congrats!!! Many thanks to you and all involved in drafting and revising the letter. Look forward to reading it in press.

Best,

Xiangguo

## From: Liu, Shan-Lu [mailto:liu.6244@osu.edu]

Sent: 2019-03-19 8:53 AM

**To:** zhengzhiming4@gmail.com; haitguo@iupui.edu; tzhou@mail.nih.gov; GCheng@mednet.ucla.edu; liangy@umn.edu; rli@vcu.edu; wjma@ksu.edu; xjmeng@vt.edu; Zhijian.Chen@UTSouthwestern.edu; mluo@gsu.edu; zhangyj@umd.edu; xzhu1@umd.edu; jqiu@kumc.edu; lijun@uic.edu; fengwei.bai@usm.edu; andyu@iupui.edu; reachxw@vt.edu; gluo@uab.edu; ldu@nybc.org; hxu@tulane.edu; liu\_fy@berkeley.edu; shitao.li@okstate.edu; Shan.lu@umassmed.edu; haihu@UTMB.edu; wenzheho@temple.edu; Qfeng4@central.uh.edu; tang@bio.fsu.edu; feng.li@sdstate.edu; ruilu@lsu.edu; sxiang2@unl.edu; qiyi.tang@howard.edu; dingsw@ucr.edu; guohua@missouri.edu; bling@tulane.edu; junwang@pharmacy.arizona.edu; lifang@umn.edu; wang518@umd.edu; gaos8@upmc.edu; pewang@uchc.edu; xiangy@uthscsa.edu; fzhu@bio.fsu.edu; chen.liang@mcgill.ca; lyuan@vt.edu; fgao@duke.edu; wangjw28@163.com; xfyu1@zju.edu.cn; bzhao@partners.org; jianw@musc.edu; zyang@ksu.edu; yu.cong@nih.gov; weiming.yuan@usc.edu; Zongdi.feng@nationwidechildrens.org; juh13@psu.edu; hengx@missouri.edu; lsu@med.unc.edu; ywu8@gmu.edu; jwu@whu.edu.cn; tshuo@uic.edu; Shibojiang@fudan.edu.cn; sjiang@nybc.org; pinwang@usc.edu; rzhao@som.umaryland.edu; shuylong@mail.sysu.edu.cn; xuefeng.liu@georgetown.edu; yuxingli@som.umaryland.edu; shixia.wang@umassmed.edu; yhe@ipbcams.ac.cn; Pinghui.feng@usc.edu; ju-tao.guo@bblumberg.org; lin.liu@okstate.edu; hua.zhu@rutgers.edu; Jinhong.chang@bblumberg.org; jianzhu1012@gmail.com; ronghai@ucr.edu; jun.zhu@nih.gov; jliu4@uams.edu; xiangpeng.kong@med.nyu.edu; haoquanwu@outlook.com; Wenjun.liu@defence.gov.au; Liang.shan@wustl.edu; hliao@duke.edu; yuan2@upenn.edu; zxing@umn.edu; hongmin.li@health.ny.gov; pzheng@ihv.umaryland.edu; yaliu@ihv.umaryland.edu; jxw103@case.edu; Qiu, Xiangguo (PHAC/ASPC); Feng Shao; zlshi@wh.iov.cn; klan@whu.edu.cn; zengmsh@mail.sysu.edu.cn; Nan Yan; Zhang, Rong; liliwang@upenn.edu; Linheng Li; kli1@uthsc.edu; Sun.Jie@mayo.edu; peijun@strubi.ox.ac.uk; jiayu@coh.org; bchen@crystal.harvard.edu; Wen, Haitao; Qu, Feng; Hezhao.Ji@umanitoba.ca

Dear colleagues and friends:

I would like to share the news that our open letter entitled "Racial Profiling Harms Science" will be published in Science this Friday and should become online 2 pm this Thursday. The NIH response letter authored by Francis Collins and his leadership team will be published at the same time. Because both letters are still embargoed until 2 PM this Thursday, I am unable to share their contents at this time. SCBA members should receive an email alert today and tomorrow.

Please note changes have been made during the submission and revision process, and that CAHON and CBIS have joined to sign the letter. I will recap the details of this event sometime in the future, but in the meantime, I would like to sincerely thank all of you for your patience and support.

特别致谢卢山,李子海和郑志明三位教授!

Cheers!

# Re: Open Letter to be published in Science this week

From: To:	Pinghui Feng <pinghuif@usc.edu> Qiu, Xiangguo (PHAC/ASPC) <xiangguo.qiu@canada.ca>, Liu, Shan-Lu <liu.6244@osu.edu>, zhengzhiming4@gmail.com, haitguo@iupui.edu, tzhou@mail.nih.gov, GCheng@mednet.ucla.edu, liangy@umn.edu, rli@vcu.edu, wjma@ksu.edu, xjmeng@vt.edu, Zhijian.Chen@UTSouthwestern.edu, mluo@gsu.edu, zhangyj@umd.edu, xzhu1@umd.edu, jqiu@kumc.edu, lijun@uic.edu, fengwei.bai@usm.edu, andyu@iupui.edu, reachxw@vt.edu, gluo@uab.edu, ldu@nybc.org, hxu@tulane.edu, liu_fy@berkeley.edu, shitao.li@okstate.edu, Shan.lu@umassmed.edu, haihu@UTMB.edu, wenzheho@temple.edu, Qfeng4@central.uh.edu, tang@bio.fsu.edu, feng.li@sdstate.edu, ruilu@lsu.edu, sxiang2@unl.edu, qiyi.tang@howard.edu, dingsw@ucr.edu, guohua@missouri.edu, bling@tulane.edu, junwang@pharmacy.arizona.edu, lifang@umn.edu, wang518@umd.edu, gaos8@upmc.edu, pewang@uchc.edu, xiangy@uthscsa.edu, fzhu@bio.fsu.edu,</liu.6244@osu.edu></xiangguo.qiu@canada.ca></pinghuif@usc.edu>
	chen.liang@mcgill.ca, lyuan@vt.edu, fgao@duke.edu, wangjw28@163.com, xfyu1@zju.edu.cn, bzhao@partners.org, jianw@musc.edu, zyang@ksu.edu, yu.cong@nih.gov, Weiming Yuan <weiming.yuan@usc.edu>, Zongdi.feng@nationwidechildrens.org, juh13@psu.edu, hengx@missouri.edu, lsu@med.unc.edu, ywu8@gmu.edu, jwu@whu.edu.cn, tshuo@uic.edu, Shibojiang@fudan.edu.cn, sjiang@nybc.org, Pin Wang <pinwang@usc.edu>, rzhao@som.umaryland.edu, shuylong@mail.sysu.edu.cn, xuefeng.liu@georgetown.edu, yuxingli@som.umaryland.edu, shixia.wang@umassmed.edu, yhe@ipbcams.ac.cn, ju-tao.guo@bblumberg.org, lin.liu@okstate.edu, hua.zhu@rutgers.edu, Jinhong.chang@bblumberg.org, jianzhu1012@gmail.com, ronghai@ucr.edu, jun.zhu@nih.gov, jliu4@uams.edu, xiangpeng.kong@med.nyu.edu, haoquanwu@outlook.com, Wenjun.liu@defence.gov.au, Liang.shan@wustl.edu, hliao@duke.edu, yuan2@upenn.edu, zxing@umn.edu, hongmin.li@health.ny.gov, pzheng@ihv.umaryland.edu, yaliu@ihv.umaryland.edu, jxw103@case.edu, Feng Shao <shaofeng@nibs.ac.cn>, zlshi@wh.iov.cn, klan@whu.edu.cn, zengmsh@mail.sysu.edu.cn, Nan Yan <nan.yan@utsouthwestern.edu>, Zhang, Rong <rongzhang@wustl.edu>, liliwang@upenn.edu, Linheng Li <lil@stowers.org>, kli1@uthsc.edu, tsx@case.edu, sun@mdanderson.org, ysang@tnstate.edu, zihai@musc.edu, wu@crystal.harvard.edu, Sun.Jie@mayo.edu, peijun@strubi.ox.ac.uk, jiayu@coh.org, bchen@crystal.harvard.edu, Wen, Haitao <haitao.wen@osumc.edu>, Qu, Feng</haitao.wen@osumc.edu></lil@stowers.org></rongzhang@wustl.edu></nan.yan@utsouthwestern.edu></shaofeng@nibs.ac.cn></pinwang@usc.edu></weiming.yuan@usc.edu>
	<qu.28@osu.edu>, Hezhao.Ji@umanitoba.ca</qu.28@osu.edu>
Sent: Received:	March 19, 2019 10:29:00 AM CDT March 19, 2019 10:31:12 AM CDT
	March 19, 2019 10.31.12 AM CD1
All the best, Pinghui	n for your hard work and leadership. Great work! guo (PHAC/ASPC) <xiangguo.qiu@canada.ca></xiangguo.qiu@canada.ca>
Sent: Tuesday, M To: Liu, Shan-Lu;	larch 19, 2019 8:16:06 AM zhengzhiming4@gmail.com; haitguo@iupui.edu; tzhou@mail.nih.gov; GCheng@mednet.ucla.edu; ; rli@vcu.edu; wjma@ksu.edu; xjmeng@vt.edu; Zhijian.Chen@UTSouthwestern.edu;

mluo@gsu.edu; zhangyj@umd.edu; xzhu1@umd.edu; zjmeng@vt.edu; znijian.chen@UTsoutnwestern.edu; mluo@gsu.edu; zhangyj@umd.edu; xzhu1@umd.edu; jqiu@kumc.edu; lijun@uic.edu; fengwei.bai@usm.edu; andyu@iupui.edu; reachxw@vt.edu; gluo@uab.edu; ldu@nybc.org; hxu@tulane.edu; liu\_fy@berkeley.edu; shitao.li@okstate.edu; Shan.lu@umassmed.edu; haihu@UTMB.edu; wenzheho@temple.edu; Qfeng4@central.uh.edu; tang@bio.fsu.edu; feng.li@sdstate.edu; ruilu@lsu.edu; sxiang2@unl.edu; qiyi.tang@howard.edu; dingsw@ucr.edu; guohua@missouri.edu; bling@tulane.edu; junwang@pharmacy.arizona.edu; lifang@umn.edu; wang518@umd.edu; gaos8@upmc.edu; pewang@uchc.edu; xiangy@uthscsa.edu; fzhu@bio.fsu.edu; chen.liang@mcgill.ca; lyuan@vt.edu; fgao@duke.edu; wangjw28@163.com; xfyu1@zju.edu.cn; bzhao@partners.org; jianw@musc.edu; zyang@ksu.edu; yu.cong@nih.gov; Weiming Yuan; Zongdi.feng@nationwidechildrens.org; juh13@psu.edu; hengx@missouri.edu; lsu@med.unc.edu; ywu8@gmu.edu; jwu@whu.edu.cn; tshuo@uic.edu; Shibojiang@fudan.edu.cn; sjiang@nybc.org; Pin Wang; rzhao@som.umaryland.edu; shuylong@mail.sysu.edu.cn; xuefeng.liu@georgetown.edu; yuxingli@som.umaryland.edu; shixia.wang@umassmed.edu; yhe@ipbcams.ac.cn; Pinghui Feng; jutao.guo@bblumberg.org; lin.liu@okstate.edu; hua.zhu@rutgers.edu; Jinhong.chang@bblumberg.org; jianzhu1012@gmail.com; ronghai@ucr.edu; jun.zhu@nih.gov; jliu4@uams.edu; xiangpeng.kong@med.nyu.edu; haoquanwu@outlook.com; Wenjun.liu@defence.gov.au; Liang.shan@wustl.edu; hliao@duke.edu; yuan2@upenn.edu; zxing@umn.edu; hongmin.li@health.ny.gov; pzheng@ihv.umaryland.edu; yaliu@ihv.umaryland.edu; jxw103@case.edu; Feng Shao; zlshi@wh.iov.cn; klan@whu.edu.cn; zengmsh@mail.sysu.edu.cn; Nan Yan; Zhang, Rong; liliwang@upenn.edu; Linheng Li; kli1@uthsc.edu; tsx@case.edu; ssun@mdanderson.org; ysang@tnstate.edu; zihai@musc.edu; wu@crystal.harvard.edu; Sun.Jie@mayo.edu; peijun@strubi.ox.ac.uk; jiayu@coh.org; bchen@crystal.harvard.edu; Wen, Haitao; Qu, Feng; Hezhao.Ji@umanitoba.ca

Subject: RE: Open Letter to be published in Science this week

Shan-Lu,

Congrats!!! Many thanks to you and all involved in drafting and revising the letter. Look forward to reading it in press.

Best,

Xiangguo

#### From: Liu, Shan-Lu [mailto:liu.6244@osu.edu] Sent: 2019-03-19 8:53 AM

To: zhengzhiming4@gmail.com; haitguo@iupui.edu; tzhou@mail.nih.gov; GCheng@mednet.ucla.edu; liangy@umn.edu; rli@vcu.edu; wjma@ksu.edu; xjmeng@vt.edu; Zhijian.Chen@UTSouthwestern.edu; mluo@gsu.edu; zhangyj@umd.edu; xzhu1@umd.edu; jqiu@kumc.edu; lijun@uic.edu; fengwei.bai@usm.edu; andyu@iupui.edu; reachxw@vt.edu; gluo@uab.edu; ldu@nybc.org; hxu@tulane.edu; liu fy@berkeley.edu; shitao.li@okstate.edu; Shan.lu@umassmed.edu; haihu@UTMB.edu; wenzheho@temple.edu; Qfeng4@central.uh.edu; tang@bio.fsu.edu; feng.li@sdstate.edu; ruilu@lsu.edu; sxiang2@unl.edu; giyi.tang@howard.edu; dingsw@ucr.edu; guohua@missouri.edu; bling@tulane.edu; junwang@pharmacy.arizona.edu; lifang@umn.edu; wang518@umd.edu; gaos8@upmc.edu; pewang@uchc.edu; xiangy@uthscsa.edu; fzhu@bio.fsu.edu; chen.liang@mcgill.ca; lyuan@vt.edu; fgao@duke.edu; wangjw28@163.com; xfyu1@zju.edu.cn; bzhao@partners.org; jianw@musc.edu; zyang@ksu.edu; yu.cong@nih.gov; weiming.yuan@usc.edu; Zongdi.feng@nationwidechildrens.org; juh13@psu.edu; hengx@missouri.edu; lsu@med.unc.edu; ywu8@gmu.edu; jwu@whu.edu.cn; tshuo@uic.edu; Shibojiang@fudan.edu.cn; sjiang@nybc.org; pinwang@usc.edu; rzhao@som.umaryland.edu; shuylong@mail.sysu.edu.cn; xuefeng.liu@georgetown.edu; yuxingli@som.umaryland.edu; shixia.wang@umassmed.edu; yhe@ipbcams.ac.cn; Pinghui.feng@usc.edu; ju-tao.guo@bblumberg.org; lin.liu@okstate.edu; hua.zhu@rutgers.edu; Jinhong.chang@bblumberg.org; jianzhu1012@gmail.com; ronghai@ucr.edu; jun.zhu@nih.gov; jliu4@uams.edu; xiangpeng.kong@med.nyu.edu; haoguanwu@outlook.com; Wenjun.liu@defence.gov.au; Liang.shan@wustl.edu; hliao@duke.edu; yuan2@upenn.edu; zxing@umn.edu; hongmin.li@health.ny.gov; pzheng@ihv.umaryland.edu; yaliu@ihv.umaryland.edu; jxw103@case.edu; Qiu, Xiangguo (PHAC/ASPC); Feng Shao; zlshi@wh.iov.cn; klan@whu.edu.cn; zengmsh@mail.sysu.edu.cn; Nan Yan; Zhang, Rong; liliwang@upenn.edu; Linheng Li; kli1@uthsc.edu; tsx@case.edu; ssun@mdanderson.org; ysang@tnstate.edu; Liu, Shan-Lu; zihai@musc.edu; wu@crystal.harvard.edu; Sun.Jie@mayo.edu; peijun@strubi.ox.ac.uk; jiayu@coh.org; bchen@crystal.harvard.edu; Wen, Haitao; Qu, Feng; Hezhao.Ji@umanitoba.ca Subject: Open Letter to be published in Science this week

Dear colleagues and friends:

I would like to share the news that our open letter entitled "Racial Profiling Harms Science" will be published in Science this Friday and should become online 2 pm this Thursday. The NIH response letter authored by Francis Collins and his leadership team will be published at the same time. Because both letters are still embargoed until 2 PM this Thursday, I am unable to share their contents at this time. SCBA members should receive an email alert today and tomorrow.

Please note changes have been made during the submission and revision process, and that CAHON and CBIS have joined to sign the letter. I will recap the details of this event sometime in

the future, but in the meantime, I would like to sincerely thank all of you for your patience and support.

特别致谢卢山,李子海和郑志明三位教授!

Cheers!

# Re: Open Letter to be published in Science this week

From <sup>.</sup>	Gao. Shou-ijang <gaos8@upmc.edu></gaos8@upmc.edu>
From: To:	Gao, Shou-jiang <gaos8@upmc.edu> Giu, Xiangguo (PHAC/ASPC) <xiangguo qiu@canada.ca="">, Liu, Shan-Lu <li><li><li><li><li></li><li></li><li></li><li></li><li></li><li></li><li></li><li></li><li></li><li></li><li></li><li></li><li></li><li></li><li></li><li></li><li></li><li></li><li></li><li></li><li></li><li></li><li></li><li></li><li></li><li></li><li></li><li></li><li></li><li></li><li></li><li></li><li></li><li></li><li></li><li></li><li></li><li></li><li></li><li></li><li></li><li></li><li></li><li></li><li></li><li></li><li></li><li></li><li></li><li></li><li></li><li></li><li></li><li></li><li></li><li></li><li></li><li></li><li></li><li></li><li></li><li></li><li></li><li></li><li></li><li></li><li></li><li></li><li></li><li></li><li></li><li></li><li></li><li></li><li></li><li></li><li></li><li></li><li></li><li></li><li></li><li></li><li></li><li></li><li></li><li></li><li></li><li></li><li></li><li></li><li></li><li></li><li></li><li></li><li></li><li></li><li></li><li></li><li></li><li></li><li></li><li></li><li></li><li></li><li></li><li></li><li></li><li></li><li></li><li></li><li></li><li></li><li></li><li></li><li></li><li></li><li></li><li></li><li></li><li></li><li></li><li></li><li></li><li></li><li></li><li></li><li></li><li></li><li></li><li></li><li></li><li></li><li></li><li></li><li></li><li></li><li></li><li></li><li></li><li>&lt;</li><li></li><li></li><li></li><li></li><li></li><li></li><li></li><li></li><li></li><li></li><li>&lt;</li><li>&lt;</li><li>&lt;</li><li>&lt;</li><li>&lt;</li><li>&lt;</li><li>&lt;</li><li>&lt;</li><li>&lt;</li><li>&lt;</li><li>&lt;</li><li>&lt;</li><li>&lt;</li><li>&lt;</li><li>&lt;</li><li>&lt;</li><li>&lt;</li><li>&lt;</li><li>&lt;</li><li>&lt;</li><li>&lt;</li><li>&lt;</li><li>&lt;</li><li>&lt;</li><li>&lt;</li><li>&lt;</li><li>&lt;</li><li>&lt;</li><li>&lt;</li><li>&lt;</li><li>&lt;</li><li>&lt;</li><li>&lt;</li><li>&lt;</li><li>&lt;</li><li>&lt;</li><li>&lt;</li><li>&lt;</li><li>&lt;</li><li>&lt;</li><li>&lt;</li><li>&lt;</li><li>&lt;</li><li>&lt;</li><li>&lt;</li><li>&lt;</li><li>&lt;</li><li>&lt;</li><li>&lt;</li><li>&lt;</li><li>&lt;</li><li>&lt;</li><li>&lt;</li><li>&lt;</li><li>&lt;</li><li>&lt;</li><li>&lt;</li><li>&lt;</li></li></li></li></li></xiangguo></gaos8@upmc.edu>
	<qu.28@osu.edu>, Hezhao.Ji@umanitoba.ca</qu.28@osu.edu>
Sent: Received:	March 19, 2019 10:31:41 AM CDT March 19, 2019 10:31:53 AM CDT

Dear Shan-Lu,

Thank you and all those who are involved in the process, which allow our voice to be heard by the community. Hope this will have an impact and change the mindset of the policy-makers, and public opinion.

Best,

SJ

## Shou-Jiang Gao

From: Qiu, Xiangguo (PHAC/ASPC) <xiangguo.qiu@canada.ca>

Sent: Tuesday, March 19, 2019 11:16:06 AM

**To:** Liu, Shan-Lu; zhengzhiming4@gmail.com; haitguo@iupui.edu; tzhou@mail.nih.gov; GCheng@mednet.ucla.edu; liangy@umn.edu; rli@vcu.edu; wjma@ksu.edu; xjmeng@vt.edu; Zhijian.Chen@UTSouthwestern.edu;

mluo@gsu.edu; zhangyj@umd.edu; xzhu1@umd.edu; jqiu@kumc.edu; lijun@uic.edu; fengwei.bai@usm.edu;

andyu@iupui.edu; reachxw@vt.edu; gluo@uab.edu; ldu@nybc.org; hxu@tulane.edu; liu\_fy@berkeley.edu;

shitao.li@okstate.edu; Shan.lu@umassmed.edu; haihu@UTMB.edu; wenzheho@temple.edu;

Qfeng4@central.uh.edu; tang@bio.fsu.edu; feng.li@sdstate.edu; ruilu@lsu.edu; sxiang2@unl.edu;

qiyi.tang@howard.edu; dingsw@ucr.edu; guohua@missouri.edu; bling@tulane.edu;

junwang@pharmacy.arizona.edu; lifang@umn.edu; wang518@umd.edu; Gao, Shou-jiang; pewang@uchc.edu;

xiangy@uthscsa.edu; fzhu@bio.fsu.edu; chen.liang@mcgill.ca; lyuan@vt.edu; fgao@duke.edu; wangjw28@163.com; xfyu1@zju.edu.cn; bzhao@partners.org; jianw@musc.edu; zyang@ksu.edu; yu.cong@nih.gov; weiming.yuan@usc.edu; Zongdi.feng@nationwidechildrens.org; juh13@psu.edu; hengx@missouri.edu; lsu@med.unc.edu; ywu8@gmu.edu; jwu@whu.edu.cn; tshuo@uic.edu; Shibojiang@fudan.edu.cn; sjiang@nybc.org; pinwang@usc.edu; rzhao@som.umaryland.edu; shuylong@mail.sysu.edu.cn; xuefeng.liu@georgetown.edu; yuxingli@som.umaryland.edu; shixia.wang@umassmed.edu; yhe@ipbcams.ac.cn; Pinghui.feng@usc.edu; jutao.guo@bblumberg.org; lin.liu@okstate.edu; hua.zhu@rutgers.edu; Jinhong.chang@bblumberg.org; jianzhu1012@gmail.com; ronghai@ucr.edu; jun.zhu@nih.gov; jliu4@uams.edu; xiangpeng.kong@med.nyu.edu; haoquanwu@outlook.com; Wenjun.liu@defence.gov.au; Liang.shan@wustl.edu; hliao@duke.edu; yuan2@upenn.edu; zxing@umn.edu; hongmin.li@health.ny.gov; pzheng@ihv.umaryland.edu; yaliu@ihv.umaryland.edu; jxw103@case.edu; Feng Shao; zlshi@wh.iov.cn; klan@whu.edu.cn; zengmsh@mail.sysu.edu.cn; Nan Yan; Zhang, Rong; liliwang@upenn.edu; Linheng Li; kli1@uthsc.edu; tsx@case.edu; ssun@mdanderson.org; ysang@tnstate.edu; zihai@musc.edu; wu@crystal.harvard.edu; Sun.Jie@mayo.edu; peijun@strubi.ox.ac.uk; jiayu@coh.org; bchen@crystal.harvard.edu; Wen, Haitao; Qu, Feng; Hezhao.Ji@umanitoba.ca

Subject: RE: Open Letter to be published in Science this week

## Shan-Lu,

Congrats!!! Many thanks to you and all involved in drafting and revising the letter. Look forward to reading it in press.

Best,

Xiangguo

## From: Liu, Shan-Lu [mailto:liu.6244@osu.edu]

Sent: 2019-03-19 8:53 AM

To: zhengzhiming4@gmail.com; haitguo@iupui.edu; tzhou@mail.nih.gov; GCheng@mednet.ucla.edu; liangy@umn.edu; rli@vcu.edu; wjma@ksu.edu; xjmeng@vt.edu; Zhijian.Chen@UTSouthwestern.edu; mluo@gsu.edu; zhangyj@umd.edu; xzhu1@umd.edu; jqiu@kumc.edu; lijun@uic.edu; fengwei.bai@usm.edu; andyu@iupui.edu; reachxw@vt.edu; gluo@uab.edu; ldu@nybc.org; hxu@tulane.edu; liu\_fy@berkeley.edu; shitao.li@okstate.edu; Shan.lu@umassmed.edu; haihu@UTMB.edu; wenzheho@temple.edu; Ofeng4@central.uh.edu; tang@bio.fsu.edu; feng.li@sdstate.edu; ruilu@lsu.edu; sxiang2@unl.edu; giyi.tang@howard.edu; dingsw@ucr.edu; guohua@missouri.edu; bling@tulane.edu; junwang@pharmacy.arizona.edu; lifang@umn.edu; wang518@umd.edu; gaos8@upmc.edu; pewang@uchc.edu; xiangy@uthscsa.edu; fzhu@bio.fsu.edu; chen.liang@mcgill.ca; lyuan@vt.edu; fgao@duke.edu; wangjw28@163.com; xfyu1@zju.edu.cn; bzhao@partners.org; jianw@musc.edu; zyang@ksu.edu; yu.cong@nih.gov; weiming.yuan@usc.edu; Zongdi.feng@nationwidechildrens.org; juh13@psu.edu; hengx@missouri.edu; lsu@med.unc.edu; ywu8@gmu.edu; jwu@whu.edu.cn; tshuo@uic.edu; Shibojiang@fudan.edu.cn; sjiang@nybc.org; pinwang@usc.edu; rzhao@som.umaryland.edu; shuylong@mail.sysu.edu.cn; xuefeng.liu@georgetown.edu; yuxingli@som.umaryland.edu; shixia.wang@umassmed.edu; yhe@ipbcams.ac.cn; Pinghui.feng@usc.edu; ju-tao.guo@bblumberg.org; lin.liu@okstate.edu; hua.zhu@rutgers.edu; Jinhong.chang@bblumberg.org; jianzhu1012@gmail.com; ronghai@ucr.edu; jun.zhu@nih.gov; jliu4@uams.edu; xiangpeng.kong@med.nyu.edu; haoguanwu@outlook.com; Wenjun.liu@defence.gov.au; Liang.shan@wustl.edu; hliao@duke.edu; yuan2@upenn.edu; zxing@umn.edu; hongmin.li@health.ny.gov; pzheng@ihv.umaryland.edu; yaliu@ihv.umaryland.edu; jxw103@case.edu; Qiu, Xiangguo (PHAC/ASPC); Feng Shao; zlshi@wh.iov.cn; klan@whu.edu.cn; zengmsh@mail.sysu.edu.cn; Nan Yan; Zhang, Rong; liliwang@upenn.edu; Linheng Li; kli1@uthsc.edu; tsx@case.edu; ssun@mdanderson.org; ysang@tnstate.edu; Liu, Shan-Lu; zihai@musc.edu; wu@crystal.harvard.edu; Sun.Jie@mayo.edu; peijun@strubi.ox.ac.uk; jiayu@coh.org; bchen@crystal.harvard.edu; Wen, Haitao; Qu, Feng; Hezhao.Ji@umanitoba.ca Subject: Open Letter to be published in Science this week

Dear colleagues and friends:

I would like to share the news that our open letter entitled "Racial Profiling Harms Science" will be published in Science this Friday and should become online 2 pm this Thursday. The NIH response letter authored by Francis Collins and his leadership team will be published at the same time.

Because both letters are still embargoed until 2 PM this Thursday, I am unable to share their contents at this time. SCBA members should receive an email alert today and tomorrow.

Please note changes have been made during the submission and revision process, and that CAHON and CBIS have joined to sign the letter. I will recap the details of this event sometime in the future, but in the meantime, I would like to sincerely thank all of you for your patience and support.

特别致谢卢山,李子海和郑志明三位教授!

Cheers!

# Re: Open Letter to be published in Science this week

From:	Hao Wu <wu@crystal.harvard.edu></wu@crystal.harvard.edu>
То:	Liu, Shan-Lu <liu.6244@osu.edu>, zhengzhiming4@gmail.com, haitguo@jupui.edu, tzhou@mail.nih.gov, GCheng@mednet.ucla.edu,</liu.6244@osu.edu>
	liangy@umn.edu, rli@vcu.edu, wjma@ksu.edu, xjmeng@vt.edu,
	Zhijian.Chen@UTSouthwestern.edu, mluo@gsu.edu, zhangyj@umd.edu,
	xzhu1@umd.edu, jqju@kumc.edu, lijun@uic.edu, fengwei.bai@usm.edu,
	andyu@iupui.edu, reachxw@vt.edu, gluo@uab.edu, ldu@nybc.org,
	hxu@tulane.edu, liu_fy@berkeley.edu, shitao.li@okstate.edu,
	Shan.lu@umassmed.edu, haihu@UTMB.edu, wenzheho@temple.edu,
	Qfeng4@central.uh.edu, tang@bio.fsu.edu, feng.li@sdstate.edu, ruilu@lsu.edu,
	sxiang2@unl.edu, qiyi.tang@howard.edu, dingsw@ucr.edu,
	guohua@missouri.edu, bling@tulane.edu, junwang@pharmacy.arizona.edu,
	lifang@umn.edu, wang518@umd.edu, gaos8@upmc.edu, pewang@uchc.edu,
	xiangy@uthscsa.edu, fzhu@bio.fsu.edu, chen.liang@mcgill.ca, lyuan@vt.edu,
	fgao@duke.edu, wangjw28@163.com, xfyu1@zju.edu.cn, bzhao@partners.org,
	jianw@musc.edu, zyang@ksu.edu, yu.cong@nih.gov, weiming.yuan@usc.edu,
	Zongdi.feng@nationwidechildrens.org, juh13@psu.edu, hengx@missouri.edu, lsu@med.unc.edu, ywu8@gmu.edu, jwu@whu.edu.cn, tshuo@uic.edu,
	Shibojiang@fudan.edu.cn, sjiang@nybc.org, pinwang@usc.edu,
	rzhao@som.umaryland.edu, shuylong@mail.sysu.edu.cn,
	xuefeng.liu@georgetown.edu, yuxingli@som.umaryland.edu,
	shixia.wang@umassmed.edu, yhe@ipbcams.ac.cn, Pinghui.feng@usc.edu, ju-
	tao.guo@bblumberg.org, lin.liu@okstate.edu, hua.zhu@rutgers.edu,
	Jinhong.chang@bblumberg.org, jianzhu1012@gmail.com, ronghai@ucr.edu,
	jun.zhu@nih.gov, jliu4@uams.edu, xiangpeng.kong@med.nyu.edu,
	haoquanwu@outlook.com, Wenjun.liu@defence.gov.au, Liang.shan@wustl.edu,
	hliao@duke.edu, yuan2@upenn.edu, zxing@umn.edu,
	hongmin.li@health.ny.gov, pzheng@ihv.umaryland.edu,
	yaliu@ihv.umaryland.edu, jxw103@case.edu, xiangguo.qiu@canada.ca, Feng
	Shao <shaofeng@nibs.ac.cn>, zlshi@wh.iov.cn, klan@whu.edu.cn, zengmsh@mail.sysu.edu.cn, Nan Yan <nan.yan@utsouthwestern.edu>,</nan.yan@utsouthwestern.edu></shaofeng@nibs.ac.cn>
	Zhang, Rong <rongzhang@wustl.edu>, liliwang@upenn.edu, Linheng Li</rongzhang@wustl.edu>
	<lil@stowers.org>, kli1@uthsc.edu, tsx@case.edu, ssun@mdanderson.org,</lil@stowers.org>
	ysang@tnstate.edu, zihai@musc.edu, Sun.Jie@mayo.edu,
	peijun@strubi.ox.ac.uk, jiayu@coh.org, bchen@crystal.harvard.edu, Wen, Haitao
	<haitao.wen@osumc.edu>, Qu, Feng <qu.28@osu.edu>,</qu.28@osu.edu></haitao.wen@osumc.edu>
	Hezhao.Ji@umanitoba.ca
Sent:	March 19, 2019 10:42:54 AM CDT
Received:	March 19, 2019 10:43:04 AM CDT
Good news! Thar	nk vou all! Best. Hao

Good news! Thank you all! Best, Hao

## From: "Liu, Shan-Lu" <liu.6244@osu.edu>

Date: Tuesday, March 19, 2019 at 9:53 AM

To: "zhengzhiming4@gmail.com" <zhengzhiming4@gmail.com>, "haitguo@iupui.edu" <haitguo@iupui.edu>, "tzhou@mail.nih.gov" <tzhou@mail.nih.gov>, "GCheng@mednet.ucla.edu" <GCheng@mednet.ucla.edu>, "liangy@umn.edu" <liangy@umn.edu>, "rli@vcu.edu" <rli@vcu.edu>, "wjma@ksu.edu" <wjma@ksu.edu>, "xjmeng@vt.edu" <xjmeng@vt.edu>, Zhijian Chen <Zhijian.Chen@UTSouthwestern.edu>, "mluo@gsu.edu" <mluo@gsu.edu>, "zhangyj@umd.edu" <zhangyj@umd.edu>, "xzhu1@umd.edu" <xzhu1@umd.edu>, "jqiu@kumc.edu" <jqiu@kumc.edu>, "lijun@uic.edu" <lijun@uic.edu>, "fengwei.bai@usm.edu" <fengwei.bai@usm.edu>, "andyu@iupui.edu" <andyu@iupui.edu>, "reachxw@vt.edu" <reachxw@vt.edu>, "gluo@uab.edu" <gluo@uab.edu>, "ldu@nybc.org" <ldu@nybc.org>, "hxu@tulane.edu" <hxu@tulane.edu>, "Ishan.lu@umassmed.edu" <liu\_fy@berkeley.edu>, "shitao.li@okstate.edu" <shitao.li@okstate.edu>, "wenzheho@temple.edu" <wenzheho@temple.edu>, "Qfeng4@central.uh.edu" <Qfeng4@central.uh.edu>, "ruilu@lsu.edu" <ruilu@lsu.edu"

"sxiang2@unl.edu" <sxiang2@unl.edu>, "qiyi.tang@howard.edu" <qiyi.tang@howard.edu>, "dingsw@ucr.edu" <dingsw@ucr.edu>, "guohua@missouri.edu" <guohua@missouri.edu>, "bling@tulane.edu" <bling@tulane.edu>, "junwang@pharmacy.arizona.edu" <junwang@pharmacy.arizona.edu>, "lifang@umn.edu" <lifang@umn.edu>, "wang518@umd.edu" <wang518@umd.edu>, "gaos8@upmc.edu" <gaos8@upmc.edu>, "pewang@uchc.edu" <pewang@uchc.edu>, "xiangy@uthscsa.edu" <xiangy@uthscsa.edu>, "fzhu@bio.fsu.edu" <fzhu@bio.fsu.edu>, "chen.liang@mcgill.ca" <chen.liang@mcgill.ca>, "lyuan@vt.edu" <lyuan@vt.edu>, "fgao@duke.edu" <fgao@duke.edu>, "wangjw28@163.com" <wangjw28@163.com>, "xfyu1@zju.edu.cn" <xfyu1@zju.edu.cn>, "bzhao@partners.org" <bzhao@partners.org>, "jianw@musc.edu" <jianw@musc.edu>, "zyang@ksu.edu" <zyang@ksu.edu>, "yu.cong@nih.gov" <yu.cong@nih.gov>, "weiming.yuan@usc.edu" <weiming.yuan@usc.edu>, "Zongdi.feng@nationwidechildrens.org" <Zongdi.feng@nationwidechildrens.org>, "juh13@psu.edu" <juh13@psu.edu>, "hengx@missouri.edu" <hengx@missouri.edu>, "lsu@med.unc.edu" <lsu@med.unc.edu>, "ywu8@gmu.edu" <ywu8@gmu.edu>, "jwu@whu.edu.cn" <jwu@whu.edu.cn>, "tshuo@uic.edu" <tshuo@uic.edu>, "Shibojiang@fudan.edu.cn" <Shibojiang@fudan.edu.cn>, "sjiang@nybc.org" <sjiang@nybc.org>, "pinwang@usc.edu" <pinwang@usc.edu>, "rzhao@som.umaryland.edu" <rzhao@som.umaryland.edu>, "shuylong@mail.sysu.edu.cn" <shuylong@mail.sysu.edu.cn>, "xuefeng.liu@georgetown.edu" <xuefeng.liu@georgetown.edu>, "yuxingli@som.umaryland.edu" <yuxingli@som.umaryland.edu>, "shixia.wang@umassmed.edu" <shixia.wang@umassmed.edu>, "yhe@ipbcams.ac.cn" <yhe@ipbcams.ac.cn>, "Pinghui.feng@usc.edu" <Pinghui.feng@usc.edu>, "ju-tao.guo@bblumberg.org" <ju-tao.guo@bblumberg.org>, "lin.liu@okstate.edu" <lin.liu@okstate.edu>, "hua.zhu@rutgers.edu" <hua.zhu@rutgers.edu>, "Jinhong.chang@bblumberg.org" <Jinhong.chang@bblumberg.org>, "jianzhu1012@gmail.com" <jianzhu1012@gmail.com>, "ronghai@ucr.edu" <ronghai@ucr.edu>, "jun.zhu@nih.gov" <jun.zhu@nih.gov>, "jliu4@uams.edu" <jliu4@uams.edu>, "xiangpeng.kong@med.nyu.edu" <xiangpeng.kong@med.nyu.edu>, "haoquanwu@outlook.com" <haoquanwu@outlook.com>, "Wenjun.liu@defence.gov.au" <Wenjun.liu@defence.gov.au>, "Liang.shan@wustl.edu" <Liang.shan@wustl.edu>, "hliao@duke.edu" <hliao@duke.edu>, "yuan2@upenn.edu" <yuan2@upenn.edu>, "zxing@umn.edu" <zxing@umn.edu>, "hongmin.li@health.ny.gov" <hongmin.li@health.ny.gov>, "pzheng@ihv.umaryland.edu" <pzheng@ihv.umaryland.edu>, "yaliu@ihv.umaryland.edu" <yaliu@ihv.umaryland.edu>, "jxw103@case.edu" <jxw103@case.edu>, "xiangguo.qiu@canada.ca" <xiangguo.qiu@canada.ca>, Feng Shao <shaofeng@nibs.ac.cn>, "zlshi@wh.iov.cn" <zlshi@wh.iov.cn>, "klan@whu.edu.cn" <klan@whu.edu.cn>, "zengmsh@mail.sysu.edu.cn" <zengmsh@mail.sysu.edu.cn>, Nan Yan <Nan.Yan@UTSouthwestern.edu>, "Zhang, Rong" <rongzhang@wustl.edu>, "liliwang@upenn.edu" wang@upenn.edu>, Linheng Li <LIL@stowers.org>, "kli1@uthsc.edu" <kli1@uthsc.edu>, Tsan Sam Xiao <tsx@case.edu>, "ssun@mdanderson.org" <ssun@mdanderson.org>, "ysang@tnstate.edu" <ysang@tnstate.edu>, "Liu, Shan-Lu" <liu.6244@osu.edu>, "zihai@musc.edu" <zihai@musc.edu>, "wu@crystal.harvard.edu" <wu@crystal.harvard.edu>, "Sun.Jie@mayo.edu" <Sun.Jie@mayo.edu>, "peijun@strubi.ox.ac.uk" <peijun@strubi.ox.ac.uk>, "jiayu@coh.org" <jiayu@coh.org>, "bchen@crystal.harvard.edu" <bchen@crystal.harvard.edu>, "Wen, Haitao" <Haitao.Wen@osumc.edu>, "Qu, Feng" <qu.28@osu.edu>, "Hezhao.Ji@umanitoba.ca" <Hezhao.Ji@umanitoba.ca> Subject: Open Letter to be published in Science this week

Dear colleagues and friends:

I would like to share the news that our open letter entitled "Racial Profiling Harms Science" will be published in Science this Friday and should become online 2 pm this Thursday. The NIH response letter authored by Francis Collins and his leadership team will be published at the same time. Because both letters are still embargoed until 2 PM this Thursday, I am unable to share their contents at this time. SCBA members should receive an email alert today and tomorrow.

Please note changes have been made during the submission and revision process, and that CAHON and CBIS have joined to sign the letter. I will recap the details of this event sometime in

the future, but in the meantime, I would like to sincerely thank all of you for your patience and support.

特别致谢卢山,李子海和郑志明三位教授!

Cheers!

# RE: Open Letter to be published in Science this week

From: To: Sang, Yongming (ysang) <ysang@tnstate.edu>

Pinghui Feng <pinghuif@usc.edu>, Qiu, Xiangguo (PHAC/ASPC) <xiangguo.qiu@canada.ca>, Liu, Shan-Lu <liu.6244@osu.edu>, zhengzhiming4@gmail.com, haitguo@iupui.edu, tzhou@mail.nih.gov, GCheng@mednet.ucla.edu, liangy@umn.edu, rli@vcu.edu, wjma@ksu.edu, xjmeng@vt.edu, Zhijian.Chen@UTSouthwestern.edu, mluo@gsu.edu, zhangyj@umd.edu, xzhu1@umd.edu, jqiu@kumc.edu, lijun@uic.edu, fengwei.bai@usm.edu, andyu@iupui.edu, reachxw@vt.edu, gluo@uab.edu, ldu@nvbc.org. hxu@tulane.edu, liu fv@berkelev.edu, shitao.li@okstate.edu. Shan.lu@umassmed.edu, haihu@UTMB.edu, wenzheho@temple.edu, Qfeng4@central.uh.edu, tang@bio.fsu.edu, feng.li@sdstate.edu, ruilu@lsu.edu, sxiang2@unl.edu, givi.tang@howard.edu, dingsw@ucr.edu, guohua@missouri.edu, bling@tulane.edu, junwang@pharmacy.arizona.edu, lifang@umn.edu, wang518@umd.edu, gaos8@upmc.edu, pewang@uchc.edu, xiangy@uthscsa.edu, fzhu@bio.fsu.edu, chen.liang@mcgill.ca, lyuan@vt.edu, fgao@duke.edu, wangjw28@163.com, xfyu1@zju.edu.cn, bzhao@partners.org, jianw@musc.edu, zyang@ksu.edu, yu.cong@nih.gov, Weiming Yuan <weiming.yuan@usc.edu>, Zongdi.feng@nationwidechildrens.org, iuh13@psu.edu, henax@missouri.edu, lsu@med.unc.edu, vwu8@amu.edu, jwu@whu.edu.cn, tshuo@uic.edu, Shibojiang@fudan.edu.cn, sjiang@nybc.org, Pin Wang <pinwang@usc.edu>, rzhao@som.umaryland.edu, shuylong@mail.sysu.edu.cn, xuefeng.liu@georgetown.edu, yuxingli@som.umaryland.edu, shixia.wang@umassmed.edu, yhe@ipbcams.ac.cn, ju-tao.guo@bblumberg.org, lin.liu@okstate.edu, hua.zhu@rutgers.edu, Jinhong.chang@bblumberg.org, jianzhu1012@gmail.com, ronghai@ucr.edu, jun.zhu@nih.gov, jliu4@uams.edu, xiangpeng.kong@med.nyu.edu, haoquanwu@outlook.com, Wenjun.liu@defence.gov.au, Liang.shan@wustl.edu, hliao@duke.edu, vuan2@upenn.edu, zxing@umn.edu, hongmin.li@health.nv.gov. pzheng@ihv.umaryland.edu, yaliu@ihv.umaryland.edu, jxw103@case.edu, Feng Shao <shaofeng@nibs.ac.cn>, zlshi@wh.iov.cn, klan@whu.edu.cn, zengmsh@mail.sysu.edu.cn, Nan Yan <Nan.Yan@UTSouthwestern.edu>, Zhang, Rong <rongzhang@wustl.edu>, liliwang@upenn.edu, Linheng Li <LIL@stowers.org>, kli1@uthsc.edu, tsx@case.edu, ssun@mdanderson.org, zihai@musc.edu, wu@crystal.harvard.edu, Sun.Jie@mayo.edu, peijun@strubi.ox.ac.uk, jiayu@coh.org, bchen@crystal.harvard.edu, Wen, Haitao <Haitao.Wen@osumc.edu>, Qu, Feng <qu.28@osu.edu>, Hezhao.Ji@umanitoba.ca Sent: March 19, 2019 10:51:11 AM CDT Received: March 19, 2019 10:51:23 AM CDT

Hi Shan-Lu,

#### Great work! Appreciate for your leadership and effort. Regards, Yongming

# From: Pinghui Feng <pinghuif@usc.edu>

Sent: Tuesday, March 19, 2019 10:29 AM

To: Qiu, Xiangguo (PHAC/ASPC) <xiangguo.qiu@canada.ca>; Liu, Shan-Lu <liu.6244@osu.edu>; zhengzhiming4@gmail.com; haitguo@iupui.edu; tzhou@mail.nih.gov; GCheng@mednet.ucla.edu; liangy@umn.edu; rli@vcu.edu; wjma@ksu.edu; xjmeng@vt.edu; Zhijian.Chen@UTSouthwestern.edu; mluo@gsu.edu; zhangyj@umd.edu; xzhu1@umd.edu; jqiu@kumc.edu; lijun@uic.edu; fengwei.bai@usm.edu; andyu@iupui.edu; reachxw@vt.edu; gluo@uab.edu; ldu@nybc.org; hxu@tulane.edu; liu\_fy@berkeley.edu; shitao.li@okstate.edu; Shan.lu@umassmed.edu; haihu@UTMB.edu; wenzheho@temple.edu; Qfeng4@central.uh.edu; tang@bio.fsu.edu; feng.li@sdstate.edu; ruilu@lsu.edu; sxiang2@unl.edu; qiyi.tang@howard.edu; dingsw@ucr.edu; guohua@missouri.edu; bling@tulane.edu; junwang@pharmacy.arizona.edu; lifang@umn.edu; wang518@umd.edu; gaos8@upmc.edu; pewang@uchc.edu; xiangy@uthscsa.edu; fzhu@bio.fsu.edu; chen.liang@mcgill.ca; lyuan@vt.edu; fgao@duke.edu; wangjw28@163.com; xfyu1@zju.edu.cn; bzhao@partners.org; jianw@musc.edu; zyang@ksu.edu; yu.cong@nih.gov; Weiming Yuan <weiming.yuan@usc.edu>; Zongdi.feng@nationwidechildrens.org; juh13@psu.edu; hengx@missouri.edu; lsu@med.unc.edu; ywu8@gmu.edu; jwu@whu.edu.cn; tshuo@uic.edu; Shibojiang@fudan.edu.cn; sjiang@nybc.org; Pin Wang <pinwang@usc.edu>; rzhao@som.umaryland.edu; shuylong@mail.sysu.edu.cn; xuefeng.liu@georgetown.edu; yuxingli@som.umaryland.edu; shixia.wang@umassmed.edu; yhe@ipbcams.ac.cn; ju-tao.guo@bblumberg.org; lin.liu@okstate.edu; hua.zhu@rutgers.edu; Jinhong.chang@bblumberg.org; jianzhu1012@gmail.com; ronghai@ucr.edu; jun.zhu@nih.gov; jliu4@uams.edu; xiangpeng.kong@med.nyu.edu; haoquanwu@outlook.com; Wenjun.liu@defence.gov.au; Liang.shan@wustl.edu; hliao@duke.edu; yuan2@upenn.edu; zxing@umn.edu; hongmin.li@health.ny.gov; pzheng@ihv.umaryland.edu; yaliu@ihv.umaryland.edu; jxw103@ccase.edu; Feng Shao <shaofeng@nibs.ac.cn>; zlshi@wh.iov.cn; klan@whu.edu.cn; zengmsh@mail.sysu.edu.cn; Nan Yan <Nan.Yan@UTSouthwestern.edu>; Zhang, Rong <rongzhang@wustl.edu>; liliwang@upenn.edu; Linheng Li <LIL@stowers.org>; kli1@uthsc.edu; tsx@ccase.edu; ssun@mdanderson.org; Sang, Yongming (ysang) <ysang@tnstate.edu>; zihai@musc.edu; wu@crystal.harvard.edu; Sun.Jie@mayo.edu; peijun@strubi.ox.ac.uk; jiayu@coh.org; bchen@crystal.harvard.edu; Wen, Haitao <Haitao.Wen@osumc.edu>; Qu, Feng <qu.28@osu.edu>; Hezhao.Ji@umanitoba.ca

Subject: Re: Open Letter to be published in Science this week

## [EXTERNAL]

Dear Shan-Lu,

Thank your team for your hard work and leadership. Great work!

All the best, Pinghui

## From: Qiu, Xiangguo (PHAC/ASPC) <<u>xiangguo.qiu@canada.ca</u>>

Sent: Tuesday, March 19, 2019 8:16:06 AM

To: Liu, Shan-Lu; zhengzhiming4@gmail.com; haitguo@iupui.edu; tzhou@mail.nih.gov; GCheng@mednet.ucla.edu; liangy@umn.edu; rli@vcu.edu; wjma@ksu.edu; xjmeng@vt.edu; Zhijian.Chen@UTSouthwestern.edu; mluo@gsu.edu; zhangyj@umd.edu; xzhu1@umd.edu; jqiu@kumc.edu; lijun@uic.edu; fengwei.bai@usm.edu; andyu@iupui.edu; reachxw@vt.edu; gluo@uab.edu; ldu@nybc.org; hxu@tulane.edu; liu fy@berkeley.edu; shitao.li@okstate.edu; Shan.lu@umassmed.edu; haihu@UTMB.edu; wenzheho@temple.edu; Qfeng4@central.uh.edu; tang@bio.fsu.edu; feng.li@sdstate.edu; ruilu@lsu.edu; sxiang2@unl.edu; giyi.tang@howard.edu; dingsw@ucr.edu; guohua@missouri.edu; bling@tulane.edu; junwang@pharmacy.arizona.edu; lifang@umn.edu; wang518@umd.edu; gaos8@upmc.edu; pewang@uchc.edu; xiangy@uthscsa.edu; fzhu@bio.fsu.edu; chen.liang@mcgill.ca; lyuan@vt.edu; fgao@duke.edu; wangjw28@163.com; xfyu1@zju.edu.cn; bzhao@partners.org; jianw@musc.edu; zyang@ksu.edu; yu.cong@nih.gov; Weiming Yuan; Zongdi.feng@nationwidechildrens.org; juh13@psu.edu; hengx@missouri.edu; lsu@med.unc.edu; ywu8@gmu.edu; jwu@whu.edu.cn; tshuo@uic.edu; Shibojiang@fudan.edu.cn; sjiang@nybc.org; Pin Wang; rzhao@som.umaryland.edu; shuylong@mail.sysu.edu.cn; xuefeng.liu@georgetown.edu; yuxingli@som.umaryland.edu; shixia.wang@umassmed.edu; yhe@ipbcams.ac.cn; Pinghui Feng; jutao.guo@bblumberg.org; lin.liu@okstate.edu; hua.zhu@rutgers.edu; Jinhong.chang@bblumberg.org; jianzhu1012@gmail.com; ronghai@ucr.edu; jun.zhu@nih.gov; jliu4@uams.edu; xiangpeng.kong@med.nyu.edu; haoquanwu@outlook.com; Wenjun.liu@defence.gov.au; Liang.shan@wustl.edu; hliao@duke.edu; yuan2@upenn.edu; zxing@umn.edu; hongmin.li@health.ny.gov; pzheng@ihv.umaryland.edu; yaliu@ihv.umaryland.edu; jxw103@case.edu; Feng Shao; zlshi@wh.iov.cn; klan@whu.edu.cn; zengmsh@mail.sysu.edu.cn; Nan Yan; Zhang, Rong; liliwang@upenn.edu; Linheng Li; kli1@uthsc.edu; tsx@case.edu; ssun@mdanderson.org; ysang@tnstate.edu; zihai@musc.edu; wu@crystal.harvard.edu; Sun.Jie@mayo.edu; peijun@strubi.ox.ac.uk; jiayu@coh.org; bchen@crystal.harvard.edu; Wen, Haitao; Qu, Feng; Hezhao.Ji@umanitoba.ca

Subject: RE: Open Letter to be published in Science this week

Shan-Lu,

Congrats!!! Many thanks to you and all involved in drafting and revising the letter. Look forward to reading it in press.

## Xiangguo

#### From: Liu, Shan-Lu [mailto:liu.6244@osu.edu] Sent: 2019-03-19 8:53 AM

To: zhengzhiming4@gmail.com; haitguo@iupui.edu; tzhou@mail.nih.gov; GCheng@mednet.ucla.edu; liangy@umn.edu; rli@vcu.edu; wjma@ksu.edu; xjmeng@vt.edu; Zhijian.Chen@UTSouthwestern.edu; mluo@gsu.edu; zhangyj@umd.edu; xzhu1@umd.edu; jqiu@kumc.edu; lijun@uic.edu; fengwei.bai@usm.edu; andyu@iupui.edu; reachxw@vt.edu; gluo@uab.edu; ldu@nybc.org; hxu@tulane.edu; liu fy@berkeley.edu; shitao.li@okstate.edu; Shan.lu@umassmed.edu; haihu@UTMB.edu; wenzheho@temple.edu; Qfeng4@central.uh.edu; tang@bio.fsu.edu; feng.li@sdstate.edu; ruilu@lsu.edu; sxiang2@unl.edu; giyi.tang@howard.edu; dingsw@ucr.edu; guohua@missouri.edu; bling@tulane.edu; junwang@pharmacy.arizona.edu; lifang@umn.edu; wang518@umd.edu; gaos8@upmc.edu; pewang@uchc.edu; xiangy@uthscsa.edu; fzhu@bio.fsu.edu; chen.liang@mcgill.ca; lyuan@vt.edu; fgao@duke.edu; wangjw28@163.com; xfyu1@zju.edu.cn; bzhao@partners.org; jianw@musc.edu; zyang@ksu.edu; yu.cong@nih.gov; weiming.yuan@usc.edu; Zongdi.feng@nationwidechildrens.org; juh13@psu.edu; hengx@missouri.edu; lsu@med.unc.edu; ywu8@gmu.edu; jwu@whu.edu.cn; tshuo@uic.edu; Shibojiang@fudan.edu.cn; sjiang@nybc.org; pinwang@usc.edu; rzhao@som.umaryland.edu; shuylong@mail.sysu.edu.cn; xuefeng.liu@georgetown.edu; yuxingli@som.umaryland.edu; shixia.wang@umassmed.edu; yhe@ipbcams.ac.cn; Pinghui.feng@usc.edu; ju-tao.guo@bblumberg.org; lin.liu@okstate.edu; hua.zhu@rutgers.edu; Jinhong.chang@bblumberg.org; jianzhu1012@gmail.com; ronghai@ucr.edu; jun.zhu@nih.gov; jliu4@uams.edu; xiangpeng.kong@med.nyu.edu; haoguanwu@outlook.com; Wenjun.liu@defence.gov.au; Liang.shan@wustl.edu; hliao@duke.edu; yuan2@upenn.edu; zxing@umn.edu; hongmin.li@health.ny.gov; pzheng@ihv.umaryland.edu; yaliu@ihv.umaryland.edu; jxw103@case.edu; Qiu, Xiangguo (PHAC/ASPC); Feng Shao; zlshi@wh.iov.cn; klan@whu.edu.cn; zengmsh@mail.sysu.edu.cn; Nan Yan; Zhang, Rong; liliwang@upenn.edu; Linheng Li; kli1@uthsc.edu; tsx@case.edu; ssun@mdanderson.org; ysang@tnstate.edu; Liu, Shan-Lu; zihai@musc.edu; wu@crystal.harvard.edu; Sun.Jie@mayo.edu; peijun@strubi.ox.ac.uk; jiayu@coh.org; bchen@crystal.harvard.edu; Wen, Haitao; Qu, Feng; Hezhao.Ji@umanitoba.ca Subject: Open Letter to be published in Science this week

Dear colleagues and friends:

I would like to share the news that our open letter entitled "Racial Profiling Harms Science" will be published in Science this Friday and should become online 2 pm this Thursday. The NIH response letter authored by Francis Collins and his leadership team will be published at the same time. Because both letters are still embargoed until 2 PM this Thursday, I am unable to share their contents at this time. SCBA members should receive an email alert today and tomorrow.

Please note changes have been made during the submission and revision process, and that CAHON and CBIS have joined to sign the letter. I will recap the details of this event sometime in the future, but in the meantime, I would like to sincerely thank all of you for your patience and support.

特别致谢卢山,李子海和郑志明三位教授!

Cheers!

# RE: Open Letter to be published in Science this week

From: To:	Li, Hongmin (HEALTH) <hongmin.li@health.ny.gov> Liu, Shan-Lu <li>Liu.6244@osu.edu&gt;, zhengzhiming4@gmail.com, haitguo@iupui.edu, tzhou@mail.nih.gov, GCheng@mednet.ucla.edu, liangy@umn.edu, rli@vcu.edu, wjma@ksu.edu, xjmeng@vt.edu, Zhijjan.Chen@UTSouthwestern.edu, mluo@gsu.edu, zhangyj@umd.edu, xzhu1@umd.edu, jqiu@kumc.edu, lijun@uic.edu, fengwei.bai@usm.edu, andyu@iupui.edu, reachxw@vt.edu, gluo@uab.edu, ldu@nybc.org, hxu@tulane.edu, liu_fy@berkeley.edu, shitao.li@okstate.edu, Shan.lu@umassmed.edu, hainu@UTMB.edu, wenzheho@temple.edu, Qfeng4@central.uh.edu, tang@bio.fsu.edu, feng.li@sdstate.edu, ruliu@lsu.edu, sxiang2@unl.edu, qiyi.tang@howard.edu, dingsw@ucr.edu, guohua@missouri.edu, bling@tulane.edu, junwang@pharmacy.arizona.edu, lifang@umn.edu, wang518@umd.edu, gaos8@upmc.edu, pewang@uchc.edu, xiangy@uthscsa.edu, fzhu@bio.fsu.edu, chen.liang@mcgill.ca, lyuan@vt.edu, fgao@duke.edu, wangiv28@163.com, xfyu1@zju.edu.ch, bzhao@partners.org, jianw@musc.edu, zyang@ksu.edu, yu.cong@nih.gov, weiming.yuan@usc.edu, Zongdi.feng@nationwidechildrens.org, juh13@psu.edu, hengx@missouri.edu, lsu@med.unc.edu, ywu8@gmu.edu, jwu@whu.edu.cn, tshuo@uic.edu, Shibojiang@fudan.edu.cn, sjiang@nybc.org, pinwang@usc.edu, rzhao@som.umaryland.edu, shuylong@mail.sysu.edu.cn, xuefeng.liu@georgetown.edu, yuxingli@som.umaryland.edu, shixia.wang@umassmed.edu, yhe@ipbcams.ac.cn, Pinghui.feng@usc.edu, ju- tao.guo@bblumberg.org, jianzhu1012@gmail.com, ronghai@ucr.edu, Jinhong.chang@bblumberg.org, jianzhu1012@gmail.com, ronghai@ucr.edu, haoquanwu@outlook.com, Wenjun.liu@defence.gov.au, Liang.shan@wustl.edu, hliao@duke.edu, yuan2@upenn.edu, zxing@umn.edu, zzheng@ihv.umaryland.edu, yaliu@ihv.umaryland.edu, jxw103@case.edu, xiangguo.qiu@canada.ca, Feng Shao <shaofeng@nibs.ac.cn>, zlshi@wh.iov.cn, klan@whu.edu.cn, zengmsh@mail.sysu.edu.cn, Nar Yan <nan.yan.edu.cn, nar="" yan<br="" zengmsh@mail.sysu.edu.cn,=""><nan.yan.edu.cn, nar="" yan<br="" zengmsh@mail.sysu.edu.cn,=""><nan.yan.edu.cn, nar<br="" zengmsh@mail.sysu.edu.cn,="">angwhu.edu.cn, zengmsh@mail.sysu.edu.cn, Nar Nan.Yan.edu.c</nan.yan.edu.cn,></nan.yan.edu.cn,></nan.yan.edu.cn,></shaofeng@nibs.ac.cn></li></hongmin.li@health.ny.gov>
Sent: Received:	March 19, 2019 10:54:48 AM CDT March 19, 2019 10:54:59 AM CDT

Great work and accomplishment. Appreciate for your leadership and effort. Thanks for hard work. HM

## From: Liu, Shan-Lu <liu.6244@osu.edu>

Sent: Tuesday, March 19, 2019 9:53 AM

To: zhengzhiming4@gmail.com; haitguo@iupui.edu; tzhou@mail.nih.gov; GCheng@mednet.ucla.edu; liangy@umn.edu; rli@vcu.edu; wjma@ksu.edu; xjmeng@vt.edu; Zhijian.Chen@UTSouthwestern.edu; mluo@gsu.edu; zhangyj@umd.edu; xzhu1@umd.edu; jqiu@kumc.edu; lijun@uic.edu; fengwei.bai@usm.edu; andyu@iupui.edu; reachxw@vt.edu; gluo@uab.edu; ldu@nybc.org; hxu@tulane.edu; liu\_fy@berkeley.edu; shitao.li@okstate.edu; Shan.lu@umassmed.edu; haihu@UTMB.edu; wenzheho@temple.edu; Qfeng4@central.uh.edu; tang@bio.fsu.edu; feng.li@sdstate.edu; ruilu@lsu.edu; sxiang2@unl.edu; qiyi.tang@howard.edu; dingsw@ucr.edu; guohua@missouri.edu; bling@tulane.edu; junwang@pharmacy.arizona.edu; lifang@umn.edu; wang518@umd.edu; gaos8@upmc.edu; pewang@uchc.edu; xiangy@uthscsa.edu; fzhu@bio.fsu.edu; chen.liang@mcgill.ca; lyuan@vt.edu; fgao@duke.edu; wangjw28@163.com; xfyu1@zju.edu.cn; bzhao@partners.org; jianw@musc.edu; zyang@ksu.edu; yu.cong@nih.gov; weiming.yuan@usc.edu; Zongdi.feng@nationwidechildrens.org; juh13@psu.edu; hengx@missouri.edu; lsu@med.unc.edu; ywu8@gmu.edu; jwu@whu.edu.cn; tshuo@uic.edu; Shibojiang@fudan.edu.cn; sjiang@nybc.org; pinwang@usc.edu; rzhao@som.umaryland.edu; shuylong@mail.sysu.edu.cn; xuefeng.liu@georgetown.edu; yuxingli@som.umaryland.edu; shixia.wang@umassmed.edu; yhe@ipbcams.ac.cn; Pinghui.feng@usc.edu; jutao.guo@bblumberg.org; lin.liu@okstate.edu; hua.zhu@rutgers.edu; Jinhong.chang@bblumberg.org; jianzhu1012@gmail.com; ronghai@ucr.edu; jun.zhu@nih.gov; jliu4@uams.edu; xiangpeng.kong@med.nyu.edu; haoquanwu@outlook.com; Wenjun.liu@defence.gov.au; Liang.shan@wustl.edu; hliao@duke.edu; yuan2@upenn.edu; zxing@umn.edu; Li, Hongmin (HEALTH) <hongmin.li@health.ny.gov>; pzheng@ihv.umaryland.edu; yaliu@ihv.umaryland.edu; jxw103@case.edu; xiangguo.qiu@canada.ca; Feng Shao <shaofeng@nibs.ac.cn>; zlshi@wh.iov.cn; klan@whu.edu.cn; zengmsh@mail.sysu.edu.cn; Nan Yan <Nan.Yan@UTSouthwestern.edu>; Zhang, Rong <rongzhang@wustl.edu>; liliwang@upenn.edu; Linheng Li <LIL@stowers.org>; kli1@uthsc.edu; tsx@case.edu; ssun@mdanderson.org; ysang@tnstate.edu; Liu, Shan-Lu <liu.6244@osu.edu>; zihai@musc.edu; wu@crystal.harvard.edu; Sun.Jie@mayo.edu; peijun@strubi.ox.ac.uk; jiayu@coh.org; bchen@crystal.harvard.edu; Wen, Haitao <Haitao.Wen@osumc.edu>; Qu, Feng <qu.28@osu.edu>; Hezhao.Ji@umanitoba.ca

Subject: Open Letter to be published in Science this week

ATTENTION: This email came from an external source. Do not open attachments or click on links from unknown senders or unexpected emails.

Dear colleagues and friends:

I would like to share the news that our open letter entitled "Racial Profiling Harms Science" will be published in Science this Friday and should become online 2 pm this Thursday. The NIH response letter authored by Francis Collins and his leadership team will be published at the same time. Because both letters are still embargoed until 2 PM this Thursday, I am unable to share their contents at this time. SCBA members should receive an email alert today and tomorrow.

Please note changes have been made during the submission and revision process, and that CAHON and CBIS have joined to sign the letter. I will recap the details of this event sometime in the future, but in the meantime, I would like to sincerely thank all of you for your patience and support.

特别致谢卢山,李子海和郑志明三位教授!

Cheers!

# Re: Open Letter to be published in Science this week

To: Liu, Shan-Lu <li>Steyner violation of the state of th</li>	From:	Su, Lishan <lishan_su@med.unc.edu></lishan_su@med.unc.edu>
haitguo@iupui.edu, tzhou@mail.nih.gov, GCheng@mednet.ucla.edu, liangy@umn.edu, rli@vcu.edu, wjma@ksu.edu, xjmeng@vt.edu, Zhijian.Chen@UTSouthwestern.edu, mluo@gsu.edu, zhangyj@umd.edu, xzhu1@umd.edu, jqiu@kumc.edu, lijun@uic.edu, fengwei.bai@usm.edu, andyu@iupui.edu, reachxw@vt.edu, gluo@uab.edu, ldu@nybc.org, hxu@tulane.edu, liu_fy@berkeley.edu, shitao.li@okstate.edu, Shan.lu@umassmed.edu, haihu@UTMB.edu, wenzheho@temple.edu, Qfeng4@central.uh.edu, tang@bio.fsu.edu, feng.li@sdstate.edu, ruilu@lsu.edu, sxiang2@unl.edu, qiyi.tang@howard.edu, dingsw@ucr.edu, guohua@missouri.edu, bling@tulane.edu, junwang@pharmacy.arizona.edu, lifang@umn.edu, wang518@umd.edu, gaos8@upmc.edu, pewang@uchc.edu, xiangy@uthscsa.edu, fzhu@bio.fsu.edu, chen.liang@mcgill.ca, lyuan@vt.edu, fgao@duke.edu, wangjw28@163.com, xfyu1@zju.edu.cn, bzhao@partners.org, jianw@musc.edu, zyang@ksu.edu, yu.cong@nih.gov, weiming.yuan@usc.edu, Zongdi.feng@nationwidechildrens.org, juh13@psu.edu, hengx@missouri.edu, ywu8@gmu.edu, jwu@whu.edu.cn, tshuo@uic.edu, Shibojiang@fudan.edu.cn, sjiang@nybc.org, pinwang@usc.edu, rzhao@som.umaryland.edu, shuylong@mail.sysu.edu.cn, xuefeng.liu@georgetown.edu, yuxingli@som.umaryland.edu, shixia.wang@umassmed.edu, yhe@ipbcams.ac.cn, Pinghui.feng@usc.edu, ju-tao.guo@bblumberg.org,		
Zhijian.Chen@UTSouthwestern.edu, mluo@gsu.edu, zhangyj@umd.edu, xzhu1@umd.edu, jqiu@kumc.edu, lijun@uic.edu, fengwei.bai@usm.edu, andyu@iupui.edu, reachxw@vt.edu, gluo@uab.edu, ldu@nybc.org, hxu@tulane.edu, liu_fy@berkeley.edu, shitao.li@okstate.edu, Shan.lu@umassmed.edu, haihu@UTMB.edu, wenzheho@temple.edu, Qfeng4@central.uh.edu, tang@bio.fsu.edu, feng.li@sdstate.edu, ruilu@lsu.edu, sxiang2@unl.edu, qiyi.tang@howard.edu, dingsw@ucr.edu, guohua@missouri.edu, bling@tulane.edu, junwang@pharmacy.arizona.edu, lifang@umn.edu, wang518@umd.edu, gaos8@upmc.edu, pewang@uchc.edu, xiangy@uthscsa.edu, fzhu@bio.fsu.edu, chen.liang@mcgill.ca, lyuan@vt.edu, fgao@duke.edu, wangjw28@163.com, xfyu1@zju.edu.cn, bzhao@partners.org, jianw@musc.edu, zyang@ksu.edu, yu.cong@nih.gov, weiming.yuan@usc.edu, Zongdi.feng@nationwidechildrens.org, juh13@psu.edu, hengx@missouri.edu, ywu8@gmu.edu, jwu@whu.edu.cn, tshuo@uic.edu, Shibojiang@fudan.edu.cn, sjiang@nybc.org, pinwang@usc.edu, rzhao@som.umaryland.edu, shuylong@mail.sysu.edu.cn, xuefeng.liu@georgetown.edu, yuxingli@som.umaryland.edu, shixia.wang@umassmed.edu, yhe@ipbcams.ac.cn, Pinghui.feng@usc.edu, ju-tao.guo@bblumberg.org,		
xzhu1@umd.edu, jqiu@kumc.edu, lijun@uic.edu, fengwei.bai@usm.edu, andyu@iupui.edu, reachxw@vt.edu, gluo@uab.edu, ldu@nybc.org, hxu@tulane.edu, liu_fy@berkeley.edu, shitao.li@okstate.edu, Shan.lu@umassmed.edu, haihu@UTMB.edu, wenzheho@temple.edu, Qfeng4@central.uh.edu, tang@bio.fsu.edu, feng.li@sdstate.edu, ruilu@lsu.edu, sxiang2@unl.edu, qiyi.tang@howard.edu, dingsw@ucr.edu, guohua@missouri.edu, bling@tulane.edu, junwang@pharmacy.arizona.edu, lifang@umn.edu, wang518@umd.edu, gaos8@upmc.edu, pewang@uchc.edu, xiangy@uthscsa.edu, fzhu@bio.fsu.edu, chen.liang@mcgill.ca, lyuan@vt.edu, fgao@duke.edu, wangjw28@163.com, xfyu1@zju.edu.cn, bzhao@partners.org, jianw@musc.edu, zyang@ksu.edu, yu.cong@nih.gov, weiming.yuan@usc.edu, Zongdi.feng@nationwidechildrens.org, juh13@psu.edu, hengx@missouri.edu, ywu8@gmu.edu, jwu@whu.edu.cn, tshuo@uic.edu, Shibojiang@fudan.edu.cn, sjiang@nybc.org, pinwang@usc.edu, rzhao@som.umaryland.edu, shuylong@mail.sysu.edu.cn, xuefeng.liu@georgetown.edu, yuxingli@som.umaryland.edu, shixia.wang@umassmed.edu, yhe@ipbcams.ac.cn, Pinghui.feng@usc.edu, ju-tao.guo@bblumberg.org,		
andyu@iupui.edu, reachxw@vt.edu, gluo@uab.edu, ldu@nybc.org, hxu@tulane.edu, liu_fy@berkeley.edu, shitao.li@okstate.edu, Shan.lu@umassmed.edu, haihu@UTMB.edu, wenzheho@temple.edu, Qfeng4@central.uh.edu, tang@bio.fsu.edu, feng.li@sdstate.edu, ruilu@lsu.edu, sxiang2@unl.edu, qiyi.tang@howard.edu, dingsw@ucr.edu, guohua@missouri.edu, bling@tulane.edu, junwang@pharmacy.arizona.edu, lifang@umn.edu, wang518@umd.edu, gaos8@upmc.edu, pewang@uchc.edu, xiangy@uthscsa.edu, fzhu@bio.fsu.edu, chen.liang@mcgill.ca, lyuan@vt.edu, fgao@duke.edu, wangjw28@163.com, xfyu1@zju.edu.cn, bzhao@partners.org, jianw@musc.edu, zyang@ksu.edu, yu.cong@nih.gov, weiming.yuan@usc.edu, Zongdi.feng@nationwidechildrens.org, juh13@psu.edu, hengx@missouri.edu, ywu8@gmu.edu, jwu@whu.edu.cn, tshuo@uic.edu, Shibojiang@fudan.edu.cn, sjiang@nybc.org, pinwang@usc.edu, rzhao@som.umaryland.edu, shuylong@mail.sysu.edu.cn, xuefeng.liu@georgetown.edu, yuxingli@som.umaryland.edu, shixia.wang@umassmed.edu, yhe@ipbcams.ac.cn, Pinghui.feng@usc.edu, ju-tao.guo@bblumberg.org,		
hxu@tulane.edu, liu_fy@berkeley.edu, shitao.li@okstate.edu, Shan.lu@umassmed.edu, haihu@UTMB.edu, wenzheho@temple.edu, Qfeng4@central.uh.edu, tang@bio.fsu.edu, feng.li@sdstate.edu, ruilu@lsu.edu, sxiang2@unl.edu, qiyi.tang@howard.edu, dingsw@ucr.edu, guohua@missouri.edu, bling@tulane.edu, junwang@pharmacy.arizona.edu, lifang@umn.edu, wang518@umd.edu, gaos8@upmc.edu, pewang@uchc.edu, xiangy@uthscsa.edu, fzhu@bio.fsu.edu, chen.liang@mcgill.ca, lyuan@vt.edu, fgao@duke.edu, wangjw28@163.com, xfyu1@zju.edu.cn, bzhao@partners.org, jianw@musc.edu, zyang@ksu.edu, yu.cong@nih.gov, weiming.yuan@usc.edu, Zongdi.feng@nationwidechildrens.org, juh13@psu.edu, hengx@missouri.edu, ywu8@gmu.edu, jwu@whu.edu.cn, tshuo@uic.edu, Shibojiang@fudan.edu.cn, sjiang@nybc.org, pinwang@usc.edu, rzhao@som.umaryland.edu, shuylong@mail.sysu.edu.cn, xuefeng.liu@georgetown.edu, yuxingli@som.umaryland.edu, shixia.wang@umassmed.edu, yhe@ipbcams.ac.cn, Pinghui.feng@usc.edu, ju-tao.guo@bblumberg.org,		
Shan.lu@umassmed.edu, haihu@UTMB.edu, wenzheho@temple.edu, Qfeng4@central.uh.edu, tang@bio.fsu.edu, feng.li@sdstate.edu, ruilu@lsu.edu, sxiang2@unl.edu, qiyi.tang@howard.edu, dingsw@ucr.edu, guohua@missouri.edu, bling@tulane.edu, junwang@pharmacy.arizona.edu, lifang@umn.edu, wang518@umd.edu, gaos8@upmc.edu, pewang@uchc.edu, xiangy@uthscsa.edu, fzhu@bio.fsu.edu, chen.liang@mcgill.ca, lyuan@vt.edu, fgao@duke.edu, wangjw28@163.com, xfyu1@zju.edu.cn, bzhao@partners.org, jianw@musc.edu, zyang@ksu.edu, yu.cong@nih.gov, weiming.yuan@usc.edu, Zongdi.feng@nationwidechildrens.org, juh13@psu.edu, hengx@missouri.edu, ywu8@gmu.edu, jwu@whu.edu.cn, tshuo@uic.edu, Shibojiang@fudan.edu.cn, sjiang@nybc.org, pinwang@usc.edu, rzhao@som.umaryland.edu, shuylong@mail.sysu.edu.cn, xuefeng.liu@georgetown.edu, yuxingli@som.umaryland.edu, shixia.wang@umassmed.edu, yhe@ipbcams.ac.cn, Pinghui.feng@usc.edu, ju-tao.guo@bblumberg.org,		
Qfeng4@central.uh.edu, tang@bio.fsu.edu, feng.li@sdstate.edu, ruilu@lsu.edu, sxiang2@unl.edu, qiyi.tang@howard.edu, dingsw@ucr.edu, guohua@missouri.edu, bling@tulane.edu, junwang@pharmacy.arizona.edu, lifang@umn.edu, wang518@umd.edu, gaos8@upmc.edu, pewang@uchc.edu, xiangy@uthscsa.edu, fzhu@bio.fsu.edu, chen.liang@mcgill.ca, lyuan@vt.edu, fgao@duke.edu, wangjw28@163.com, xfyu1@zju.edu.cn, bzhao@partners.org, jianw@musc.edu, zyang@ksu.edu, yu.cong@nih.gov, weiming.yuan@usc.edu, Zongdi.feng@nationwidechildrens.org, juh13@psu.edu, hengx@missouri.edu, ywu8@gmu.edu, jwu@whu.edu.cn, tshuo@uic.edu, Shibojiang@fudan.edu.cn, sjiang@nybc.org, pinwang@usc.edu, rzhao@som.umaryland.edu, shuylong@mail.sysu.edu.cn, xuefeng.liu@georgetown.edu, yuxingli@som.umaryland.edu, shixia.wang@umassmed.edu, yhe@ipbcams.ac.cn, Pinghui.feng@usc.edu, ju-tao.guo@bblumberg.org,		
sxiang2@unl.edu, qiyi.tang@howard.edu, dingsw@ucr.edu, guohua@missouri.edu, bling@tulane.edu, junwang@pharmacy.arizona.edu, lifang@umn.edu, wang518@umd.edu, gaos8@upmc.edu, pewang@uchc.edu, xiangy@uthscsa.edu, fzhu@bio.fsu.edu, chen.liang@mcgill.ca, lyuan@vt.edu, fgao@duke.edu, wangjw28@163.com, xfyu1@zju.edu.cn, bzhao@partners.org, jianw@musc.edu, zyang@ksu.edu, yu.cong@nih.gov, weiming.yuan@usc.edu, Zongdi.feng@nationwidechildrens.org, juh13@psu.edu, hengx@missouri.edu, ywu8@gmu.edu, jwu@whu.edu.cn, tshuo@uic.edu, Shibojiang@fudan.edu.cn, sjiang@nybc.org, pinwang@usc.edu, rzhao@som.umaryland.edu, shuylong@mail.sysu.edu.cn, xuefeng.liu@georgetown.edu, yuxingli@som.umaryland.edu, shixia.wang@umassmed.edu, yhe@ipbcams.ac.cn, Pinghui.feng@usc.edu, ju-tao.guo@bblumberg.org,		
lifang@umn.edu, wang518@umd.edu, gaos8@upmc.edu, pewang@uchc.edu, xiangy@uthscsa.edu, fzhu@bio.fsu.edu, chen.liang@mcgill.ca, lyuan@vt.edu, fgao@duke.edu, wangjw28@163.com, xfyu1@zju.edu.cn, bzhao@partners.org, jianw@musc.edu, zyang@ksu.edu, yu.cong@nih.gov, weiming.yuan@usc.edu, Zongdi.feng@nationwidechildrens.org, juh13@psu.edu, hengx@missouri.edu, ywu8@gmu.edu, jwu@whu.edu.cn, tshuo@uic.edu, Shibojiang@fudan.edu.cn, sjiang@nybc.org, pinwang@usc.edu, rzhao@som.umaryland.edu, shuylong@mail.sysu.edu.cn, xuefeng.liu@georgetown.edu, yuxingli@som.umaryland.edu, shixia.wang@umassmed.edu, yhe@ipbcams.ac.cn, Pinghui.feng@usc.edu, ju-tao.guo@bblumberg.org,		
xiangy@uthscsa.edu, fzhu@bio.fsu.edu, chen.liang@mcgill.ca, lyuan@vt.edu, fgao@duke.edu, wangjw28@163.com, xfyu1@zju.edu.cn, bzhao@partners.org, jianw@musc.edu, zyang@ksu.edu, yu.cong@nih.gov, weiming.yuan@usc.edu, Zongdi.feng@nationwidechildrens.org, juh13@psu.edu, hengx@missouri.edu, ywu8@gmu.edu, jwu@whu.edu.cn, tshuo@uic.edu, Shibojiang@fudan.edu.cn, sjiang@nybc.org, pinwang@usc.edu, rzhao@som.umaryland.edu, shuylong@mail.sysu.edu.cn, xuefeng.liu@georgetown.edu, yuxingli@som.umaryland.edu, shixia.wang@umassmed.edu, yhe@ipbcams.ac.cn, Pinghui.feng@usc.edu, ju-tao.guo@bblumberg.org,		
fgao@duke.edu, wangjw28@163.com, xfyu1@zju.edu.cn, bzhao@partners.org, jianw@musc.edu, zyang@ksu.edu, yu.cong@nih.gov, weiming.yuan@usc.edu, Zongdi.feng@nationwidechildrens.org, juh13@psu.edu, hengx@missouri.edu, ywu8@gmu.edu, jwu@whu.edu.cn, tshuo@uic.edu, Shibojiang@fudan.edu.cn, sjiang@nybc.org, pinwang@usc.edu, rzhao@som.umaryland.edu, shuylong@mail.sysu.edu.cn, xuefeng.liu@georgetown.edu, yuxingli@som.umaryland.edu, shixia.wang@umassmed.edu, yhe@ipbcams.ac.cn, Pinghui.feng@usc.edu, ju-tao.guo@bblumberg.org,		
jianw@musc.edu, zyang@ksu.edu, yu.cong@nih.gov, weiming.yuan@usc.edu, Zongdi.feng@nationwidechildrens.org, juh13@psu.edu, hengx@missouri.edu, ywu8@gmu.edu, jwu@whu.edu.cn, tshuo@uic.edu, Shibojiang@fudan.edu.cn, sjiang@nybc.org, pinwang@usc.edu, rzhao@som.umaryland.edu, shuylong@mail.sysu.edu.cn, xuefeng.liu@georgetown.edu, yuxingli@som.umaryland.edu, shixia.wang@umassmed.edu, yhe@ipbcams.ac.cn, Pinghui.feng@usc.edu, ju-tao.guo@bblumberg.org,		
Zongdi.feng@nationwidechildrens.org, juh13@psu.edu, hengx@missouri.edu, ywu8@gmu.edu, jwu@whu.edu.cn, tshuo@uic.edu, Shibojiang@fudan.edu.cn, sjiang@nybc.org, pinwang@usc.edu, rzhao@som.umaryland.edu, shuylong@mail.sysu.edu.cn, xuefeng.liu@georgetown.edu, yuxingli@som.umaryland.edu, shixia.wang@umassmed.edu, yhe@ipbcams.ac.cn, Pinghui.feng@usc.edu, ju-tao.guo@bblumberg.org,		
sjiang@nybc.org, pinwang@usc.edu, rzhao@som.umaryland.edu, shuylong@mail.sysu.edu.cn, xuefeng.liu@georgetown.edu, yuxingli@som.umaryland.edu, shixia.wang@umassmed.edu, yhe@ipbcams.ac.cn, Pinghui.feng@usc.edu, ju-tao.guo@bblumberg.org,		
shuylong@mail.sysu.edu.cn, xuefeng.liu@georgetown.edu, yuxingli@som.umaryland.edu, shixia.wang@umassmed.edu, yhe@ipbcams.ac.cn, Pinghui.feng@usc.edu, ju-tao.guo@bblumberg.org,		
yuxingli@som.umaryland.edu, shixia.wang@umassmed.edu, yhe@ipbcams.ac.cn, Pinghui.feng@usc.edu, ju-tao.guo@bblumberg.org,		
yhe@ipbcams.ac.cn, Pinghui.feng@usc.edu, ju-tao.guo@bblumberg.org,		, ,
jianzhu1012@gmail.com, ronghai@ucr.edu, jun.zhu@nih.gov, jliu4@uams.edu,		
xiangpeng.kong@med.nyu.edu, haoquanwu@outlook.com,		
Wenjun.liu@defence.gov.au, Liang.shan@wustl.edu, hliao@duke.edu,		
yuan2@upenn.edu, zxing@umn.edu, hongmin.li@health.ny.gov, pzheng@ihv.umaryland.edu, yaliu@ihv.umaryland.edu, jxw103@case.edu,		
xiangguo.qiu@canada.ca, Feng Shao <shaofeng@nibs.ac.cn>, zlshi@wh.iov.cn,</shaofeng@nibs.ac.cn>		
klan@whu.edu.cn, zengmsh@mail.sysu.edu.cn, Nan Yan		
<nan.yan@utsouthwestern.edu>, Zhang, Rong <rongzhang@wustl.edu>,</rongzhang@wustl.edu></nan.yan@utsouthwestern.edu>		<nan.yan@utsouthwestern.edu>, Zhang, Rong <rongzhang@wustl.edu>,</rongzhang@wustl.edu></nan.yan@utsouthwestern.edu>
liliwang@upenn.edu, Linheng Li <lil@stowers.org>, kli1@uthsc.edu,</lil@stowers.org>		
tsx@case.edu, ssun@mdanderson.org, ysang@tnstate.edu, zihai@musc.edu,		
wu@crystal.harvard.edu, Sun.Jie@mayo.edu, peijun@strubi.ox.ac.uk, jiayu@coh.org, bchen@crystal.harvard.edu, Wen, Haitao		
<pre></pre> <pre></pre> <pre></pre> <pre>// </pre>		
Hezhao.Ji@umanitoba.ca		
Sent: March 19, 2019 11:06:18 AM CDT	Sent:	March 19, 2019 11:06:18 AM CDT
Received: March 19, 2019 11:06:33 AM CDT	Received:	March 19, 2019 11:06:33 AM CDT
Great! Thanks!		

#### -Lishan

From: "Liu, Shan-Lu" <liu.6244@osu.edu>

Date: Tuesday, March 19, 2019 at 9:52 AM

To: "zhengzhiming4@gmail.com" <zhengzhiming4@gmail.com>, "Guo, Haitao" <haitguo@iupui.edu>, "tzhou@mail.nih.gov" <tzhou@mail.nih.gov>, "Cheng, Genhong" <GCheng@mednet.ucla.edu>, "liangy@umn.edu" <liangy@umn.edu>, "rli@vcu.edu" <rli@vcu.edu>, "wjma@ksu.edu" <wjma@ksu.edu>, "xjmeng@vt.edu" <xjmeng@vt.edu>, "Zhijian.Chen@UTSouthwestern.edu" <Zhijian.Chen@UTSouthwestern.edu>, "mluo@gsu.edu" <mluo@gsu.edu>, "zhangyj@umd.edu" <zhangyj@umd.edu>, "xzhu1@umd.edu" <xzhu1@umd.edu>, "jqiu@kumc.edu" <jqiu@kumc.edu>, "lijun@uic.edu" <lijun@uic.edu>, "fengwei.bai@usm.edu" <fengwei.bai@usm.edu>, "andyu@iupui.edu" <andyu@iupui.edu>, "reachxw@vt.edu" <reachxw@vt.edu>, "gluo@uab.edu" <gluo@uab.edu>, "ldu@nybc.org" <ldu@nybc.org>, "hxu@tulane.edu" <hxu@tulane.edu>, "Shan.lu@umassmed.edu" <Shan.lu@umassmed.edu>, "haihu@UTMB.edu" <haihu@UTMB.edu>, "wenzheho@temple.edu" <wenzheho@temple.edu>, "Qfeng4@central.uh.edu" <Qfeng4@central.uh.edu>, "tang@bio.fsu.edu" <tang@bio.fsu.edu>, "feng.li@sdstate.edu" <feng.li@sdstate.edu>, "ruilu@lsu.edu" <ruilu@lsu.edu>, "sxiang2@unl.edu" <sxiang2@unl.edu>, "qiyi.tang@howard.edu" <qiyi.tang@howard.edu>, "dingsw@ucr.edu" <dingsw@ucr.edu>, "guohua@missouri.edu" <guohua@missouri.edu>, "bling@tulane.edu" <bling@tulane.edu>, "junwang@pharmacy.arizona.edu" <junwang@pharmacy.arizona.edu>, "lifang@umn.edu" <lifang@umn.edu>, "wang518@umd.edu" <wang518@umd.edu>, "gaos8@upmc.edu" <gaos8@upmc.edu>, "pewang@uchc.edu" <pewang@uchc.edu>, "xiangy@uthscsa.edu" <xiangy@uthscsa.edu>, "fzhu@bio.fsu.edu" <fzhu@bio.fsu.edu>, Chen Liang <chen.liang@mcgill.ca>, "lyuan@vt.edu" <lyuan@vt.edu>, "fgao@duke.edu" <fgao@duke.edu>, "wangjw28@163.com" <wangjw28@163.com>, "xfyu1@zju.edu.cn" <xfyu1@zju.edu.cn>, "bzhao@partners.org" <bzhao@partners.org>, "jianw@musc.edu" <jianw@musc.edu>, "zyang@ksu.edu" <zyang@ksu.edu>, "yu.cong@nih.gov" <yu.cong@nih.gov>, "weiming.yuan@usc.edu" <weiming.yuan@usc.edu>, "Zongdi.feng@nationwidechildrens.org" <Zongdi.feng@nationwidechildrens.org>, Jianming Hu <juh13@psu.edu>, "hengx@missouri.edu" <hengx@missouri.edu>, "Su, Lishan" <lishan\_su@med.unc.edu>, "ywu8@gmu.edu" <ywu8@gmu.edu>, "jwu@whu.edu.cn" <jwu@whu.edu.cn>, "tshuo@uic.edu" <tshuo@uic.edu>, "Shibojiang@fudan.edu.cn" <Shibojiang@fudan.edu.cn>, "sjiang@nybc.org" <sjiang@nybc.org>, "pinwang@usc.edu" <pinwang@usc.edu>, "rzhao@som.umaryland.edu" <rzhao@som.umaryland.edu>, "shuylong@mail.sysu.edu.cn" <shuylong@mail.sysu.edu.cn>, Xuefeng Liu <xuefeng.liu@georgetown.edu>, "yuxingli@som.umaryland.edu" <yuxingli@som.umaryland.edu>, "shixia.wang@umassmed.edu" <shixia.wang@umassmed.edu>, "yhe@ipbcams.ac.cn" <yhe@ipbcams.ac.cn>, "Pinghui.feng@usc.edu" <Pinghui.feng@usc.edu>, "ju-tao.guo@bblumberg.org" <ju-tao.guo@bblumberg.org>, "lin.liu@okstate.edu" <lin.liu@okstate.edu>, "hua.zhu@rutgers.edu" <hua.zhu@rutgers.edu>, "Jinhong.chang@bblumberg.org" <Jinhong.chang@bblumberg.org>, "jianzhu1012@gmail.com" <jianzhu1012@gmail.com>, "ronghai@ucr.edu" <ronghai@ucr.edu>, "jun.zhu@nih.gov" <jun.zhu@nih.gov>, "jliu4@uams.edu" <jliu4@uams.edu>, "xiangpeng.kong@med.nyu.edu" <xiangpeng.kong@med.nyu.edu>, "haoquanwu@outlook.com" <haoquanwu@outlook.com>, "Wenjun.liu@defence.gov.au" <Wenjun.liu@defence.gov.au>, "Liang.shan@wustl.edu" <Liang.shan@wustl.edu>, "hliao@duke.edu" <hliao@duke.edu>, "yuan2@upenn.edu" <yuan2@upenn.edu>, "zxing@umn.edu" <zxing@umn.edu>, "hongmin.li@health.ny.gov" <hongmin.li@health.ny.gov>, "pzheng@ihv.umaryland.edu" <pzheng@ihv.umaryland.edu>, "Liu, Yang" <yaliu@ihv.umaryland.edu>, "jxw103@case.edu" <jxw103@case.edu>, "xiangguo.giu@canada.ca" <xiangguo.qiu@canada.ca>, Feng Shao <shaofeng@nibs.ac.cn>, "zlshi@wh.iov.cn" <zlshi@wh.iov.cn>, "klan@whu.edu.cn" <klan@whu.edu.cn>, "zengmsh@mail.sysu.edu.cn" <zengmsh@mail.sysu.edu.cn>, Nan Yan <Nan.Yan@UTSouthwestern.edu>, "Zhang, Rong" <rongzhang@wustl.edu>, "liliwang@upenn.edu" <liliwang@upenn.edu>, Linheng Li <LIL@stowers.org>, "kli1@uthsc.edu" <kli1@uthsc.edu>, "tsx@case.edu" <tsx@case.edu>, "ssun@mdanderson.org" <ssun@mdanderson.org>, "ysang@tnstate.edu" <ysang@tnstate.edu>, "Liu, Shan-Lu" <liu.6244@osu.edu>, "Li, Zihai" <zihai@musc.edu>, "wu@crystal.harvard.edu" <wu@crystal.harvard.edu>, "Sun.Jie@mayo.edu" <Sun.Jie@mayo.edu>, "peijun@strubi.ox.ac.uk" <peijun@strubi.ox.ac.uk>, "jiayu@coh.org" <jiayu@coh.org>, "bchen@crystal.harvard.edu" <bchen@crystal.harvard.edu>, "Wen, Haitao" <Haitao.Wen@osumc.edu>, "Qu, Feng" <qu.28@osu.edu>, "Hezhao.Ji@umanitoba.ca" <Hezhao.Ji@umanitoba.ca>

Subject: Open Letter to be published in Science this week

Dear colleagues and friends:

I would like to share the news that our open letter entitled "Racial Profiling Harms Science" will be published in Science this Friday and should become online 2 pm this Thursday. The NIH response letter authored by Francis Collins and his leadership team will be published at the same time. Because both letters are still embargoed until 2 PM this Thursday, I am unable to share their contents at this time. SCBA members should receive an email alert today and tomorrow.

Please note changes have been made during the submission and revision process, and that CAHON and CBIS have joined to sign the letter. I will recap the details of this event sometime in the future, but in the meantime, I would like to sincerely thank all of you for your patience and support.

特别致谢卢山,李子海和郑志明三位教授!

Cheers!

# RE: Open Letter to be published in Science this week

From:	Wenjun Ma <wma@vet.k-state.edu></wma@vet.k-state.edu>
To:	Liu, Shan-Lu <liu.6244@osu.edu>, zhengzhiming4@gmail.com, haitguo@iupui.edu, tzhou@mail.nih.gov, GCheng@mednet.ucla.edu,</liu.6244@osu.edu>
	liangy@umn.edu, rli@vcu.edu, wjma@ksu.edu, xjmeng@vt.edu,
	Zhijian.Chen@UTSouthwestern.edu, mluo@gsu.edu, zhangyj@umd.edu,
	xzhu1@umd.edu, jqiu@kumc.edu, lijun@uic.edu, fengwei.bai@usm.edu,
	andyu@iupui.edu, reachxw@vt.edu, gluo@uab.edu, ldu@nybc.org,
	hxu@tulane.edu, liu_fy@berkeley.edu, shitao.li@okstate.edu,
	Shan.lu@umassmed.edu, haihu@UTMB.edu, wenzheho@temple.edu,
	Qfeng4@central.uh.edu, tang@bio.fsu.edu, feng.li@sdstate.edu, ruilu@lsu.edu, sxiang2@unl.edu, qiyi.tang@howard.edu, dingsw@ucr.edu,
	guohua@missouri.edu, bling@tulane.edu, junwang@pharmacy.arizona.edu,
	lifang@umn.edu, wang518@umd.edu, gaos8@upmc.edu, pewang@uchc.edu,
	xiangy@uthscsa.edu, fzhu@bio.fsu.edu, chen.liang@mcgill.ca, lyuan@vt.edu,
	fgao@duke.edu, wangjw28@163.com, xfyu1@zju.edu.cn, bzhao@partners.org,
	jianw@musc.edu, zyang@ksu.edu, yu.cong@nih.gov, weiming.yuan@usc.edu,
	Zongdi.feng@nationwidechildrens.org, juh13@psu.edu, hengx@missouri.edu,
	lsu@med.unc.edu, ywu8@gmu.edu, jwu@whu.edu.cn, tshuo@uic.edu, Shibojiang@fudan.edu.cn, sjiang@nybc.org, pinwang@usc.edu,
	rzhao@som.umaryland.edu, shuylong@mail.sysu.edu.cn,
	xuefeng.liu@georgetown.edu, yuxingli@som.umaryland.edu,
	shixia.wang@umassmed.edu, yhe@ipbcams.ac.cn, Pinghui.feng@usc.edu, ju-
	tao.guo@bblumberg.org, lin.liu@okstate.edu, hua.zhu@rutgers.edu,
	Jinhong.chang@bblumberg.org, jianzhu1012@gmail.com, ronghai@ucr.edu,
	jun.zhu@nih.gov, jliu4@uams.edu, xiangpeng.kong@med.nyu.edu,
	haoquanwu@outlook.com, Wenjun.liu@defence.gov.au, Liang.shan@wustl.edu,
	hliao@duke.edu, yuan2@upenn.edu, zxing@umn.edu, hongmin.li@health.ny.gov, pzheng@ihv.umaryland.edu,
	yaliu@ihv.umaryland.edu, jxw103@case.edu, xiangguo.giu@canada.ca, Feng
	Shao <shaofeng@nibs.ac.cn>, zlshi@wh.iov.cn, klan@whu.edu.cn,</shaofeng@nibs.ac.cn>
	zengmsh@mail.sysu.edu.cn, Nan Yan <nan.yan@utsouthwestern.edu>,</nan.yan@utsouthwestern.edu>
	Zhang, Rong <rongzhang@wustl.edu>, liliwang@upenn.edu, Linheng Li</rongzhang@wustl.edu>
	<lil@stowers.org>, kli1@uthsc.edu, tsx@case.edu, ssun@mdanderson.org,</lil@stowers.org>
	ysang@tnstate.edu, zihai@musc.edu, wu@crystal.harvard.edu,
	Sun.Jie@mayo.edu, peijun@strubi.ox.ac.uk, jiayu@coh.org,
	bchen@crystal.harvard.edu, Wen, Haitao <haitao.wen@osumc.edu>, Qu, Feng <qu.28@osu.edu>, Hezhao.Ji@umanitoba.ca</qu.28@osu.edu></haitao.wen@osumc.edu>
Sonti	
Sent:	March 19, 2019 11:08:45 AM CDT

Received: March 19, 2019 11:08:52 AM CDT

Great news and significant achievement. Hope our voice will be heard by community.

Thanks Shan-Lu and others for leadership and efforts.

Wenjun

Wenjun Ma DVM, Ph.D Associate Professor Kansas State University Diagnostic Medicine/Pathobiology Mosier Hall, K233 Manhattan, KS 66506 Tel: 785-532-4337 Fax: 785-532-4039 Email: wma@vet.k-state.edu

#### From: Liu, Shan-Lu [mailto:liu.6244@osu.edu]

Sent: Tuesday, March 19, 2019 8:53 AM

**To:** zhengzhiming4@gmail.com; haitguo@iupui.edu; tzhou@mail.nih.gov; GCheng@mednet.ucla.edu; liangy@umn.edu; rli@vcu.edu; wjma@ksu.edu; xjmeng@vt.edu; Zhijian.Chen@UTSouthwestern.edu; mluo@gsu.edu; zhangyj@umd.edu; xzhu1@umd.edu; jqiu@kumc.edu; lijun@uic.edu; fengwei.bai@usm.edu; andyu@iupui.edu; reachxw@vt.edu; gluo@uab.edu; ldu@nybc.org; hxu@tulane.edu; liu\_fy@berkeley.edu; shitao.li@okstate.edu; Shan.lu@umassmed.edu; haihu@UTMB.edu; wenzheho@temple.edu; Qfeng4@central.uh.edu; tang@bio.fsu.edu; feng.li@sdstate.edu; ruilu@lsu.edu; sxiang2@unl.edu; qiyi.tang@howard.edu; dingsw@ucr.edu; guohua@missouri.edu; bling@tulane.edu; junwang@pharmacy.arizona.edu; lifang@umn.edu; wang518@umd.edu; gaos8@upmc.edu; pewang@uchc.edu; xiangy@uthscsa.edu; fzhu@bio.fsu.edu; chen.liang@mcgill.ca; lyuan@vt.edu; fgao@duke.edu; wangjw28@163.com; xfyu1@zju.edu.cn; bzhao@partners.org; jianw@musc.edu; zyang@ksu.edu; yu.cong@nih.gov; weiming.yuan@usc.edu; Zongdi.feng@nationwidechildrens.org; juh13@psu.edu; hengx@missouri.edu; Isu@med.unc.edu; ywu8@gmu.edu; jwu@whu.edu.cn; tshuo@uic.edu; Shibojiang@fudan.edu.cn; sjiang@nybc.org; pinwang@usc.edu; rzhao@som.umaryland.edu; shuylong@mail.sysu.edu.cn; xuefeng.liu@georgetown.edu; yuxingli@som.umaryland.edu; shixia.wang@umassmed.edu; yhe@ipbcams.ac.cn; Pinghui.feng@usc.edu; jutao.guo@bblumberg.org; lin.liu@okstate.edu; hua.zhu@rutgers.edu; Jinhong.chang@bblumberg.org; jianzhu1012@gmail.com; ronghai@ucr.edu; jun.zhu@nih.gov; jliu4@uams.edu; xiangpeng.kong@med.nyu.edu; haoquanwu@outlook.com; Wenjun.liu@defence.gov.au; Liang.shan@wustl.edu; hliao@duke.edu; yuan2@upenn.edu; zxing@umn.edu; hongmin.li@health.ny.gov; pzheng@ihv.umaryland.edu; yaliu@ihv.umaryland.edu; jxw103@case.edu; xiangguo.qiu@canada.ca; Feng Shao <shaofeng@nibs.ac.cn>; zlshi@wh.iov.cn; klan@whu.edu.cn; zengmsh@mail.sysu.edu.cn; Nan Yan <Nan.Yan@UTSouthwestern.edu>; Zhang, Rong <rongzhang@wustl.edu>; liliwang@upenn.edu; Linheng Li <LIL@stowers.org>; kli1@uthsc.edu; tsx@case.edu; ssun@mdanderson.org; ysang@tnstate.edu; Liu, Shan-Lu <liu.6244@osu.edu>; zihai@musc.edu; wu@crystal.harvard.edu; Sun.Jie@mayo.edu; peijun@strubi.ox.ac.uk; jiayu@coh.org; bchen@crystal.harvard.edu; Wen, Haitao <Haitao.Wen@osumc.edu>; Qu, Feng <qu.28@osu.edu>; Hezhao.Ji@umanitoba.ca **Subject:** Open Letter to be published in Science this week

Dear colleagues and friends:

I would like to share the news that our open letter entitled "Racial Profiling Harms Science" will be published in Science this Friday and should become online 2 pm this Thursday. The NIH response letter authored by Francis Collins and his leadership team will be published at the same time. Because both letters are still embargoed until 2 PM this Thursday, I am unable to share their contents at this time. SCBA members should receive an email alert today and tomorrow.

Please note changes have been made during the submission and revision process, and that CAHON and CBIS have joined to sign the letter. I will recap the details of this event sometime in the future, but in the meantime, I would like to sincerely thank all of you for your patience and support.

特别致谢卢山,李子海和郑志明三位教授!

Cheers!

# Re: [EXTERNAL] RE: Open Letter to be published in Science this week

From:	Sun, Jie, Ph.D. <sun.jie@mayo.edu></sun.jie@mayo.edu>
From: To:	Wenjun Ma <wma@vet.k-state.edu>, Liu, Shan-Lu <liu.6244@osu.edu>, zhengzhiming4@gmail.com, haitguo@iupui.edu, tzhou@mail.nih.gov, GCheng@medhet.ucla.edu, liangy@umn.edu, rli@vcu.edu, wima@ksu.edu, xjmeng@vt.edu, Zhijian.Chen@UTSouthwestern.edu, mluo@gue.edu, zhangyj@umd.edu, zzhu1@umd.edu, jqiu@kumc.edu, lijun@uic.edu, fengwei.bai@usm.edu, andyu@iupui.edu, reachxw@vt.edu, gluo@uab.edu, ldu@nybc.org, hxu@tulane.edu, liu_fy@berkeley.edu, shitao.li@okstate.edu, Shan.lu@umassmed.edu, haihu@UTMB.edu, wenzheho@temple.edu, Qfeng4@central.uh.edu, tang@bio.fsu.edu, feng.li@sdstate.edu, ruilu@lsu.edu, sxiang2@unl.edu, qiyi.tang@howard.edu, glagsw@ucr.edu, guohua@missouri.edu, bling@tulane.edu, junwang@pharmacy.arizona.edu, lifang@umn.edu, wang518@umd.edu, gaos8@upmc.edu, pewang@uchc.edu, xiangy@uthscsa.edu, ztu@bio.fsu.edu, chen.liang@mcgill.ca lyuan@vt.edu, fgao@duke.edu, wang518@umd.edu, gaos8@upmc.edu, pewang@uchc.edu, zongdi.feng@nationwidechildrens.org, juh13@psu.edu, hengx@missouri.edu, lsu@med.unc.edu, zyang@ksu.edu, yu.cong@nih.gov, weiming.yuan@usc.edu, Zhao@som.umaryland.edu, shuylong@mail.sysu.edu.cn, xuefeng.liu@georgetown.edu, yuxigil@som.umaryland.edu, shixia.wang@umassmed.edu, yhe@ipbcams.ac.cn, Pinghui.feng@usc.edu, jun.zhu@nih.gov, jiin.liu@okstate.edu, hua.zhu@rutgers.edu, jinnd@hifi.gov, jiinzhu1012@gmail.com, ronghai@ucr.edu, jun.zhu@nih.gov, jiinzhu1012@gmail.com, ronghai@ucr.edu, yaliu@dblumberg.org, jianzhu1012@gmail.com, ronghai@ucr.edu, jun.zhu@nih.gov, jiu4@uams.edu, zxing@umn.edu, haoquanwu@outlook.com, Wenjun.liu@defence.gov.au, Liang.shan@wustl.edu, hliao@duke.edu, yuan2@upenn.edu, zxing@umn.edu, hongmin.li@health.ny.gov, pzheng@ihv.umaryland.edu, yaliu@ihv.umaryland.edu, jxw103@case.edu, xiangguo.qiu@canada.ca, Feng Shao <shaofeng@nibs.ac.cn>, zlshi@wh.iov.cn, klan@whu.edu.cn, zengmsh@mail.sysu.edu.cn, Nan Yan <nan.yan@utsouthwestern.edu>, Zhang, Rong <rongzanag@wustl.edu>, liliwang@upenn.edu, Linheng Li <lil@stowers.org>, kli1@uthsc.edu, tsi@case.edu, ssun@manderson.org, ysang@tnstate.edu,</lil@stowers.org></rongzanag@wustl.edu></nan.yan@utsouthwestern.edu></shaofeng@nibs.ac.cn></liu.6244@osu.edu></wma@vet.k-state.edu>
	<pre><haitao.wen@osumc.edu>, Qu, Feng <qu.28@osu.edu>,</qu.28@osu.edu></haitao.wen@osumc.edu></pre>
Orach	Hezhao.Ji@umanitoba.ca
Sent:	March 19, 2019 11:15:19 AM CDT
Received:	March 19, 2019 11:15:28 AM CDT
Commentulations T	hanks Dro Liv, Li, Ly, and Zhang far your loadarship and afforts

Congratulations. Thanks Drs. Liu, Li, Lu and Zheng for your leadership and efforts. All the best, Jie

Jie Sun, Ph.D. Associate Professor Department of Medicine Department of Immunology Mayo Clinic Stabile 8-26 200 1st St SW Rochester, MN 55905 Tel: 507-284-9503 Email: <u>Sun.Jie@mayo.edu</u> http://www.mayo.edu/research/faculty/sun-jie-ph-d/bio-20348662 To: "Liu, Shan-Lu" <liu.6244@osu.edu>, "zhengzhiming4@gmail.com" <zhengzhiming4@gmail.com>, "haitguo@iupui.edu" <haitguo@iupui.edu>, "tzhou@mail.nih.gov" <tzhou@mail.nih.gov>, "GCheng@mednet.ucla.edu" <GCheng@mednet.ucla.edu>, "liangy@umn.edu" <liangy@umn.edu>, "rli@vcu.edu" <rli@vcu.edu>, "wjma@ksu.edu" <wjma@ksu.edu>, "xjmeng@vt.edu" <xjmeng@vt.edu>, "Zhijian.Chen@UTSouthwestern.edu" <Zhijian.Chen@UTSouthwestern.edu>, "mluo@gsu.edu" <mluo@gsu.edu>, "zhangyj@umd.edu" <zhangyj@umd.edu>, "xzhu1@umd.edu" <xzhu1@umd.edu>, "jqiu@kumc.edu" <jqiu@kumc.edu>, "lijun@uic.edu" <lijun@uic.edu>, "fengwei.bai@usm.edu" <fengwei.bai@usm.edu>, "andyu@iupui.edu" <andyu@iupui.edu>, "reachxw@vt.edu" <reachxw@vt.edu>, "gluo@uab.edu" <gluo@uab.edu>, "ldu@nybc.org" <ldu@nybc.org>, "hxu@tulane.edu" <hxu@tulane.edu>, "liu\_fy@berkeley.edu" <liu\_fy@berkeley.edu>, "shitao.li@okstate.edu" <shitao.li@okstate.edu>, "Shan.lu@umassmed.edu" <Shan.lu@umassmed.edu>, "haihu@UTMB.edu" <haihu@UTMB.edu>, "wenzheho@temple.edu" <wenzheho@temple.edu>, "Qfeng4@central.uh.edu" <Qfeng4@central.uh.edu>, "tang@bio.fsu.edu" <tang@bio.fsu.edu>, "feng.li@sdstate.edu" <feng.li@sdstate.edu>, "ruilu@lsu.edu" <ruilu@lsu.edu>, "sxiang2@unl.edu" <sxiang2@unl.edu>, "qiyi.tang@howard.edu" <qiyi.tang@howard.edu>, "dingsw@ucr.edu" <dingsw@ucr.edu>, "guohua@missouri.edu" <guohua@missouri.edu>, "bling@tulane.edu" <bli><bli>edu>, "junwang@pharmacy.arizona.edu" <junwang@pharmacy.arizona.edu>, "lifang@umn.edu" <lifang@umn.edu>, "wang518@umd.edu" <wang518@umd.edu>, "gaos8@upmc.edu" <gaos8@upmc.edu>, "pewang@uchc.edu" <pewang@uchc.edu>, "xiangy@uthscsa.edu" <xiangy@uthscsa.edu>, "fzhu@bio.fsu.edu" <fzhu@bio.fsu.edu>, "chen.liang@mcgill.ca" <chen.liang@mcgill.ca>, "lyuan@vt.edu" <lyuan@vt.edu>, "fgao@duke.edu" <fgao@duke.edu>, "wangjw28@163.com" <wangjw28@163.com>, "xfyu1@zju.edu.cn" <xfyu1@zju.edu.cn>, "bzhao@partners.org" <bzhao@partners.org>, "jianw@musc.edu" <jianw@musc.edu>, "zyang@ksu.edu" <zyang@ksu.edu>, "yu.cong@nih.gov" <yu.cong@nih.gov>, "weiming.yuan@usc.edu" <weiming.yuan@usc.edu>, "Zongdi.feng@nationwidechildrens.org" <Zongdi.feng@nationwidechildrens.org>, "juh13@psu.edu" <juh13@psu.edu>, "hengx@missouri.edu" <hengx@missouri.edu>, "lsu@med.unc.edu" <lsu@med.unc.edu>, "ywu8@gmu.edu" <ywu8@gmu.edu>, "jwu@whu.edu.cn" <jwu@whu.edu.cn>, "tshuo@uic.edu" <tshuo@uic.edu>, "Shibojiang@fudan.edu.cn" <Shibojiang@fudan.edu.cn>, "sjiang@nybc.org" <sjiang@nybc.org>, "pinwang@usc.edu" <pinwang@usc.edu>, "rzhao@som.umaryland.edu" <rzhao@som.umaryland.edu>, "shuylong@mail.sysu.edu.cn" <shuylong@mail.sysu.edu.cn>, "xuefeng.liu@georgetown.edu" <xuefeng.liu@georgetown.edu>, "yuxingli@som.umaryland.edu" <yuxingli@som.umaryland.edu>, "shixia.wang@umassmed.edu" <shixia.wang@umassmed.edu>, "yhe@ipbcams.ac.cn" <yhe@ipbcams.ac.cn>, "Pinghui.feng@usc.edu" <Pinghui.feng@usc.edu>, "ju-tao.guo@bblumberg.org" <ju-tao.guo@bblumberg.org>, "lin.liu@okstate.edu" <lin.liu@okstate.edu>, "hua.zhu@rutgers.edu" <hua.zhu@rutgers.edu>, "Jinhong.chang@bblumberg.org" <Jinhong.chang@bblumberg.org>, "jianzhu1012@gmail.com" <jianzhu1012@gmail.com>, "ronghai@ucr.edu" <ronghai@ucr.edu>, "jun.zhu@nih.gov" <jun.zhu@nih.gov>, "jliu4@uams.edu" <jliu4@uams.edu>, "xiangpeng.kong@med.nyu.edu" <xiangpeng.kong@med.nyu.edu>, "haoquanwu@outlook.com" <haoquanwu@outlook.com>, "Wenjun.liu@defence.gov.au" <Wenjun.liu@defence.gov.au>, "Liang.shan@wustl.edu" <Liang.shan@wustl.edu>, "hliao@duke.edu" <hliao@duke.edu>, "yuan2@upenn.edu" <yuan2@upenn.edu>, "zxing@umn.edu" <zxing@umn.edu>, "hongmin.li@health.ny.gov" <hongmin.li@health.ny.gov>, "pzheng@ihv.umaryland.edu" <pzheng@ihv.umaryland.edu>, "yaliu@ihv.umaryland.edu" <yaliu@ihv.umaryland.edu>, "jxw103@case.edu" <jxw103@case.edu>, "xiangguo.qiu@canada.ca" <xiangguo.qiu@canada.ca>, Feng Shao <shaofeng@nibs.ac.cn>, "zlshi@wh.iov.cn" <zlshi@wh.iov.cn>, "klan@whu.edu.cn" <klan@whu.edu.cn>, "zengmsh@mail.sysu.edu.cn" <zengmsh@mail.sysu.edu.cn>, Nan Yan <Nan.Yan@UTSouthwestern.edu>, "Zhang, Rong" <rongzhang@wustl.edu>, "liliwang@upenn.edu" wang@upenn.edu>, Linheng Li <LIL@stowers.org>, "kli1@uthsc.edu" <kli1@uthsc.edu>, "tsx@case.edu" <tsx@case.edu>, "ssun@mdanderson.org" <ssun@mdanderson.org>, "ysang@tnstate.edu" <ysang@tnstate.edu>, "zihai@musc.edu" <zihai@musc.edu>, "wu@crystal.harvard.edu" <wu@crystal.harvard.edu>, "Sun, Jie, Ph.D." <Sun.Jie@mayo.edu>,

"peijun@strubi.ox.ac.uk" <peijun@strubi.ox.ac.uk>, "jiayu@coh.org" <jiayu@coh.org>, "bchen@crystal.harvard.edu" <bchen@crystal.harvard.edu>, "Wen, Haitao" <Haitao.Wen@osumc.edu>, "Qu, Feng" <qu.28@osu.edu>, "Hezhao.Ji@umanitoba.ca" <Hezhao.Ji@umanitoba.ca> **Subject:** [EXTERNAL] RE: Open Letter to be published in Science this week

Great news and significant achievement. Hope our voice will be heard by community.

Thanks Shan-Lu and others for leadership and efforts.

Wenjun

Wenjun Ma DVM, Ph.D Associate Professor Kansas State University Diagnostic Medicine/Pathobiology Mosier Hall, K233 Manhattan, KS 66506 Tel: 785-532-4337 Fax: 785-532-4039 Email: wma@vet.k-state.edu

## From: Liu, Shan-Lu [mailto:liu.6244@osu.edu]

Sent: Tuesday, March 19, 2019 8:53 AM

**To:** zhengzhiming4@gmail.com; haitguo@iupui.edu; tzhou@mail.nih.gov; GCheng@mednet.ucla.edu; liangy@umn.edu; rli@vcu.edu; wjma@ksu.edu; xjmeng@vt.edu; Zhijian.Chen@UTSouthwestern.edu; mluo@gsu.edu; zhangyj@umd.edu; xzhu1@umd.edu; jqiu@kumc.edu; lijun@uic.edu; fengwei.bai@usm.edu; andyu@iupui.edu; reachxw@vt.edu; gluo@uab.edu; ldu@nybc.org; hxu@tulane.edu; liu\_fy@berkeley.edu; shitao.li@okstate.edu; Shan.lu@umassmed.edu; haihu@UTMB.edu; wenzheho@temple.edu; Qfeng4@central.uh.edu; tang@bio.fsu.edu; feng.li@sdstate.edu; ruilu@lsu.edu; sxiang2@unl.edu; qiyi.tang@howard.edu; dingsw@ucr.edu; guohua@missouri.edu; bling@tulane.edu; junwang@pharmacy.arizona.edu; lifang@umn.edu; wang518@umd.edu; gaos8@upmc.edu; pewang@uchc.edu; xiangy@uthscsa.edu; fzhu@bio.fsu.edu; chen.liang@mcgill.ca; lyuan@vt.edu; fgao@duke.edu; wangjw28@163.com; xfyu1@zju.edu.cn; bzhao@partners.org; jianw@musc.edu; zyang@ksu.edu; yu.cong@nih.gov; weiming.yuan@usc.edu; Zongdi.feng@nationwidechildrens.org; juh13@psu.edu; hengx@missouri.edu; Isu@med.unc.edu; ywu8@gmu.edu; jwu@whu.edu.cn; tshuo@uic.edu; Shibojiang@fudan.edu.cn; sjiang@nybc.org; pinwang@usc.edu; rzhao@som.umaryland.edu; shuylong@mail.sysu.edu.cn; xuefeng.liu@georgetown.edu; yuxingli@som.umaryland.edu; shixia.wang@umassmed.edu; yhe@ipbcams.ac.cn; Pinghui.feng@usc.edu; jutao.guo@bblumberg.org; lin.liu@okstate.edu; hua.zhu@rutgers.edu; Jinhong.chang@bblumberg.org; jianzhu1012@gmail.com; ronghai@ucr.edu; jun.zhu@nih.gov; jliu4@uams.edu; xiangpeng.kong@med.nyu.edu; haoquanwu@outlook.com; Wenjun.liu@defence.gov.au; Liang.shan@wustl.edu; hliao@duke.edu; yuan2@upenn.edu; zxing@umn.edu; hongmin.li@health.ny.gov; pzheng@ihv.umaryland.edu; yaliu@ihv.umaryland.edu; jxw103@case.edu; xiangguo.qiu@canada.ca; Feng Shao <shaofeng@nibs.ac.cn>; zlshi@wh.iov.cn; klan@whu.edu.cn; zengmsh@mail.sysu.edu.cn; Nan Yan <Nan.Yan@UTSouthwestern.edu>; Zhang, Rong <rongzhang@wustl.edu>; liliwang@upenn.edu; Linheng Li <LIL@stowers.org>; kli1@uthsc.edu; tsx@case.edu; ssun@mdanderson.org; ysang@tnstate.edu; Liu, Shan-Lu <liu.6244@osu.edu>; zihai@musc.edu; wu@crystal.harvard.edu; Sun.Jie@mayo.edu; peijun@strubi.ox.ac.uk; jiayu@coh.org; bchen@crystal.harvard.edu; Wen, Haitao <Haitao.Wen@osumc.edu>; Qu, Feng <qu.28@osu.edu>; Hezhao.Ji@umanitoba.ca **Subject:** Open Letter to be published in Science this week

Dear colleagues and friends:

I would like to share the news that our open letter entitled "Racial Profiling Harms Science" will be published in Science this Friday and should become online 2 pm this Thursday. The NIH response

letter authored by Francis Collins and his leadership team will be published at the same time. Because both letters are still embargoed until 2 PM this Thursday, I am unable to share their contents at this time. SCBA members should receive an email alert today and tomorrow.

Please note changes have been made during the submission and revision process, and that CAHON and CBIS have joined to sign the letter. I will recap the details of this event sometime in the future, but in the meantime, I would like to sincerely thank all of you for your patience and support.

特别致谢卢山,李子海和郑志明三位教授!

Cheers!

## RE: Open Letter to be published in Science this week

From: Luo, Guangxiang G <gluo@uab.edu> Liu, Shan-Lu <liu.6244@osu.edu>, zhengzhiming4@gmail.com, To: haitguo@iupui.edu, tzhou@mail.nih.gov, GCheng@mednet.ucla.edu, liangy@umn.edu, rli@vcu.edu, wjma@ksu.edu, xjmeng@vt.edu, Zhijian.Chen@UTSouthwestern.edu, mluo@gsu.edu, zhangyj@umd.edu, xzhu1@umd.edu, jqiu@kumc.edu, lijun@uic.edu, fengwei.bai@usm.edu, andyu@iupui.edu, reachxw@vt.edu, ldu@nybc.org, hxu@tulane.edu, liu fy@berkeley.edu, shitao.li@okstate.edu, Shan.lu@umassmed.edu, haihu@UTMB.edu, wenzheho@temple.edu, Qfeng4@central.uh.edu, tang@bio.fsu.edu, feng.li@sdstate.edu, ruilu@lsu.edu, sxiang2@unl.edu, givi.tang@howard.edu, dingsw@ucr.edu, guohua@missouri.edu, bling@tulane.edu, junwang@pharmacy.arizona.edu, lifang@umn.edu, wang518@umd.edu, gaos8@upmc.edu, pewang@uchc.edu, xiangy@uthscsa.edu, fzhu@bio.fsu.edu, chen.liang@mcgill.ca, lyuan@vt.edu, fgao@duke.edu, wangjw28@163.com, xfyu1@zju.edu.cn, bzhao@partners.org, jianw@musc.edu, zyang@ksu.edu, yu.cong@nih.gov, weiming.yuan@usc.edu, Zongdi.feng@nationwidechildrens.org, juh13@psu.edu, hengx@missouri.edu, lsu@med.unc.edu, ywu8@gmu.edu, jwu@whu.edu.cn, tshuo@uic.edu, Shibojiang@fudan.edu.cn, sjiang@nybc.org, pinwang@usc.edu, rzhao@som.umaryland.edu, shuylong@mail.sysu.edu.cn, xuefeng.liu@georgetown.edu, yuxingli@som.umaryland.edu, shixia.wang@umassmed.edu, yhe@ipbcams.ac.cn, Pinghui.feng@usc.edu, jutao.guo@bblumberg.org, lin.liu@okstate.edu, hua.zhu@rutgers.edu, Jinhong.chang@bblumberg.org, jianzhu1012@gmail.com, ronghai@ucr.edu, jun.zhu@nih.gov, jliu4@uams.edu, xiangpeng.kong@med.nyu.edu, haoquanwu@outlook.com, Wenjun.liu@defence.gov.au, Liang.shan@wustl.edu,

Sent: March 19, 2019 11:16:44 AM CDT

Received: March 19, 2019 11:16:49 AM CDT

Congratulations again on the success in advocating for all Chinese and foreign scientists in the US! I wish you would take a bigger role in SCBA in coming years!

yaliu@ihv.umaryland.edu, jxw103@case.edu, xiangguo.qiu@canada.ca, Feng

bchen@crystal.harvard.edu, Wen, Haitao <Haitao.Wen@osumc.edu>, Qu, Feng

zengmsh@mail.sysu.edu.cn, Nan Yan <Nan.Yan@UTSouthwestern.edu>, Zhang, Rong <rongzhang@wustl.edu>, liliwang@upenn.edu, Linheng Li <LIL@stowers.org>, kli1@uthsc.edu, tsx@case.edu, ssun@mdanderson.org,

Shao <shaofeng@nibs.ac.cn>, zlshi@wh.iov.cn, klan@whu.edu.cn,

ysang@tnstate.edu, zihai@musc.edu, wu@crystal.harvard.edu, Sun.Jie@mayo.edu, peijun@strubi.ox.ac.uk, jiayu@coh.org,

hliao@duke.edu, yuan2@upenn.edu, zxing@umn.edu, hongmin.li@health.ny.gov, pzheng@ihv.umaryland.edu,

<qu.28@osu.edu>, Hezhao.Ji@umanitoba.ca

#### From: Liu, Shan-Lu [mailto:liu.6244@osu.edu]

Sent: Tuesday, March 19, 2019 8:53 AM

To: zhengzhiming4@gmail.com; haitguo@iupui.edu; tzhou@mail.nih.gov; GCheng@mednet.ucla.edu; liangy@umn.edu; rli@vcu.edu; wjma@ksu.edu; xjmeng@vt.edu; Zhijian.Chen@UTSouthwestern.edu; mluo@gsu.edu; zhangyj@umd.edu; xzhu1@umd.edu; jqiu@kumc.edu; lijun@uic.edu; fengwei.bai@usm.edu; andyu@iupui.edu; reachxw@vt.edu; Luo, Guangxiang G; ldu@nybc.org; hxu@tulane.edu; liu\_fy@berkeley.edu; shitao.li@okstate.edu; Shan.lu@umassmed.edu; haihu@UTMB.edu; wenzheho@temple.edu; Qfeng4@central.uh.edu; tang@bio.fsu.edu; feng.li@sdstate.edu; ruilu@lsu.edu; sxiang2@unl.edu; qiyi.tang@howard.edu; dingsw@ucr.edu; guohua@missouri.edu; bling@tulane.edu; junwang@pharmacy.arizona.edu; lifang@umn.edu; wang518@umd.edu; gaos8@upmc.edu; pewang@uchc.edu; xiangy@uthscsa.edu; fzhu@bio.fsu.edu; chen.liang@mcgill.ca; lyuan@vt.edu; fgao@duke.edu; wangjw28@163.com; xfyu1@zju.edu.cn; bzhao@partners.org; jianw@musc.edu; zyang@ksu.edu; yu.cong@nih.gov; weiming.yuan@usc.edu; Zongdi.feng@nationwidechildrens.org; juh13@psu.edu; hengx@missouri.edu; lsu@med.unc.edu; ywu8@gmu.edu; jwu@whu.edu.cn; tshuo@uic.edu; Shibojiang@fudan.edu.cn; sjiang@nybc.org; pinwang@usc.edu; rzhao@som.umaryland.edu; shuylong@mail.sysu.edu.cn; xuefeng.liu@georgetown.edu; yuxingli@som.umaryland.edu; shixia.wang@umassmed.edu; yhe@ipbcams.ac.cn; Pinghui.feng@usc.edu; ju-tao.guo@bblumberg.org; lin.liu@okstate.edu; hua.zhu@rutgers.edu; Jinhong.chang@bblumberg.org; jianzhu1012@gmail.com; ronghai@ucr.edu; jun.zhu@nih.gov; jliu4@uams.edu; xiangpeng.kong@med.nyu.edu; haoquanwu@outlook.com; Wenjun.liu@defence.gov.au; Liang.shan@wustl.edu; hliao@duke.edu; yuan2@upenn.edu; zxing@umn.edu; hongmin.li@health.ny.gov; pzheng@ihv.umaryland.edu; yaliu@ihv.umaryland.edu; jxw103@case.edu; xiangguo.qiu@canada.ca; Feng Shao; zlshi@wh.iov.cn; klan@whu.edu.cn; zengmsh@mail.sysu.edu.cn; Nan Yan; Zhang, Rong; liliwang@upenn.edu; Linheng Li; kli1@uthsc.edu; tsx@case.edu; ssun@mdanderson.org; ysang@tnstate.edu; Liu, Shan-Lu; zihai@musc.edu; wu@crystal.harvard.edu; Sun.Jie@mayo.edu; peijun@strubi.ox.ac.uk; jiayu@coh.org; bchen@crystal.harvard.edu; Wen, Haitao; Qu, Feng; Hezhao.Ji@umanitoba.ca **Subject:** Open Letter to be published in Science this week

Dear colleagues and friends:

I would like to share the news that our open letter entitled "Racial Profiling Harms Science" will be published in Science this Friday and should become online 2 pm this Thursday. The NIH response letter authored by Francis Collins and his leadership team will be published at the same time. Because both letters are still embargoed until 2 PM this Thursday, I am unable to share their contents at this time. SCBA members should receive an email alert today and tomorrow.

Please note changes have been made during the submission and revision process, and that CAHON and CBIS have joined to sign the letter. I will recap the details of this event sometime in the future, but in the meantime, I would like to sincerely thank all of you for your patience and support.

特别致谢卢山,李子海和郑志明三位教授!

Cheers!

From: To:	Xuefeng Liu <xuefeng.liu@georgetown.edu> Liu, Shan-Lu <liu.6244@osu.edu></liu.6244@osu.edu></xuefeng.liu@georgetown.edu>
	Liu, Shan-Lu <li>liu.6244@osu.edu&gt; zhengzhiming4@gmail.com, haitguo@jupui.edu, tzhou@mail.nih.gov, GCheng@mednet.ucla.edu, liangy@umn.edu, rli@vcu.edu, wjma@ksu.edu, xjmeng@vt.edu, Zhijian.Chen@UTSouthwestern.edu  <zhijian.chen@utsouthwestern.edu>, mluo@gsu.edu, zhangyj@umd.edu, xzhu1@umd.edu, jqiu@kumc.edu, lijun@uic.edu, fengwei.bai@usm.edu, andyu@iupui.edu, reachxw@vt.edu, gluo@uab.edu, ldu@nybc.org, hxu@tulane.edu, liu_fy@berkeley.edu, shitao.li@okstate.edu, Shan.lu@umassmed.edu, haihu@UTMB.edu <haihu@utmb.edu>, wenzheho@temple.edu, Qfeng4@central.uh.edu, tang@bio.fsu.edu, feng.li@sdstate.edu, ruilu@lsu.edu, siang2@unl.edu, qiyi.tang@howard.edu, dingsw@ucr.edu, guohua@missouri.edu, bling@tulane.edu, junwang@pharmacy.arizona.edu, lifang@umn.edu, wang518@umd.edu, gaos8@upmc.edu, pewang@uchc.edu, xiangy@uthscsa.edu, fzhu@bio.fsu.edu, chen.liang@mcgill.ca, lyuan@vt.edu, fgao@duke.edu, wangjw28@163.com, xfyu1@zju.edu.cn, bzhao@partners.org, jianw@musc.edu, zyang@ksu.edu, yu.cong@nih.gov, weiming.yuan@usc.edu, Zongdi.feng@nationwidechildrens.org, juh13@psu.edu, hengx@missouri.edu, lsu@med.unc.edu, ywu8@gmu.edu, jwu@whu.edu.cn, tshuo@uic.edu, Shibojiang@fudan.edu.cn, sijang@nybc.org, pimwang@usc.edu, rzhao@som.umaryland.edu, shixia.wang@umassmed.edu, yhe@jbcams.ac.cn, Pinghui.feng@usc.edu, ju-tao.guo@bblumberg.org, jianzhu1012@gmail.com, ronghai@ucr.edu, jun.zhu@nih.gov, Jilu4@uams.edu, xiangpeng.kong@med.nyu.edu, haoquanwu@outlook.com, Wenjun.liu@defence.gov.au, Liang.shan@wustl.edu, hiao@duke.edu, yuan2@upenn.edu, zxing@umn.edu, hongmin.li@health.ny.gov, pzheng@ihv.umaryland.edu, yaliu@ihv.umaryland.edu, jxw103@ccase.edu, xianguo.giu@ccanada.ca, Feng Shao <shaofeng@nibs.ac.cn>, zlshi@wh.iov.cn, klan@whu.edu.cn, zengmsh@mail.syu.edu.cn, Na Yan </shaofeng@nibs.ac.cn></haihu@utmb.edu></zhijian.chen@utsouthwestern.edu></li>
	tsx@case.edu, ssun@mdanderson.org, ysang@tnstate.edu, zihai@musc.edu, wu@crystal.harvard.edu, Sun.Jie@mayo.edu, peijun@strubi.ox.ac.uk, jiayu@coh.org, bchen@crystal.harvard.edu, Wen, Haitao
Sent:	<haitao.wen@osumc.edu>, Qu, Feng <qu.28@osu.edu>, Hezhao.Ji@umanitoba.ca March 19, 2019 11:32:05 AM CDT</qu.28@osu.edu></haitao.wen@osumc.edu>
Received:	March 19, 2019 11:32:20 AM CDT

Hi, Shan-Lu, Congrats! Thanks for your great leadership and efforts! Xuefeng

On Tue, Mar 19, 2019 at 9:53 AM Liu, Shan-Lu <<u>liu.6244@osu.edu</u>> wrote:

Dear colleagues and friends:

I would like to share the news that our open letter entitled "Racial Profiling Harms Science" will be published in Science this Friday and should become online 2 pm this Thursday. The NIH response letter authored by Francis Collins and his leadership team will be published at the same time. Because both letters are still embargoed until 2 PM this Thursday, I am unable to share their contents at this time. SCBA members should receive an email alert today and tomorrow.

Please note changes have been made during the submission and revision process, and that CAHON and CBIS have joined to sign the letter. I will recap the details of this event sometime in the future, but in the meantime, I would like to sincerely thank all of you for your patience and support.

特别致谢卢山,李子海和郑志明三位教授!

Cheers!

Shan-Lu 善虑

# Re: [Possible SPAM]: Re: Open Letter to be published in Science this week

<b>F</b>	
From: To:	Fengwei Bai <fengwei.bai@usm.edu> Tang, Qiyi <qiyi.tang@howard.edu>, Pinghui Feng <pinghuif@usc.edu>, Qiu, Xiangguo (PHAC/ASPC) <xiangguo.qiu@canada.ca>, Liu, Shan-Lu <li><li><li><li><li><li><li><li><li><li></li></li></li></li></li></li></li></li></li></li></xiangguo.qiu@canada.ca></pinghuif@usc.edu></qiyi.tang@howard.edu></fengwei.bai@usm.edu>
Sent:	March 19, 2019 11:32:39 AM CDT
Received:	March 19, 2019 11:32:50 AM CDT

Dear Shan-Lu,

Thank you for your great effort and leadership to voice out for our community!

### Fengwei

---

Fengwei Bai Ph.D Associate Professor Department of Biological Sciences University of Southern Mississippi 118 College Dr. #5018 Hattiesburg, MS 39406 Office: (601)266-4755 Email: <u>fengwei.bai@usm.edu</u> https://www.usm.edu/biological-sciences/faculty/fengwei-bai From: "Tang, Qiyi" <qiyi.tang@Howard.edu> Date: Tuesday, March 19, 2019 at 10:49 AM To: Pinghui Feng <pinghuif@usc.edu>, "Qiu, Xiangguo (PHAC/ASPC)" <xiangguo.qiu@canada.ca>, "Liu, Shan-Lu" <liu.6244@osu.edu>, "zhengzhiming4@gmail.com" <zhengzhiming4@gmail.com>, "haitguo@iupui.edu" <haitguo@iupui.edu>, "tzhou@mail.nih.gov" <tzhou@mail.nih.gov>, "GCheng@mednet.ucla.edu" <GCheng@mednet.ucla.edu>, "liangy@umn.edu" <liangy@umn.edu>, "rli@vcu.edu" <rli@vcu.edu>, "wjma@ksu.edu" <wjma@ksu.edu>, "xjmeng@vt.edu" <xjmeng@vt.edu>, "Zhijian.Chen@UTSouthwestern.edu" <Zhijian.Chen@UTSouthwestern.edu>, "mluo@gsu.edu" <mluo@gsu.edu>, "zhangyj@umd.edu" <zhangyj@umd.edu>, "xzhu1@umd.edu" <xzhu1@umd.edu>, "jqiu@kumc.edu" <jqiu@kumc.edu>, "lijun@uic.edu" <lijun@uic.edu>, Fengwei Bai <Fengwei.Bai@usm.edu>, "andyu@iupui.edu" <andyu@iupui.edu>, "reachxw@vt.edu" <reachxw@vt.edu>, "gluo@uab.edu" <gluo@uab.edu>, "ldu@nybc.org" <ldu@nybc.org>, "hxu@tulane.edu" <hxu@tulane.edu>, "liu fy@berkeley.edu" <liu fy@berkeley.edu>, "shitao.li@okstate.edu" <shitao.li@okstate.edu>, "Shan.lu@umassmed.edu" <Shan.lu@umassmed.edu>, "haihu@UTMB.edu" <haihu@UTMB.edu>, "wenzheho@temple.edu" <wenzheho@temple.edu>, "Qfeng4@central.uh.edu" <Qfeng4@central.uh.edu>, "tang@bio.fsu.edu" <tang@bio.fsu.edu>, "feng.li@sdstate.edu" <feng.li@sdstate.edu>, "ruilu@lsu.edu" <ruilu@lsu.edu>, "sxiang2@unl.edu" <sxiang2@unl.edu>, "dingsw@ucr.edu" <dingsw@ucr.edu>, "guohua@missouri.edu" <guohua@missouri.edu>, "bling@tulane.edu" <bling@tulane.edu>, "junwang@pharmacy.arizona.edu" <junwang@pharmacy.arizona.edu>, "lifang@umn.edu" <lifang@umn.edu>, "wang518@umd.edu" <wang518@umd.edu>, "gaos8@upmc.edu" <gaos8@upmc.edu>, "pewang@uchc.edu" <pewang@uchc.edu>, "xiangy@uthscsa.edu" <xiangy@uthscsa.edu>, "fzhu@bio.fsu.edu" <fzhu@bio.fsu.edu>, "chen.liang@mcgill.ca" <chen.liang@mcgill.ca>, "lyuan@vt.edu" <lyuan@vt.edu>, "fgao@duke.edu" <fgao@duke.edu>, "wangjw28@163.com" <wangjw28@163.com>, "xfyu1@zju.edu.cn" <xfyu1@zju.edu.cn>, "bzhao@partners.org" <bzhao@partners.org>, "jianw@musc.edu" <jianw@musc.edu>, "zyang@ksu.edu" <zyang@ksu.edu>, "yu.cong@nih.gov" <yu.cong@nih.gov>, Weiming Yuan <weiming.yuan@usc.edu>, "Zongdi.feng@nationwidechildrens.org" <Zongdi.feng@nationwidechildrens.org>, "juh13@psu.edu" <juh13@psu.edu>, "hengx@missouri.edu" <hengx@missouri.edu>, "Isu@med.unc.edu" <lsu@med.unc.edu>, "ywu8@gmu.edu" <ywu8@gmu.edu>, "jwu@whu.edu.cn" <jwu@whu.edu.cn>, "tshuo@uic.edu" <tshuo@uic.edu>, "Shibojiang@fudan.edu.cn" <Shibojiang@fudan.edu.cn>, "sjiang@nybc.org" <sjiang@nybc.org>, Pin Wang <pinwang@usc.edu>, "rzhao@som.umaryland.edu" <rzhao@som.umaryland.edu>, "shuylong@mail.sysu.edu.cn" <shuylong@mail.sysu.edu.cn>, "xuefeng.liu@georgetown.edu" <xuefeng.liu@georgetown.edu>, "yuxingli@som.umaryland.edu" <yuxingli@som.umaryland.edu>, "shixia.wang@umassmed.edu" <shixia.wang@umassmed.edu>, "yhe@ipbcams.ac.cn" <yhe@ipbcams.ac.cn>, "jutao.guo@bblumberg.org" <ju-tao.guo@bblumberg.org>, "lin.liu@okstate.edu" <lin.liu@okstate.edu>, "hua.zhu@rutgers.edu" <hua.zhu@rutgers.edu>, "Jinhong.chang@bblumberg.org" <Jinhong.chang@bblumberg.org>, "jianzhu1012@gmail.com" <jianzhu1012@gmail.com>, "ronghai@ucr.edu" <ronghai@ucr.edu>, "jun.zhu@nih.gov" <jun.zhu@nih.gov>, "jliu4@uams.edu" <jliu4@uams.edu>, "xiangpeng.kong@med.nyu.edu" <xiangpeng.kong@med.nyu.edu>, "haoquanwu@outlook.com" <haoquanwu@outlook.com>, "Wenjun.liu@defence.gov.au" <Wenjun.liu@defence.gov.au>, "Liang.shan@wustl.edu" <Liang.shan@wustl.edu>, "hliao@duke.edu" <hliao@duke.edu>, "yuan2@upenn.edu" <yuan2@upenn.edu>, "zxing@umn.edu" <zxing@umn.edu>, "hongmin.li@health.ny.gov" <hongmin.li@health.ny.gov>, "pzheng@ihv.umaryland.edu" <pzheng@ihv.umaryland.edu>, "yaliu@ihv.umaryland.edu" <yaliu@ihv.umaryland.edu>, "jxw103@case.edu" <jxw103@case.edu>, Feng Shao <shaofeng@nibs.ac.cn>, "zlshi@wh.iov.cn" <zlshi@wh.iov.cn>, "klan@whu.edu.cn" <klan@whu.edu.cn>, "zengmsh@mail.sysu.edu.cn" <zengmsh@mail.sysu.edu.cn>, Nan Yan <Nan.Yan@UTSouthwestern.edu>, "Zhang, Rong"

<rongzhang@wustl.edu>, "liliwang@upenn.edu" <liliwang@upenn.edu>, Linheng Li <LIL@stowers.org>, "kli1@uthsc.edu" <kli1@uthsc.edu>, "tsx@case.edu" <tsx@case.edu>, "ssun@mdanderson.org" <ssun@mdanderson.org>, "ysang@tnstate.edu" <ysang@tnstate.edu>, "zihai@musc.edu" <zihai@musc.edu>, "wu@crystal.harvard.edu" <wu@crystal.harvard.edu>, "Sun.Jie@mayo.edu" <Sun.Jie@mayo.edu>, "peijun@strubi.ox.ac.uk" <peijun@strubi.ox.ac.uk>, "jiayu@coh.org" <jiayu@coh.org>, "bchen@crystal.harvard.edu" <bchen@crystal.harvard.edu>, "Wen, Haitao" <Haitao.Wen@osumc.edu>, "Qu, Feng" <qu.28@osu.edu>, "Hezhao.Ji@umanitoba.ca"

Subject: Re: [Possible SPAM]: Re: Open Letter to be published in Science this week

Hi Shan-Lu,

Thanks a lot for your effective and continuous efforts and leadership!

Qiyi Qiyi Tang Ph.D Associate professor Department of Microbiology, Adam's building room 3002 Howard University College of Medicine Chairman of IBC at Howard University 520 W Street NW Washington, DC 20059, USA tel: <u>202 806 3915</u> (office)

### From: Pinghui Feng <pinghuif@usc.edu> Date: Tuesday, March 19, 2019 at 11:30 AM

To: "Qiu, Xiangguo (PHAC/ASPC)" <xiangguo.qiu@canada.ca>, "Liu, Shan-Lu" <liu.6244@osu.edu>, "zhengzhiming4@gmail.com" <zhengzhiming4@gmail.com>, "haitguo@iupui.edu" <haitguo@iupui.edu>, "tzhou@mail.nih.gov" <tzhou@mail.nih.gov>, "GCheng@mednet.ucla.edu" <GCheng@mednet.ucla.edu>, "liangy@umn.edu" <liangy@umn.edu>, "rli@vcu.edu" <rli@vcu.edu>, "wjma@ksu.edu" <wjma@ksu.edu>, "xjmeng@vt.edu" <xjmeng@vt.edu>, "Zhijian.Chen@UTSouthwestern.edu"

<Zhijian.Chen@UTSouthwestern.edu>, "mluo@gsu.edu" <mluo@gsu.edu>, "zhangyj@umd.edu" <zhangyj@umd.edu>, "xzhu1@umd.edu" <xzhu1@umd.edu>, "jqiu@kumc.edu" <jqiu@kumc.edu>, "lijun@uic.edu" <lijun@uic.edu>, "fengwei.bai@usm.edu" <fengwei.bai@usm.edu>, "andyu@iupui.edu" <andyu@iupui.edu>, "reachxw@vt.edu" <reachxw@vt.edu>, "gluo@uab.edu" <gluo@uab.edu>, "Idu@nybc.org" <Idu@nybc.org>, "hxu@tulane.edu" <hxu@tulane.edu>, "liu\_fy@berkeley.edu" y@berkeley.edu>, "shitao.li@okstate.edu" <shitao.li@okstate.edu>, "Shan.lu@umassmed.edu" <Shan.lu@umassmed.edu>, "haihu@UTMB.edu" <haihu@UTMB.edu>, "wenzheho@temple.edu" <wenzheho@temple.edu>, "Qfeng4@central.uh.edu" <Qfeng4@central.uh.edu>, "tang@bio.fsu.edu" <tang@bio.fsu.edu>, "feng.li@sdstate.edu" <feng.li@sdstate.edu>, "ruilu@lsu.edu" <ruilu@lsu.edu>, "sxiang2@unl.edu" <sxiang2@unl.edu>, "Tang, Qiyi" <qiyi.tang@Howard.edu>, "dingsw@ucr.edu" <dingsw@ucr.edu>, "guohua@missouri.edu" <guohua@missouri.edu>, "bling@tulane.edu" <bli><bli>edu>, "junwang@pharmacy.arizona.edu" <junwang@pharmacy.arizona.edu>, "lifang@umn.edu" <lifang@umn.edu>, "wang518@umd.edu" <wang518@umd.edu>, "gaos8@upmc.edu" <gaos8@upmc.edu>, "pewang@uchc.edu" <pewang@uchc.edu>, "xiangy@uthscsa.edu" <xiangy@uthscsa.edu>, "fzhu@bio.fsu.edu" <fzhu@bio.fsu.edu>, "chen.liang@mcgill.ca" <chen.liang@mcgill.ca>, "lyuan@vt.edu" <lyuan@vt.edu>, "fgao@duke.edu" <fgao@duke.edu>, "wangjw28@163.com" <wangjw28@163.com>, "xfyu1@zju.edu.cn" <xfyu1@zju.edu.cn>, "bzhao@partners.org" <bzhao@partners.org>, "jianw@musc.edu" <jianw@musc.edu>, "zyang@ksu.edu" <zyang@ksu.edu>, "yu.cong@nih.gov" <yu.cong@nih.gov>, Weiming Yuan <weiming.yuan@usc.edu>, "Zongdi.feng@nationwidechildrens.org" <Zongdi.feng@nationwidechildrens.org>, "juh13@psu.edu" <juh13@psu.edu>, "hengx@missouri.edu" <hengx@missouri.edu>, "lsu@med.unc.edu"

<lsu@med.unc.edu>, "ywu8@gmu.edu" <ywu8@gmu.edu>, "jwu@whu.edu.cn" <jwu@whu.edu.cn>, "tshuo@uic.edu" <tshuo@uic.edu>, "Shibojiang@fudan.edu.cn" <Shibojiang@fudan.edu.cn>, "sjiang@nybc.org" <sjiang@nybc.org>, Pin Wang <pinwang@usc.edu>, "rzhao@som.umaryland.edu" <rzhao@som.umaryland.edu>, "shuylong@mail.sysu.edu.cn" <shuylong@mail.sysu.edu.cn>, "xuefeng.liu@georgetown.edu" <xuefeng.liu@georgetown.edu>, "yuxingli@som.umaryland.edu" <yuxingli@som.umaryland.edu>, "shixia.wang@umassmed.edu" <shixia.wang@umassmed.edu>, "yhe@ipbcams.ac.cn" <yhe@ipbcams.ac.cn>, "ju-tao.guo@bblumberg.org" <ju-tao.guo@bblumberg.org>, "lin.liu@okstate.edu" <lin.liu@okstate.edu>, "hua.zhu@rutgers.edu" <hua.zhu@rutgers.edu>, "Jinhong.chang@bblumberg.org" <Jinhong.chang@bblumberg.org>, "jianzhu1012@gmail.com" <jianzhu1012@gmail.com>, "ronghai@ucr.edu" <ronghai@ucr.edu>, "jun.zhu@nih.gov" <jun.zhu@nih.gov>, "jliu4@uams.edu" <jliu4@uams.edu>, "xiangpeng.kong@med.nyu.edu" <xiangpeng.kong@med.nyu.edu>, "haoquanwu@outlook.com" <haoquanwu@outlook.com>, "Wenjun.liu@defence.gov.au" < Wenjun.liu@defence.gov.au >, "Liang.shan@wustl.edu" <Liang.shan@wustl.edu>, "hliao@duke.edu" <hliao@duke.edu>, "yuan2@upenn.edu" <yuan2@upenn.edu>, "zxing@umn.edu" <zxing@umn.edu>, "hongmin.li@health.ny.gov" <hongmin.li@health.ny.gov>, "pzheng@ihv.umaryland.edu" <pzheng@ihv.umaryland.edu>, "yaliu@ihv.umaryland.edu" <yaliu@ihv.umaryland.edu>, "jxw103@case.edu" <jxw103@case.edu>, Feng Shao <shaofeng@nibs.ac.cn>, "zlshi@wh.iov.cn" <zlshi@wh.iov.cn>, "klan@whu.edu.cn" <klan@whu.edu.cn>, "zengmsh@mail.sysu.edu.cn" <zengmsh@mail.sysu.edu.cn>, Nan Yan <Nan.Yan@UTSouthwestern.edu>, "Zhang, Rong" <rongzhang@wustl.edu>, "liliwang@upenn.edu" wang@upenn.edu>, Linheng Li <LIL@stowers.org>, "kli1@uthsc.edu" <kli1@uthsc.edu>, "tsx@case.edu" <tsx@case.edu>, "ssun@mdanderson.org" <ssun@mdanderson.org>, "ysang@tnstate.edu" <ysang@tnstate.edu>, "zihai@musc.edu" <zihai@musc.edu>, "wu@crystal.harvard.edu" <wu@crystal.harvard.edu>, "Sun.Jie@mayo.edu" <Sun.Jie@mayo.edu>, "peijun@strubi.ox.ac.uk" <peijun@strubi.ox.ac.uk>, "jiayu@coh.org" <jiayu@coh.org>, "bchen@crystal.harvard.edu" <bchen@crystal.harvard.edu>, "Wen, Haitao" <Haitao.Wen@osumc.edu>, "Qu, Feng" <qu.28@osu.edu>, "Hezhao.Ji@umanitoba.ca" <Hezhao.Ji@umanitoba.ca> Subject: [Possible SPAM]: Re: Open Letter to be published in Science this week

### **External Email Warning**

WARNING! Please proceed with caution as this message could be a scam. The sender's account may have been compromised and used to send malicious messages. If this message seems suspicious, please DO NOT CLICK any of the links and/or attachments. If you believe the contents of this email may be unsafe, please send it as an attachment to the ETS Information Security Team: ets-infosec@howard.edu.

Dear Shan-Lu,

Thank your team for your hard work and leadership. Great work!

All the best,

Pinghui

From: Qiu, Xiangguo (PHAC/ASPC) <xiangguo.qiu@canada.ca>

Sent: Tuesday, March 19, 2019 8:16:06 AM

**To:** Liu, Shan-Lu; zhengzhiming4@gmail.com; haitguo@iupui.edu; tzhou@mail.nih.gov; GCheng@mednet.ucla.edu; liangy@umn.edu; rli@vcu.edu; wjma@ksu.edu; xjmeng@vt.edu; Zhijian.Chen@UTSouthwestern.edu; mluo@gsu.edu; zhangyj@umd.edu; xzhu1@umd.edu; jqiu@kumc.edu; lijun@uic.edu; fengwei.bai@usm.edu; andyu@iupui.edu; reachxw@vt.edu; gluo@uab.edu; ldu@nybc.org; hxu@tulane.edu; liu\_fy@berkeley.edu;

shitao.li@okstate.edu; Shan.lu@umassmed.edu; haihu@UTMB.edu; wenzheho@temple.edu; Qfeng4@central.uh.edu; tang@bio.fsu.edu; feng.li@sdstate.edu; ruilu@lsu.edu; sxiang2@unl.edu; givi.tang@howard.edu; dingsw@ucr.edu; guohua@missouri.edu; bling@tulane.edu; junwang@pharmacy.arizona.edu; lifang@umn.edu; wang518@umd.edu; gaos8@upmc.edu; pewang@uchc.edu; xiangy@uthscsa.edu; fzhu@bio.fsu.edu; chen.liang@mcgill.ca; lyuan@vt.edu; fgao@duke.edu; wangjw28@163.com; xfyu1@zju.edu.cn; bzhao@partners.org; jianw@musc.edu; zyang@ksu.edu; yu.cong@nih.gov; Weiming Yuan; Zongdi.feng@nationwidechildrens.org; juh13@psu.edu; hengx@missouri.edu; lsu@med.unc.edu; ywu8@gmu.edu; jwu@whu.edu.cn; tshuo@uic.edu; Shibojiang@fudan.edu.cn; sjiang@nybc.org; Pin Wang; rzhao@som.umaryland.edu; shuylong@mail.sysu.edu.cn; xuefeng.liu@georgetown.edu; yuxingli@som.umaryland.edu; shixia.wang@umassmed.edu; yhe@ipbcams.ac.cn; Pinghui Feng; jutao.guo@bblumberg.org; lin.liu@okstate.edu; hua.zhu@rutgers.edu; Jinhong.chang@bblumberg.org; jianzhu1012@gmail.com; ronghai@ucr.edu; jun.zhu@nih.gov; jliu4@uams.edu; xiangpeng.kong@med.nyu.edu; haoguanwu@outlook.com; Wenjun.liu@defence.gov.au; Liang.shan@wustl.edu; hliao@duke.edu; yuan2@upenn.edu; zxing@umn.edu; hongmin.li@health.ny.gov; pzheng@ihv.umaryland.edu; yaliu@ihv.umaryland.edu; jxw103@case.edu; Feng Shao; zlshi@wh.iov.cn; klan@whu.edu.cn; zengmsh@mail.sysu.edu.cn; Nan Yan; Zhang, Rong; liliwang@upenn.edu; Linheng Li; kli1@uthsc.edu; tsx@case.edu; ssun@mdanderson.org; ysang@tnstate.edu; zihai@musc.edu; wu@crystal.harvard.edu; Sun.Jie@mayo.edu; peijun@strubi.ox.ac.uk; jiayu@coh.org; bchen@crystal.harvard.edu; Wen, Haitao; Qu, Feng; Hezhao.Ji@umanitoba.ca

Subject: RE: Open Letter to be published in Science this week

Shan-Lu,

Congrats!!! Many thanks to you and all involved in drafting and revising the letter. Look forward to reading it in press.

Best,

Xiangguo

# From: Liu, Shan-Lu [mailto:liu.6244@osu.edu]

Sent: 2019-03-19 8:53 AM **To:** zhengzhiming4@gmail.com; haitguo@iupui.edu; tzhou@mail.nih.gov; GCheng@mednet.ucla.edu; liangy@umn.edu; rli@vcu.edu; wjma@ksu.edu; xjmeng@vt.edu; Zhijian.Chen@UTSouthwestern.edu; mluo@gsu.edu; zhangyj@umd.edu; xzhu1@umd.edu; jqiu@kumc.edu; lijun@uic.edu; fengwei.bai@usm.edu; andyu@iupui.edu; reachxw@vt.edu; gluo@uab.edu; ldu@nybc.org; hxu@tulane.edu; liu\_fy@berkeley.edu; shitao.li@okstate.edu; Shan.lu@umassmed.edu; haihu@UTMB.edu; wenzheho@temple.edu; Qfeng4@central.uh.edu; tang@bio.fsu.edu; feng.li@sdstate.edu; ruilu@lsu.edu; sxiang2@unl.edu; giyi.tang@howard.edu; dingsw@ucr.edu; quohua@missouri.edu; bling@tulane.edu; junwang@pharmacy.arizona.edu; lifang@umn.edu; wang518@umd.edu; gaos8@upmc.edu; pewang@uchc.edu; xiangy@uthscsa.edu; fzhu@bio.fsu.edu; chen.liang@mcgill.ca; lyuan@vt.edu; fgao@duke.edu; wangjw28@163.com; xfyu1@zju.edu.cn; bzhao@partners.org; jianw@musc.edu; zvang@ksu.edu; yu.cong@nih.gov; weiming.yuan@usc.edu; Zongdi.feng@nationwidechildrens.org; juh13@psu.edu; hengx@missouri.edu; lsu@med.unc.edu; ywu8@gmu.edu; jwu@whu.edu.cn; tshuo@uic.edu; Shibojiang@fudan.edu.cn; sjiang@nybc.org; pinwang@usc.edu; rzhao@som.umaryland.edu; shuylong@mail.sysu.edu.cn; xuefeng.liu@georgetown.edu; yuxingli@som.umaryland.edu; shixia.wang@umassmed.edu; yhe@ipbcams.ac.cn; Pinghui.feng@usc.edu; ju-tao.guo@bblumberg.org; lin.liu@okstate.edu; hua.zhu@rutgers.edu; Jinhong.chang@bblumberg.org; jianzhu1012@gmail.com; ronghai@ucr.edu; jun.zhu@nih.gov; jliu4@uams.edu; xiangpeng.kong@med.nyu.edu; haoguanwu@outlook.com; Wenjun.liu@defence.qov.au; Liang.shan@wustl.edu; hliao@duke.edu; yuan2@upenn.edu; zxing@umn.edu; hongmin.li@health.ny.gov; pzheng@ihv.umaryland.edu; yaliu@ihv.umaryland.edu; jxw103@case.edu; Qiu, Xiangguo (PHAC/ASPC); Feng Shao; zlshi@wh.iov.cn; klan@whu.edu.cn; zengmsh@mail.sysu.edu.cn; Nan Yan; Zhang, Rong; liliwang@upenn.edu; Linheng Li; kli1@uthsc.edu; tsx@case.edu; ssun@mdanderson.org; ysang@tnstate.edu; Liu, Shan-Lu; zihai@musc.edu; wu@crystal.harvard.edu; Sun.Jie@mayo.edu; peijun@strubi.ox.ac.uk; jiayu@coh.org; bchen@crystal.harvard.edu; Wen, Haitao; Qu, Feng; Hezhao.Ji@umanitoba.ca **Subject:** Open Letter to be published in Science this week

Dear colleagues and friends:

I would like to share the news that our open letter entitled "Racial Profiling Harms Science" will be published in Science this Friday and should become online 2 pm this Thursday. The NIH response letter authored by Francis Collins and his leadership team will be published at the same time. Because both letters are still embargoed until 2 PM this Thursday, I am unable to share their contents at this time. SCBA members should receive an email alert today and tomorrow.

Please note changes have been made during the submission and revision process, and that CAHON and CBIS have joined to sign the letter. I will recap the details of this event sometime in the future, but in the meantime, I would like to sincerely thank all of you for your patience and support.

特别致谢卢山,李子海和郑志明三位教授!

Cheers!

Shan-Lu 善虑

From: To:	Zhilong Yang <zyang@ksu.edu> Liu, Shan-Lu <liu.6244@osu.edu>, zhengzhiming4@gmail.com,</liu.6244@osu.edu></zyang@ksu.edu>
	haitguo@iupui.edu, tzhou@mail.nih.gov, GCheng@mednet.ucla.edu, liangy@umn.edu, rli@vcu.edu, Wenjun Ma <wjma@ksu.edu>, xjmeng@vt.edu, Zhijian.Chen@UTSouthwestern.edu, mluo@gsu.edu, zhangyj@umd.edu, xzhu1@umd.edu, jqiu@kumc.edu, lijun@uic.edu, fengwei.bai@usm.edu, andyu@iupui.edu, reachxw@vt.edu, gluo@uab.edu, ldu@nybc.org, hxu@tulane.edu, liu_fy@berkeley.edu, shitao.li@okstate.edu, Shan.lu@umassmed.edu, haihu@UTMB.edu, wenzheho@temple.edu, Qfeng4@central.uh.edu, tang@bio.fsu.edu, feng.li@sdstate.edu, ruilu@lsu.edu, sxiang2@unl.edu, qiyi.tang@howard.edu, dingsw@ucr.edu, guohua@missouri.edu, bling@tulane.edu, junwang@pharmacy.arizona.edu,</wjma@ksu.edu>
	lifang@umn.edu, wang518@umd.edu, gaos8@upmc.edu, pewang@uchc.edu, xiangy@uthscsa.edu, fzhu@bio.fsu.edu, chen.liang@mcgill.ca, lyuan@vt.edu,
	fgao@duke.edu, wangjw28@163.com, xfyu1@zju.edu.cn, bzhao@partners.org, jianw@musc.edu, yu.cong@nih.gov, weiming.yuan@usc.edu,
	Zongdi.feng@nationwidechildrens.org, juh13@psu.edu, hengx@missouri.edu, lsu@med.unc.edu, ywu8@gmu.edu, jwu@whu.edu.cn, tshuo@uic.edu,
	Shibojiang@fudan.edu.cn, sjiang@nybc.org, pinwang@usc.edu, rzhao@som.umaryland.edu, shuylong@mail.sysu.edu.cn,
	xuefeng.liu@georgetown.edu, yuxingli@som.umaryland.edu,
	shixia.wang@umassmed.edu, yhe@ipbcams.ac.cn, Pinghui.feng@usc.edu, ju- tao.guo@bblumberg.org, lin.liu@okstate.edu, hua.zhu@rutgers.edu,
	Jinhong.chang@bblumberg.org, jianzhu1012@gmail.com, ronghai@ucr.edu,
	jun.zhu@nih.gov, jliu4@uams.edu, xiangpeng.kong@med.nyu.edu, haoquanwu@outlook.com, Wenjun.liu@defence.gov.au, Liang.shan@wustl.edu,
	hliao@duke.edu, yuan2@upenn.edu, zxing@umn.edu,
	hongmin.li@health.ny.gov, pzheng@ihv.umaryland.edu, yaliu@ihv.umaryland.edu, jxw103@case.edu, xiangguo.qiu@canada.ca, Feng
	Shao <shaofeng@nibs.ac.cn>, zlshi@wh.iov.cn, klan@whu.edu.cn,</shaofeng@nibs.ac.cn>
	zengmsh@mail.sysu.edu.cn, Nan Yan <nan.yan@utsouthwestern.edu>, Zhang, Rong <rongzhang@wustl.edu>, liliwang@upenn.edu, Linheng Li</rongzhang@wustl.edu></nan.yan@utsouthwestern.edu>
	<lil@stowers.org>, kli1@uthsc.edu, tsx@case.edu, ssun@mdanderson.org,</lil@stowers.org>
	ysang@tnstate.edu, zihai@musc.edu, wu@crystal.harvard.edu, Sun.Jie@mayo.edu, peijun@strubi.ox.ac.uk, jiayu@coh.org, bchen@crystal.harvard.edu, Wen, Haitao <haitao.wen@osumc.edu>, Qu, Feng <qu.28@osu.edu>, Hezhao.Ji@umanitoba.ca</qu.28@osu.edu></haitao.wen@osumc.edu>
Sent:	March 19, 2019 11:34:45 AM CDT

Received: March 19, 2019 11:35:06 AM CDT

This is great news! Many thanks to professors Liu, Lu, Li, and Zheng! How can we make the voice be heard by more people in the community? Send the open letter to people in our institutes? What kind of offices would be good to send to? Zhilong Zhilong Yang, Ph.D. Assistant Professor Division of Biology Kansas State University Manhattan, KS, 66506 TEL: 785-532-3062 Email: zyang@ksu.edu

Lab Website: www.k-state.edu/yanglab

From: "Liu, Shan-Lu" <<u>liu.6244@osu.edu</u>>

Date: Tuesday, March 19, 2019 at 8:52 AM

To: "zhengzhiming4@gmail.com" <zhengzhiming4@gmail.com>, "haitguo@iupui.edu" <haitguo@iupui.edu>, "tzhou@mail.nih.gov" <tzhou@mail.nih.gov>, "GCheng@mednet.ucla.edu" <GCheng@mednet.ucla.edu>, "liangy@umn.edu" <liangy@umn.edu>, "rli@vcu.edu" <rli@vcu.edu>, Wenjun Ma <wjma@ksu.edu>, "xjmeng@vt.edu" <xjmeng@vt.edu>, "Zhijian.Chen@UTSouthwestern.edu" <Zhijian.Chen@UTSouthwestern.edu>,

"mluo@gsu.edu" <mluo@gsu.edu>, "zhangyj@umd.edu" <zhangyj@umd.edu>, "xzhu1@umd.edu" <<u>xzhu1@umd.edu</u>>, "jqiu@kumc.edu" <jqiu@kumc.edu>, "lijun@uic.edu" <lijun@uic.edu>, "fengwei.bai@usm.edu" <fengwei.bai@usm.edu>, "andyu@iupui.edu" <andyu@iupui.edu>, "reachxw@vt.edu" <reachxw@vt.edu>, "gluo@uab.edu" <gluo@uab.edu>, "ldu@nybc.org" <ldu@nybc.org>, "hxu@tulane.edu" <hxu@tulane.edu>, "liu fy@berkeley.edu" <liu fy@berkeley.edu>, "shitao.li@okstate.edu" <shitao.li@okstate.edu>, "Shan.lu@umassmed.edu" <Shan.lu@umassmed.edu>, "haihu@UTMB.edu" <haihu@UTMB.edu>, "wenzheho@temple.edu" <wenzheho@temple.edu>, "Qfeng4@central.uh.edu" <Qfeng4@central.uh.edu>, "tang@bio.fsu.edu" <tang@bio.fsu.edu>, "feng.li@sdstate.edu" <feng.li@sdstate.edu>, "ruilu@lsu.edu" <ruilu@lsu.edu>, "sxiang2@unl.edu" <sxiang2@unl.edu>, "qiyi.tang@howard.edu" <qiyi.tang@howard.edu>, "dingsw@ucr.edu" <dingsw@ucr.edu>, "guohua@missouri.edu" <guohua@missouri.edu>, "bling@tulane.edu" <br/><bling@tulane.edu>, "junwang@pharmacy.arizona.edu" <junwang@pharmacy.arizona.edu>, "lifang@umn.edu" difang@umn.edu>, "wang518@umd.edu" <wang518@umd.edu>, "gaos8@upmc.edu" <gaos8@upmc.edu>, "pewang@uchc.edu" <pewang@uchc.edu>, "xiangy@uthscsa.edu" <xiangy@uthscsa.edu>, "fzhu@bio.fsu.edu" <fzhu@bio.fsu.edu>, "chen.liang@mcgill.ca" <chen.liang@mcgill.ca>, "lyuan@vt.edu" <lyuan@vt.edu>, "fgao@duke.edu" <fgao@duke.edu>, "wangjw28@163.com" <wangjw28@163.com>, "xfyu1@zju.edu.cn" <<u>xfyu1@zju.edu.cn</u>>, "<u>bzhao@partners.org</u>" <<u>bzhao@partners.org</u>>, "jianw@musc.edu" <jianw@musc.edu>, Zhilong Yang <<u>zyang@ksu.edu</u>>, "<u>yu.cong@nih.gov</u>" <<u>yu.cong@nih.gov</u>>, "<u>weiming.yuan@usc.edu</u>" <weiming.yuan@usc.edu>, "Zongdi.feng@nationwidechildrens.org" <Zongdi.feng@nationwidechildrens.org>, "juh13@psu.edu" <juh13@psu.edu>, "hengx@missouri.edu" <hengx@missouri.edu>, "lsu@med.unc.edu" <<u>lsu@med.unc.edu</u>>, "ywu8@gmu.edu" <ywu8@gmu.edu</li>, "jwu@whu.edu.cn" <jwu@whu.edu.cn>, "tshuo@uic.edu" <tshuo@uic.edu>, "Shibojiang@fudan.edu.cn" <<u>Shibojiang@fudan.edu.cn</u>>, "<u>sjiang@nybc.org</u>" <<u>sjiang@nybc.org</u>>, "<u>pinwang@usc.edu</u>" <<u>pinwang@usc.edu</u>>, "<u>rzhao@som.umaryland.edu</u>" <rzhao@som.umaryland.edu>, "shuylong@mail.sysu.edu.cn" <shuylong@mail.sysu.edu.cn>, "xuefeng.liu@georgetown.edu" <xuefeng.liu@georgetown.edu>, "yuxingli@som.umaryland.edu" <yuxingli@som.umaryland.edu>, "shixia.wang@umassmed.edu" <shixia.wang@umassmed.edu>, "yhe@ipbcams.ac.cn" <yhe@ipbcams.ac.cn>, "Pinghui.feng@usc.edu" <Pinghui.feng@usc.edu>, "jutao.guo@bblumberg.org" <ju-tao.guo@bblumberg.org>, "lin.liu@okstate.edu" <lin.liu@okstate.edu>, "hua.zhu@rutgers.edu" <hua.zhu@rutgers.edu>, "Jinhong.chang@bblumberg.org" <Jinhong.chang@bblumberg.org>, "jianzhu1012@gmail.com" <jianzhu1012@gmail.com>, "ronghai@ucr.edu" <ronghai@ucr.edu>, "jun.zhu@nih.gov" <jun.zhu@nih.gov>, jliu4 <jliu4@uams.edu>, "xiangpeng.kong@med.nyu.edu" <xiangpeng.kong@med.nyu.edu>, "haoguanwu@outlook.com" <haoquanwu@outlook.com>, "Wenjun.liu@defence.gov.au" <Wenjun.liu@defence.gov.au>, "Liang.shan@wustl.edu" <Liang.shan@wustl.edu>, "hliao@duke.edu" <hliao@duke.edu>, "yuan2@upenn.edu" <yuan2@upenn.edu>, "zxing@umn.edu" <zxing@umn.edu>, "hongmin.li@health.ny.gov" <<u>hongmin.li@health.ny.gov</u>>, "<u>pzheng@ihv.umarylan</u>d.edu" <pzheng@ihv.umaryland.edu>. "yaliu@ihv.umaryland.edu" <yaliu@ihv.umaryland.edu>, "jxw103@case.edu" <jxw103@case.edu>, "xiangguo.qiu@canada.ca" <xiangguo.qiu@canada.ca>, Feng Shao <shaofeng@nibs.ac.cn>, "zlshi@wh.iov.cn" <<u>zlshi@wh.iov.cn</u>>, "klan@whu.edu.cn" <klan@whu.edu.cn>, "zengmsh@mail.sysu.edu.cn" <zengmsh@mail.sysu.edu.cn>, Nan Yan <Nan.Yan@UTSouthwestern.edu>, "Zhang, Rong" <rongzhang@wustl.edu>, "liliwang@upenn.edu" <liliwang@upenn.edu>, Linheng Li <LIL@stowers.org>, "kli1@uthsc.edu" <kli1@uthsc.edu>, "tsx@case.edu" <tsx@case.edu>, "ssun@mdanderson.org" <ssun@mdanderson.org>, "ysang@tnstate.edu" <ysang@tnstate.edu>, "Liu, Shan-Lu" <liu.6244@osu.edu>, "zihai@musc.edu" <zihai@musc.edu>, "wu@crystal.harvard.edu" <wu@crystal.harvard.edu>, "Sun.Jie@mayo.edu" <Sun.Jie@mayo.edu>, "peijun@strubi.ox.ac.uk" <peijun@strubi.ox.ac.uk>, "jiayu@coh.org" <jiayu@coh.org>, "bchen@crystal.harvard.edu" <bchen@crystal.harvard.edu>, "Wen, Haitao" <Haitao.Wen@osumc.edu>, "Qu, Feng" <gu.28@osu.edu>, "Hezhao.Ji@umanitoba.ca" <Hezhao.Ji@umanitoba.ca> Subject: Open Letter to be published in Science this week

Dear colleagues and friends:

I would like to share the news that our open letter entitled "Racial Profiling Harms Science" will be published in Science this Friday and should become online 2 pm this Thursday. The NIH response letter authored by Francis Collins and his leadership team will be published at the same time. Because both letters are still embargoed until 2 PM this Thursday, I am unable to share their contents at this time. SCBA members should receive an email alert today and tomorrow.

Please note changes have been made during the submission and revision process, and that CAHON and CBIS have joined to sign the letter. I will recap the details of this event sometime in

the future, but in the meantime, I would like to sincerely thank all of you for your patience and support.

特别致谢卢山,李子海和郑志明三位教授!

Cheers!

Shan-Lu 善虑

From: To: Cc:	Rong Hai <ronghai@ucr.edu> Liu, Shan-Lu <liu.6244@osu.edu> zhengzhiming4@gmail.com, haitguo@iupui.edu, tzhou@mail.nih.gov, GCheng@mednet.ucla.edu, liangy@umn.edu, rli@vcu.edu, wjma@ksu.edu, xjmeng@vt.edu, Zhijian.Chen@UTSouthwestern.edu <zhijian.chen@utsouthwestern.edu>, mluo@gsu.edu, zhangyj@umd.edu, xzhu1@umd.edu, jqiu@kumc.edu, lijun@uic.edu, fengwei.bai@usm.edu,</zhijian.chen@utsouthwestern.edu></liu.6244@osu.edu></ronghai@ucr.edu>
	andyu@iupui.edu, reachxw@vt.edu, gluo@uab.edu, ldu@nybc.org, hxu@tulane.edu, liu_fy@berkeley.edu, shitao.li@okstate.edu, Shan.lu@umassmed.edu, haihu@UTMB.edu <haihu@utmb.edu>, wenzheho@temple.edu, Qfeng4@central.uh.edu, tang@bio.fsu.edu, feng.li@sdstate.edu, ruilu@lsu.edu, sxiang2@unl.edu, qiyi.tang@howard.edu, dingsw@ucr.edu, guohua@missouri.edu, bling@tulane.edu,</haihu@utmb.edu>
	junwang@pharmacy.arizona.edu, lifang@umn.edu, wang518@umd.edu, gaos8@upmc.edu, pewang@uchc.edu, xiangy@uthscsa.edu, fzhu@bio.fsu.edu, chen.liang@mcgill.ca, lyuan@vt.edu, fgao@duke.edu, wangjw28@163.com, xfyu1@zju.edu.cn, bzhao@partners.org, jianw@musc.edu, zyang@ksu.edu, yu.cong@nih.gov, weiming.yuan@usc.edu, Zongdi.feng@nationwidechildrens.org, juh13@psu.edu, hengx@missouri.edu,
	Isu@med.unc.edu, ywu8@gmu.edu, jwu@whu.edu.cn, tshuo@uic.edu, Shibojiang@fudan.edu.cn, sjiang@nybc.org, pinwang@usc.edu, rzhao@som.umaryland.edu, shuylong@mail.sysu.edu.cn, xuefeng.liu@georgetown.edu, yuxingli@som.umaryland.edu,
	shixia.wang@umassmed.edu, yhe@ipbcams.ac.cn, Pinghui.feng@usc.edu, ju- tao.guo@bblumberg.org, lin.liu@okstate.edu, hua.zhu@rutgers.edu, Jinhong.chang@bblumberg.org, jianzhu1012@gmail.com, jun.zhu@nih.gov, jliu4@uams.edu, xiangpeng.kong@med.nyu.edu, haoquanwu@outlook.com, Wenjun.liu@defence.gov.au, Liang.shan@wustl.edu, hliao@duke.edu,
	yuan2@upenn.edu, zxing@umn.edu, hongmin.li@health.ny.gov, pzheng@ihv.umaryland.edu, yaliu@ihv.umaryland.edu, jxw103@case.edu, xiangguo.qiu@canada.ca, Feng Shao <shaofeng@nibs.ac.cn>, zlshi@wh.iov.cn, klan@whu.edu.cn, zengmsh@mail.sysu.edu.cn, Nan Yan <nan.yan@utsouthwestern.edu>, Zhang, Rong <rongzhang@wustl.edu>, liliwang@upenn.edu, Linheng Li <lil@stowers.org>, kli1@uthsc.edu, tsx@case.edu, ssun@mdanderson.org, ysang@tnstate.edu, zihai@musc.edu, wu@crystal.harvard.edu, Sun.Jie@mayo.edu, peijun@strubi.ox.ac.uk,</lil@stowers.org></rongzhang@wustl.edu></nan.yan@utsouthwestern.edu></shaofeng@nibs.ac.cn>
Sent: Received:	jiayu@coh.org, bchen@crystal.harvard.edu, Wen, Haitao <haitao.wen@osumc.edu>, Qu, Feng <qu.28@osu.edu>, Hezhao.Ji@umanitoba.ca March 19, 2019 12:10:48 PM CDT March 19, 2019 12:11:08 PM CDT</qu.28@osu.edu></haitao.wen@osumc.edu>

Dear Shan-Lu,

Thank you for your great effort and leadership to speak up for our community!

Also, special thanks for Shan, Zhihai, and Zhiming!!!

---Rong

On Tue, Mar 19, 2019 at 6:54 AM Liu, Shan-Lu <<u>liu.6244@osu.edu</u>> wrote:

Dear colleagues and friends:

I would like to share the news that our open letter entitled "Racial Profiling Harms Science" will be published in Science this Friday and should become online 2 pm this Thursday. The NIH response letter authored by Francis Collins and his leadership team will be published at the same time. Because both letters are still embargoed until 2 PM this Thursday, I am unable to share their contents at this time. SCBA members should receive an email alert today and tomorrow.

Please note changes have been made during the submission and revision process, and that CAHON and CBIS have joined to sign the letter. I will recap the details of this event sometime in the future, but in the meantime, I would like to sincerely thank all of you for your patience and support.

特别致谢卢山,李子海和郑志明三位教授!

Cheers!

Shan-Lu 善虑

From <sup>.</sup>	Li Kui <kli1@uthsc.edu></kli1@uthsc.edu>
From: To:	Li, Kui <kli1@uthsc.edu> Liu, Shan-Lu <liu.6244@osu.edu>, zhengzhiming4@gmail.com, haitguo@iupui.edu, tzhou@mail.nih.gov, GCheng@mednet.ucla.edu, liangy@umn.edu, rli@vcu.edu, wjma@ksu.edu, zhangyj@umd.edu, zzhui@umd.edu, jqiu@kumc.edu, lijun@uic.edu, fengwei.bai@usm.edu, andyu@iupui.edu, reachxw@vt.edu, gluo@uab.edu, ldu@nybc.org, hxu@tulane.edu, liu_fy@berkeley.edu, shitao.li@okstate.edu, Shan.lu@umassmed.edu, haihu@UTMB.edu, wenzheho@temple.edu, Qfeng4@central.uh.edu, tang@bio.fsu.edu, feng.li@sdstate.edu, ruilu@lsu.edu, sxiang2@unl.edu, qiyi.tang@howard.edu, dingsw@ucr.edu, guohua@missouri.edu, bling@tulane.edu, junwang@pharmacy.arizona.edu, lifang@umn.edu, wangis18@umd.edu, gaos8@upmc.edu, pewang@uchc.edu, xiangy@uthscsa.edu, fzhu@bio.fsu.edu, chen.liang@mcgill.ca, lyuan@vt.edu, fgao@duke.edu, wangis28@163.com, xfyu1@zju.edu.cn, bzhao@partners.org, jianw@musc.edu, zyang@ksu.edu, yu.cong@nih.gov, weiming.yuan@usc.edu, Zongdi.feng@nationwidechildrens.org, juh13@psu.edu, hengx@missouri.edu, lsu@med.unc.edu, ywu8@gmu.edu, jwu@whu.edu.cn, tshuo@uic.edu, Shibojiang@fudan.edu.cn, sjiang@nybc.org, pinwang@usc.edu, zhao@som.umaryland.edu, shuylong@mail.sysu.edu.cn, xuefeng.liu@georgetown.edu, yuxingli@som.umaryland.edu, shixia.wang@umassmed.edu, yhe@jbccams.ac.cn, Pinghui.feng@usc.edu, ju- tao.guo@bblumberg.org, lin.liu@okstate.edu, hua.zhu@rutgers.edu, Jinhong.chang@bblumberg.org, jianzhu1012@gmail.com, ronghai@ucr.edu, jun.zhu@nih.gov, jliu4@uams.edu, xiangpeng.kong@med.nyu.edu, haoquanwu@outlook.com, Wenjun.liu@defence.gov.au, Liang.shan@wustl.edu, hlia@duke.edu, yuan2@upenn.edu, zxing@um.edu, yaliu@ihv.umaryland.edu, jxv103@case.edu, xiangguo.qiu@canada.ca, Feng Shao <shaofeng@nibs.ac.on>, zlshi@wh.iov.cn, klan@whu.edu.cn, zengmsh@mail.sysu.edu.cn, Nan Yan <nan.yan@utsouthwestern.edu>, Zhang, Rong <rongzhang@wustl.edu>, liliwang@upenn.edu, Linheng Li <ll@stowers.org>, tsx@case.edu, sun@madneerson.org, ysang@instate.edu, zihai@musc.edu, wu@crystat.harvard.edu, Sun.Jie@mayo.edu</ll@stowers.org></rongzhang@wustl.edu></nan.yan@utsouthwestern.edu></shaofeng@nibs.ac.on></liu.6244@osu.edu></kli1@uthsc.edu>
	peijun@strubi.ox.ac.uk, jiayu@coh.org, bchen@crystal.harvard.edu, Wen, Haitao <haitao.wen@osumc.edu>, Qu, Feng <qu.28@osu.edu>, Hezhao.Ji@umanitoba.ca</qu.28@osu.edu></haitao.wen@osumc.edu>
0	
Sent:	March 19, 2019 12:37:00 PM CDT
Received:	March 19, 2019 12:37:07 PM CDT
Dear Shan-Lu: Thank you and yo Best, Kui	our team for the hard work and leadership!

From: Liu, Shan-Lu <liu.6244@osu.edu>

Sent: Tuesday, March 19, 2019 8:53 AM

To: zhengzhiming4@gmail.com; haitguo@iupui.edu; tzhou@mail.nih.gov; GCheng@mednet.ucla.edu; liangy@umn.edu; rli@vcu.edu; wjma@ksu.edu; xjmeng@vt.edu; Zhijian.Chen@UTSouthwestern.edu; mluo@gsu.edu; zhangyj@umd.edu; xzhu1@umd.edu; jqiu@kumc.edu; lijun@uic.edu; fengwei.bai@usm.edu; andyu@iupui.edu; reachxw@vt.edu; gluo@uab.edu; ldu@nybc.org; hxu@tulane.edu; liu\_fy@berkeley.edu; shitao.li@okstate.edu; Shan.lu@umassmed.edu; haihu@UTMB.edu; wenzheho@temple.edu; Qfeng4@central.uh.edu; tang@bio.fsu.edu; feng.li@sdstate.edu; ruilu@lsu.edu; sxiang2@unl.edu; qiyi.tang@howard.edu; dingsw@ucr.edu; guohua@missouri.edu; bling@tulane.edu; junwang@pharmacy.arizona.edu; lifang@umn.edu; wang518@umd.edu; gaos8@upmc.edu; pewang@uchc.edu; xiangy@uthscsa.edu; fzhu@bio.fsu.edu; chen.liang@mcgill.ca; lyuan@vt.edu; fgao@duke.edu; wangjw28@163.com; xfyu1@zju.edu.cn; bzhao@partners.org; jianw@musc.edu; zyang@ksu.edu; yu.cong@nih.gov; weiming.yuan@usc.edu; Zongdi.feng@nationwidechildrens.org; juh13@psu.edu; hengx@missouri.edu; lsu@med.unc.edu; ywu8@gmu.edu; jwu@whu.edu.cn; tshuo@uic.edu; Shibojiang@fudan.edu.cn; sjiang@nybc.org; pinwang@usc.edu; rzhao@som.umaryland.edu; shuylong@mail.sysu.edu.cn; xuefeng.liu@georgetown.edu; yuxingli@som.umaryland.edu; shixia.wang@umassmed.edu; yhe@ipbcams.ac.cn; Pinghui.feng@usc.edu; jutao.guo@bblumberg.org; lin.liu@okstate.edu; hua.zhu@rutgers.edu; Jinhong.chang@bblumberg.org; jianzhu1012@gmail.com; ronghai@ucr.edu; jun.zhu@nih.gov; jliu4@uams.edu; xiangpeng.kong@med.nyu.edu; haoquanwu@outlook.com; Wenjun.liu@defence.gov.au; Liang.shan@wustl.edu; hliao@duke.edu; yuan2@upenn.edu; zxing@umn.edu; hongmin.li@health.ny.gov; pzheng@ihv.umaryland.edu; yaliu@ihv.umaryland.edu; jxw103@case.edu; xiangguo.qiu@canada.ca; Feng Shao <shaofeng@nibs.ac.cn>; zlshi@wh.iov.cn; klan@whu.edu.cn; zengmsh@mail.sysu.edu.cn; Nan Yan <Nan.Yan@UTSouthwestern.edu>; Zhang, Rong <rongzhang@wustl.edu>; liliwang@upenn.edu; Linheng Li <LlL@stowers.org>; Li, Kui <kli1@uthsc.edu>; tsx@case.edu; ssun@mdanderson.org; ysang@tnstate.edu; Liu, Shan-Lu <liu.6244@osu.edu>; zihai@musc.edu; wu@crystal.harvard.edu; Sun.Jie@mayo.edu; peijun@strubi.ox.ac.uk; jiayu@coh.org; bchen@crystal.harvard.edu; Wen, Haitao <Haitao.Wen@osumc.edu>; Qu, Feng <qu.28@osu.edu>; Hezhao.Ji@umanitoba.ca Subject: Open Letter to be published in Science this week

Dear colleagues and friends:

I would like to share the news that our open letter entitled "Racial Profiling Harms Science" will be published in Science this Friday and should become online 2 pm this Thursday. The NIH response letter authored by Francis Collins and his leadership team will be published at the same time. Because both letters are still embargoed until 2 PM this Thursday, I am unable to share their contents at this time. SCBA members should receive an email alert today and tomorrow.

Please note changes have been made during the submission and revision process, and that CAHON and CBIS have joined to sign the letter. I will recap the details of this event sometime in the future, but in the meantime, I would like to sincerely thank all of you for your patience and support.

特别致谢卢山,李子海和郑志明三位教授!

Cheers!

Shan-Lu 善虑

From:	Wang,Penghua <pewang@uchc.edu></pewang@uchc.edu>
To:	Liu, Shan-Lu <liu.6244@osu.edu>, zhengzhiming4@gmail.com,</liu.6244@osu.edu>
	haitguo@iupui.edu, tzhou@mail.nih.gov, GCheng@mednet.ucla.edu,
	liangy@umn.edu, rli@vcu.edu, wjma@ksu.edu, xjmeng@vt.edu,
	Zhijian.Chen@UTSouthwestern.edu, mluo@gsu.edu, zhangyj@umd.edu,
	xzhu1@umd.edu, jqiu@kumc.edu, lijun@uic.edu, fengwei.bai@usm.edu,
	andyu@iupui.edu, reachxw@vt.edu, gluo@uab.edu, ldu@nybc.org, hxu@tulane.edu, liu_fy@berkeley.edu, shitao.li@okstate.edu,
	Shan.lu@umassmed.edu, haihu@UTMB.edu, wenzheho@temple.edu,
	Qfeng4@central.uh.edu, tang@bio.fsu.edu, feng.li@sdstate.edu, ruilu@lsu.edu,
	sxiang2@unl.edu, qiyi.tang@howard.edu, dingsw@ucr.edu,
	guohua@missouri.edu, bling@tulane.edu, junwang@pharmacy.arizona.edu,
	lifang@umn.edu, wang518@umd.edu, gaos8@upmc.edu, xiangy@uthscsa.edu,
	fzhu@bio.fsu.edu, chen.liang@mcgill.ca, lyuan@vt.edu, fgao@duke.edu, wangjw28@163.com, xfyu1@zju.edu.cn, bzhao@partners.org, jianw@musc.edu,
	zyang@ksu.edu, yu.cong@nih.gov, weiming.yuan@usc.edu,
	Zongdi.feng@nationwidechildrens.org, juh13@psu.edu, hengx@missouri.edu,
	lsu@med.unc.edu, ywu8@gmu.edu, jwu@whu.edu.cn, tshuo@uic.edu,
	Shibojiang@fudan.edu.cn, sjiang@nybc.org, pinwang@usc.edu,
	rzhao@som.umaryland.edu, shuylong@mail.sysu.edu.cn,
	xuefeng.liu@georgetown.edu, yuxingli@som.umaryland.edu, shixia.wang@umassmed.edu, yhe@ipbcams.ac.cn, Pinghui.feng@usc.edu, ju-
	tao.guo@bblumberg.org, lin.liu@okstate.edu, hua.zhu@rutgers.edu,
	Jinhong.chang@bblumberg.org, jianzhu1012@gmail.com, ronghai@ucr.edu,
	jun.zhu@nih.gov, jliu4@uams.edu, xiangpeng.kong@med.nyu.edu,
	haoquanwu@outlook.com, Wenjun.liu@defence.gov.au, Liang.shan@wustl.edu,
	hliao@duke.edu, yuan2@upenn.edu, zxing@umn.edu, hongmin.li@health.ny.gov, pzheng@ihv.umaryland.edu,
	yaliu@ihv.umaryland.edu, jxw103@case.edu, xiangguo.qiu@canada.ca, Feng
	Shao <shaofeng@nibs.ac.cn>, zlshi@wh.iov.cn, klan@whu.edu.cn,</shaofeng@nibs.ac.cn>
	zengmsh@mail.sysu.edu.cn, Nan Yan <nan.yan@utsouthwestern.edu>,</nan.yan@utsouthwestern.edu>
	Zhang, Rong <rongzhang@wustl.edu>, liliwang@upenn.edu, Linheng Li</rongzhang@wustl.edu>
	<lil@stowers.org>, kli1@uthsc.edu, tsx@case.edu, ssun@mdanderson.org,</lil@stowers.org>
	ysang@tnstate.edu, zihai@musc.edu, wu@crystal.harvard.edu, Sun.Jie@mayo.edu, peijun@strubi.ox.ac.uk, jiayu@coh.org,
	bchen@crystal.harvard.edu, Wen, Haitao <haitao.wen@osumc.edu>, Qu, Feng</haitao.wen@osumc.edu>
	<qu.28@osu.edu>, Hezhao.Ji@umanitoba.ca</qu.28@osu.edu>
Sent:	March 19, 2019 1:10:52 PM CDT
Received:	March 19, 2019 1:12:11 PM CDT
Hats off to Sh	an-Lu and the major contributors!
Penghua WA	
Department o	fImmunology
School of Medicine, U Conn Health	
Farmington C	T 06030
Room L3057,	
Tel: 860-679-6393	
Fax: 860-679	-1868

From: Liu, Shan-Lu <liu.6244@osu.edu>

Sent: Tuesday, March 19, 2019 6:52 AM

**To:** zhengzhiming4@gmail.com; haitguo@iupui.edu; tzhou@mail.nih.gov; GCheng@mednet.ucla.edu; liangy@umn.edu; rli@vcu.edu; wjma@ksu.edu; xjmeng@vt.edu; Zhijian.Chen@UTSouthwestern.edu; mluo@gsu.edu; zhangyj@umd.edu; xzhu1@umd.edu; jqiu@kumc.edu; lijun@uic.edu; fengwei.bai@usm.edu; andyu@iupui.edu; reachxw@vt.edu; gluo@uab.edu; ldu@nybc.org; hxu@tulane.edu; liu\_fy@berkeley.edu; shitao.li@okstate.edu; Shan.lu@umassmed.edu; haihu@UTMB.edu; wenzheho@temple.edu; Qfeng4@central.uh.edu; tang@bio.fsu.edu; feng.li@sdstate.edu; ruilu@lsu.edu; sxiang2@unl.edu;

qiyi.tang@howard.edu; dingsw@ucr.edu; guohua@missouri.edu; bling@tulane.edu;

junwang@pharmacy.arizona.edu; lifang@umn.edu; wang518@umd.edu; gaos8@upmc.edu; Wang,Penghua;

xiangy@uthscsa.edu; fzhu@bio.fsu.edu; chen.liang@mcgill.ca; lyuan@vt.edu; fgao@duke.edu; wangjw28@163.com; xfyu1@zju.edu.cn; bzhao@partners.org; jianw@musc.edu; zyang@ksu.edu; yu.cong@nih.gov; weiming.yuan@usc.edu; Zongdi.feng@nationwidechildrens.org; juh13@psu.edu; hengx@missouri.edu; lsu@med.unc.edu; ywu8@gmu.edu; jwu@whu.edu.cn; tshuo@uic.edu; Shibojiang@fudan.edu.cn; sjiang@nybc.org; pinwang@usc.edu; rzhao@som.umaryland.edu; shuylong@mail.sysu.edu.cn; xuefeng.liu@georgetown.edu; yuxingli@som.umaryland.edu; shixia.wang@umassmed.edu; yhe@ipbcams.ac.cn; Pinghui.feng@usc.edu; jutao.guo@bblumberg.org; lin.liu@okstate.edu; hua.zhu@rutgers.edu; Jinhong.chang@bblumberg.org; jianzhu1012@gmail.com; ronghai@ucr.edu; jun.zhu@nih.gov; jliu4@uams.edu; xiangpeng.kong@med.nyu.edu; haoquanwu@outlook.com; Wenjun.liu@defence.gov.au; Liang.shan@wustl.edu; hliao@duke.edu; yuan2@upenn.edu; zxing@umn.edu; hongmin.li@health.ny.gov; pzheng@ihv.umaryland.edu; yaliu@ihv.umaryland.edu; jxw103@case.edu; xiangguo.qiu@canada.ca; Feng Shao; zlshi@wh.iov.cn; klan@whu.edu.cn; zengmsh@mail.sysu.edu.cn; Nan Yan; Zhang, Rong; liliwang@upenn.edu; Linheng Li; kli1@uthsc.edu; tsx@case.edu; ssun@mdanderson.org; ysang@tnstate.edu; Liu, Shan-Lu; zihai@musc.edu; wu@crystal.harvard.edu; Sun.Jie@mayo.edu; peijun@strubi.ox.ac.uk; jiayu@coh.org; bchen@crystal.harvard.edu; Wen, Haitao; Qu, Feng; Hezhao.Ji@umanitoba.ca Subject: Open Letter to be published in Science this week

Dear colleagues and friends:

I would like to share the news that our open letter entitled "Racial Profiling Harms Science" will be published in Science this Friday and should become online 2 pm this Thursday. The NIH response letter authored by Francis Collins and his leadership team will be published at the same time. Because both letters are still embargoed until 2 PM this Thursday, I am unable to share their contents at this time. SCBA members should receive an email alert today and tomorrow.

Please note changes have been made during the submission and revision process, and that CAHON and CBIS have joined to sign the letter. I will recap the details of this event sometime in the future, but in the meantime, I would like to sincerely thank all of you for your patience and support.

特别致谢卢山,李子海和郑志明三位教授!

Cheers!

Shan-Lu 善虑

# FW: Travel Invoice for: LI / FANG Travel Date: 21Mar Agency Locator: ELQZDS Reference: NYB519

From:	DeVard, Theresa <tdevard@nybc.org></tdevard@nybc.org>
To:	lifang@umn.edu
Cc:	Du, Lanying <ldu@nybc.org></ldu@nybc.org>
Sent:	March 19, 2019 1:24:24 PM CDT
Received:	March 19, 2019 1:24:42 PM CDT
Attachments:	Printable PDF - ELQZDS - March 21 2019 18181449.pdf

Good Afternoon Dr. Fang,

I hope that this e-mail find you well.

Attached and below is your hotel confirmation.

We are looking forward to your visit and talk.

Best,

Theresa DeVard, Executive Assistant New York Blood Center 310 East 67<sup>th</sup> Street New York, NY 10065 Email: <u>tdevard@nybc.org</u> Office: 212.570.3136

Fax: 212 570-3195

From: Ovation Corporate Travel <no-reply@ovationtravel.com>
Sent: Tuesday, March 19, 2019 2:18 PM
To: DeVard, Theresa <TDeVard@nybc.org>; LSTEELE@OVATIONTRAVEL.COM
Subject: Travel Invoice for: LI / FANG Travel Date: 21Mar Agency Locator: ELQZDS Reference: NYB519

Thank you for choosing Ovation Travel Group.

We value your input and welcome you to provide your feedback here.

Traveler					
LI/FANG					
Reference nu	mber by trave	eler: NYB519			
Date	From/To	Flight/Vendor	Depart/Arrive	Class/Type	Status
03/21/2019	JFK	Bentley Hotel	03/21-03/23	See description below	Confirmed

For travel assistance 24 hours a day, please call your dedicated number at 212-329-7323. After business hours, weekends and holidays, you will have the option to be transferred to our after hours travel team. To reach our after hours team directly in case of emergency, you may call 800-876-4922.

#### Travel Documentation Requirements

#### HOTEL - Thursday, March 21 2019 Add to Calendar

Bentley Hotel	
Address:	500 East 62nd Street New York City, NY 10065 United States
Tel:	+1 (212) 644-6000
Fax:	+1 (212) 207-4800
Check In/Check Out:	Thursday, March 21 2019 - Saturday, March 23 2019
Status:	Confirmed
Confirmation:	3774SB000068
Number of Persons:	1
Number of Nights:	2
Number of Rooms:	1
Rate per night:	This reservation includes a rate change during the stay.
Rate change detail:	USD 278.10 Effective 21MAR - 22MAR
	USD 287.10 Effective 22MAR - 23MAR
Approximate total:	USD 655.56 Includes taxes and surcharges.
Guaranteed:	Yes
Description:	BCD TRAVEL DELUXE ROOM - 2 DOUBLE BEDS DESK - FLATSCREEN - WIFI -
Remarks:	CANCEL 24 HOURS PRIOR TO ARRIVAL TO AVOID PENALTY

#### Invoice / Ticket Receipt

Total Invoiced Amount: \$25.00 USD

### Transaction Date: March 18, 2019

Service Fee Information Service Fee Number: 8900764107571 Service Fee Amount: \$25.00 USD Form of Payment:

#### Important Health Ad<u>visory</u>

CDC has issued travel notices for people traveling to regions where Zika virus transmission is ongoing. For more information please visit <a href="http://www.cdc.gov/zika">http://www.cdc.gov/zika</a>.

#### TripCase

Reservation management tool and mobile app

If you prefer to view this reservation on <u>TripCase.com</u> and have a TripCase account, you may do so by forwarding this email to <u>trips@tripcase.com</u> or, if your TripCase email address matches the one we have for this reservation, this trip will automatically appear in the "My Trips" section of your TripCase account.

This invoice was generated Tuesday, March 19, 2019 6:18 PM UTC. Agency Locator: ELQZDS

### LIFESAVING INNOVATION SINCE 1964

#### Donate Blood | Volunteer | Support NYBC

This email transmission and any documents, files or previous email messages attached to it may contain information that is confidential or legally privileged. If you are not the intended recipient or a person responsible for delivering this transmission to the intended recipient, you are hereby notified that you must not read this transmission and that any disclosure, copying, printing, distribution or use of this transmission is strictly prohibited. If you have received this transmission in error, please immediately notify the sender by telephone or return email and delete the original transmission and its attachments without reading or saving in any manner.

From:	Li Linhong ZI II @etoworg.org>
To:	Li, Linheng <lil@stowers.org></lil@stowers.org>
10.	Liu, Shan-Lu <liu.6244@osu.edu>, zhengzhiming4@gmail.com, haitguo@iupui.edu, tzhou@mail.nih.gov, GCheng@mednet.ucla.edu,</liu.6244@osu.edu>
	liangy@umn.edu, rli@vcu.edu, wjma@ksu.edu, xjmeng@vt.edu,
	Zhijian.Chen@UTSouthwestern.edu, mluo@gsu.edu, zhangyj@umd.edu,
	xzhu1@umd.edu, jqiu@kumc.edu, lijun@uic.edu, fengwei.bai@usm.edu,
	andyu@iupui.edu, reachxw@vt.edu, gluo@uab.edu, ldu@nybc.org,
	hxu@tulane.edu, liu_fy@berkeley.edu, shitao.li@okstate.edu,
	Shan.lu@umassmed.edu, haihu@UTMB.edu, wenzheho@temple.edu,
	Qfeng4@central.uh.edu, tang@bio.fsu.edu, feng.li@sdstate.edu, ruilu@lsu.edu,
	sxiang2@unl.edu, qiyi.tang@howard.edu, dingsw@ucr.edu,
	guohua@missouri.edu, bling@tulane.edu, junwang@pharmacy.arizona.edu,
	lifang@umn.edu, wang518@umd.edu, gaos8@upmc.edu, pewang@uchc.edu, xiangy@uthscsa.edu, fzhu@bio.fsu.edu, chen.liang@mcgill.ca, lyuan@vt.edu,
	fgao@duke.edu, wangjw28@163.com, xfyu1@zju.edu.cn, bzhao@partners.org,
	jianw@musc.edu, zyang@ksu.edu, yu.cong@nih.gov, weiming.yuan@usc.edu,
	Zongdi.feng@nationwidechildrens.org, juh13@psu.edu, hengx@missouri.edu,
	lsu@med.unc.edu, ywu8@gmu.edu, jwu@whu.edu.cn, tshuo@uic.edu,
	Shibojiang@fudan.edu.cn, sjiang@nybc.org, pinwang@usc.edu,
	rzhao@som.umaryland.edu, shuylong@mail.sysu.edu.cn,
	xuefeng.liu@georgetown.edu, yuxingli@som.umaryland.edu,
	shixia.wang@umassmed.edu, yhe@ipbcams.ac.cn, Pinghui.feng@usc.edu, ju-
	tao.guo@bblumberg.org, lin.liu@okstate.edu, hua.zhu@rutgers.edu,
	Jinhong.chang@bblumberg.org, jianzhu1012@gmail.com, ronghai@ucr.edu, jun.zhu@nih.gov, jliu4@uams.edu, xiangpeng.kong@med.nyu.edu,
	haoquanwu@outlook.com, Wenjun.liu@defence.gov.au, Liang.shan@wustl.edu,
	hliao@duke.edu, yuan2@upenn.edu, zxing@umn.edu,
	hongmin.li@health.ny.gov, pzheng@ihv.umaryland.edu,
	yaliu@ihv.umaryland.edu, jxw103@case.edu, xiangguo.qiu@canada.ca, Feng
	Shao <shaofeng@nibs.ac.cn>, zlshi@wh.iov.cn, klan@whu.edu.cn,</shaofeng@nibs.ac.cn>
	zengmsh@mail.sysu.edu.cn, Nan Yan <nan.yan@utsouthwestern.edu>,</nan.yan@utsouthwestern.edu>
	Zhang, Rong <rongzhang@wustl.edu>, liliwang@upenn.edu, kli1@uthsc.edu,</rongzhang@wustl.edu>
	tsx@case.edu, ssun@mdanderson.org, ysang@tnstate.edu, zihai@musc.edu,
	wu@crystal.harvard.edu, Sun.Jie@mayo.edu, peijun@strubi.ox.ac.uk,
	jiayu@coh.org, bchen@crystal.harvard.edu, Wen, Haitao
	<haitao.wen@osumc.edu>, Qu, Feng <qu.28@osu.edu>, Hezhao.Ji@umanitoba.ca</qu.28@osu.edu></haitao.wen@osumc.edu>
Sent:	March 19, 2019 1:59:46 PM CDT
Received:	March 19, 2019 2:00:03 PM CDT
A Superb job! Co	ongrats.
Linheng	

Linheng

From: "Liu, Shan-Lu" <liu.6244@osu.edu> Date: Tuesday, March 19, 2019 at 8:53 AM To: "zhengzhiming4@gmail.com" <zhengzhiming4@gmail.com>, "haitguo@iupui.edu" <haitguo@iupui.edu>, "tzhou@mail.nih.gov" <tzhou@mail.nih.gov>, "GCheng@mednet.ucla.edu" <GCheng@mednet.ucla.edu>, "liangy@umn.edu" <liangy@umn.edu>, "rli@vcu.edu" <rli@vcu.edu>, "wjma@ksu.edu" <wjma@ksu.edu>, "xjmeng@vt.edu" <xjmeng@vt.edu>, "Zhijian.Chen@UTSouthwestern.edu" <Zhijian.Chen@UTSouthwestern.edu>, "mluo@gsu.edu" <mluo@gsu.edu>, "zhangyj@umd.edu" <zhangyj@umd.edu>, "xzhu1@umd.edu" <xzhu1@umd.edu>, "jqiu@kumc.edu" <jqiu@kumc.edu>, "lijun@uic.edu" <lijun@uic.edu>, "fengwei.bai@usm.edu" <fengwei.bai@usm.edu>, "andyu@iupui.edu" <andyu@iupui.edu>, "reachxw@vt.edu" <reachxw@vt.edu>, "gluo@uab.edu" <gluo@uab.edu>, "ldu@nybc.org" <ldu@nybc.org>, "hxu@tulane.edu" <hxu@tulane.edu>, "liu fy@berkeley.edu" <liu fy@berkeley.edu>, "shitao.li@okstate.edu" <shitao.li@okstate.edu>, "Shan.lu@umassmed.edu" <Shan.lu@umassmed.edu>, "haihu@UTMB.edu" <haihu@UTMB.edu>, "wenzheho@temple.edu" <wenzheho@temple.edu>,

"Qfeng4@central.uh.edu" <Qfeng4@central.uh.edu>, "tang@bio.fsu.edu" <tang@bio.fsu.edu>, "feng.li@sdstate.edu" <feng.li@sdstate.edu>, "ruilu@lsu.edu" <ruilu@lsu.edu>, "sxiang2@unl.edu" <sxiang2@unl.edu>, "qiyi.tang@howard.edu" <qiyi.tang@howard.edu>, "dingsw@ucr.edu" <dingsw@ucr.edu>, "guohua@missouri.edu" <guohua@missouri.edu>, "bling@tulane.edu" <bli><bli>edu>, "junwang@pharmacy.arizona.edu" <junwang@pharmacy.arizona.edu>, "lifang@umn.edu" <lifang@umn.edu>, "wang518@umd.edu" <wang518@umd.edu>, "gaos8@upmc.edu" <gaos8@upmc.edu>, "pewang@uchc.edu" <pewang@uchc.edu>, "xiangy@uthscsa.edu" <xiangy@uthscsa.edu>, "fzhu@bio.fsu.edu" <fzhu@bio.fsu.edu>, "chen.liang@mcgill.ca" <chen.liang@mcgill.ca>, "lyuan@vt.edu" <lyuan@vt.edu>, "fgao@duke.edu" <fgao@duke.edu>, "wangjw28@163.com" <wangjw28@163.com>, "xfyu1@zju.edu.cn" <xfyu1@zju.edu.cn>, "bzhao@partners.org" <bzhao@partners.org>, "jianw@musc.edu" <jianw@musc.edu>, "zyang@ksu.edu" <zyang@ksu.edu>, "yu.cong@nih.gov" <yu.cong@nih.gov>, "weiming.yuan@usc.edu" <weiming.yuan@usc.edu>, "Zongdi.feng@nationwidechildrens.org" <Zongdi.feng@nationwidechildrens.org>, "juh13@psu.edu" <juh13@psu.edu>, "hengx@missouri.edu" <hengx@missouri.edu>, "lsu@med.unc.edu" <lsu@med.unc.edu>, "ywu8@gmu.edu" <ywu8@gmu.edu>, "jwu@whu.edu.cn" <jwu@whu.edu.cn>, "tshuo@uic.edu" <tshuo@uic.edu>, "Shibojiang@fudan.edu.cn" <Shibojiang@fudan.edu.cn>, "sjiang@nybc.org" <sjiang@nybc.org>, "pinwang@usc.edu" <pinwang@usc.edu>, "rzhao@som.umaryland.edu" <rzhao@som.umaryland.edu>, "shuylong@mail.sysu.edu.cn" <shuylong@mail.sysu.edu.cn>, "xuefeng.liu@georgetown.edu" <xuefeng.liu@georgetown.edu>, "yuxingli@som.umaryland.edu" <yuxingli@som.umaryland.edu>, "shixia.wang@umassmed.edu" <shixia.wang@umassmed.edu>, "yhe@ipbcams.ac.cn" <yhe@ipbcams.ac.cn>, "Pinghui.feng@usc.edu" <Pinghui.feng@usc.edu>, "ju-tao.guo@bblumberg.org" <ju-tao.guo@bblumberg.org>, "lin.liu@okstate.edu" <lin.liu@okstate.edu>, "hua.zhu@rutgers.edu" <hua.zhu@rutgers.edu>, "Jinhong.chang@bblumberg.org" <Jinhong.chang@bblumberg.org>, "jianzhu1012@gmail.com" <jianzhu1012@gmail.com>, "ronghai@ucr.edu" <ronghai@ucr.edu>, "jun.zhu@nih.gov" <jun.zhu@nih.gov>, "jliu4@uams.edu" <jliu4@uams.edu>, "xiangpeng.kong@med.nyu.edu" <xiangpeng.kong@med.nyu.edu>, "haoquanwu@outlook.com" <haoquanwu@outlook.com>, "Wenjun.liu@defence.gov.au" <Wenjun.liu@defence.gov.au>, "Liang.shan@wustl.edu" <Liang.shan@wustl.edu>, "hliao@duke.edu" <hliao@duke.edu>, "yuan2@upenn.edu" <yuan2@upenn.edu>, "zxing@umn.edu" <zxing@umn.edu>, "hongmin.li@health.ny.gov" < hongmin.li@health.ny.gov>, "pzheng@ihv.umaryland.edu" <pzheng@ihv.umaryland.edu>, "Liu, Yang" <yaliu@ihv.umaryland.edu>, "jxw103@case.edu" <jxw103@case.edu>, "xiangguo.qiu@canada.ca" <xiangguo.qiu@canada.ca>, Feng Shao <shaofeng@nibs.ac.cn>, "zlshi@wh.iov.cn" <zlshi@wh.iov.cn>, "klan@whu.edu.cn" <klan@whu.edu.cn>, "zengmsh@mail.sysu.edu.cn" <zengmsh@mail.sysu.edu.cn>, Nan Yan <Nan.Yan@UTSouthwestern.edu>, "Zhang, Rong" <rongzhang@wustl.edu>, "liliwang@upenn.edu" <liliwang@upenn.edu>, Linheng Li <LIL@stowers.org>, "kli1@uthsc.edu" <kli1@uthsc.edu>, "tsx@case.edu" <tsx@case.edu>, "ssun@mdanderson.org" <ssun@mdanderson.org>, "ysang@tnstate.edu" <ysang@tnstate.edu>, "Liu, Shan-Lu" <liu.6244@osu.edu>, Zihai Li <zihai@musc.edu>, "wu@crystal.harvard.edu" <wu@crystal.harvard.edu>, "Sun.Jie@mayo.edu" <Sun.Jie@mayo.edu>, "peijun@strubi.ox.ac.uk" <peijun@strubi.ox.ac.uk>, "Yu, Jianhua" <jiayu@coh.org>, "bchen@crystal.harvard.edu" <bchen@crystal.harvard.edu>, "Wen, Haitao" <Haitao.Wen@osumc.edu>, "Qu, Feng" <qu.28@osu.edu>, "Hezhao.Ji@umanitoba.ca" <Hezhao.Ji@umanitoba.ca> Subject: Open Letter to be published in Science this week

### \*\*CAUTION: Non-Stowers email\*\*

Dear colleagues and friends:

I would like to share the news that our open letter entitled "Racial Profiling Harms Science" will be published in Science this Friday and should become online 2 pm this Thursday. The NIH response letter authored by Francis Collins and his leadership team will be published at the same time.

Because both letters are still embargoed until 2 PM this Thursday, I am unable to share their contents at this time. SCBA members should receive an email alert today and tomorrow.

Please note changes have been made during the submission and revision process, and that CAHON and CBIS have joined to sign the letter. I will recap the details of this event sometime in the future, but in the meantime, I would like to sincerely thank all of you for your patience and support.

特别致谢卢山,李子海和郑志明三位教授!

Cheers!

Shan-Lu 善虑

From:	Wen-Zhe Ho <wenzheho@temple.edu></wenzheho@temple.edu>
To:	Liu, Shan-Lu <liu.6244@osu.edu></liu.6244@osu.edu>
	Liu, Shan-Lu <li>lui.6244@osu.edu&gt; zhengzhiming4@gmail.com, haitguo@iupui.edu, tzhou@mail.nih.gov, GCheng@mednet.ucla.edu, liangy@umn.edu, rli@vcu.edu, wjma@ksu.edu, xjmeng@vt.edu, Zhijian.Chen@UTSouthwestern.edu  <!--</td--></li>
	Rong <rongzhang@wustl.edu>, liliwang@upenn.edu, Linheng Li <lil@stowers.org>, kli1@uthsc.edu, tsx@case.edu, ssun@mdanderson.org, vsang@tnstate.edu, zihai@musc.edu, wu@crvstal.hanvard.edu</lil@stowers.org></rongzhang@wustl.edu>
	ysang@tnstate.edu, zihai@musc.edu, wu@crystal.harvard.edu, Sun.Jie@mayo.edu, peijun@strubi.ox.ac.uk, jiayu@coh.org, bchen@crystal.harvard.edu, Wen, Haitao <haitao.wen@osumc.edu>, Qu, Feng <qu.28@osu.edu>, Hezhao.Ji@umanitoba.ca</qu.28@osu.edu></haitao.wen@osumc.edu>
Sent:	March 19, 2019 3:27:24 PM CDT
Received:	March 19, 2019 3:27:39 PM CDT
congratulations	

congratulations!

On Tue, Mar 19, 2019 at 9:53 AM Liu, Shan-Lu <<u>liu.6244@osu.edu</u>> wrote:

Dear colleagues and friends:

I would like to share the news that our open letter entitled "Racial Profiling Harms Science" will be published in Science this Friday and should become online 2 pm this Thursday. The NIH response letter authored by Francis Collins and his leadership team will be published at the same time. Because both letters are still embargoed until 2 PM this Thursday, I am unable to share their contents at this time. SCBA members should receive an email alert today and tomorrow.

Please note changes have been made during the submission and revision process, and that CAHON and CBIS have joined to sign the letter. I will recap the details of this event sometime in the future, but in the meantime, I would like to sincerely thank all of you for your patience and support.

特别致谢卢山,李子海和郑志明三位教授!

Cheers!

--

Shan-Lu 善虑

Wenzhe Ho M.D. MPH Professor Dept. Pathology & Laboratory Medicine Dept. Anatomy & Cell Biology Temple University School of Medicine MERB 843 3500 N. Broad Street Philadelphia, PA 19140 Office: 215-707-8858 Lab: 215-707-2370 Email: wenzheho@temple.edu https://medicine.temple.edu/wenzhe-ho

From:	Vuntao Wu <vwu8@amu edu=""></vwu8@amu>
From: To: Cc:	Yuntao Wu <ywu8@gmu.edu> Wen-Zhe Ho <wenzheho@temple.edu>, Liu, Shan-Lu <liu.6244@osu.edu> zhengzhiming4@gmail.com, haitguo@iupui.edu, tzhou@mail.nih.gov, GCheng@mednet.ucla.edu, liangy@umn.edu, rli@vcu.edu, wjma@ksu.edu, xjmeng@vt.edu, Zhijian.Chen@UTSouthwestern.edu <zhijian.chen@utsouthwestern.edu>, mluo@gsu.edu, zhangyj@umd.edu, xzhu1@umd.edu, jqiu@kumc.edu, lijun@uic.edu, fengwei.bai@usm.edu, andyu@iupui.edu, reachxw@vt.edu, gluo@uab.edu, ldu@nybc.org, hxu@tulane.edu, liu_fy@berkeley.edu, shitao.li@okstate.edu, Shan.lu@umassmed.edu, haihu@UTMB.edu <haihu@utmb.edu>, Qfeng4@central.uh.edu, tang@bio.fsu.edu, feng.li@sdstate.edu, sxiang2@unl.edu, qiyi.tang@howard.edu, dingsw@ucr.edu, guohua@missouri.edu, bling@tulane.edu, junwang@pharmacy.arizona.edu, lifang@umn.edu, wang518@umd.edu, gaos8@upmc.edu, pewang@uchc.edu, xiangy@uthscsa.edu, fzhu@bio.fsu.edu, chen.liang@mcgill.ca, lyuan@vt.edu, fgao@duke.edu, wangjw28@163.com, xfyu1@zju.edu.cn, bzhao@partners.org, jianw@musc.edu, zyang@ksu.edu, yu.cong@nih.gov, weiming.yuan@usc.edu, Zongdi.feng@nationwidechildrens.org, juh13@psu.edu, hengx@missouri.edu, lsu@med.unc.edu, jwu@whu.edu.cn, tshuo@uic.edu, hengx@missouri.edu, shuylong@mail.sysu.edu.cn, xuefeng.liu@georgetown.edu, yuxingli@som.umaryland.edu, shixia.wang@umassmed.edu, yhe@ipbcams.ac.cn, Pinghui.feng@usc.edu, ju-tao.guo@bblumberg.org, lin.liu@okstate.edu, hua.zhu@rutgers.edu, Jinhong.chang@bblumberg.org, jianzhu1012@gmail.com, ronghai@ucr.edu, jun.zhu@nih.gov, jliu4@uams.edu, xiangpeng.kong@med.nyu.edu, haoquanwu@outlook.com,</haihu@utmb.edu></zhijian.chen@utsouthwestern.edu></liu.6244@osu.edu></wenzheho@temple.edu></ywu8@gmu.edu>
	Wenjun.liu@defence.gov.au, Liang.shan@wustl.edu, hliao@duke.edu,
	yuan2@upenn.edu, zxing@umn.edu, hongmin.li@health.ny.gov, pzheng@ihv.umaryland.edu, yaliu@ihv.umaryland.edu, jxw103@case.edu,
	xiangguo.qiu@canada.ca, Feng Shao <shaofeng@nibs.ac.cn>, zlshi@wh.iov.cn,</shaofeng@nibs.ac.cn>
	klan@whu.edu.cn, zengmsh@mail.sysu.edu.cn, Nan Yan <nan.yan@utsouthwestern.edu>, Zhang, Rong <rongzhang@wustl.edu>,</rongzhang@wustl.edu></nan.yan@utsouthwestern.edu>
	liliwang@upenn.edu, Linheng Li <lil@stowers.org>, kli1@uthsc.edu,</lil@stowers.org>
	tsx@case.edu, ssun@mdanderson.org, ysang@tnstate.edu, zihai@musc.edu,
	wu@crystal.harvard.edu, Sun.Jie@mayo.edu, peijun@strubi.ox.ac.uk, jiayu@coh.org, bchen@crystal.harvard.edu, Wen, Haitao
	<pre>Haitao.Wen@osumc.edu&gt;, Qu, Feng <qu.28@osu.edu>,</qu.28@osu.edu></pre>
	Hezhao.Ji@umanitoba.ca
Sent:	March 19, 2019 4:25:01 PM CDT
Received:	March 19, 2019 4:25:18 PM CDT
Thank you for the	ne great efforts, the leadership, and the will to help our community.

Yuntao Wu, Ph.D Professor School of System Biology George Mason University Manassas, VA 20110 Tel: (703) 993 4299 Email: ywu8@gmu.edu Web: http://mason.gmu.edu/~ywu8/WuLab/home.html

From: Wen-Zhe Ho <<u>wenzheho@temple.edu</u>>

Date: Tuesday, March 19, 2019 at 4:27 PM To: "Liu, Shan-Lu" <<u>liu.6244@osu.edu</u>>

**Cc:** "zhengzhiming4@gmail.com" <zhengzhiming4@gmail.com>, "haitguo@iupui.edu" <haitguo@iupui.edu>,

"tzhou@mail.nih.gov" <tzhou@mail.nih.gov>, "GCheng@mednet.ucla.edu" <GCheng@mednet.ucla.edu>, "liangy@umn.edu" <liangy@umn.edu>, "rli@vcu.edu" <rli@vcu.edu>, "wjma@ksu.edu" <wjma@ksu.edu>, "xjmeng@vt.edu" <xjmeng@vt.edu>, "Zhijian.Chen@UTSouthwestern.edu" <Zhijian.Chen@utsouthwestern.edu>,

"<u>mluo@gsu.edu</u>" <<u>mluo@gsu.edu</u>>, "<u>zhangyj@umd.edu</u>" <<u>zhangyj@umd.edu</u>>, "<u>xzhu1@umd.edu</u>"

<xzhu1@umd.edu>, "jqiu@kumc.edu" <jqiu@kumc.edu>, "Rong, Lijun" <lijun@uic.edu>, "fengwei.bai@usm.edu" <<u>fengwei.bai@usm.edu</u>>, "<u>andyu@iupui.edu</u>" <<u>andyu@iupui.edu</u>>, "<u>reachxw@vt.edu</u>" <<u>reachxw@</u>vt.edu>, "gluo@uab.edu" <gluo@uab.edu>, "ldu@nybc.org" <ldu@nybc.org>, "hxu@tulane.edu" <hxu@tulane.edu>, "liu fy@berkeley.edu" <liu fy@berkeley.edu>, "shitao.li@okstate.edu" <shitao.li@okstate.edu>, "Shan.lu@umassmed.edu" <Shan.lu@umassmed.edu>, "haihu@UTMB.edu" <haihu@utmb.edu>, "Qfeng4@central.uh.edu" <<u>Qfeng4@central.uh.edu</u>>, "<u>tang@bio.fsu.edu</u>" <<u>tang@bio.fsu.edu</u>>, "feng.li@sdstate.edu" <feng.li@sdstate.edu>, "ruilu@lsu.edu" <ruilu@lsu.edu>, Shi-Hua Xiang <sxiang2@unl.edu>, "qiyi.tang@howard.edu" <qiyi.tang@howard.edu>, "dingsw@ucr.edu" <dingsw@ucr.edu>, "guohua@missouri.edu" <guohua@missouri.edu>, "bling@tulane.edu" <bling@tulane.edu>, "junwang@pharmacy.arizona.edu" <junwang@pharmacy.arizona.edu>, "lifang@umn.edu" <lifang@umn.edu>, "wang518@umd.edu" <wang518@umd.edu>, "gaos8@upmc.edu" <gaos8@upmc.edu>, "pewang@uchc.edu" <pewang@uchc.edu>, "xiangy@uthscsa.edu" <xiangy@uthscsa.edu>, "fzhu@bio.fsu.edu" <fzhu@bio.fsu.edu>, "chen.liang@mcgill.ca" <chen.liang@mcgill.ca>, "lyuan@vt.edu" <lyuan@vt.edu>, "fgao@duke.edu" <fgao@duke.edu>, "wangjw28@163.com" <wangjw28@163.com>, "xfyu1@zju.edu.cn" <xfyu1@zju.edu.cn>, "bzhao@partners.org" <br/>
<br/> "yu.cong@nih.gov" <yu.cong@nih.gov>, "weiming.yuan@usc.edu" <weiming.yuan@usc.edu>, "Zongdi.feng@nationwidechildrens.org" <Zongdi.feng@nationwidechildrens.org>, "juh13@psu.edu" <juh13@psu.edu>, "hengx@missouri.edu" <hengx@missouri.edu>, "lsu@med.unc.edu" <lsu@med.unc.edu>, Yuntao Wu <<u>ywu8@gmu.edu</u>>, "jwu@whu.edu.cn" <jwu@whu.edu.cn>, "tshuo@uic.edu" <tshuo@uic.edu>, "Shibojiang@fudan.edu.cn" <Shibojiang@fudan.edu.cn>, "sjiang@nybc.org" <sjiang@nybc.org>, "pinwang@usc.edu" <pinwang@usc.edu>, "Zhao, Richard" <RZhao@som.umaryland.edu>, "shuylong@mail.sysu.edu.cn" <shuylong@mail.sysu.edu.cn>, "xuefeng.liu@georgetown.edu" <xuefeng.liu@georgetown.edu>, "yuxingli@som.umaryland.edu" <yuxingli@som.umaryland.edu>, "shixia.wang@umassmed.edu" <shixia.wang@umassmed.edu>, "yhe@ipbcams.ac.cn" <yhe@ipbcams.ac.cn>, "Pinghui.feng@usc.edu" <Pinghui.feng@usc.edu>, "Ju-tao Guo (Blumberg)" <ju-tao.guo@bblumberg.org>, "lin.liu@okstate.edu" <lin.liu@okstate.edu>, "hua.zhu@rutgers.edu" <hua.zhu@rutgers.edu>, "Jinhong.chang@bblumberg.org" < Jinhong.chang@bblumberg.org >, "jianzhu1012@gmail.com" <jianzhu1012@gmail.com>, "ronghai@ucr.edu" <ronghai@ucr.edu>, "jun.zhu@nih.gov" <jun.zhu@nih.gov>, "jliu4@uams.edu" <jliu4@uams.edu>, "xiangpeng.kong@med.nyu.edu" <xiangpeng.kong@med.nyu.edu>, "haoquanwu@outlook.com" <haoquanwu@outlook.com>, "Wenjun.liu@defence.gov.au" <Wenjun.liu@defence.gov.au>, "Liang.shan@wustl.edu" <Liang.shan@wustl.edu>, "hliao@duke.edu" <hliao@duke.edu>, "yuan2@upenn.edu" <yuan2@upenn.edu>, "zxing@umn.edu" <zxing@umn.edu>, "hongmin.li@health.ny.gov" <hongmin.li@health.ny.gov>, "pzheng@ihv.umaryland.edu" <pzheng@ihv.umaryland.edu>, "yaliu@ihv.umaryland.edu" <yaliu@ihv.umaryland.edu>, "jxw103@case.edu" <jxw103@case.edu>, "xiangguo.giu@canada.ca" <xiangguo.giu@canada.ca>, Feng Shao <shaofeng@nibs.ac.cn>, zlshi <zlshi@wh.iov.cn>, "klan@whu.edu.cn" <klan@whu.edu.cn>, "zengmsh@mail.sysu.edu.cn" <<u>zengmsh@mail.sysu.edu.cn</u>>, Nan Yan <<u>Nan.Yan@utsouthwestern.edu</u>>, "Zhang, Rong" <<u>rongzhang@wustl.edu</u>>, "liliwang@upenn.edu" liliwang@upenn.edu>, Linheng Li <LIL@stowers.org>, "kli1@uthsc.edu" <kli1@uthsc.edu>, "tsx@case.edu" <tsx@case.edu>, "ssun@mdanderson.org" <ssun@mdanderson.org>, "ysang@tnstate.edu" <<u>ysang@tnstate.edu</u>>, "<u>zihai@musc.edu</u>" <<u>zihai@musc.edu</u>>, "<u>wu@crystal.harvard.edu</u>" <<u>wu@crystal.harvard.edu</u>>, "Sun.Jie@mayo.edu" <Sun.Jie@mayo.edu>, "peijun@strubi.ox.ac.uk" <peijun@strubi.ox.ac.uk>, "jiayu@coh.org" <<u>jiayu@coh.org</u>>, "<u>bchen@crystal.harvard.edu</u>" <<u>bchen@crystal.harvard.edu</u>>, "Wen, Haitao" <Haitao.Wen@osumc.edu>, "Qu, Feng" <qu.28@osu.edu>, "Hezhao.Ji@umanitoba.ca" <Hezhao.Ji@umanitoba.ca> **Subject:** Re: Open Letter to be published in Science this week congratulations!

On Tue, Mar 19, 2019 at 9:53 AM Liu, Shan-Lu <<u>liu.6244@osu.edu</u>> wrote:

Dear colleagues and friends:

I would like to share the news that our open letter entitled "Racial Profiling Harms Science" will be published in Science this Friday and should become online 2 pm this Thursday. The NIH response letter authored by Francis Collins and his leadership team will be published at the same time. Because both letters are still embargoed until 2 PM this Thursday, I am unable to

share their contents at this time. SCBA members should receive an email alert today and tomorrow.

Please note changes have been made during the submission and revision process, and that CAHON and CBIS have joined to sign the letter. I will recap the details of this event sometime in the future, but in the meantime, I would like to sincerely thank all of you for your patience and support.

特别致谢卢山,李子海和郑志明三位教授!

Cheers!

Shan-Lu 善虑

--

Wenzhe Ho M.D. MPH Professor Dept. Pathology & Laboratory Medicine Dept. Anatomy & Cell Biology Temple University School of Medicine MERB 843 3500 N. Broad Street Philadelphia, PA 19140 Office: 215-707-8858 Lab: 215-707-2370 Email: wenzheho@temple.edu https://medicine.temple.edu/wenzhe-ho

_	
From:	Gao, Shou-jiang <gaos8@upmc.edu></gaos8@upmc.edu>
To:	Yuntao Wu <ywu8@gmu.edu>, Wen-Zhe Ho <wenzheho@temple.edu>, Liu, Shan-Lu <liu.6244@osu.edu></liu.6244@osu.edu></wenzheho@temple.edu></ywu8@gmu.edu>
To: Cc:	Yuntao Wu <ywu8@gmu.edu>, Wen-Zhe Ho <wenzheho@temple.edu>, Liu, Shan-Lu <li>Liu.6244@osu.edu&gt; zhengzhiming4@gmail.com, haitguo@iupui.edu, tzhou@mail.nih.gov, GCheng@mednet.ucia.edu, liangy@umn.edu, rli@vcu.edu, wjma@ksu.edu, xjmeng@vt.edu, Zhijjan.Chen@UTSouthwestern.edu <zhijjan.chen@utsouthwestern.edu>, mluo@gsu.edu, zhangyj@umd.edu, xzhu1@umd.edu, jqiu@kumc.edu, lijun@uic.edu, fengwei.bai@usm.edu, andyu@iupui.edu, reachxw@vt.edu, gluo@uab.edu, ldu@nybc.org, hxu@tulane.edu, liu_fy@berkeley.edu, shitao.li@okstate.edu, Shan.lu@umassmed.edu, haihu@UTMB.edu <haihu@utmb.edu>, Qfeng4@central.uh.edu, tang@bio.fsu.edu <haihu@utmb.edu>, Qfeng4@central.uh.edu, tang@bio.fsu.edu, feng.li@sdstate.edu, ruilu@lsu.edu, sxiang2@unl.edu, giyi.tang@howard.edu, dingsw@ucr.edu, guohua@missouri.edu, bling@tulane.edu, junwang@pharmacy.arizona.edu, lifang@umn.edu, wangi%28@163.com, xfyu1@zju.edu.cn, bzhao@partners.org, jianw@musc.edu, zyang@ksu.edu, yu.cong@nih.gov, weiming.yuan@usc.edu, Zongdi.feng@nationwidechildrens.org, juh13@psu.edu, Shibojiang@fudan.edu.cn, sjiang@nybc.org, pinwang@usc.edu, Zhagi.som.umaryland.edu, shuylong@mail.sysu.edu.cn, xuefeng.liu@georgetown.edu, yuxingli@som.umaryland.edu, shixia.wang@umassmed.edu, yuxingli@som.umaryland.edu, shixia.wang@umassmed.edu, yuangylamail.com, ronghai@ucr.edu, ju-tao.guo@bblumberg.org, jianzhu1012@gmail.com, ronghai@ucr.edu, jun.zhu@nih.gov, jliu4@uams.edu, xiangpeng.kong@med.nyu.edu, haoquanwu@outlook.com, Wenjun.liu@defence.gov.au, Liang.shan@wustl.edu, hliao@duke.edu, yuan2@upenn.edu, zxing@umn.edu, hongmin.li@health.ny.gov, pzheng@ihv.umaryland.edu, yalu@ihv.umaryland.edu, jxw103@case.edu, xiangguo.giu@canada.ca, Feng Shao <shaofeng@nibs.ac.cn>, zlshi@whiov.cn, klan@whu.edu.cn, zengmsh@mail.sysu.edu.cn, Nan Yan <nan.yan@utsouthwestern.edu>, Zhang, Rong <rongzhang@wustl.edu>, liliwang@upenn.edu, Liheng Li <lil@stowers.org>, kli1@utbsc.edu, tsw@case.edu, sun@mdanderson.org, ysang@tnstate.edu, zihai@musc.edu, wu@crystal.harvard.edu,</lil@stowers.org></rongzhang@wustl.edu></nan.yan@utsouthwestern.edu></shaofeng@nibs.ac.cn></haihu@utmb.edu></haihu@utmb.edu></zhijjan.chen@utsouthwestern.edu></li></wenzheho@temple.edu></ywu8@gmu.edu>
	Sun.Jie@mayo.edu, peijun@strubi.ox.ac.uk, jiayu@coh.org, bchen@crystal.harvard.edu, Wen, Haitao <haitao.wen@osumc.edu>, Qu, Feng <gu 28@osu="" edu="">, Hezhao, li@umanitoba.ca</gu></haitao.wen@osumc.edu>
	Feng <qu.28@osu.edu>, Hezhao.Ji@umanitoba.ca</qu.28@osu.edu>
Sent:	March 20, 2019 10:46:37 AM CDT
Received:	March 20, 2019 10:47:02 AM CDT
Attachments:	2019 Hillman Viral Oncology Symposium Program.pdf

Dear Colleagues,

I would like to share with you the attached meeting announcement in case some of you might be interested in attending. Please let me know if you do decide to attend as we will try to find way to entertain you when you are in Pittsburgh.

With kind regards,

SJ

### Shou-Jiang Gao

From: Yuntao Wu <ywu8@gmu.edu> Sent: Tuesday, March 19, 2019 5:25:01 PM

To: Wen-Zhe Ho; Liu, Shan-Lu

**Cc:** zhengzhiming4@gmail.com; haitguo@iupui.edu; tzhou@mail.nih.gov; GCheng@mednet.ucla.edu; liangy@umn.edu; rli@vcu.edu; wjma@ksu.edu; xjmeng@vt.edu; Zhijian.Chen@UTSouthwestern.edu; mluo@gsu.edu; zhangyj@umd.edu; xzhu1@umd.edu; jqiu@kumc.edu; lijun@uic.edu; fengwei.bai@usm.edu; andyu@iupui.edu; reachxw@vt.edu; gluo@uab.edu; ldu@nybc.org; hxu@tulane.edu; liu\_fy@berkeley.edu; shitao.li@okstate.edu; Shan.lu@umassmed.edu; haihu@UTMB.edu; Qfeng4@central.uh.edu; tang@bio.fsu.edu; feng.li@sdstate.edu; ruilu@lsu.edu; sxiang2@unl.edu; qiyi.tang@howard.edu; dingsw@ucr.edu; guohua@missouri.edu; bling@tulane.edu; junwang@pharmacy.arizona.edu; lifang@umn.edu; wang518@umd.edu; Gao, Shou-jiang; pewang@uchc.edu; xiangy@uthscsa.edu; fzhu@bio.fsu.edu; chen.liang@mcgill.ca; lyuan@vt.edu; fgao@duke.edu; wangjw28@163.com; xfyu1@zju.edu.cn; bzhao@partners.org; jianw@musc.edu; zyang@ksu.edu; yu.cong@nih.gov; weiming.yuan@usc.edu; Zongdi.feng@nationwidechildrens.org; juh13@psu.edu; hengx@missouri.edu; lsu@med.unc.edu; jwu@whu.edu.cn; tshuo@uic.edu; Shibojiang@fudan.edu.cn; sjiang@nybc.org; pinwang@usc.edu; rzhao@som.umaryland.edu; shuylong@mail.sysu.edu.cn; xuefeng.liu@georgetown.edu; yuxingli@som.umaryland.edu; shixia.wang@umassmed.edu; yhe@ipbcams.ac.cn; Pinghui.feng@usc.edu; ju-tao.guo@bblumberg.org; lin.liu@okstate.edu; hua.zhu@rutgers.edu; Jinhong.chang@bblumberg.org; jianzhu1012@gmail.com; ronghai@ucr.edu; jun.zhu@nih.gov; jliu4@uams.edu; xiangpeng.kong@med.nyu.edu; haoquanwu@outlook.com; Wenjun.liu@defence.gov.au; Liang.shan@wustl.edu; hliao@duke.edu; yuan2@upenn.edu; zxing@umn.edu; hongmin.li@health.ny.gov; pzheng@ihv.umaryland.edu; yaliu@ihv.umaryland.edu; jxw103@case.edu; xiangguo.giu@canada.ca; Feng Shao; zlshi@wh.iov.cn; klan@whu.edu.cn; zengmsh@mail.sysu.edu.cn; Nan Yan; Zhang, Rong; liliwang@upenn.edu; Linheng Li; kli1@uthsc.edu; tsx@case.edu; ssun@mdanderson.org; ysang@tnstate.edu; zihai@musc.edu; wu@crystal.harvard.edu; Sun.Jie@mayo.edu; peijun@strubi.ox.ac.uk; jiayu@coh.org; bchen@crystal.harvard.edu; Wen, Haitao; Qu, Feng; Hezhao.Ji@umanitoba.ca Subject: Re: Open Letter to be published in Science this week

Thank you for the great efforts, the leadership, and the will to help our community. Yuntao Wu, Ph.D Professor School of System Biology George Mason University Manassas, VA 20110 Tel: (703) 993 4299 Email: ywu&@gmu.edu Web: http://mason.gmu.edu/~ywu&/WuLab/home.html

From: Wen-Zhe Ho <<u>wenzheho@temple.edu</u>>

Date: Tuesday, March 19, 2019 at 4:27 PM To: "Liu, Shan-Lu" <liu.6244@osu.edu> Cc: "zhengzhiming4@gmail.com" <zhengzhiming4@gmail.com>, "haitguo@iupui.edu" <haitguo@iupui.edu>, "tzhou@mail.nih.gov" <tzhou@mail.nih.gov>, "GCheng@mednet.ucla.edu" <GCheng@mednet.ucla.edu>, "liangy@umn.edu" <liangy@umn.edu>, "rli@vcu.edu" <rli@vcu.edu>, "wjma@ksu.edu" <wjma@ksu.edu>, "xjmeng@vt.edu" <xjmeng@vt.edu>, "Zhijian.Chen@UTSouthwestern.edu" <Zhijian.Chen@utsouthwestern.edu>, "mluo@gsu.edu" <mluo@gsu.edu>, "zhangyj@umd.edu" <zhangyj@umd.edu>, "xzhu1@umd.edu" <xzhu1@umd.edu>, "jqiu@kumc.edu" <jqiu@kumc.edu>, "Rong, Lijun" <lijun@uic.edu>, "fengwei.bai@usm.edu" <fengwei.bai@usm.edu>, "andyu@iupui.edu" <a href="mailto:andyu@iupui.edu">andyu@iupui.edu</a>, "reachxw@vt.edu" <reachxw@vt.edu">reachxw@vt.edu</a>, "gluo@uab.edu" <gluo@uab.edu>, "ldu@nybc.org" <ldu@nybc.org>, "hxu@tulane.edu" <hxu@tulane.edu>, "<u>liu\_fy@berkeley.edu</u>" <<u>liu\_fy@berkeley.edu</u>>, "<u>shitao.li@okstate.edu</u>" <<u>shitao.li@okstat</u>e.edu>, "Shan.lu@umassmed.edu" <Shan.lu@umassmed.edu>, "haihu@UTMB.edu" <haihu@utmb.edu>, "Qfeng4@central.uh.edu" <Qfeng4@central.uh.edu>, "tang@bio.fsu.edu" <tang@bio.fsu.edu>, "feng.li@sdstate.edu" <feng.li@sdstate.edu>, "ruilu@lsu.edu" <ruilu@lsu.edu>, Shi-Hua Xiang <sxiang2@unl.edu>, "qiyi.tang@howard.edu" <qiyi.tang@howard.edu>, "dingsw@ucr.edu" <dingsw@ucr.edu>, "guohua@missouri.edu" <guohua@missouri.edu>, "bling@tulane.edu" <bling@tulane.edu>, "junwang@pharmacy.arizona.edu" <junwang@pharmacy.arizona.edu>, "lifang@umn.edu" <lifang@umn.edu>, "wang518@umd.edu" <wang518@umd.edu>, "gaos8@upmc.edu" <gaos8@upmc.edu>, "pewang@uchc.edu" <pewang@uchc.edu>, "xiangy@uthscsa.edu" <xiangy@uthscsa.edu>, "fzhu@bio.fsu.edu" <fzhu@bio.fsu.edu>, "chen.liang@mcgill.ca" <chen.liang@mcgill.ca>, "lyuan@vt.edu" <lyuan@vt.edu>, "fgao@duke.edu" <fgao@duke.edu>, "wangjw28@163.com" <wangjw28@163.com>, "xfyu1@zju.edu.cn" <xfyu1@zju.edu.cn>, "bzhao@partners.org" <<u>bzhao@partners.org</u>>, "jianw@musc.edu" <jianw@musc.edu>, "zyang@ksu.edu" <zyang@ksu.edu>, "yu.cong@nih.gov" <yu.cong@nih.gov>, "weiming.yuan@usc.edu" <weiming.yuan@usc.edu>, "Zongdi.feng@nationwidechildrens.org" <Zongdi.feng@nationwidechildrens.org>, "juh13@psu.edu" <juh13@psu.edu>, "hengx@missouri.edu" <hengx@missouri.edu>, "lsu@med.unc.edu" <lsu@med.unc.edu>, Yuntao Wu <ywu8@gmu.edu>, "jwu@whu.edu.cn" <jwu@whu.edu.cn>, "tshuo@uic.edu" <tshuo@uic.edu>, "Shibojiang@fudan.edu.cn" <Shibojiang@fudan.edu.cn>, "sjiang@nybc.org" <sjiang@nybc.org>, "pinwang@usc.edu" <pinwang@usc.edu>, "Zhao, Richard" <RZhao@som.umaryland.edu>,

"shuylong@mail.sysu.edu.cn" <shuylong@mail.sysu.edu.cn>, "xuefeng.liu@georgetown.edu" <xuefeng.liu@georgetown.edu>, "yuxingli@som.umaryland.edu" <yuxingli@som.umaryland.edu>, "shixia.wang@umassmed.edu" <shixia.wang@umassmed.edu>, "yhe@ipbcams.ac.cn" <yhe@ipbcams.ac.cn>, "Pinghui.feng@usc.edu" <Pinghui.feng@usc.edu>, "Ju-tao Guo (Blumberg)" <ju-tao.guo@bblumberg.org>, "lin.liu@okstate.edu" <lin.liu@okstate.edu>, "hua.zhu@rutgers.edu" <hua.zhu@rutgers.edu>, "Jinhong.chang@bblumberg.org" <Jinhong.chang@bblumberg.org>, "jianzhu1012@gmail.com" <jianzhu1012@gmail.com>, "ronghai@ucr.edu" <ronghai@ucr.edu>, "jun.zhu@nih.gov" <jun.zhu@nih.gov>, "iliu4@uams.edu" <jliu4@uams.edu>, "xiangpeng.kong@med.nyu.edu" <xiangpeng.kong@med.nyu.edu>, "haoquanwu@outlook.com" <haoquanwu@outlook.com>, "Wenjun.liu@defence.gov.au" <Wenjun.liu@defence.gov.au>, "Liang.shan@wustl.edu" <Liang.shan@wustl.edu>, "hliao@duke.edu" <hliao@duke.edu>, "yuan2@upenn.edu" <yuan2@upenn.edu>, "zxing@umn.edu" <zxing@umn.edu>, "hongmin.li@health.ny.gov" <hongmin.li@health.ny.gov>, "pzheng@ihv.umaryland.edu" <pzheng@ihv.umaryland.edu>, "yaliu@ihv.umaryland.edu" <yaliu@ihv.umaryland.edu>, "jxw103@case.edu" <jxw103@case.edu>, "xiangguo.qiu@canada.ca" <xiangguo.qiu@canada.ca>, Feng Shao <shaofeng@nibs.ac.cn>, zlshi <zlshi@wh.iov.cn>, "klan@whu.edu.cn" <klan@whu.edu.cn>, "zengmsh@mail.sysu.edu.cn" <<u>zengmsh@mail.sysu.edu.cn</u>>, Nan Yan <<u>Nan.Yan@utsouthwestern.edu</u>>, "Zhang, Rong" <<u>rongzhang@wustl.edu</u>>, "liliwang@upenn.edu" <liliwang@upenn.edu>, Linheng Li <LIL@stowers.org>, "kli1@uthsc.edu" <kli1@uthsc.edu>, "tsx@case.edu" <tsx@case.edu>, "ssun@mdanderson.org" <ssun@mdanderson.org>, "ysang@tnstate.edu" <ysang@tnstate.edu>, "zihai@musc.edu" <zihai@musc.edu>, "wu@crystal.harvard.edu" <wu@crystal.harvard.edu>, "Sun.Jie@mayo.edu" <Sun.Jie@mayo.edu>, "peijun@strubi.ox.ac.uk" <peijun@strubi.ox.ac.uk>, "jiayu@coh.org" <jiayu@coh.org>, "bchen@crystal.harvard.edu" <bchen@crystal.harvard.edu>, "Wen, Haitao" <Haitao.Wen@osumc.edu>, "Qu, Feng" <qu.28@osu.edu>, "Hezhao.Ji@umanitoba.ca" <Hezhao.Ji@umanitoba.ca> Subject: Re: Open Letter to be published in Science this week congratulations!

On Tue, Mar 19, 2019 at 9:53 AM Liu, Shan-Lu <<u>liu.6244@osu.edu</u>> wrote: Dear colleagues and friends:

I would like to share the news that our open letter entitled "Racial Profiling Harms Science" will be published in Science this Friday and should become online 2 pm this Thursday. The NIH response letter authored by Francis Collins and his leadership team will be published at the same time. Because both letters are still embargoed until 2 PM this Thursday, I am unable to share their contents at this time. SCBA members should receive an email alert today and tomorrow.

Please note changes have been made during the submission and revision process, and that CAHON and CBIS have joined to sign the letter. I will recap the details of this event sometime in the future, but in the meantime, I would like to sincerely thank all of you for your patience and support.

特别致谢卢山,李子海和郑志明三位教授!

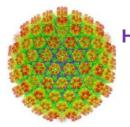
Cheers!

Shan-Lu 善虑

Wenzhe Ho M.D. MPH Professor Dept. Pathology & Laboratory Medicine Dept. Anatomy & Cell Biology Temple University School of Medicine MERB 843 3500 N. Broad Street Philadelphia, PA 19140 Office: 215-707-8858 Lab: 215-707-2370 Email: wenzheho@temple.edu https://medicine.temple.edu/wenzhe-ho

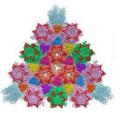
### 1. 2019 Hillman Viral Oncology Symposium Program.pdf

Type:application/pdfSize:250 KB (256,805 bytes)



University of Pittsburgh Medical Center Hillman Cancer Center Viral Oncology Symposium

Celebrating the 25-year anniversary of the discovery of Kaposi's sarcoma-associated herpesvirus



CANCER VIROLOGY PROGRAM (CVP) SYMPOSIUM Monday, April 15, 2019 Herberman Conference Center, UPMC Shadyside, Pittsburgh PA 8:00 am – 5:30 pm Presented by UPMC Hillman Cancer Center and the University of Pittsburgh Medical Center

### Symposium Goals/Purposes:

This Symposium is designed to provide state-of-the-art information on the etiologies, mechanisms of oncogenesis and molecular biology of cancer viruses, as well as clinical associated viral cancers, and current detection and treatments including immunotherapy and virus-mediated oncolytic therapy to audience of academic and private physicians and basic scientists.

### Target Audience:

Local, national and international academic and private physicians and basic scientists as well as other appropriate health care professionals. Participants can earn Continuing Medical Education (CME) Credit.

### **Symposium Location:**

Herberman Conference Center, Hillman Cancer Center, University of Pittsburgh Medical Center, 5115 Centre Avenue, Pittsburgh, Pennsylvania, 15213

### Symposium time:

8 am – 5:30 pm, April 15<sup>th</sup>, 2019

### Fee and Registration:

Registration is free but is required for attending the symposium. Breakfast, lunch, coffee and reception will be provided free of charge. Maximum participants are 200, and will be determined at a first come first serve basis. Deadline for registration is April 1<sup>st</sup>, 2019. Please register at: https://ccehs.upmc.com/liveFormalCourses.isf

### **Organization Committee:**

Yuan Chang Robert Ferris Shou-Jiang Gao Nara Lee Patrick Moore Zhaoxia Qu Saumendra Sarkar Kathy Shair Masashiro Shuda Gutian Xiao

### <u>Sponsor:</u>

UPMC Hillman Cancer Center Cancer Virology Program

### Contact:

Dr. Shou-Jiang (SJ) Gao at: <u>gaos8@upmc.edu</u> Olivia Bennett at <u>bennetto@upmc.edu</u>

#### Symposium Program:

- 7:30-8:00 Registration and Breakfast
- 8:00-8:05 Opening, Shou-Jiang Gao, PhD, Director, Cancer Virology Program, UPMC Hillman Cancer Center
- 8:05-8:15 Robert Ferris, MD, PhD, Director, UPMC Hillman Cancer Center, Hillman Professor of Oncology, Associate Vice Chancellor for Cancer Research, Co-Director, Tumor Microenvironment Center, Professor of Otolaryngology, of Immunology, and of Radiation Oncology, University of Pittsburgh *"Welcome Speech"*
- 8:15-8:30 Arthur S. Levine, MD, Senior Vice Chancellor for the Health Sciences and the John and Gertrude Petersen Dean of Medicine, University of Pittsburgh

#### Section 1: RNA Biology in Virus Infection, Section Chair: Kathy Shair, PhD

- 8:30-9:00 Bryan R. Cullen, PhD, DSc, James B. Duke Professor, Founding Director, Center for Virology, Duke University School of Medicine *"Epitranscriptomic Regulation of HIV-1 Replication and Gene Expression"*
- 9:00-9:20 Nara Lee, PhD, Assistant Professor, Department of Microbiology and Molecular Genetics, University of Pittsburgh School of Medicine *"Why Epstein-Barr Virus Needs Noncoding RNAs to Persist?"*
- 9:20-9:50 Erik K. Flemington, PhD, Zimmerman Professor of Cancer Research, Program Leader of the Cancer Genetics Program, and Director of Cancer Crusaders Next Generation Sequence Analysis Core, Tulane Cancer Center *"EBV CircRNAs in Virus Biology and Disease"*

#### 9:50-10:00 Break

#### Section 2: EBV, Lymphomas and Viral Oncolytic Therapy, Section Chair: Nara Lee, PhD

- 10:00-10:30 Richard F. Ambinder, MD, James B. Murphy Professor, Director, Division of Hematologic Malignancies, Johns Hopkins Sidney Kimmel Comprehensive Cancer Center *"Circulating EBV and KSHV DNA for diagnosis and monitoring"*
- 10:30-10:50 Kathy Shair, PhD, Assistant Professor, UPMC Hillman Cancer Center "Elucidating the Significance of EBV Infection in Nasopharyngeal Carcinoma"
- 10:50-11:10 Zhaoxia Qu, PhD, Assistant Professor, UPMC Hillman Cancer Center "Oncovirus and Oncolytic Virus, a Tale of Two Stories"
- 11:10-11:40 Joseph C. Glorioso III, PhD, Professor, Department of Microbiology and Molecular Genetics, University of Pittsburgh School of Medicine *"Treatment of Glioma Using Tumor Targeted Oncolytic HSV Armed with Immunomodulatory Genes"*
- 11:40-13:00 Lunch

# Section 3: Celebrating the 25th Years Anniversary of the Discovery of Kaposi's Sarcoma-Associated Herpesvirus, Section Chair: Shou-Jiang (SJ) Gao, PhD

- 13:00-13:10 Shou-Jiang Gao, PhD, Professor, Pittsburgh Foundation Endowed Chair for Cancer Therapy, and Director, Cancer Virology Program, UPMC Hillman Cancer Center *"Introduction of Speaker"*
- 13:10-13:40 Patrick S. Moore, MD, MPH, American Cancer Society Professor and University of Pittsburgh Distinguished Professor, UPMC Hillman Cancer Center *"New Methods--and Old Methods Applied in New Ways--to Find Human Cancer Viruses"*

#### Section 4: KSHV, Cancer Metabolism and Innate Immunity, Section Chair: Shou-Jiang Gao, PhD

- 13:40-14:10 Jae U Jung, PhD, USC Distinguished Professor, Chair of Department of Molecular Microbiology and Immunology, Fletcher Jones Foundation Professor, Hastings Foundation Professor, Director of USC Institute of Emerging Pathogens, University of Southern California *"Viral Oncoprotein-Mediated Regulation of Proline Metabolism for Tumorigenesis"*
- 14:10-14:30 Saumendra Sarkar, PhD, Associate Professor, UPMC Hillman Cancer Center *"Revisiting the mechanism of action of OAS-family proteins"*
- 14:30-14:50 Masashiro Shuda, PhD, Assistant Professor, UPMC Hillman Cancer Center "Reversion of a Sox2-Dependent Cancer Cell Phenotype to a Differentiated Neuron-like Phenotype by Inhibition of a Viral Oncoprotein in Human Merkel Cell Carcinoma"
- 14:50-15:20 Pinghui Feng, PhD, Professor of Microbiology and Immunology, and Chair of the Section of Infection and Immunity, Herman Ostrow School of Dentistry of University of Southern California *"Antiviral Activity of a Purine Synthesis Enzyme Reveals a Key Role of Deamidation in Regulating Protein Nuclear Import"*

#### 15:20-15:30 Break

#### Section 5: HPV and MCV, Section Chair: Robert Ferris, MD, PhD

- 15:30-16:00 Paul F. Lambert, PhD, Howard M. Temin Professor and Chair of Oncology, Director-McArdle Laboratory for Cancer Research, Virology Program Leader-University of Wisconsin Carbone Cancer Center, University of Wisconsin School of Medicine and Public Health "TBD" 16:00-16:30 Maura L. Gillison, MD, PhD, Professor, Department of Thoracic/Head and Neck Medical Oncology, Division of Cancer Medicine, The University of Texas MD Anderson Cancer Center "TBD" 16:30-16:50 Tullia C. Bruno, PhD, Research Assistant Professor, UPMC Hillman Cancer Center "Dissecting the differential function of tumor infiltrating lymphocytes in HPV(+) vs. HPV(-) HNSCC patients" 16:50-17:20 Anna R. Giuliano, Ph.D., Senior Member, Founding Director, Center for Infection Research in Cancer (CIRC), Moffitt Cancer Center "TBD" 17:20-17:30 Closing ceremony
- 17:30- Reception

# **R01 Progress report**

From:	Baric, Toni C <antoinette_baric@med.unc.edu></antoinette_baric@med.unc.edu>
То:	lifang@umn.edu
Cc:	mdargay@umn.edu, Baric, Ralph S <rbaric@email.unc.edu></rbaric@email.unc.edu>
Sent:	March 27, 2019 7:40:39 AM CDT
Received:	March 27, 2019 7:40:50 AM CDT
Attachments:	2590-fp3 Justification.doc, Baric Other Support.doc, Budget form for NIH Progress Report.xlsx, Ralph Baric All Personnel Report -Yr 3.docx, Scope of Work-Baric.docx

Dear Fang,

Attached are the budget pages from UNC for the progress report. Ralph will provide the science part later. Please let me know if you need anything else. Best regards,

Toni Baric

Department of Microbiology and Immunology 9025 Burnett Womack CB# 7292 Chapel Hill, NC 27599-7292 Office: 919-966-3507 tcbaric@med.unc.edu

#### 1. 2590-fp3 Justification.doc

Туре:	application/vnd.ms-word	
Size:	43 KB (44,544 bytes)	

# 2. Baric Other Support.doc

Туре:	application/vnd.ms-word	
Size:	61 KB (62,976 bytes)	

## 3. Budget form for NIH Progress Report.xlsx

Туре:	application/vnd.openxmlformats-officedocument.spreadsheetml.sheet
Size:	13 KB (14,144 bytes)

## 4. Ralph Baric All Personnel Report -Yr 3.docx

Туре:	application/vnd.openxmlformats-officedocument.wordprocessingml.document
Size:	57 KB (58,927 bytes)

## 5. Scope of Work-Baric.docx

Туре:	application/vnd.openxmlformats-officedocument.wordprocessingml.document
Size:	22 KB (23,411 bytes)

Program Director/Principal Investigator (Last, First, Middle):

	GRANT NUMBER
BUDGET JUSTIFICATION	AI089728

Provide a detailed budget justification for those line items and amounts that represent a significant change from that previously recommended. Use continuation pages if necessary.

N/A

	FROM	THROUGH
CURRENT BUDGET PERIOD	6/1/18	5/31/19

Explain any estimated unobligated balance (including prior year carryover) that is greater than 25% of the current year's total budget. None

#### **OTHER SUPPORT**

BARIC, RALPH S. ACTIVE: U19 AI107810 (PI: Baric) 06/21/13-05/31/19 2.16 cal mos NIH/NIAID \$1.766.262 Characterization of novel genes encoded by RNA and DNA viruses Using highly pathogenic human respiratory and systemic viruses which cause acute and chronic lifethreatening disease outcomes, we test the hypothesis that RNA and DNA viruses encode common and unique mechanisms to manipulate virus replication efficiency and host responses to determine severe disease outcomes. **U19 Al100625** (PI: Baric/Heise-MPI) 08/05/12-08/31/22 1.20 cal mos NIH/NIAID \$2,662,979 Systems Immunogenetics of Biodefense Pathogens in the Collaborative Cross Specific Aims: In this proposal, we are utilizing the Collaborative Cross (CC), a novel panel of reproducible, recombinant inbred (RI) mouse lines to identify genes and gene interactions which regulate the induction, kinetics, and magnitude of the innate, inflammatory and adaptive arms of the immune response following virus infection. Specifically, we will develop novel modeling algorithms to predict and validate the causal relationships between natural genetic variation and host signaling networks, immune cell recruitment, and immune function. \*\*U19 AI142759 CETR (PI: Whitley) 03/07/19-02/29/24 1.12 cal mos \$374,220 **UAB/NIH/NIAID** Antiviral Drug Discovery and Development Center The specific aims of the proposal will identify small molecule inhibitors of CoV fidelity and RNA capping, define their mechanism of action, and determine their efficacy against SARS-CoV and across CoV families using in vivo mouse models of acute and persistent CoV disease. Role: Investigator U19 AI109761 CETR (PI: Lipkin) 03/07/14-02/29/20 1.2 cal mos Columbia/NIH/NIAID \$584,891 (NCE) **Diagnostic and Prognostic Biomarkers for Viral Severe Lung Disease** The overall goal of this program is to develop new platform technologies that use functional genomics as diagnostic and prognostic indicators of severe end stage lung disease following virus infection of the lung. Role: Project Leader, Consortium PI **P01 Al106695/00008956** (PI: Harris) 07/29/15-06/30/19 0.48 cal mos UCB/NIH \$279.680 Protective immunity following dengue virus natural infections and vaccination We will perform studies to characterize the B-cell/ antibody (responses in people who receive dengue live attenuated virus vaccines (DLAV). Role: Investigator R01 AI125198 (PI: DeSilva) 05/08/16-04/30/21 0.60 cal mos NIH/NIAID \$848,808 Preclinical Assays To Predict Tetravalent Dengue Vaccine Efficacy Dengue is the most significant mosquito transmitted viral infection of humans. Vaccination is a feasible

solution to prevent and control dengue. Although dengue vaccines are under development, we do not know the specific properties of antibodies induced by vaccines that are likely to protect from infection. In this project investigators from the University of North Carolina and Sanofi Pasture, a leading dengue vaccine developer, will collaborate to define properties of antibodies induced by the Sanofi vaccine that correlate with protection. The main goal of the project is to develop new assays to support the current global effort to develop dengue virus vaccines. Role: Investigator

<b>48415</b> Takeda Vaccines, Inc	(PI: Desilva) characterize human antibo	06/30/16-12/31/19 \$330,000	0.12 cal mos
The deSilva and Baric	laboratories will jointly cha	racterize the properties of neu oclonal antibodies and neutraliz	
R01 AI110700 NIH/NIAID	(PI: Baric)	04/20/15-03/31/20 \$605,933	0.96 cal mos
The overall goal is to b	<b>COV Entry, Cross-species</b> build a comprehensive under on, entry and pathogenesis.	<b>Transmission and Pathogen</b> standing of the molecular med	<u>iesis</u> hanisms guiding group 2c
Not Assigned Takeda Vaccines, Inc	(PI: Baric)	01/08/16-07/31/19 \$1,243,048	0.36 cal mos
	haracterization of Bivalent molecular virology required	DENV Live Virus Vaccines for creating recombinant dence	gue viruses for in vitro and
<b>R21 AI135682</b> NIH/NIAID	(MPI: Geogiou/Baric)	02/01/18-1/31/20 \$125,000	0.36 cal mos.
The goals of this project well as cross-reactive (	t are to assess and quantify possible pathogenic) antibod t may lead to rapid developn	ents in Zika Virus Infection the persistence of specific and ies in Zika-infected patient bloc nent of new therapeutics and a	od. The antibodies
To identify common an sensitivity across CoVs	; To determine pathways of a	03/01/18-02/28/23 \$532,971 <b>ion and Pathogenesis</b> V nsp14-ExoN functions CoV re adaptation to loss of nsp14-Exo CoV sensitivity to the innate ar	N activity in vitro and in
<b>R01 AI132178</b> NIH/NIAID	(PI: Baric/Sheahan)	08/09/17-07/31/22 \$919,427	0.60 cal mos
To focus on two areas:	novel second generation con electing and evaluating drug	CoV and related emerging O mpounds or compounds not pre resistance profiles for SARS-O	eviously provided by
<b>R01 AI127845</b> NIH/NIAID	(PI: Becker-Dreps)	09/27/16-08/31/21 \$500,513	0.12 cal mos
To characterize the nat of immunity to sapoviru apply novel genetic and	ural history and risk factors f s in early childhood and the	terns of sapovirus in a Nicara or sapovirus gastroenteritis, elu potential protective effect of ma e patterns of sapovirus transmi	ucidate the development aternal immunity, and
	(PI: Li) and cell entry of coronavir		0.36 cal mos
-	/s explore host receptors an issue tropism, and pathogen	d host proteases for regulation esis. Role: Subcontract Pl	of their host range, cross-

**D43 TW010923	(PI: Becker-Dreps/Meshnick)	05/10/18-02/28/23	0.24 cal mos.
----------------	-----------------------------	-------------------	---------------

NIH

## \$230,000

## Nicaraguan Emerging and Endemic Diseases (NEED)

The goals of this program are to 1) train young Nicaraguan scientists in Infectious Disease Epidemiology at the UNC, 2) create a sustainable supply of scientists in the region by establishing an accredited PhD program in Biomedical Sciences at the Universidad Nacional Autonoma de Nicaragua Leon and 3) foster professional growth and development among trainees and local faculty to ensure academic and research success. Role: Investigator

Zika virus is an emer	(MPI: Moorman/Heise) rization of Functional RNA Strue ging pathogen that is associated v oposed studies will identify new vi	with severe congenital neuro	logic defects, such as
	ore effective Zika virus vaccines a		
The goal of this proje	(Desilva) Dengue Virus Neutralization by ct is to determine the origin and p e properties of antibodies that neu	roperties of these useful cro	
To acquire new resea	(Becker-Dreps) <u>F Norovirus Immunity in Early C</u> arch skills and carry out a research accines. Role: Investigator		

\*\*Denotes new funding **OVERLAP**: None

#### **ORGANIZATIONAL DUNS:**

## **Budget Period:**

## A. Senior/Key Person

Project Role	Firs	st
Consortium PI	Ralp	ph

#### **B. Other Personnel**

Project Role	First
Postdoctoral Fellow	Sarah
Technician	Drew
Total Number Other Personnel	

## C. Equipment Description Equipment item

#### D. Travel

1. Domestic Travel Costs (Includes Canada, Mexico and US Possessions

2. Foreign Travel Costs

## E. Participant/Trainee Support Costs

- 1. Tuition/Fees/Health Insurance
- 2. Stipends

Travel
 Subsistence
 Other (Specify)
 Total Number Participants/Trainees

#### F. Other Direct Costs

- 1. Materials and Supplies
- 2. Publication Costs
- 3. Consultant Services
- 4. ADP/Computer Services
- 5. Subaward/Consortium/Contractual Costs
- 6. Equipment or Facility Rental/ User Fees
- 7. Alterations and Renovations
- 8. Maintenance Contracts
- 9. Shipping
- 10. Other (Specify)

#### **G. Direct Costs**

#### **H. Indirect Costs**

#### **Indirect Cost Type**

MTDC 52%

#### **Cognizant Federal Agency**

Agency Name POC Name POC phone #

#### I. Total Direct and Indirect Costs

DHHS, I
Darryl I
202-40

## K. Budget Justification

Send as a separate Word document. Do not include justification on this spreadsheet. Do NOT send justification as a PDF.

J. Fee

#### **RESEARCH & RELATED BUDGET**

~ ~	~ ~	~ -	~ -	_
60	81	05	.77	7
00	υL	55	<b>Z</b> /	/

Name of Organization The University of North Carolina at Cha

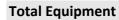
**Start Date:** 6/1/18 **End Date:** 5/31/19

				Months			
Middle	Last	Suffix	Base Salary (\$)	Cal.	Acad.	Sum.	Requested Salary (\$)
S	Baric	PhD	189,600	0.36			5,688

## Total Senior/Key Persc

				Months			
Middle	Last	Suffix	Base Salary (\$)	Cal.	Acad.	Sum.	Requested Salary (\$)
	Leist	PhD	48,216	3.60			14,465
Trevor	Scobey		44,463	4.20			15,562
			,				<b>Total Other Personnel</b>

#### TOTAL SALARY, WAGES AND




**Total Travel** 

**Total Partipant/Traine** 

**Total Other Direct Cost** 

Total Direct Costs (A th





**Total Indirect costs** 

Division of Cost alloca
Mayes
1-2808

**Total Direct and Institutional** 

apel Hill		

Fringe Benefits (\$)	Funds Requested (\$)
1,578	7,266
	0
on	7,266

Fringe Benefits (\$)	Funds Requested (\$)
2,640	17,105
5,952	21,514
	0
	38,619

# FRINGE (A+B)

45,885

Funds Requested (\$)
0

Funds Requested (\$)
2,000
2,000

Funds Requested (\$)

0	

## e Costs

	Funds Requested (\$)
	24,815
	2,500
	4,000
ts	31,315
nru F)	79,200
	79200

Funds Requested (\$)
41184
0
0
41,184

	Funds Requested (\$)
Costs (G+H)	120,384

Funds Requested (\$)

Program Director/Principal Investigator (Last, First, Middle):

ALL PERSONNEL REPORT	GRANT NUMBER
Place this form at the end of the signed original copy of the application. Do not duplicate.	AI089728

Always list the PD/PI(s). In addition, list all other personnel who participated in the project during the current budget period for at least one person month or more, regardless of the source of compensation (a person month equals approximately 160 hours or 8.3% of annualized effort). Use the following abbreviated categories for describing Role on Project:

- PD/PI\*
- Co-Investigator
- Faculty
- Postdoctoral (scholar, fellow, or other postdoctoral position)\*
- Technician
- Staff Scientist (doctoral level)

- Statistician
- Graduate Student (research assistant)
- Non-student Research Assistant
- Undergraduate Student
- High School Student
- Consultant
- Other (please specify)

If personnel are supported by a Reentry or Diversity Supplement please indicate such after the Role on Project, using the following abbreviations: RS - Reentry Supplement; DS - Diversity Supplement.

\*Commons ID required for any personnel holding this Role on Project and for all individuals supported by a Reenty or Diversity Supplement. The Commons ID will be required in the future for all individuals with a graduate student, or undergraduate role. The Commons ID is strongly encouraged, but not required, for all other Project Personnel.

Use Cal (calendar), Acad, or Summer to enter months devoted to project.

			SSN (last 4		DoB			
Commons ID*	Name	Degree(s)	digits)	Role on Project	(MM /YY)	Cal	Acad	Summer
Ralph_baric	Ralph Baric	PhD		Co-Investigator		.36		
jkocher	Jacob Kocher	PhD		Postdoctoral Fellow		2.5		
	Drew T Scobey			Research Technician		2.9		
		PhD		Postdoctoral Fellow		3.3		

## Re: R01 Progress report

From:Fang Li lifang@umn.edu>To:Baric, Toni C <antoinette\_baric@med.unc.edu>Cc:mdargay@umn.edu, Baric, Ralph S <rbaric@email.unc.edu>Sent:March 29, 2019 11:11:06 AM CDT

Thanks, Toni and Ralph!

On Wed, Mar 27, 2019 at 7:40 AM Baric, Toni C <a href="mailto:antoinette\_baric@med.unc.edu">antoinette\_baric@med.unc.edu</a>> wrote:

Dear Fang,

Attached are the budget pages from UNC for the progress report. Ralph will provide the science part later. Please let me know if you need anything else. Best regards,

# Toni Baric

Department of Microbiology and Immunology

9025 Burnett Womack

CB# 7292

Chapel Hill, NC 27599-7292

Office: 919-966-3507

tcbaric@med.unc.edu

Fang Li, Ph.D. Associate Professor Department of Veterinary and Biomedical Sciences University of Minnesota Twin Cities 612-625-6149, <u>lifang@umn.edu</u> <u>http://www.msi.umn.edu/~lifang</u>

# **RE: R01 Progress report**

From:	Baric, Ralph S <rbaric@email.unc.edu></rbaric@email.unc.edu>
To:	Fang Li <lifang@umn.edu>, Baric, Toni C <antoinette_baric@med.unc.edu></antoinette_baric@med.unc.edu></lifang@umn.edu>
Cc:	mdargay@umn.edu
Sent:	April 1, 2019 10:30:29 AM CDT
Received:	April 1, 2019 10:30:32 AM CDT
Attachments:	Baric 2019 Progress Report Al1089728.docx

Hi Fang, I have appended the progress report. Please feel free to cut as appropriate. Hope your doing well. Ralph

From: Fang Li <lifang@umn.edu>
Sent: Friday, March 29, 2019 12:11 PM
To: Baric, Toni C <antoinette\_baric@med.unc.edu>
Cc: mdargay@umn.edu; Baric, Ralph S <rbaric@email.unc.edu>
Subject: Re: R01 Progress report

Thanks, Toni and Ralph!

On Wed, Mar 27, 2019 at 7:40 AM Baric, Toni C <a href="mailto:antoinette\_baric@med.unc.edu">antoinette\_baric@med.unc.edu</a>> wrote:

Dear Fang,

Attached are the budget pages from UNC for the progress report. Ralph will provide the science part later. Please let me know if you need anything else. Best regards,

# Toni Baric

Department of Microbiology and Immunology 9025 Burnett Womack CB# 7292 Chapel Hill, NC 27599-7292 Office: 919-966-3507 tcbaric@med.unc.edu

Fang Li, Ph.D. Associate Professor Department of Veterinary and Biomedical Sciences University of Minnesota Twin Cities 612-625-6149, <u>lifang@umn.edu</u> <u>http://www.msi.umn.edu/~lifang</u>

## 1. Baric 2019 Progress Report Al1089728.docx

Type:application/vnd.openxmlformats-officedocument.wordprocessingml.documentSize:17 KB (18,107 bytes)

**Introduction.** CoVs recognize a variety of host receptors through one or both of its spike S1 domains (S1-NTD and S1-CTD), and are also regulated for cell entry by host proteases that cleave at the S1/S2 boundary. Understanding the receptor recognition and cell entry by CoVs has important implications for virology, medicine, and epidemics. Our studies have elucidated how CoVs explore different host receptors and host proteases to expand their host ranges, and how SARS-CoV and MERS-CoV transmit from animals to humans to cause epidemics. During the past year, the Baric laboratory has made considerable progress in two principle areas of Aims 1-3 of the grant.

van Doremalen N, Schäfer A, Menachery VD, Letko M, Bushmaker T, Fischer RJ, Figueroa DM, Hanley PW, Saturday G, Baric RS, Munster VJ. SARS-Like Coronavirus WIV1-CoV Does Not Replicate in Egyptian Fruit Bats (*Rousettus aegyptiacus*). Viruses. 2018 Dec 19;10(12) pii: E727. PMC6316779.

Severe acute respiratory syndrome (SARS)-like WIV1-coronavirus (CoV) was first isolated from *Rhinolophus sinicus* bats and can use the human angiotensin converting enzyme 2 (ACE2) receptor. In the current study, we investigate the ability of WIV1-CoV to infect *Rousettus aegyptiacus* bats. No clinical signs were observed throughout the experiment. Furthermore, only four oropharyngeal swabs and two respiratory tissues, isolated on day 3 post inoculation, were found positive for viral RNA. Two out of twelve bats showed a modest increase in coronavirus specific antibodies post challenge. In conclusion, WIV1-CoV was unable to cause a robust infection in *Rousettus aegyptiacus* bats.

**Sheahan TP, Baric RS**. Is regulation preventing the development of therapeutics that may prevent future coronavirus pandemics? Future Virol. 2018 Mar;13(3):143-146. PMC6289267.

The recent surge of zoonotic EIDs in human populations is driven by a constellation of socioeconomic factors including human population growth, eroding public health infrastructures, changes in land use and agriculture and ease of global travel. HIV, Ebola virus, avian influenza (H5N1, H7N9, etc.), severe acute respiratory syndrome coronavirus (SARS-CoV) and Middle East respiratory syndrome coronavirus (MERS-CoV) are but a few recent examples of highly virulent, zoonotic viral EIDs that have catastrophically affected global economies and public health. Geopolitical flux since the 1990s and the potential for weaponizing EIDs provoked the creation of myriad policies aimed at protecting the USA from bioterrorist threats and the accidental release of potential pandemic pathogens from laboratories. Are these policies effective? Are they impacting countermeasure development for current and future EIDs? How are they shaping the direction of individual research programs, the recruitment of new investigators and the stability of impacted fields?

**Cockrell AS, Leist SR, Douglas MG, Baric RS**. Modeling pathogenesis of emergent and pre-emergent human coronaviruses in mice. Mamm Genome. 2018 Aug; 29(7-8):367-383. PMC6132729.

The emergence of highly pathogenic human coronaviruses (hCoVs) in the last two decades has illuminated their potential to cause high morbidity and mortality in human populations and disrupt global economies. Global pandemic concerns stem from their high mortality rates, capacity for human-to-human spread by respiratory transmission, and complete lack of approved therapeutic countermeasures. Limiting disease may require the development of virus-directed and host-directed therapeutic strategies due to the acute etiology of hCoV infections. Therefore, understanding how hCoV-host interactions cause pathogenic outcomes relies upon mammalian models that closely recapitulate the pathogenesis of hCoVs in humans. Pragmatism has largely been the driving force underpinning mice as highly effective mammalian models for elucidating hCoV-host interactions that govern pathogenesis. Notably, tractable mouse genetics combined with hCoV reverse genetic systems has afforded the concomitant manipulation of virus and host genetics to evaluate virus-host interaction networks in disease. In addition to assessing etiologies of known hCoVs, mouse models have clinically predictive value as tools to appraise potential disease phenotypes associated with pre-emergent CoVs. Knowledge of CoV pathogenic potential before it crosses the species barrier into the human population provides a highly desirable preclinical platform for addressing global pathogen preparedness.

**Douglas MG, Kocher JF, Scobey T, Baric RS, Cockrell AS.** Adaptive evolution influences the infectious dose of MERS-CoV necessary to achieve severe respiratory disease. Virology. 2018 Apr;517:98-107. PMC5869108. We recently established a mouse model ( $288-330^{+/+}$ ) that developed acute respiratory disease resembling human pathology following infection with a high dose ( $5 \times 10^6$  PFU) of mouse-adapted MERS-CoV (icMERSma1). Although this high dose conferred fatal respiratory disease in mice, achieving similar pathology at lower viral doses may more closely reflect naturally acquired infections. Through continued adaptive evolution of icMERSma1 we generated a novel mouse-adapted MERS-CoV (maM35c4) capable of achieving severe

respiratory disease at doses between 10<sup>3</sup> and 10<sup>5</sup> PFU. Novel mutations were identified in the maM35c4 genome that may be responsible for eliciting etiologies of acute respiratory distress syndrome at 10-1000 fold lower viral doses. Importantly, comparative genetics of the two mouse-adapted MERS strains allowed us to identify specific mutations that remained fixed through an additional 20 cycles of adaptive evolution. Our data indicate that the extent of MERS-CoV adaptation determines the minimal infectious dose required to achieve severe respiratory disease.

**Addendum**: A second manuscript is in progress where we have made derivative recombinant viruses designed to map the role of S mutations and mutations outside of the S gene in in vivo pathogenesis.

#### Ongoing Research and Manuscripts in Preparation.

# Re: R01 Progress report

From: Fang Li <lifang@umn.edu>

Baric, Ralph S <rbaric@email.unc.edu>

Cc: Baric, Toni C <antoinette\_baric@med.unc.edu>, mdargay@umn.edu

Sent: April 2, 2019 11:33:27 AM CDT

Thanks, Ralph. Hope things are going well for you as well.

Best, Fang

To:

On Mon, Apr 1, 2019 at 10:30 AM Baric, Ralph S <<u>rbaric@email.unc.edu</u>> wrote:

Hi Fang, I have appended the progress report. Please feel free to cut as appropriate. Hope your doing well. Ralph

From: Fang Li <<u>lifang@umn.edu</u>>
Sent: Friday, March 29, 2019 12:11 PM
To: Baric, Toni C <<u>antoinette\_baric@med.unc.edu</u>>
Cc: mdargay@umn.edu; Baric, Ralph S <<u>rbaric@email.unc.edu</u>>
Subject: Re: R01 Progress report

Thanks, Toni and Ralph!

On Wed, Mar 27, 2019 at 7:40 AM Baric, Toni C <<u>antoinette\_baric@med.unc.edu</u>> wrote:

Dear Fang,

Attached are the budget pages from UNC for the progress report. Ralph will provide the science part later. Please let me know if you need anything else. Best regards,

Joni Baric

Department of Microbiology and Immunology

9025 Burnett Womack

CB# 7292

Chapel Hill, NC 27599-7292

Office: 919-966-3507

tcbaric@med.unc.edu

--

Fang Li, Ph.D. Associate Professor Department of Veterinary and Biomedical Sciences University of Minnesota Twin Cities 612-625-6149, <u>lifang@umn.edu</u> <u>http://www.msi.umn.edu/~lifang</u>

Fang Li, Ph.D. Associate Professor Department of Veterinary and Biomedical Sciences University of Minnesota Twin Cities 612-625-6149, <u>lifang@umn.edu</u> <u>http://www.msi.umn.edu/~lifang</u>

# **SCBA-Virology Division Website**

From:	Liu, Shan-Lu <liu 6244@osu="" edu=""></liu>
From: To:	Liu, Shan-Lu <li>iu.6244@osu.edu&gt; zhengzhiming4@gmail.com, haitguo@iupui.edu, tzhou@mail.nih.gov, GCheng@mednet.ucla.edu, liangy@umn.edu, rli@vcu.edu, wjma@ksu.edu, xjmeng@vt.edu, Zhijian.Chen@UTSouthwestern.edu, mluo@gsu.edu, zhangyj@umd.edu, xzhu1@umd.edu, jqiu@kumc.edu, lijun@uic.edu, fengwei.bai@usm.edu, andyu@iupui.edu, reachxw@vt.edu, gluo@uab.edu, ldu@nybc.org, hxu@tulane.edu, liu_fy@berkeley.edu, shitao.li@okstate.edu, Shan.lu@umassmed.edu, haihu@UTMB.edu, wenzheho@temple.edu, Qfeng4@central.uh.edu, tang@bio.fsu.edu, feng.li@sdstate.edu, ruilu@lsu.edu, sxiang2@unl.edu, qiyi.tang@howard.edu, dingsw@ucr.edu, guohua@missouri.edu, bing@tulane.edu, junwang@pharmacy.arizona.edu, lifang@umn.edu, wang518@umd.edu, gaos8@uprc.edu, pewang@uchc.edu, xiangy@uthscsa.edu, fzhu@bio.fsu.edu, chen.liang@mcgill.ca, lyuan@vt.edu, fgao@duke.edu, wangiv28@163.com, xfyu1@zju.edu.cn, bzhao@partners.org, jianw@musc.edu, zyang@ksu.edu, yu.cong@nih.gov, weiming.yuan@usc.edu, Zongdi.feng@nationwidechildrens.org, juh13@psu.edu, hengx@missouri.edu, lsu@med.unc.edu, ywu8@gmu.edu, jwu@whu.edu.cn, tshuo@uic.edu, Shibojiang@fudan.edu.cn, sjiang@nybc.org, pinwang@usc.edu, rzhao@som.umaryland.edu, shuylong@mail.sysu.edu, cn, xuefeng.liu@georgetown.edu, yuxingli@som.umaryland.edu, shixia.wang@umassmed.edu, yhe@jipbcams.ac.cn, Pinghui.feng@usc.edu, ju- tao.guo@bblumberg.org, jin.nthu1012@gmail.com, ronghai@ucr.edu, jun.zhu@nih.gov, jliu.4@uams.edu, xiangpeng.kong@med.nyu.edu, haoquanwu@outlook.com, Wenjun.liu@defence.gov.au, Liang.shan@wustl.edu, hliao@duke.edu, yuan2@upenn.edu, zxing@umn.edu, yali@jinv.umaryland.edu, jxw103@case.edu, xiangguo.giu@canada.ca, Feng Shao <shaofeng@nibs.ac.cn>, zlshi@wh.iov.cn, klan@whu.edu.cn, zengmsh@mail.sysu.edu.cn, Nan Yan <nan.yan@utsouthwestern.edu>, Zhang, Rong <rongzhang@wustl.edu>, liliwang@upenn.edu, Linheng Li <lil@stowers.org>, kli1@uthsc.edu, tsx@case.edu, sun@mdanderson.org, ysang@tnstate.edu, Liu, Shan-Lu <liu.6244@osu.edu>, zihai@musc.edu, wu@crystal.harvard.edu,</liu.6244@osu.edu></lil@stowers.org></rongzhang@wustl.edu></nan.yan@utsouthwestern.edu></shaofeng@nibs.ac.cn></li>
	<haitao.wen@osumc.edu>, Qu, Feng <qu.28@osu.edu>, Hezhao.Ji@umanitoba.ca</qu.28@osu.edu></haitao.wen@osumc.edu>
Sent:	April 15, 2019 9:18:57 AM CDT
Received:	April 15, 2019 9:20:30 AM CDT
Deer cellesques	

Dear colleagues,

After several weeks of discussion among the advisory board members, and with tremendous effort put by Dr. Renfeng Li, we finally have our SCBA-Virology Division/ACVA website developed, which is now live and ready for viewing <a href="https://sites.google.com/view/scba-virology/home">https://sites.google.com/view/scba-virology/home</a>.

Kindly note that this is a basic website developed by using free "Google sites", and by no mean is it considered to be comprehensive but simply serves as a platform for the purpose of information. We would welcome any comments and suggestions to make it better. Please share your thoughts within the group or contact me, Renfeng, or Tongqing.

Please also note that currently there are no information available in the "members" page, but we would like to have this section updated soon. We encourage everyone, who is willing to share your information publicly on our website, to send an email to Renfeng Li and Tongqing Zhou with the following information:



Department, school/college, university, address: Phone: Email: Research interests: Website:

We will offer an option for colleagues, who do not agree to share their information online, to log in from our website for internal use.

Again, I would like to thank Renfeng and all members of the advisory committee for the job well done!

Please contact:

rli@vcu.edu tzhou@mail.nih.gov

Cheers!

Shan-Lu

# tentative schedule

From:
To:
Sent:
Attachments:

Fang Li <lifang@umn.edu> Du, Lanying <LDu@nybc.org> April 15, 2019 1:40:30 PM CDT Lanying-Du schedule-April172019.doc

Fang Li, Ph.D. Associate Professor Department of Veterinary and Biomedical Sciences University of Minnesota Twin Cities 612-625-6149, <u>lifang@umn.edu</u> <u>http://www.msi.umn.edu/~lifang</u>

## 1. Lanying-Du schedule-April172019.doc

Type:application/vnd.ms-wordSize:40 KB (41,472 bytes)

#### VBS SEMINAR SPEAKER SCHEDULE

## Lanying Du, Ph.D. Head, Laboratory of Viral Immunology, New York Blood Center

Host: Fang Li,

Hotel reservation: St Paul Radisson hotel 2540 Cleveland Ave N Roseville, MN 55113

Tuesday, Ap	ril 17 <sup>th</sup> 2019	
3:45 pm	Fang Li will pick you up from hotel and transport you to VBS	
4:00 pm	Hinh Ly	295H AS/VM (612)-625-3358
6:00 pm	Dinner with Yuying Liang, Hinh Ly and Fang Li (Fang Li will transport you to restaurant)	Tea House 2425 University Ave SE, Minneapolis, MN 55414
Wednesday,	April 18 <sup>th</sup> 2019	
7:45 am	Breakfast and check out hotel	Hotel
8:30 am	Fang Li will pick you up from hotel and transport you to VBS will escort you to meetings	
9:30 am	Matthew Aliota	235C AS/VM (612)-625-3769
10:15 am	Bruce Walcheck	295B AS/VM (612)-624-2282
11:00 am	Peter Larsen	300B VSB (612)-626-1694
12:00 pm	Lunch	Room 441 VMC
1:15 pm	Fang Li	AS/VM

2:00 pm	Fang Li's lab members	(612)-625-4820
2:45 pm	Seminar preparation	
3:00 pm	Seminar	125 AS/VM
4:00 pm	Fang Li will transport you to MSP airport	

# Fwd: schedule of Dr. Lanying Du's visit

From:	Fang Li <lifang@umn.edu></lifang@umn.edu>
То:	Du, Lanying <ldu@nybc.org></ldu@nybc.org>
Sent:	April 15, 2019 2:56:02 PM CDT
Attachments:	Lanying-Du schedule-April172019.doc

----- Forwarded message ------From: Fang Li <<u>lifang@umn.edu</u>> Date: Mon, Apr 15, 2019 at 2:50 PM Subject: schedule of Dr. Lanying Du's visit To:

Dear all,

Thanks for agreeing to meet this week's seminar speaker Dr. Lanying Du from New York Blood Center. Please see attached the schedule of her visit. If you have any questions, please let me know.

Best, Fang --Fang Li, Ph.D. Associate Professor Department of Veterinary and Biomedical Sciences University of Minnesota Twin Cities 612-625-6149, <u>lifang@umn.edu</u> http://www.msi.umn.edu/~lifang

Fang Li, Ph.D. Associate Professor Department of Veterinary and Biomedical Sciences University of Minnesota Twin Cities 612-625-6149, <u>lifang@umn.edu</u> <u>http://www.msi.umn.edu/~lifang</u>

# Re: About the billing

From: Dewight Williams < Dewight.Williams@asu.edu> Du, Lanying <LDu@nybc.org> To: Fang Li lifang@umn.edu> Cc: April 25, 2019 5:01:14 PM CDT Sent: Received: April 25, 2019 5:01:20 PM CDT Hi Lanying, The request can be associated with your billing information easily on your end as long as your institution is OK with this arrangement. You will just need to submit a PO for the amount of the quote. Best wishes, Dewight From: Du, Lanying <LDu@nybc.org> Sent: Thursday, April 25, 2019 2:51 PM To: ; Dewight Williams Cc: Fang Li Subject: RE: About the billing

You can put my name and address in the invoice, and email the it to me.

Best, Lanying

\*\*\*\*\*

Lanying Du, Ph.D. Head, Viral Immunology Laboratory Associate Member, Lindsley F. Kimball Research Institute New York Blood Center 310 East 67th Street New York, NY 10065, USA Tel: 212-570-3459; Email: <u>ldu@nybc.org</u>.

From:

Sent: Thursday, April 25, 2019 5:38 PM
To: Dewight Williams <Dewight.Williams@asu.edu>
Cc: Fang Li <lifang@umn.edu>; Du, Lanying <LDu@nybc.org>
Subject: About the billing

Hi Dewight,

Could you add Dr. Du to our group? We are collaborating this project and she will pay the fee for data collection. Can I use the standard PO generated by Dr. Du? Or, she need to re-request the service?

Thanks,

LIFESAVING INNOVATION SINCE 1964

Donate Blood | Volunteer | Support NYBC

# **RE: About the billing**

From:Du, Lanying <LDu@nybc.org>To:Dewight Williams <Dewight.Williams@asu.edu>,<br/><jshang@umn.edu>Cc:Fang Li <lifang@umn.edu>Sent:April 25, 2019 5:10:46 PM CDTReceived:April 25, 2019 5:10:54 PM CDTHi Dewight,Hi Dewight,

That's fine since we are collaborating on the project.

We have been trying to add your university in our ordering system, but looks like it is still not been added. I will let you know if we need further information to add this and let you know. It appears to need your university's Tax ID, but I will confirm.

Best, Lanying

From: Dewight Williams <Dewight.Williams@asu.edu>
Sent: Thursday, April 25, 2019 6:01 PM
To: Du, Lanying <LDu@nybc.org>;
Cc: Fang Li <lifang@umn.edu>
Subject: Re: About the billing

Hi Lanying,

The request can be associated with your billing information easily on your end as long as your institution is OK with this arrangement. You will just need to submit a PO for the amount of the quote.

Best wishes,

Dewight

From: Du, Lanying <<u>LDu@nybc.org</u>> Sent: Thursday, April 25, 2019 2:51 PM To: Dewight Williams Cc: Fang Li Subject: RE: About the billing

You can put my name and address in the invoice, and email the it to me.

Best, Lanying

\*\*\*\*\*

Lanying Du, Ph.D. Head, Viral Immunology Laboratory Associate Member, Lindsley F. Kimball Research Institute New York Blood Center 310 East 67th Street New York, NY 10065, USA Tel: 212-570-3459; Email: ldu@nybc.org.

#### From:

Sent: Thursday, April 25, 2019 5:38 PM
To: Dewight Williams < <u>Dewight.Williams@asu.edu</u>>
Cc: Fang Li < <u>lifang@umn.edu</u>>; Du, Lanying < <u>LDu@nybc.org</u>>
Subject: About the billing

Hi Dewight,

Could you add Dr. Du to our group? We are collaborating this project and she will pay the fee for data collection. Can I use the standard PO generated by Dr. Du? Or, she need to re-request the service?

Thanks,



manner.

## LIFESAVING INNOVATION SINCE 1964



This email transmission and any documents, files or previous email messages attached to it may contain information that is confidential or legally privileged. If you are not the intended recipient or a person responsible for delivering this transmission to the intended recipient, you are hereby notified that you must not read this transmission and that any disclosure, copying, printing, distribution or use of this transmission is strictly prohibited. If you have received this transmission in error, please immediately notify the sender by telephone or return email and delete the original transmission and its attachments without reading or saving in any

# Re: About the billing

From:	
To:	Dewight '
Cc:	Fang Li <
Sent:	April 26,
Received:	April 26,

ewight Williams <Dewight.Williams@asu.edu> ang Li <lifang@umn.edu>, LDu@nybc.org oril 26, 2019 8:14:45 PM CDT oril 26, 2019 8:15:00 PM CDT

Hi Dewight,

I can ship the sample asap.



On Fri, Apr 26, 2019 at 6:35 PM Dewight Williams < <u>Dewight.Williams@asu.edu</u>> wrote:

Hi

For you request, I'm hoping to squeeze you into a cancelation. In such an occurrence, I would need your samples on hand. When do you anticipate being able to ship you samples?

Dewight

From: Sent: Thursday, April 25, 2019 2:38 PM To: Dewight Williams <<u>Dewight.Williams@asu.edu</u>> Cc: Fang Li <<u>lifang@umn.edu</u>>; <u>LDu@nybc.org</u> Subject: About the billing

Hi Dewight,

Could you add Dr. Du to our group? We are collaborating this project and she will pay the fee for data collection. Can I use the standard PO generated by Dr. Du? Or, she need to re-request the service?

Thanks,

# 5R01AI139092-02\_Year 2 Award Notice

From:Du, Lanying <LDu@nybc.org>To:Fang Li <lifang@umn.edu>, Perlman, Stanley <stanley-perlman@uiowa.edu>,<br/>Jiang Zhu <jiang@scripps.edu>Sent:May 3, 2019 12:21:00 PM CDTReceived:May 3, 2019 12:21:06 PM CDTAttachments:NIH\_NOA\_5R01AI139092-02.PDFHi all,

See attached for Year 2 Award Notice. Please be noticed that the total funds for Year 2 (\$845,133) are reduced from Year 1 (\$911,083), so each of us will get little less than in Year 1.

Our research administrator will contact you regarding the agreement and PO-related issues.

By the way, we need to move fast for the project and get more papers published.

Stanley, I will contact you soon for testing serum neutralizing antibodies.

Best, Lanying

## LIFESAVING INNOVATION SINCE 1964

Donate Blood | Volunteer | Support NYBC

This email transmission and any documents, files or previous email messages attached to it may contain information that is confidential or legally privileged. If you are not the intended recipient or a person responsible for delivering this transmission to the intended recipient, you are hereby notified that you must not read this transmission and that any disclosure, copying, printing, distribution or use of this transmission is strictly prohibited. If you have received this transmission in error, please immediately notify the sender by telephone or return email and delete the original transmission and its attachments without reading or saving in any manner.

## 1. NIH\_NOA\_5R01AI139092-02.PDF

Type:application/pdfSize:88 KB (90,657 bytes)

Notice of Award



PLUMIN SERVICES - LA

RESEARCH Department of Health and Human Services National Institutes of Health

NATIONAL INSTITUTE OF ALLERGY AND INFECTIOUS DISEASES

Grant Number:5R01Al139092-02FAIN:R01Al139092

**Principal Investigator(s):** Lanying Du, PHD

Project Title: Structure-based design of coronavirus subunit vaccines

Mr. Greene, Barry A., MPA Executive Director 310 East 67 Street New York, NY 100656275

Award e-mailed to: researchadmin@nybloodcenter.org

#### **Period Of Performance:**

Budget Period: 05/01/2019 – 04/30/2020 Project Period: 05/21/2018 – 04/30/2023

Dear Business Official:

The National Institutes of Health hereby awards a grant in the amount of \$845,133 (see "Award Calculation" in Section I and "Terms and Conditions" in Section III) to NEW YORK BLOOD CENTER in support of the above referenced project. This award is pursuant to the authority of 42 USC 241 42 CFR 52 and is subject to the requirements of this statute and regulation and of other referenced, incorporated or attached terms and conditions.

Acceptance of this award including the "Terms and Conditions" is acknowledged by the grantee when funds are drawn down or otherwise obtained from the grant payment system.

Each publication, press release, or other document about research supported by an NIH award must include an acknowledgment of NIH award support and a disclaimer such as "Research reported in this publication was supported by the National Institute Of Allergy And Infectious Diseases of the National Institutes of Health under Award Number R01Al139092. The content is solely the responsibility of the authors and does not necessarily represent the official views of the National Institutes of Health." Prior to issuing a press release concerning the outcome of this research, please notify the NIH awarding IC in advance to allow for coordination.

Award recipients must promote objectivity in research by establishing standards that provide a reasonable expectation that the design, conduct and reporting of research funded under NIH awards will be free from bias resulting from an Investigator's Financial Conflict of Interest (FCOI), in accordance with the 2011 revised regulation at 42 CFR Part 50 Subpart F. The Institution shall submit all FCOI reports to the NIH through the eRA Commons FCOI Module. The regulation does not apply to Phase I Small Business Innovative Research (SBIR) and Small Business Technology Transfer (STTR) awards. Consult the NIH website <a href="http://grants.nih.gov/grants/policy/coi/">http://grants.nih.gov/grants/policy/coi/</a> for a link to the regulation and additional important information.

If you have any questions about this award, please contact the individual(s) referenced in Section IV.

Sincerely yours,

Tseday G Girma Grants Management Officer NATIONAL INSTITUTE OF ALLERGY AND INFECTIOUS DISEASES

Additional information follows

#### SECTION I – AWARD DATA – 5R01AI139092-02

Award Calculation (U.S. Dollars)	
Salaries and Wages	\$82,628
Fringe Benefits	\$27,268
Personnel Costs (Subtotal)	\$109,896
Materials & Supplies	\$15,000
Travel	\$3,000
Other	\$28,000
Subawards/Consortium/Contractual Costs	\$567,638
Federal Direct Costs	\$723,534
Federal F&A Costs	\$121,599
Approved Budget	\$845,133
Total Amount of Federal Funds Obligated (Federal Share)	\$845,133
TOTAL FEDERAL AWARD AMOUNT	\$845,133

#### AMOUNT OF THIS ACTION (FEDERAL SHARE)

\$845,133

SUMMARY TOTALS FOR ALL YEARS			
YR	THIS AWARD	CUMULATIVE TOTALS	
2	\$845,133	\$845,133	
3	\$839,218	\$839,218	
4	\$831,474	\$831,474	
5	\$825,463	\$825,463	

Recommended future year total cost support, subject to the availability of funds and satisfactory progress of the project

#### **Fiscal Information:**

CFDA Name:	Allergy and Infectious Diseases Research
CFDA Number:	93.855
EIN:	1131949477A1
Document Number:	RAI139092A
PMS Account Type:	P (Subaccount)
Fiscal Year:	2019

IC	CAN	2019	2020	2021	2022
AI	8472364	\$845,133	\$839,218	\$831,474	\$825,463

Recommended future year total cost support, subject to the availability of funds and satisfactory progress of the project

#### **NIH Administrative Data:**

PCC: M51C B / OC: 414E / Released: GIRMATG 04/11/2019 Award Processed: 04/12/2019 05:48:57 AM

#### SECTION II - PAYMENT/HOTLINE INFORMATION - 5R01AI139092-02

For payment and HHS Office of Inspector General Hotline information, see the NIH Home Page at <a href="http://grants.nih.gov/grants/policy/awardconditions.htm">http://grants.nih.gov/grants/policy/awardconditions.htm</a>

#### SECTION III – TERMS AND CONDITIONS – 5R01AI139092-02

This award is based on the application submitted to, and as approved by, NIH on the above-titled project and is subject to the terms and conditions incorporated either directly or by reference in the following:

- a. The grant program legislation and program regulation cited in this Notice of Award.
- b. Conditions on activities and expenditure of funds in other statutory requirements, such as those included in appropriations acts.
- c. 45 CFR Part 75.

- d. National Policy Requirements and all other requirements described in the NIH Grants Policy Statement, including addenda in effect as of the beginning date of the budget period.
- e. Federal Award Performance Goals: As required by the periodic report in the RPPR or in the final progress report when applicable.
- f. This award notice, INCLUDING THE TERMS AND CONDITIONS CITED BELOW.

(See NIH Home Page at http://grants.nih.gov/grants/policy/awardconditions.htm for certain references cited above.)

**Research and Development (R&D):** All awards issued by the National Institutes of Health (NIH) meet the definition of "Research and Development" at 45 CFR Part§ 75.2. As such, auditees should identify NIH awards as part of the R&D cluster on the Schedule of Expenditures of Federal Awards (SEFA). The auditor should test NIH awards for compliance as instructed in Part V, Clusters of Programs. NIH recognizes that some awards may have another classification for purposes of indirect costs. The auditor is not required to report the disconnect (i.e., the award is classified as R&D for Federal Audit Requirement purposes but non-research for indirect cost rate purposes), unless the auditee is charging indirect costs at a rate other than the rate(s) specified in the award document(s).

An unobligated balance may be carried over into the next budget period without Grants Management Officer prior approval.

This grant is subject to Streamlined Noncompeting Award Procedures (SNAP).

This award is subject to the requirements of 2 CFR Part 25 for institutions to receive a Dun & Bradstreet Universal Numbering System (DUNS) number and maintain an active registration in the System for Award Management (SAM). Should a consortium/subaward be issued under this award, a DUNS requirement must be included. See <a href="http://grants.nih.gov/grants/policy/awardconditions.htm">http://grants.nih.gov/grants/policy/awardconditions.htm</a> for the full NIH award term implementing this requirement and other additional information.

This award has been assigned the Federal Award Identification Number (FAIN) R01AI139092. Recipients must document the assigned FAIN on each consortium/subaward issued under this award.

Based on the project period start date of this project, this award is likely subject to the Transparency Act subaward and executive compensation reporting requirement of 2 CFR Part 170. There are conditions that may exclude this award; see <a href="http://grants.nih.gov/grants/policy/awardconditions.htm">http://grants.nih.gov/grants/policy/awardconditions.htm</a> for additional award applicability information.

In accordance with P.L. 110-161, compliance with the NIH Public Access Policy is now mandatory. For more information, see NOT-OD-08-033 and the Public Access website: <u>http://publicaccess.nih.gov/</u>.

In accordance with the regulatory requirements provided at 45 CFR 75.113 and Appendix XII to 45 CFR Part 75, recipients that have currently active Federal grants, cooperative agreements, and procurement contracts with cumulative total value greater than \$10,000,000 must report and maintain information in the System for Award Management (SAM) about civil, criminal, and administrative proceedings in connection with the award or performance of a Federal award that reached final disposition within the most recent five-year period. The recipient must also make semiannual disclosures regarding such proceedings. Proceedings information will be made publicly available in the designated integrity and performance system (currently the Federal Awardee Performance and Integrity Information System (FAPIIS)). Full reporting requirements and procedures are found in Appendix XII to 45 CFR Part 75. This term does not apply to NIH fellowships.

**Treatment of Program Income:** 

#### SECTION IV – AI Special Terms and Conditions – 5R01AI139092-02

Clinical Trial Indicator: No

This award does not support any NIH-defined Clinical Trials. See the NIH Grants Policy Statement Section 1.2 for NIH definition of Clinical Trial.

This Notice of Award (NoA) includes funds for activity with University of Minnesota.

This Notice of Award (NoA) includes funds for activity with Scripps Research Institute.

This Notice of Award (NoA) includes funds for activity with University of Iowa.

\*\*\*\*\*

The Research Performance Progress Report (RPPR), Section G.9 (Foreign component), includes reporting requirements for all research performed outside of the United States. Research conducted at the following site(s) must be reported in your RPPR:

#### Beijing Institute of Microbiology and Epidemiology, China

\*\*\*\*\*

This award may include collaborations with and/or between foreign organizations. Please be advised that short term travel visa expenses are an allowable expense on this grant, if justified as critical and necessary for the conduct of the project.

\*\*\*\*\*

Awardees who conduct research involving Select Agents (see 42 CFR 73 for the Select Agent list; and 7 CFR 331 and 9 CFR 121 for the relevant animal and plant pathogens at <a href="http://www.selectagents.gov/Regulations.html">http://www.selectagents.gov/Regulations.html</a>) must complete registration with CDC (or APHIS, depending on the agent) before using NIH funds. No funds can be used for research involving Select Agents if the final registration certificate is denied.

Prior to conducting a restricted experiment with a Select Agent or Toxin, awardees must notify the NIAID and must request and receive approval from CDC or APHIS.

#### Select Agents:

Awardee of a project that at any time involves a restricted experiment with a select agent, is responsible for notifying and receiving prior approval from the NIAID. Please be advised that changes in the use of a Select Agent will be considered a change in scope and require NIH awarding office prior approval. The approval is necessary for new select agent experiments as well as changes in on-going experiments that would require change in the biosafety plan and/or biosafety containment level. An approval to conduct a restricted experiment granted to an individual cannot be assumed an approval to other individuals who conduct the same restricted experiment as defined in the Select Agents Regulation 42 CFR Part 73, Section 13.b (http://www.selectagents.gov/Regulations.html).

#### Highly Pathogenic Agent:

NIAID defines a Highly Pathogenic Agent as an infectious Agent or Toxin that may warrant a biocontainment safety level of BSL3 or higher according to the current edition of the CDC/NIH Biosafety in Microbiological and Biomedical Laboratories (BMBL)

(http://www.cdc.gov/OD/ohs/biosfty/bmbl5/bmbl5/bmbl5toc.htm). Research funded under this grant must adhere to the BMBL, including using the BMBL-recommended biocontainment level at a minimum. If your Institutional Biosafety Committee (or equivalent body) or designated institutional biosafety official recommend a higher biocontainment level, the highest recommended containment level must be used.

When submitting future Progress Reports indicate at the beginning of the report:

If no research with a Highly Pathogenic Agent or Select Agent has been performed or is planned to be performed under this grant.

If your IBC or equivalent body or official has determined, for example, by conducting a risk assessment, that the work being planned or performed under this grant may be conducted at a biocontainment safety level that is lower than BSL3.

If the work involves Select Agents and/or Highly Pathogenic Agents, also address the following points:

Any changes in the use of the Agent(s) or Toxin(s) including its restricted experiments that have resulted in a change in the required biocontainment level, and any resultant change in location, if applicable, as determined by your IBC or equivalent body or official.

If work with a new or additional Agent(s)/Toxin(s) is proposed in the upcoming project period, provide:

A list of the new and/or additional Agent(s) that will be studied;
 A description of the work that will be done with the Agent(s), and whether or not the work is a restricted experiment;

o The title and location for each biocontainment resource/facility, including the name of the organization that operates the facility, and the biocontainment level at which the work will be conducted, with documentation of approval by your IBC or equivalent body or official. It is important to note if the work is being done in a new location.

#### STAFF CONTACTS

The Grants Management Specialist is responsible for the negotiation, award and administration of this project and for interpretation of Grants Administration policies and provisions. The Program Official is responsible for the scientific, programmatic and technical aspects of this project. These individuals work together in overall project administration. Prior approval requests (signed by an Authorized Organizational Representative) should be submitted in writing to the Grants Management Specialist. Requests may be made via e-mail.

#### Grants Management Specialist: Tseday G Girma Email: tseday.girma@nih.gov Phone: 240-747-7388 Fax: 301-493-0597

#### Program Official: Erik J. Stemmy

Email: erik.stemmy@nih.gov Phone: 240-627-3380

#### SPREADSHEET SUMMARY

GRANT NUMBER: 5R01AI139092-02

#### **INSTITUTION: NEW YORK BLOOD CENTER**

Budget	Year 2	Year 3	Year 4	Year 5
Salaries and Wages	\$82,628	\$82,628	\$82,628	\$82,628
Fringe Benefits	\$27,268	\$27,268	\$27,268	\$27,268
Personnel Costs (Subtotal)	\$109,896	\$109,896	\$109,896	\$109,896
Materials & Supplies	\$15,000	\$14,000	\$14,000	\$14,000
Travel	\$3,000	\$3,000	\$3,000	\$3,000
Other	\$28,000	\$27,000	\$24,000	\$22,000
Subawards/Consortium/Contractual Costs	\$567,638	\$565,283	\$562,879	\$560,428
TOTAL FEDERAL DC	\$723,534	\$719,179	\$713,775	\$709,324
TOTAL FEDERAL F&A	\$121,599	\$120,039	\$117,699	\$116,139
TOTAL COST	\$845,133	\$839,218	\$831,474	\$825,463

Facilities and Administrative Costs	Year 2	Year 3	Year 4	Year 5
F&A Cost Rate 1	78%	78%	78%	78%
F&A Cost Base 1	\$155,896	\$153,896	\$150,896	\$148,896
F&A Costs 1	\$121,599	\$120,039	\$117,699	\$116,139

Page-6

### Page-7 NIH NGA R | Version: 56 - 12/26/2018 2:22:00 PM| Generated on: 4/12/2019 5:48:57 AM

Collaboration on	studies	
From:	Du, Lanying <ldu@nybc.org></ldu@nybc.org>	
To:	mtaliota@umn.edu	
Cc:	Fang Li <lifang@umn.edu></lifang@umn.edu>	
Sent:	May 3, 2019 6:30:37 PM CDT	
Received:	May 3, 2019 6:30:43 PM CDT	
Attachments:	050319	

Dear Dr. Aliota,

It was nice to talk to you weeks ago during my visit to UMN.

As I mentioned, I have been collaborating with Fang on coronavirus studies, and more recently

I have included specific information on the

in the attached file. If possible, you can do all

Please feel free to contact me if you need further information.

Thanks in advance for collaborating on this project.

Best regards, Lanying

\*\*\*\*\*

Lanying Du, Ph.D. Head, Viral Immunology Laboratory Associate Member, Lindsley F. Kimball Research Institute New York Blood Center 310 East 67th Street New York, NY 10065, USA Tel: 212-570-3459; Email: <u>ldu@nybc.org</u>.

LIFESAVING INNOVATION SINCE 1964

Donate Blood | Volunteer | Support NYBC

This email transmission and any documents, files or previous email messages attached to it may contain information that is confidential or legally privileged. If you are not the intended recipient or a person responsible for delivering this transmission to the intended recipient, you are hereby notified that you must not read this transmission and that any disclosure, copying, printing, distribution or use of this transmission is strictly prohibited. If you have received this transmission in error, please immediately notify

the sender by telephone or return email and delete the original transmission and its attachments without reading or saving in any manner.

# **Re: Collaboration on ZIKV studies**

From: To:	Matthew Aliota <mtaliota@umn.edu> Du, Lanying <ldu@nybc.org></ldu@nybc.org></mtaliota@umn.edu>	
Cc:	Fang Li <lifang@umn.edu></lifang@umn.edu>	
Sent:	May 6, 2019 8:18:23 AM CDT	
Received:	May 6, 2019 8:18:26 AM CDT	
Dear Lanying,		
Thank you for the note. I would be	happy to collaborate but	
I could make colleague that may have a	. A	Iternatively, I also know of a
How fast do you need this work cor	mpleted?	
Regards, Matt		
*****		
Matthew T Aliota, Ph.D. Dept. of Veterinary & Biomedical Scie College of Veterinary Medicine University of Minnesota 612-625-3769 (office)	ences	
On May 3, 2019 at 6:30:43 PM, Du	, Lanying ( <u>Idu@nybc.org</u> ) wrote:	

Dear Dr. Aliota,

It was nice to talk to you weeks ago during my visit to UMN.

As I mentioned, I have been collaborating with Fang on coronavirus studies, and more recently

I have included specific information on the can do

in the attached file. If possible, you If you cannot do

Please feel free to contact me if you need further information.

Thanks in advance for collaborating on this project.

Best regards, Lanying

\*\*\*\*\*\*\*\*\*\*\*\*

Lanying Du, Ph.D.

Head, Viral Immunology Laboratory Associate Member, Lindsley F. Kimball Research Institute New York Blood Center 310 East 67th Street New York, NY 10065, USA Tel: 212-570-3459; Email: <u>ldu@nybc.org</u>.

## LIFESAVING INNOVATION SINCE 1964

Donate Blood | Volunteer| Support NYBC

This email transmission and any documents, files or previous email messages attached to it may contain information that is confidential or legally privileged. If you are not the intended recipient or a person responsible for delivering this transmission to the intended recipient, you are hereby notified that you must not read this transmission and that any disclosure, copying, printing, distribution or use of this transmission is strictly prohibited. If you have received this transmission in error, please immediately notify the sender by telephone or return email and delete the original transmission and its attachments without reading or saving in any manner.

# Request for PA-19-056 Submission; Dr. Lanying Du

From:	Walton, Theresa <twalton@nybc.org></twalton@nybc.org>
То:	Fang Li <lifang@umn.edu>, Melissa Dargay <mdargay@umn.edu></mdargay@umn.edu></lifang@umn.edu>
Cc:	Du, Lanying <ldu@nybc.org>, Greene, Barry <bgreene@nybc.org></bgreene@nybc.org></ldu@nybc.org>
Sent:	May 8, 2019 11:50:43 AM CDT
Received:	May 8, 2019 11:50:55 AM CDT
Attachments:	NYBC NIH Subcontract Checklist 052019.pdf, RR_KeyPerson-V1.1 (2).pdf, WS00304241-RR SubawardBudget30 1 4-V1.4-University of Minnesota.pdf

Good Afternoon Dr. Li,

I am assisting Dr. Lanying Du who will be submitting a NIH R01 proposal entitled "Development of novel nanobodies targeting highly pathogenic human coronaviruses" in response to funding announcement PA-19-056 for the June 5, 2019 deadline. As a result, we are requesting the list of documents below for this collaborative effort by <u>Monday, May 20, 2019</u> to complete our internal review process. The list of documents and other pertinent information is listed on the attached NYBC subcontract information form.

Please send ALL the following applicable forms and documents:

- Statement of Work (covering subcontractor's portion of the work only)
- Letter of Support/Collaboration (addressed to the Principal Investigator at NYBC if applicable)
- Biosketch for all Key Personnel (Please use the latest NIH form—expiring 03/31/2020)
- Key Personnel form & all site locations (attached)
- Facilities and Other Resources \*
- Equipment \*
- \*\* SF424 R&R Budget (use template attached)
- Budget Justification
- F&A Rate Agreement
- Letter of Intent -- a signed by the Authorized Institutional Official

Items marked with an asterisk should be sent by email in Word (\*.doc) format to the NYBC contact person identified above as soon as they are in final form. Please send the finalized budget information (marked with double asterisk) as soon as possible using the template provided by the NYBC deadline indicated above.

Please do not hesitate to let me know if you have any questions.

Thanks, Theresa R. Walton, MPA Manager, Grants & Contract Proposals

Office of Sponsored Programs New York Blood Center 310 East 67th Street New York, NY 10065 T: 212-570-3150 twalton@nybc.org

# LIFESAVING INNOVATION SINCE 1964

#### Donate Blood | Volunteer | Support NYBC

This email transmission and any documents, files or previous email messages attached to it may contain information that is confidential or legally privileged. If you are not the intended recipient or a person responsible for delivering this transmission to the intended recipient, you are hereby notified that you must not read this transmission and that any disclosure, copying, printing,

distribution or use of this transmission is strictly prohibited. If you have received this transmission in error, please immediately notify the sender by telephone or return email and delete the original transmission and its attachments without reading or saving in any manner.

### 1. NYBC NIH Subcontract Checklist 052019.pdf

Туре:	application/pdf
Size:	106 KB (108,818 bytes)

### 2. RR\_KeyPerson-V1.1 (2).pdf

Туре:	application/pdf
Size:	109 KB (111,906 bytes)

### 3. WS00304241-RR\_SubawardBudget30\_1\_4-V1.4-University\_of\_Minnesota.pdf

Туре:	application/pdf
Size:	253 KB (259,359 bytes)



### **GRANT SUBCONTRACTOR INFORMATION AND REQUIRED DOCUMENTS (NIH)**

NYBC PI:	Lanying Du
Sub PI:	Fang Li
Grant Title:	Development of novel nanobodies targeting highly pathogenic human coronaviruses
PA or FOA #	PA-19-056
Project Period	07/01/2020-06/30/2025
NYBC Deadline:	Monday, May 20, 2019
Sponsor Deadline:	Wednesday, June 5, 2019

NYBC Administrative Contact: Theresa Walton, Manager, Grants & Contract Proposals twalton@nybc.org 212-570-3150

#### Please send ALL the following applicable forms and documents:

- **Statement of Work** (covering subcontractor's portion of the work only)
- Letter of Support/Collaboration (addressed to the Principal Investigator at NYBC if applicable)
- □ Biosketch for all Key Personnel (Please use the latest NIH form—expiring 03/31/2020)
- □ Key Personnel form & all site locations (attached)
- □ Facilities and Other Resources \*
- □ Equipment \*
- SF424 R&R Budget (use template attached)
- □ Budget Justification
- □ F&A Rate Agreement
- Letter of Intent -- a signed by the Authorized Institutional Official

Items marked with an asterisk should be sent by email in Word (\*.doc) format to the NYBC contact person identified above as soon as they are in final form.

Please send the finalized budget information (marked with double asterisk) <u>as soon as possible</u> using the template provided by the NYBC deadline indicated above.

# **RE: Collaboration on ZIKV studies**

From: To: Cc: Sent: Received: Lanying, Fang, It looks like I can get a reverse gen	Matthew Aliota <mtaliota@umn.edu> Du, Lanying <ldu@nybc.org> Fang Li <lifang@umn.edu> May 13, 2019 9:56:28 AM CDT May 13, 2019 9:56:31 AM CDT</lifang@umn.edu></ldu@nybc.org></mtaliota@umn.edu>	from a colleague at UC-Davis; however,
I am still unclear on the rationale fo		
To clarify, is it that you introduced		
Thanks, Matt		
**************************************	ences	
On May 8, 2019 at 10:06:34 AM, D	u, Lanying ( <u>Idu@nybc.org</u> ) wrote:	
Hi Matt,		
This was based on the	by Fang. He may tell you more about	t the of these
Thanks,		
Lanying		
From: Matthew Aliota < <u>mtalio</u> Sent: Wednesday, May 08, 201 To: Du, Lanying < <u>LDu@nybc.or</u> Cc: Fang Li < <u>lifang@umn.edu</u> > Subject: RE: Collaboration on Z	19 10:56 AM g>	
Hi Lanying,		
I will check with my colleagu substitutions and tested ther	e. It is not clear from your email how you i n to verify that they	identified these . Are these
Thanks,		

Matt

\*\*\*\*\*

Matthew T Aliota, Ph.D.

Dept. of Veterinary & Biomedical Sciences

College of Veterinary Medicine

University of Minnesota

612-625-3769 (office)

On May 7, 2019 at 10:55:15 AM, Du, Lanying (Idu@nybc.org) wrote:

Hi Matt,

Thanks for the information.

We don't have the . Will this work for you? If not, we could either synthesize the rest of the virus genes (might be too long?), or you check with your colleague for the possibility to get their isolate?

It would be good to complete this work in the shortest time (months?) if possible.

Best regards,

Lanying

From: Matthew Aliota <<u>mtaliota@umn.edu</u>> Sent: Monday, May 06, 2019 9:18 AM To: Du, Lanying <<u>LDu@nybc.org</u>> Cc: Fang Li <<u>lifang@umn.edu</u>> Subject: Re: Collaboration on ZIKV studies

Dear Lanying,

Thank you for the note. I would be happy to collaborate but from the attached file it looks like you are working with

I could make a clone on the <u>Alterna</u>tively, I also know of a colleague that may have a reverse genetic platform for this

How fast do you need this work completed?

Regards,

Matt

\*\*\*\*\*

Matthew T Aliota, Ph.D. Dept. of Veterinary & Biomedical Sciences College of Veterinary Medicine University of Minnesota 612-625-3769 (office)

On May 3, 2019 at 6:30:43 PM, Du, Lanying (<u>ldu@nybc.org</u>) wrote:

Dear Dr. Aliota,

It was nice to talk to you weeks ago during my visit to UMN.

As I mentioned, I have been collaborating with Fang on coronavirus studies, and more recently on Zika virus. would be interesting to identify potential mechanisms. We would like to collaborate with you to

I have included specific information on the	in
the attached file. If possible, you can do	•
If you cannot do	

Please feel free to contact me if you need further information.

Thanks in advance for collaborating on this project.

Best regards,

Lanying

\*\*\*\*\*

Lanying Du, Ph.D.

Head, Viral Immunology Laboratory

Associate Member, Lindsley F. Kimball Research Institute

New York Blood Center

310 East 67th Street

New York, NY 10065, USA

Tel: 212-570-3459;

Email: Idu@nybc.org.

## LIFESAVING INNOVATION SINCE 1964



Donate Blood | Volunteer| Support NYBC

This email transmission and any documents, files or previous email messages attached to it may contain information that is confidential or legally privileged. If you are not the intended recipient or a person responsible for delivering this transmission to the intended recipient, you are hereby notified that you must not read this transmission and that any disclosure, copying, printing, distribution or use of this transmission is strictly prohibited. If you have received this transmission in error, please immediately notify the sender by telephone or return email and delete the original transmission and its attachments without reading or saving in any manner.

# RE: Subaward NYBC to University of Minnesota PO NYB1001719 for Dr. Li

From:	Walton, Theresa <twalton@nybc.org></twalton@nybc.org>
То:	Brett Carlson <carls234@umn.edu></carls234@umn.edu>
Cc:	Fang Li <lifang@umn.edu>, Du, Lanying <ldu@nybc.org>, Anne M Mockovak-1 <a-mock@umn.edu>, Ross, Deborah <dross2@nybc.org></dross2@nybc.org></a-mock@umn.edu></ldu@nybc.org></lifang@umn.edu>
Sent:	May 13, 2019 2:55:15 PM CDT
Received:	May 13, 2019 2:55:20 PM CDT
Attachments:	Minnesota.PDF
Good Afternoon,	

We have received the NOA for grant # 5R01Al139092-02\_Year 2 for Dr. Lanying Du. The funding for year 2 has been reduced by \$703.33 at this time we have no knowledge if this will occur in years 3-5. In the meantime, please submit an updated budget and justification reflecting the slight reduction. I have provided the original proposed budget & Justification for Year 2 once received I can process an amendment for Year 2. Please also send a request for carryover funds from Year 1.

Please submit a budget for Year 2

\$183.896.67 (Direct & Indirect total)

Year 1 Breakdown \$184,600 (\$120,000 direct costs + \$64,600 indirect cost)

Please do not hesitate to let me know if you have any questions.

Thanks, Theresa R. Walton, MPA Manager, Grants & Contract Proposals

Office of Sponsored Programs New York Blood Center 310 East 67th Street New York, NY 10065 T: 212-570-3150 twalton@nybc.org

## LIFESAVING INNOVATION SINCE 1964

#### Donate Blood | Volunteer | Support NYBC

This email transmission and any documents, files or previous email messages attached to it may contain information that is confidential or legally privileged. If you are not the intended recipient or a person responsible for delivering this transmission to the intended recipient, you are hereby notified that you must not read this transmission and that any disclosure, copying, printing, distribution or use of this transmission is strictly prohibited. If you have received this transmission in error, please immediately notify the sender by telephone or return email and delete the original transmission and its attachments without reading or saving in any manner.

### 1. Minnesota.PDF

Type:application/pdfSize:173 KB (177,358 bytes)

### RESEARCH & RELATED BUDGET - SECTION A & B, Budget Period 2

	IONAL DUNS*:	: 555917996	30000								
Budget Type	*: O Proje	ect 🛛 🌒 Su	baward/Cons	ortium							
Enter name c	of Organizatio	n: Regents c	f the Universi	ty of Minnesota							
			S	tart Date*: 07-01-2019	End Date*: 06	-30-2020	Budg	et Period	: 2		
A. Senior/Ke	y Person										
Prefix Fi	rst Name*	Middle Name	Last Name'	Suffix Project Role*	Base Salary (\$)	Calendar Months			Requested Salary (\$)*	Fringe Benefits (\$)*	Funds Requested (\$)*
1. Fa	ang		Li	PD/PI	132,600.00	1.20			13,260.00	4,442.00	17,702.00
Total Funds	Requested fo	or all Senior	Key Persons	in the attached file							
Additional S	enior Key Per	sons:	File Name:						Total Sen	ior/Key Person	17,702.00
B. Other Pers	sonnel										
Number of	Project Role	*	<i>.</i>	elevelev Menthe Academic							
				alendar wonuns Acadeniic	Months Sumn	ier Months	s Request	ed Salary	'(\$)* Fi	inge Benefits*	Funds Requested (\$)*
Personnel*			, i	alendar Months Academic	Months Sumn	er Months	s Request	ed Salary	' (\$)* Fi	inge Benefits*	Funds Requested (\$)*
Personnel* 1	Post Doctora		· · · ·	12.00	Months Sumn	ier Months	s Request	ed Salary 48,42		inge Benefits* 10,363.00	Funds Requested (\$)* 58,789.00
Personnel*		l Associates			Months Sumn	er Months	s Request	_		-	,
Personnel*	Post Doctora	l Associates idents			Months Sumn	er Months	s Request	_		-	,
Personnel*	Post Doctora Graduate Stu	l Associates Idents te Students			Months Sumn	er Months	s Request	_		-	,
Personnel*	Post Doctora Graduate Stu Undergradua	l Associates Idents te Students Ierical			Months Sumn	er Months	s Request	_	26.00	-	

RESEARCH & RELATED Budget (A-B) (Funds Requested)

Contact PD/PI: Du, Lanying

.

Г

### RESEARCH & RELATED BUDGET - SECTION C, D, & E, Budget Period 2

ORGANIZATIONAL DUNS\*: 5559179960000

Budget Type\*: O Project 

Subaward/Consortium

Organization: Regents of the University of Minnesota

Start Date\*: 07-01-2019 End Date\*:

End Date\*: 06-30-2020

Budget Period: 2

C. Equipment Description		
List items and dollar amount for each item exceeding \$5,000		
Equipment Item		Funds Requested (\$)*
Total funds requested for all equipment listed in the attached	file	
	Total Equipment	
Additional Equipment: File Name:		
D. Travel		Funds Requested (\$)*
1. Domestic Travel Costs (Incl. Canada, Mexico, and U.S. Posses	ssions)	2,000.00
2. Foreign Travel Costs		
	Total Travel Cost	2,000.00
E. Participant/Trainee Support Costs	·····	Funds Requested (\$)*
1. Tuition/Fees/Health Insurance		
2. Stipends		
3. Travel		
4. Subsistence		
5. Other:		
Number of Participants/Trainees	Total Participant Trainee Support Costs	

RESEARCH & RELATED Budget {C-E} (Funds Requested)

### RESEARCH & RELATED BUDGET - SECTIONS F-K, Budget Period 2

ORGANIZATIONAL DUNS\*: 5559179960000

Budget Type\*: O Project 

Subaward/Consortium

Organization: Regents of the University of Minnesota

Start Date*: 07-01-2019	End Date*: 06-30-2020	Budget Period: 2	
F. Other Direct Costs			Funds Requested (\$)*
1. Materials and Supplies			36,509.00
2. Publication Costs			2,000.00
3. Consultant Services			
4. ADP/Computer Services			
5. Subawards/Consortium/Contractual Costs			
<ol><li>Equipment or Facility Rental/User Fees</li></ol>			3,000.00
7. Alterations and Renovations			
		Total Other Direct Costs	41,509.00
G. Direct Costs	ere et des dans de la companya de la	· · · ·	Funds Requested (\$)*
	Tota	l Direct Costs (A thru F)	120,000.00
H. Indirect Costs			
Indirect Cost Type	Indirect Cost Rate (%)	Indirect Cost Base (\$)	Funds Requested (\$)*
1. MTDC	54.00	120,000.00	64,800.00
		Total Indirect Costs	64,800.00
Cognizant Federal Agency	DHHS, Div of Cos	t Allocation - Central State	s, Contact: Arif Karim, P:
(Agency Name, POC Name, and POC Phone Number)	(214)767-3600		
I. Total Direct and Indirect Costs			Funds Requested (\$)*
	Total Direct and Indirect In	stitutional Costs (G + H)	
			104,000.00
J. Fee			Funds Requested (\$)*
			T contraction and a
K. Budget Justification* File Name	: 1257-R01-budget-justification	-	

RESEARCH & RELATED Budget {F-K} (Funds Requested)

Li-2017.pdf

(Only attach one file.)

#### **Budget justification**

#### **Personnel Justification**

Fang Li, PhD, Principal Investigator (1.2 calendar months), 10% effort, will be responsible for laboratory management and supervision of the projects, including experimental design, execution, data analysis, and write-up.

One Postdoctoral Scientist (To be named) (12.00 calendar months), 100% effort, will be responsible for the designs, preparations, and biochemical and structural studies of coronavirus RBD vaccines (wild type or mutants).

#### **Research Supplies Justification**

Research supplies will include reagents for molecular biology, insect and mammalian cell culture, protein expression and purification, protein-protein binding assays, pseudovirus entry assays, and protein crystallography. More specifically, these reagents will include cloning enzymes, restriction enzymes, plasmid purification kits, DNA retraction kits, DNA transfection reagents, insect cells, insect cell culture media, mammalian cells, mammalian cell culture media, protein purification columns, Biacore chips, crystallization kits and plates, and crystal freezing tools.

#### Travel

For the PI and the postdoctoral scientist, on average there will be two trips to National synchrotron laboratories for X-ray data collection, and one trip to a national conference per year.

#### Publication

On average three publications will be expected per year.

#### Communications

Fax, long distance phone call, and shipping of experimental materials to collaborators.

#### Equipment maintenance

Purchase of service contracts for equipments such as AKTA purification system, centrifuges, plate readers, and insect cell shaker/incubators.

#### Lab service fees

Use of services from several on-campus labs, such as the electron microscopy lab, robot crystallization lab, mass spectrometry lab, and protein sequencing lab.

# **RE: Collaboration on ZIKV studies**

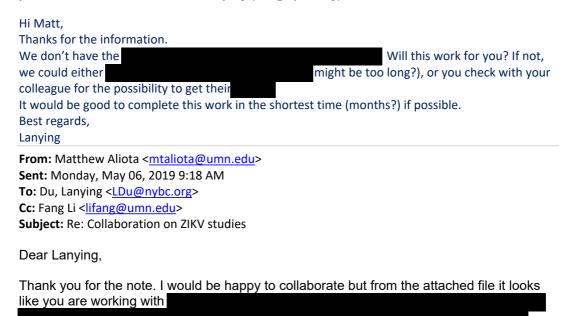
From: To: Cc: Sent: Received: Attachments: Hi Matt,	Du, Lanying <ldu@nybc.org> Matthew Aliota <mtaliota@umn.edu> Fang Li <lifang@umn.edu> May 13, 2019 4:49:10 PM CDT May 13, 2019 4:49:15 PM CDT Virus challenge.pdf</lifang@umn.edu></mtaliota@umn.edu></ldu@nybc.org>
That's great you will be able to	
Yes. We introduced	into our vaccine constructs
I am attaching challenge results	for your reference. The idea is to test whether the
Best, Lanying	
From: Matthew Aliota <mtaliota@um Sent: Monday, May 13, 2019 10:56 AN To: Du, Lanying <ldu@nybc.org> Cc: Fang Li <lifang@umn.edu> Subject: RE: Collaboration on ZIKV stu</lifang@umn.edu></ldu@nybc.org></mtaliota@um 	Л
Lanying, Fang,	
It looks like I can get a I am still unclear on the rationale for th	rom a colleague at UC-Davis; however, is study.
To clarify, is it that you introduced thes	e
Thanks, Matt	
Matthew T Aliota, Ph.D. Dept. of Veterinary & Biomedical Science College of Veterinary Medicine University of Minnesota 612-625-3769 (office)	es
On May 8, 2019 at 10:06:34 AM, Du, L	.anying ( <u>Idu@nybc.org</u> ) wrote:
Hi Matt, This was based on the Thanks, Lanying	by Fang. He may tell you more about the
From: Matthew Aliota < <u>mtaliota@</u>	<u>)umn.edu</u> >

Sent: Wednesday, May 08, 2019 10:56 AM To: Du, Lanying <<u>LDu@nybc.org</u>> **Cc:** Fang Li <<u>lifang@umn.edu</u>> **Subject:** RE: Collaboration on ZIKV studies Hi Lanying, I will check with my colleague. It is not clear from your email how you identified

Thanks, Matt \*\*\*\*\*\*\*\*\*

Matthew T Aliota, Ph.D. Dept. of Veterinary & Biomedical Sciences College of Veterinary Medicine University of Minnesota 612-625-3769 (office)

On May 7, 2019 at 10:55:15 AM, Du, Lanying (Idu@nybc.org) wrote:



I could make a clone on the Alternatively, I also know of a colleague that may have a isolate.

for this

How fast do you need this work completed?

Regards, Matt

\*\*\*\*\*

Matthew T Aliota, Ph.D. Dept. of Veterinary & Biomedical Sciences College of Veterinary Medicine University of Minnesota 612-625-3769 (office)

On May 3, 2019 at 6:30:43 PM, Du, Lanying (Idu@nybc.org) wrote:

# Re: Subaward NYBC to University of Minnesota PO NYB1001719 for Dr. Li

From:Anne Mockovak <a-mock@umn.edu>To:Walton, Theresa <TWalton@nybc.org>Cc:Brett Carlson <carls234@umn.edu>, Fang Li <lifang@umn.edu>, Du, Lanying<br/><LDu@nybc.org>, Ross, Deborah <DRoss2@nybc.org>Sent:May 14, 2019 1:42:09 PM CDTReceived:May 14, 2019 1:42:23 PM CDT

### Theresa

183,896.67 is \$903.33 less than the original budget. I'm assuming the 703.33 was a typo. Let me know if that is not the case.

#### -Anne

Anne Mockovak Accountant Department of Veterinary and Biomedical Sciences 612.301.2143

### On Mon, May 13, 2019 at 2:55 PM Walton, Theresa <<u>TWalton@nybc.org</u>> wrote:

Good Afternoon,

We have received the NOA for grant # 5R01AI139092-02\_Year 2 for Dr. Lanying Du. The funding for year 2 has been reduced by \$703.33 at this time we have no knowledge if this will occur in years 3-5. In the meantime, please submit an updated budget and justification reflecting the slight reduction. I have provided the original proposed budget & Justification for Year 2 once received I can process an amendment for Year 2. Please also send a request for carryover funds from Year 1.

### Please submit a budget for Year 2

\$183.896.67 (Direct & Indirect total)

### Year 1 Breakdown

\$184,600 (\$120,000 direct costs + \$64,600 indirect cost)

Please do not hesitate to let me know if you have any questions.

### Thanks,

Theresa R. Walton, MPA

Manager, Grants & Contract Proposals

Office of Sponsored Programs

New York Blood Center

310 East 67th Street

New York, NY 10065

T: 212-570-3150

twalton@nybc.org

# LIFESAVING INNOVATION SINCE 1964

#### Donate Blood | Volunteer | Support NYBC

This email transmission and any documents, files or previous email messages attached to it may contain information that is confidential or legally privileged. If you are not the intended recipient or a person responsible for delivering this transmission to the intended recipient, you are hereby notified that you must not read this transmission and that any disclosure, copying, printing, distribution or use of this transmission is strictly prohibited. If you have received this transmission in error, please immediately notify the sender by telephone or return email and delete the original transmission and its attachments without reading or saving in any manner.

# RE: Subaward NYBC to University of Minnesota PO NYB1001719 for Dr. Li

From:Walton, Theresa <TWalton@nybc.org>To:Anne Mockovak <a-mock@umn.edu>Cc:Brett Carlson <carls234@umn.edu>, Fang Li <lifang@umn.edu>, Du, Lanying<br/><LDu@nybc.org>, Ross, Deborah <DRoss2@nybc.org>Sent:May 14, 2019 1:50:48 PM CDTReceived:May 14, 2019 1:50:53 PM CDT

Hi Anne,

Just to clarify, \$184,600 (\$120,000 direct costs + \$64,600 indirect cost) was awarded in Year 1 which is \$200 less than the proposed budget. So using the base number in year 1 of \$184,600 it is 703.33 not the 903.33. If we were using the proposed budget and not the previously awarded amount in Year 1 then it would be 903.33.

Hope that helps.

Thanks, Theresa

From: Anne Mockovak <a-mock@umn.edu>
Sent: Tuesday, May 14, 2019 2:42 PM
To: Walton, Theresa <TWalton@nybc.org>
Cc: Brett Carlson <carls234@umn.edu>; Fang Li <lifang@umn.edu>; Du, Lanying <LDu@nybc.org>; Ross, Deborah
<DRoss2@nybc.org>
Subject: Re: Subaward NYBC to University of Minnesota PO NYB1001719 for Dr. Li

Theresa

183,896.67 is \$903.33 less than the original budget. I'm assuming the 703.33 was a typo. Let me know if that is not the case.

#### -Anne

Anne Mockovak Accountant Department of Veterinary and Biomedical Sciences 612.301.2143

### On Mon, May 13, 2019 at 2:55 PM Walton, Theresa <<u>TWalton@nybc.org</u>> wrote:

#### Good Afternoon,

We have received the NOA for grant # 5R01AI139092-02\_Year 2 for Dr. Lanying Du. The funding for year 2 has been reduced by \$703.33 at this time we have no knowledge if this will occur in years 3-5. In the meantime, please submit an updated budget and justification reflecting the slight reduction. I have provided the original proposed budget & Justification for Year 2 once received I can process an amendment for Year 2. Please also send a request for carryover funds from Year 1.

Please submit a budget for Year 2


\$183.896.67 (Direct & Indirect total)

<u>Year 1 Breakdown</u> \$184,600 (\$120,000 direct costs + \$64,600 indirect cost)

Please do not hesitate to let me know if you have any questions.

Thanks, Theresa R. Walton, MPA Manager, Grants & Contract Proposals

Office of Sponsored Programs New York Blood Center 310 East 67th Street New York, NY 10065 T: 212-570-3150 twalton@nybc.org



Donate Blood | Volunteer | Support NYBC

This email transmission and any documents, files or previous email messages attached to it may contain information that is confidential or legally privileged. If you are not the intended recipient or a person responsible for delivering this transmission to the intended recipient, you are hereby notified that you must not read this transmission and that any disclosure, copying, printing, distribution or use of this transmission is strictly prohibited. If you have received this transmission in error, please immediately notify the sender by telephone or return email and delete the original transmission and its attachments without reading or saving in any manner.

# Re: Subaward NYBC to University of Minnesota PO NYB1001719 for Dr. Li

From:Anne Mockovak <a-mock@umn.edu>To:Walton, Theresa <TWalton@nybc.org>Cc:Brett Carlson <carls234@umn.edu>, Fang Li <lifang@umn.edu>, Du, Lanying<br/><LDu@nybc.org>, Ross, Deborah <DRoss2@nybc.org>Sent:May 14, 2019 2:08:18 PM CDTReceived:May 14, 2019 2:08:32 PM CDT

That makes sense. I was working with the proposed budget.

### -Anne

Anne Mockovak Accountant Department of Veterinary and Biomedical Sciences 612.301.2143

On Tue, May 14, 2019 at 1:50 PM Walton, Theresa <<u>TWalton@nybc.org</u>> wrote:

Hi Anne,

Just to clarify, \$184,600 (\$120,000 direct costs + \$64,600 indirect cost) was awarded in Year 1 which is \$200 less than the proposed budget. So using the base number in year 1 of \$184,600 it is 703.33 not the 903.33. If we were using the proposed budget and not the previously awarded amount in Year 1 then it would be 903.33.

Hope that helps.

Thanks,

Theresa

From: Anne Mockovak <a-mock@umn.edu>
Sent: Tuesday, May 14, 2019 2:42 PM
To: Walton, Theresa <<u>TWalton@nybc.org</u>>
Cc: Brett Carlson <<u>carls234@umn.edu</u>>; Fang Li <<u>lifang@umn.edu</u>>; Du, Lanying <<u>LDu@nybc.org</u>>; Ross,
Deborah <<u>DRoss2@nybc.org</u>>
Subject: Re: Subaward NYBC to University of Minnesota PO NYB1001719 for Dr. Li

183,896.67 is \$903.33 less than the original budget. I'm assuming the 703.33 was a typo. Let me know if that is not the case.

-Anne

Anne Mockovak

Accountant

Department of Veterinary and Biomedical Sciences 612.301.2143

On Mon, May 13, 2019 at 2:55 PM Walton, Theresa <<u>TWalton@nybc.org</u>> wrote:

Good Afternoon,

We have received the NOA for grant # 5R01AI139092-02\_Year 2 for Dr. Lanying Du. The funding for year 2 has been reduced by \$703.33 at this time we have no knowledge if this will occur in years 3-5. In the meantime, please submit an updated budget and justification reflecting the slight reduction. I have provided the original proposed budget & Justification for Year 2 once received I can process an amendment for Year 2. Please also send a request for carryover funds from Year 1.

### Please submit a budget for Year 2

\$183.896.67 (Direct & Indirect total)

### Year 1 Breakdown

\$184,600 (\$120,000 direct costs + \$64,600 indirect cost)

Please do not hesitate to let me know if you have any questions.

Thanks,

Theresa R. Walton, MPA

Manager, Grants & Contract Proposals

Office of Sponsored Programs


New York Blood Center

310 East 67th Street

New York, NY 10065

T: 212-570-3150


twalton@nybc.org



### LIFESAVING INNOVATION SINCE 1964







Donate Blood | Volunteer | Support NYBC

This email transmission and any documents, files or previous email messages attached to it may contain information that is confidential or legally privileged. If you are not the intended recipient or a person responsible for delivering this transmission to the intended recipient, you are hereby notified that you must not read this transmission and that any disclosure, copying, printing, distribution or use of this transmission is strictly prohibited. If you have received this transmission in error, please immediately notify the sender by telephone or return email and delete the original transmission and its attachments without reading or saving in any manner.

# RE: Subaward NYBC to University of Minnesota PO NYB1001719 for Dr. Li

From:	Walton, Theresa <twalton@nybc.org></twalton@nybc.org>
То:	Anne Mockovak <a-mock@umn.edu></a-mock@umn.edu>
Cc:	Brett Carlson <carls234@umn.edu>, Fang Li <lifang@umn.edu>, Du, Lanying <ldu@nybc.org>, Ross, Deborah <dross2@nybc.org></dross2@nybc.org></ldu@nybc.org></lifang@umn.edu></carls234@umn.edu>
Sent:	May 14, 2019 2:09:10 PM CDT
Received:	May 14, 2019 2:09:13 PM CDT

Sorry for the confusion.

From: Anne Mockovak <a-mock@umn.edu>
Sent: Tuesday, May 14, 2019 3:08 PM
To: Walton, Theresa <TWalton@nybc.org>
Cc: Brett Carlson <carls234@umn.edu>; Fang Li <lifang@umn.edu>; Du, Lanying <LDu@nybc.org>; Ross, Deborah
<DRoss2@nybc.org>
Subject: Re: Subaward NYBC to University of Minnesota PO NYB1001719 for Dr. Li

That makes sense. I was working with the proposed budget.

#### -Anne

Anne Mockovak Accountant Department of Veterinary and Biomedical Sciences 612.301.2143

On Tue, May 14, 2019 at 1:50 PM Walton, Theresa <<u>TWalton@nybc.org</u>> wrote:

Hi Anne,

Just to clarify, \$184,600 (\$120,000 direct costs + \$64,600 indirect cost) was awarded in Year 1 which is \$200 less than the proposed budget. So using the base number in year 1 of \$184,600 it is 703.33 not the 903.33. If we were using the proposed budget and not the previously awarded amount in Year 1 then it would be 903.33.

Hope that helps.

Thanks, Theresa

From: Anne Mockovak <<u>a-mock@umn.edu</u>>
Sent: Tuesday, May 14, 2019 2:42 PM
To: Walton, Theresa <<u>TWalton@nybc.org</u>>
Cc: Brett Carlson <<u>carls234@umn.edu</u>>; Fang Li <<u>lifang@umn.edu</u>>; Du, Lanying <<u>LDu@nybc.org</u>>; Ross, Deborah
<<u>DRoss2@nybc.org</u>>
Subject: Re: Subaward NYBC to University of Minnesota PO NYB1001719 for Dr. Li

Theresa

183,896.67 is \$903.33 less than the original budget. I'm assuming the 703.33 was a typo. Let me know if that is not the case.

-Anne

Anne Mockovak

Accountant Department of Veterinary and Biomedical Sciences 612.301.2143

On Mon, May 13, 2019 at 2:55 PM Walton, Theresa <<u>TWalton@nybc.org</u>> wrote:

Good Afternoon,

We have received the NOA for grant # 5R01AI139092-02\_Year 2 for Dr. Lanying Du. The funding for year 2 has been reduced by \$703.33 at this time we have no knowledge if this will occur in years 3-5. In the meantime, please submit an updated budget and justification reflecting the slight reduction. I have provided the original proposed budget & Justification for Year 2 once received I can process an amendment for Year 2. Please also send a request for carryover funds from Year 1.

#### Please submit a budget for Year 2

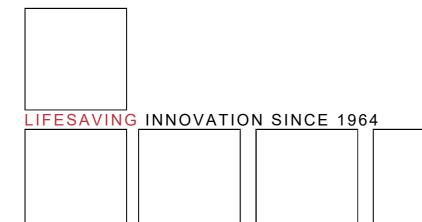
\$183.896.67 (Direct & Indirect total)


#### <u>Year 1 Breakdown</u> \$184,600 (\$120,000 direct costs + \$64,600 indirect cost)

Please do not hesitate to let me know if you have any questions.

Thanks, Theresa R. Walton, MPA Manager, Grants & Contract Proposals

Office of Sponsored Programs New York Blood Center 310 East 67th Street New York, NY 10065 T: 212-570-3150 twalton@nybc.org





Donate Blood | Volunteer | Support NYBC

This email transmission and any documents, files or previous email messages attached to it may contain information that is confidential or legally privileged. If you are not the intended recipient or a person responsible for delivering this transmission to the intended recipient, you are hereby notified that you must not read this transmission and that any disclosure, copying, printing, distribution or use of this transmission is strictly prohibited. If you have received this transmission in error, please immediately notify the sender by telephone or return email and delete the original transmission and its attachments without reading or saving in any manner.

# Re: Subaward NYBC to University of Minnesota PO NYB1001719 for Dr. Li

From:	Anne Mockovak <a-mock@umn.edu></a-mock@umn.edu>
To:	Walton, Theresa <twalton@nybc.org></twalton@nybc.org>
Cc:	Brett Carlson <carls234@umn.edu>, Fang Li <lifang@umn.edu>, Du, Lanying <ldu@nybc.org>, Ross, Deborah <dross2@nybc.org></dross2@nybc.org></ldu@nybc.org></lifang@umn.edu></carls234@umn.edu>
Sent:	May 14, 2019 2:10:30 PM CDT
Received:	May 14, 2019 2:10:45 PM CDT
Attachments:	NYBC-RR_Subaward Budget Year 2-Final.pdf

Here is the revised budget and justification. I'll work with Dr. Li to prepare a carry forward letter.

#### -Anne

Anne Mockovak Accountant Department of Veterinary and Biomedical Sciences 612.301.2143

On Tue, May 14, 2019 at 2:09 PM Walton, Theresa <<u>TWalton@nybc.org</u>> wrote:

### Sorry for the confusion.

From: Anne Mockovak <<u>a-mock@umn.edu</u>>
Sent: Tuesday, May 14, 2019 3:08 PM
To: Walton, Theresa <<u>TWalton@nybc.org</u>>
Cc: Brett Carlson <<u>carls234@umn.edu</u>>; Fang Li <<u>lifang@umn.edu</u>>; Du, Lanying <<u>LDu@nybc.org</u>>; Ross,
Deborah <<u>DRoss2@nybc.org</u>>
Subject: Re: Subaward NYBC to University of Minnesota PO NYB1001719 for Dr. Li

That makes sense. I was working with the proposed budget.

-Anne

Anne Mockovak

Accountant

Department of Veterinary and Biomedical Sciences 612.301.2143 On Tue, May 14, 2019 at 1:50 PM Walton, Theresa <<u>TWalton@nybc.org</u>> wrote:

Hi Anne,

Just to clarify, \$184,600 (\$120,000 direct costs + \$64,600 indirect cost) was awarded in Year 1 which is \$200 less than the proposed budget. So using the base number in year 1 of \$184,600 it is 703.33 not the 903.33. If we were using the proposed budget and not the previously awarded amount in Year 1 then it would be 903.33.

Hope that helps.

Thanks,

Theresa

From: Anne Mockovak <a-mock@umn.edu>
Sent: Tuesday, May 14, 2019 2:42 PM
To: Walton, Theresa <TWalton@nybc.org>
Cc: Brett Carlson <carls234@umn.edu>; Fang Li lifang@umn.edu>; Du, Lanying <LDu@nybc.org>;
Ross, Deborah <DRoss2@nybc.org>
Subject: Re: Subaward NYBC to University of Minnesota PO NYB1001719 for Dr. Li

Theresa

183,896.67 is \$903.33 less than the original budget. I'm assuming the 703.33 was a typo. Let me know if that is not the case.

-Anne

Anne Mockovak

Accountant

Department of Veterinary and Biomedical Sciences 612.301.2143 On Mon, May 13, 2019 at 2:55 PM Walton, Theresa <<u>TWalton@nybc.org</u>> wrote:

Good Afternoon,

We have received the NOA for grant # 5R01AI139092-02\_Year 2 for Dr. Lanying Du. The funding for year 2 has been reduced by \$703.33 at this time we have no knowledge if this will occur in years 3-5. In the meantime, please submit an updated budget and justification reflecting the slight reduction. I have provided the original proposed budget & Justification for Year 2 once received I can process an amendment for Year 2. Please also send a request for carryover funds from Year 1.

## Please submit a budget for Year 2

\$183.896.67 (Direct & Indirect total)

## Year 1 Breakdown

\$184,600 (\$120,000 direct costs + \$64,600 indirect cost)

Please do not hesitate to let me know if you have any questions.

Thanks,

Theresa R. Walton, MPA

Manager, Grants & Contract Proposals

Office of Sponsored Programs


New York Blood Center

310 East 67th Street

New York, NY 10065

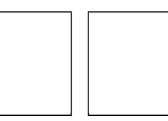
T: 212-570-3150

twalton@nybc.org



## LIFESAVING INNOVATION SINCE 1964







#### Donate Blood | Volunteer | Support NYBC

This email transmission and any documents, files or previous email messages attached to it may contain information that is confidential or legally privileged. If you are not the intended recipient or a person responsible for delivering this transmission to the intended recipient, you are hereby notified that you must not read this transmission and that any disclosure, copying, printing, distribution or use of this transmission is strictly prohibited. If you have received this transmission in error, please immediately notify the sender by telephone or return email and delete the original transmission and its attachments without reading or saving in any manner.

## 1. NYBC-RR\_Subaward Budget Year 2-Final.pdf

Type:application/pdfSize:112 KB (115,025 bytes)

#### RESEARCH & RELATED BUDGET - Budget Period 1

ORG	ANIZATIO	ONAL DUNS:	5559179960	000 <b>En</b>	ter name of Orga	nization:	Regent	s of th	e Univer	sity o	f Minnesota		
Budg	jet Type:	Project	X Subawa	rd/Consortium		E	Budget F	Period: 1	Sta	art Date	: 07/01/2019	End Date: 06/30/2020	0
A. Se	nior/Key	Person											
Pre	əfix	First	Middle	Last	Suffix	Base \$	Salary (\$)	) Ca	Months I. Acad.	Sum.	Requested Salary (\$)	Fringe Benefits (\$)	Funds Requested (\$)
		Fang		Li			130,000	0.00 1.	20		13,000	4,355.00	17,355.00
Pro	oject Role:	PD/PI											
	her Pers	r Key Persons: l										ons in the attached file	17,355.00
	mber of sonnel	Project	Role			,		/lonths Acad.	Sum.		equested Salary (\$)	Fringe Benefits (\$)	Funds Requested (\$)
	1	Post Doctoral	Associates			1	12.00				47,476.00	10,160.00	57,636.00
		Graduate Stud	lents										
		Undergraduate	e Students										
		Secretarial/Cle	erical										

1 Total Number Other Personnel

Total Other Personnel57,636.00Total Salary, Wages and Fringe Benefits (A+B)74,991.00

## C. Equipment Description

Lis	t items and dollar amount for each item exceeding \$5,000	
	Equipment item	Funds Requested (\$)
Ade	ditional Equipment: Add Attachment Delete Attac	hment View Attachment
	Total funds requested for all equipment listed in the attached file	
	Total Equipment	
D.	Travel	Funds Requested (\$)
1.	Domestic Travel Costs (Incl. Canada, Mexico and U.S. Possessions)	2,000.00
2.	Foreign Travel Costs	
	Total Travel Cost	2,000.00
Е.	Participant/Trainee Support Costs	Funds Requested (\$)
1.	Tuition/Fees/Health Insurance	
2.	Stipends	
3.	Travel	
4.	Subsistence	

<b>T</b> .					
5.	Other				

	Number of Participants/Trainees
--	---------------------------------

Total Participant/Trainee Support Costs

F. Other Direct Cos	sts			Funds Requested (\$)
1. Materials and Sup	plies			37,422.42
2. Publication Costs				2,000.00
3. Consultant Service	es			
4. ADP/Computer Se	ervices			
5. Subawards/Consc	ortium/Contractual Costs			
6. Equipment or Fac	ility Rental/User Fees			3,000.00
7. Alterations and Re	enovations			
8.				
9.				
10.				
			Total Other Direct Costs	42,422.42
G. Direct Costs				Funds Requested (\$)
		Total Di	rect Costs (A thru F)	119,413.42
H. Indirect Costs				
n. mullect costs				
Indirect Cost Type		Indirect Cost Rate (%)	Indirect Cost Base (\$)	Funds Requested (\$)
MTDC		54.00	119,413.42	64,483.25
				[]
			Total Indirect Costs	64,483.25
Cognizant Federal Agen (Agency Name, POC Name,		tion - Central States	. Contact: Arif Karim	P·(214)767-3600
POC Phone Number)		offen constat states		/ 1. (211) / 0/ 0000
I. Total Direct and I	ndirect Costs			Funds Requested (\$)
	Total Dire	ct and Indirect Institu	itional Costs (G + H)	183,896.67
J. Fee				Funda Deguasted (*)
5.166				Funds Requested (\$)
K. Budget Justifica	tion			
(Only attach one file.)	R01-budget-justification-Li-2	Add Attach	ment Delete Attachme	ent View Attachment

#### **Budget justification**

#### **Personnel Justification**

Fang Li, PhD, Principal Investigator (1.2 calendar months), 10% effort, will be responsible for laboratory management and supervision of the projects, including experimental design, execution, data analysis, and write-up.

One Postdoctoral Scientist (To be named) (12.00 calendar months), 100% effort, will be responsible for the designs, preparations, and biochemical and structural studies of coronavirus RBD vaccines (wild type or mutants).

#### **Research Supplies Justification**

Research supplies will include reagents for molecular biology, insect and mammalian cell culture, protein expression and purification, protein-protein binding assays, pseudovirus entry assays, and protein crystallography. More specifically, these reagents will include cloning enzymes, restriction enzymes, plasmid purification kits, DNA retraction kits, DNA transfection reagents, insect cells, insect cell culture media, mammalian cells, mammalian cell culture media, protein purification columns, Biacore chips, crystallization kits and plates, and crystal freezing tools.

#### Travel

For the PI and the postdoctoral scientist, on average there will be two trips to National synchrotron laboratories for X-ray data collection, and one trip to a national conference per year.

#### Publication

On average three publications will be expected per year.

#### Communications

Fax, long distance phone call, and shipping of experimental materials to collaborators.

#### Equipment maintenance

Purchase of service contracts for equipments such as AKTA purification system, centrifuges, plate readers, and insect cell shaker/incubators.

#### Lab service fees

Use of services from several on-campus labs, such as the electron microscopy lab, robot crystallization lab, mass spectrometry lab, and protein sequencing lab.

## RE: Subaward NYBC to University of Minnesota PO NYB1001719 for Dr. Li

From:Walton, Theresa <TWalton@nybc.org>To:Anne Mockovak <a-mock@umn.edu>Cc:Brett Carlson <carls234@umn.edu>, Fang Li <lifang@umn.edu>, Du, Lanying<br/><LDu@nybc.org>, Ross, Deborah <DRoss2@nybc.org>Sent:May 14, 2019 2:11:47 PM CDTReceived:May 14, 2019 2:11:51 PM CDT

Great, thanks!

From: Anne Mockovak <a-mock@umn.edu>
Sent: Tuesday, May 14, 2019 3:11 PM
To: Walton, Theresa <TWalton@nybc.org>
Cc: Brett Carlson <carls234@umn.edu>; Fang Li <lifang@umn.edu>; Du, Lanying <LDu@nybc.org>; Ross, Deborah
<DRoss2@nybc.org>
Subject: Re: Subaward NYBC to University of Minnesota PO NYB1001719 for Dr. Li

Here is the revised budget and justification. I'll work with Dr. Li to prepare a carry forward letter.

#### -Anne

Anne Mockovak Accountant Department of Veterinary and Biomedical Sciences 612.301.2143

On Tue, May 14, 2019 at 2:09 PM Walton, Theresa <<u>TWalton@nybc.org</u>> wrote:

#### Sorry for the confusion.

From: Anne Mockovak <<u>a-mock@umn.edu</u>>
Sent: Tuesday, May 14, 2019 3:08 PM
To: Walton, Theresa <<u>TWalton@nybc.org</u>>
Cc: Brett Carlson <<u>carls234@umn.edu</u>>; Fang Li <<u>lifang@umn.edu</u>>; Du, Lanying <<u>LDu@nybc.org</u>>; Ross, Deborah
<<u>DRoss2@nybc.org</u>>
Subject: Re: Subaward NYBC to University of Minnesota PO NYB1001719 for Dr. Li

#### That makes sense. I was working with the proposed budget.

#### -Anne

Anne Mockovak Accountant Department of Veterinary and Biomedical Sciences 612.301.2143

On Tue, May 14, 2019 at 1:50 PM Walton, Theresa <<u>TWalton@nybc.org</u>> wrote:

Hi Anne,

Just to clarify, \$184,600 (\$120,000 direct costs + \$64,600 indirect cost) was awarded in Year 1 which is \$200 less than the proposed budget. So using the base number in year 1 of \$184,600 it is 703.33 not the 903.33. If we were using the proposed budget and not the previously awarded amount in Year 1 then it would be 903.33.

Hope that helps.

Thanks, Theresa

From: Anne Mockovak <a-mock@umn.edu Sent: Tuesday, May 14, 2019 2:42 PM To: Walton, Theresa <<u>TWalton@nybc.org</u>> Cc: Brett Carlson <<u>carls234@umn.edu</u>>; Fang Li <<u>lifang@umn.edu</u>>; Du, Lanying <<u>LDu@nybc.org</u>>; Ross, Deborah <<u>DRoss2@nybc.org</u>> Subject: Re: Subaward NYBC to University of Minnesota PO NYB1001719 for Dr. Li

#### Theresa

183,896.67 is \$903.33 less than the original budget. I'm assuming the 703.33 was a typo. Let me know if that is not the case.

#### -Anne

Anne Mockovak Accountant Department of Veterinary and Biomedical Sciences 612.301.2143

#### On Mon, May 13, 2019 at 2:55 PM Walton, Theresa <<u>TWalton@nybc.org</u>> wrote:

Good Afternoon,

We have received the NOA for grant # 5R01AI139092-02\_Year 2 for Dr. Lanying Du. The funding for year 2 has been reduced by \$703.33 at this time we have no knowledge if this will occur in years 3-5. In the meantime, please submit an updated budget and justification reflecting the slight reduction. I have provided the original proposed budget & Justification for Year 2 once received I can process an amendment for Year 2. Please also send a request for carryover funds from Year 1.

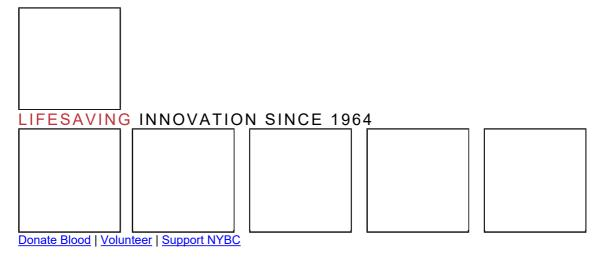
Please submit a budget for Year 2 \$183.896.67 (Direct & Indirect total)

<u>Year 1 Breakdown</u> \$184,600 (\$120,000 direct costs + \$64,600 indirect cost)

Please do not hesitate to let me know if you have any questions.

Thanks, Theresa R. Walton, MPA Manager, Grants & Contract Proposals

Office of Sponsored Programs New York Blood Center 310 East 67th Street New York, NY 10065 T: 212-570-3150 twalton@nybc.org



This email transmission and any documents, files or previous email messages attached to it may contain information that is confidential or legally privileged. If you are not the intended recipient or a person responsible for delivering this transmission to the intended recipient, you are hereby notified that you must not read this transmission and that any disclosure, copying, printing, distribution or use of this transmission is strictly prohibited. If you have received this transmission in error, please immediately notify the sender by telephone or return email and delete the original transmission and its attachments without reading or saving in any manner.

# RE: Request for PA-19-056 Submission; Dr. Lanying Du

From:Walton, Theresa <TWalton@nybc.org>To:Fang Li <lifang@umn.edu>, Melissa Dargay <mdargay@umn.edu>Cc:Du, Lanying <LDu@nybc.org>Sent:May 16, 2019 7:44:57 AM CDTReceived:May 16, 2019 7:45:02 AM CDT

Good Morning,

We wanted to inform you that the title has change to "Novel nanobodies targeting highly pathogenic human coronaviruses" for Dr. Du's R01 Proposal. Please be sure to update the title on your Letter of Intent, etc.

Thanks, Theresa R. Walton, MPA Manager, Grants & Contract Proposals

Office of Sponsored Programs New York Blood Center 310 East 67th Street New York, NY 10065 T: 212-570-3150 twalton@nybc.org

From: Walton, Theresa
Sent: Wednesday, May 08, 2019 12:51 PM
To: Fang Li fang@umn.edu>; Melissa Dargay <mdargay@umn.edu>
Cc: Du, Lanying <LDu@nybc.org>; Greene, Barry <BGreene@nybc.org>
Subject: Request for PA-19-056 Submission; Dr. Lanying Du
Importance: High

Good Afternoon Dr. Li,

I am assisting Dr. Lanying Du who will be submitting a NIH R01 proposal entitled "Development of novel nanobodies targeting highly pathogenic human coronaviruses" in response to funding announcement PA-19-056 for the June 5, 2019 deadline. As a result, we are requesting the list of documents below for this collaborative effort by **Monday, May 20, 2019** to complete our internal review process. The list of documents and other pertinent information is listed on the attached NYBC subcontract information form.

Please send ALL the following applicable forms and documents:

- Statement of Work (covering subcontractor's portion of the work only)
- Letter of Support/Collaboration (addressed to the Principal Investigator at NYBC if applicable)
- Biosketch for all Key Personnel (Please use the latest NIH form—expiring 03/31/2020)
- Key Personnel form & all site locations (attached)
- Facilities and Other Resources \*
- Equipment \*
- \*\* SF424 R&R Budget (use template attached)
- Budget Justification
- F&A Rate Agreement
- Letter of Intent -- a signed by the Authorized Institutional Official

Items marked with an asterisk should be sent by email in Word (\*.doc) format to the NYBC contact person identified above as soon as they are in final form. Please send the finalized budget information (marked

with double asterisk) as soon as possible using the template provided by the NYBC deadline indicated above.

Please do not hesitate to let me know if you have any questions.

Thanks, Theresa R. Walton, MPA Manager, Grants & Contract Proposals

Office of Sponsored Programs New York Blood Center 310 East 67th Street New York, NY 10065 T: 212-570-3150 twalton@nybc.org

## LIFESAVING INNOVATION SINCE 1964

#### Donate Blood | Volunteer | Support NYBC

This email transmission and any documents, files or previous email messages attached to it may contain information that is confidential or legally privileged. If you are not the intended recipient or a person responsible for delivering this transmission to the intended recipient, you are hereby notified that you must not read this transmission and that any disclosure, copying, printing, distribution or use of this transmission is strictly prohibited. If you have received this transmission in error, please immediately notify the sender by telephone or return email and delete the original transmission and its attachments without reading or saving in any manner.

## **RE: Collaboration on ZIKV studies**

From:	Du, Lanying <ldu@nybc.org></ldu@nybc.org>
То:	Matthew Aliota <mtaliota@umn.edu></mtaliota@umn.edu>
Cc:	Fang Li <lifang@umn.edu></lifang@umn.edu>
Sent:	May 21, 2019 11:18:04 AM CDT
Received:	May 21, 2019 11:18:09 AM CDT

Hi Matt,

I just saw the neutralizing data for these groups. Basically, the protection is

#### Understanding why proteins containing these

would be interesting. That's why I thought of substituting the You have expertise in this field, and may decide if this is feasible to do.

in

Best regards, Lanying

From: Matthew Aliota <mtaliota@umn.edu>
Sent: Thursday, May 16, 2019 9:08 AM
To: Du, Lanying <LDu@nybc.org>
Cc: Fang Li fang@umn.edu>
Subject: RE: Collaboration on ZIKV studies

Dear Lanying,

 Thanks for sharing the challenge data. Did you look at a failure
 in these animals before challenge? Is it simply

 a failure
 ? I am just trying to fully

 understand the overall scientific premise and hypothesis for why you

Regards, Matt

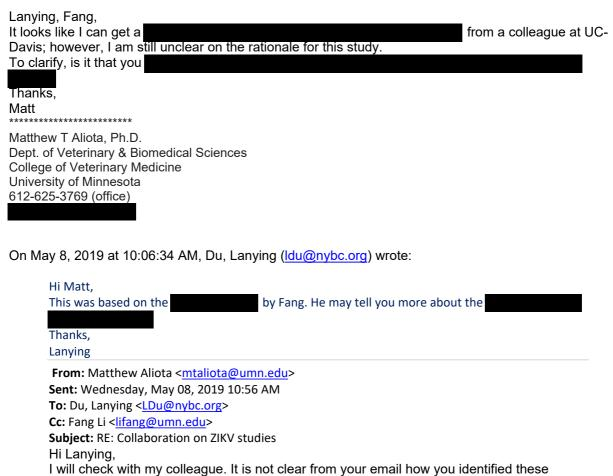
\*\*\*\*

Matthew T Aliota, Ph.D. Dept. of Veterinary & Biomedical Sciences College of Veterinary Medicine University of Minnesota 612-625-3769 (office)

On May 13, 2019 at 4:49:15 PM, Du, Lanying (Idu@nybc.org) wrote:

Hi Matt, That's great you will be able to get the Yes. We introduced
I am attaching challenge results for these mutations for your reference. The idea is to test whether the Best,
Lanying

To: Du, Lanying <<u>LDu@nybc.org</u>> Cc: Fang Li <<u>lifang@umn.edu</u>> Subject: RE: Collaboration on ZIKV studies



and tested them to

Thanks, Matt Matthew T Aliota, Ph.D. Dept. of Veterinary & Biomedical Sciences College of Veterinary Medicine University of Minnesota 612-625-3769 (office)

On May 7, 2019 at 10:55:15 AM, Du, Lanying (Idu@nybc.org) wrote:

Hi Matt, Thanks for the information. We don't have the . Will this work for you? If not, we could either It would be good to complete this work in the shortest time (months?) if possible. Best regards, Lanying From: Matthew Aliota <<u>mtaliota@umn.edu</u>> Sent: Monday, May 06, 2019 9:18 AM To: Du, Lanying <LDu@nybc.org> Cc: Fang Li <<u>lifang@umn.edu</u>> Subject: Re: Collaboration on ZIKV studies Dear Lanying, Thank you for the note. I would be happy to collaborate but from the attached file it looks like you are working with ZIKV strain SPH 2015. My infectious

# RE: Proposal Submission: PRF 985967 Li NYBC

From:	Walton, Theresa <twalton@nybc.org></twalton@nybc.org>
To:	Brett Carlson <carls234@umn.edu></carls234@umn.edu>
Cc:	Fang Li-5 <lifang@umn.edu>, Melissa J Dargay (mdargay) <mdargay@umn.edu>, Du, Lanying <ldu@nybc.org></ldu@nybc.org></mdargay@umn.edu></lifang@umn.edu>
Sent:	May 22, 2019 10:28:44 AM CDT
Received:	May 22, 2019 10:28:47 AM CDT

Hi Brett,

The budget period of the Cover letter/ Letter of Intent does not match the proposed project period 07/01/2020 - 06/30/2025. Can you also address the letter to the Business Official his information is below.

Barry A. Greene MPA Vice President, Chief Administrative Officer New York Blood Center 310 East 67th Street New York, NY 10065

I will change the budget period on the Research & Related budget from our end.

Thanks, Theresa R. Walton, MPA Manager, Grants & Contract Proposals

Office of Sponsored Programs New York Blood Center 310 East 67th Street New York, NY 10065 T: 212-570-3150 twalton@nybc.org

-----Original Message-----From: Brett Carlson <carls234@umn.edu> Sent: Thursday, May 16, 2019 2:46 PM To: Walton, Theresa <TWalton@nybc.org> Cc: Fang Li-5 <lifang@umn.edu>; Melissa J Dargay (mdargay) <mdargay@umn.edu> Subject: Proposal Submission: PRF 985967 Li NYBC

Title:Novel nanobodies targeting highly pathogenic human coronaviruses UMN PI: Fang Li

Ms. Walton,

Attached is a proposal for the above referenced project. It has been institutionally endorsed on behalf of the Regents of the University of Minnesota.

If you have programmatic questions, please contact the Principal Investigator. If you have administrative questions, please contact me.

Thank you,

Brett

---

Brett Carlson Sr. Grant & Contract Administrator University of Minnesota Office of Sponsored Projects Administration 450 McNamara Alumni Center 200 Oak Street SE Minneapolis, MN 55455 Phone: 612-626-7441 Fax: 612-624-4843

[New York Blood Center]<http://www.nybc.org> LIFESAVING INNOVATION SINCE 1964 [NYBC Facebook]<https://www.facebook.com/newyorkbloodcenter> [NYBC Twitter] <https://twitter.com/NYBloodCenter> [NYBC Instagram] <https://instagram.com/newyorkbloodcenter/> [NYBC YouTube] <https://www.youtube.com/user/NewYorkBloodCenter> [NYBC LinkedIn] <https://www.linkedin.com/company/new-york-blood-center> Donate Blood<https://www.nybc.org/donate-blood/> | Volunteer<https://nybc.org/support-us/volunteer-nybc/> | Support NYBC<https://www.nybc.org/support-us/make-financial-contribution/>

This email transmission and any documents, files or previous email messages attached to it may contain information that is confidential or legally privileged. If you are not the intended recipient or a person responsible for delivering this transmission to the intended recipient, you are hereby notified that you must not read this transmission and that any disclosure, copying, printing, distribution or use of this transmission is strictly prohibited. If you have received this transmission in error, please immediately notify the sender by telephone or return email and delete the original transmission and its attachments without reading or saving in any manner.

## Re: Proposal Submission: PRF 985967 Li NYBC

From:	Brett Carlson <carls234@umn.edu></carls234@umn.edu>
To:	Walton, Theresa <twalton@nybc.org></twalton@nybc.org>
Cc:	Fang Li-5 <lifang@umn.edu>, Melissa J Dargay (mdargay) <mdargay@umn.edu>, Du, Lanying <ldu@nybc.org></ldu@nybc.org></mdargay@umn.edu></lifang@umn.edu>
Sent:	May 22, 2019 2:33:09 PM CDT
Received:	May 22, 2019 2:33:13 PM CDT
Attachments:	Fang Li Cover Letter NYBC revised.pdf

Hi Theresa,

#### Attached is the revised letter.

Thank you,

#### Brett

```
Brett Carlson
Sr. Grant & Contract Administrator
University of Minnesota
Office of Sponsored Projects Administration
450 McNamara Alumni Center
200 Oak Street SE
Minneapolis, MN 55455
Phone: 612-626-7441
Fax: 612-624-4843
```

#### On 5/22/2019 10:28 AM, Walton, Theresa wrote:

Hi Brett,

The budget period of the Cover letter/ Letter of Intent does not match the proposed project period 07/01/2020 - 06/30/2025. Can you also address the letter to the Business Official his information is below.

Barry A. Greene MPA Vice President, Chief Administrative Officer New York Blood Center 310 East 67th Street New York, NY 10065

I will change the budget period on the Research & Related budget from our end.

Thanks, Theresa R. Walton, MPA Manager, Grants & Contract Proposals

Office of Sponsored Programs New York Blood Center 310 East 67th Street New York, NY 10065 T: 212-570-3150 twalton@nybc.org

-----Original Message-----From: Brett Carlson <<u>carls234@umn.edu></u> Sent: Thursday, May 16, 2019 2:46 PM To: Walton, Theresa <<u>TWalton@nybc.org></u> Cc: Fang Li-5 <<u>lifang@umn.edu></u>; Melissa J Dargay (mdargay) <<u><mdargay@umn.edu></u> Subject: Proposal Submission: PRF 985967 Li NYBC Title:Novel nanobodies targeting highly pathogenic human coronaviruses UMN PI: Fang Li

Ms. Walton,

Attached is a proposal for the above referenced project. It has been institutionally endorsed on behalf of the Regents of the University of Minnesota.

If you have programmatic questions, please contact the Principal Investigator. If you have administrative questions, please contact me.

Thank you,

Brett

\_\_

Brett Carlson Sr. Grant & Contract Administrator University of Minnesota Office of Sponsored Projects Administration 450 McNamara Alumni Center 200 Oak Street SE Minneapolis, MN 55455 Phone: 612-626-7441 Fax: 612-624-4843

[New York Blood Center]<http://www.nybc.org> LIFESAVING INNOVATION SINCE 1964 [NYBC Facebook]<https://www.facebook.com/newyorkbloodcenter> [NYBC Twitter] <https://twitter.com/NYBloodCenter> [NYBC Instagram] <https://instagram.com/newyorkbloodcenter/> [NYBC YouTube] <https://www.youtube.com/user/NewYorkBloodCenter> [NYBC YouTube] <https://www.linkedin.com/company/new-york-blood-center> Donate Blood<https://www.nybc.org/donate-blood/> | Volunteer<https://nybc.org/support-us/volunteer-nybc/> | Support NYBC<https://www.nybc.org/support-us/make-financial-contribution/>

This email transmission and any documents, files or previous email messages attached to it may contain information that is confidential or legally privileged. If you are not the intended recipient or a person responsible for delivering this transmission to the intended recipient, you are hereby notified that you must not read this transmission and that any disclosure, copying, printing, distribution or use of this transmission is strictly prohibited. If you have received this transmission in error, please immediately notify the sender by telephone or return email and delete the original transmission and its attachments without reading or saving in any manner.

## 1. Fang Li Cover Letter NYBC revised.pdf

Type:application/pdfSize:151 KB (155,041 bytes)

## UNIVERSITY OF MINNESOTA

Twin Cities Campus

Office of Sponsored Projects Administration

450 McNamara Alumni Center 200 Oak Street S.E. Minneapolis, MN 55455 Office: 612-624-5599 Fax: 612-624-4843

May 22, 2019

Barry A. Greene MPA Vice President, Chief Administrative Officer New York Blood Center 310 East 67<sup>th</sup> Street New York, NY 10065

Title: Novel nanobodies targeting highly pathogenic human coronaviruses

Dear Mr. Greene:

A proposal for the above referenced program is hereby submitted on behalf of Dr. Fang Li at the University of Minnesota for the period 7/1/20-6/30/25 with a total budget of \$1,378,335. The proposal has been administratively reviewed and approved on behalf of the Regents of the University of Minnesota.

Questions involving programmatic concerns should be directed to the Principal Investigator. If you have fiscal or contractual questions, please contact me at 612/626-7441.

Sincerely,

Brett Carlson Sr. Grant & Contract Administrator

Enclosure

## **Driven to Discover**

## Re: Proposal Submission: PRF 985967 Li NYBC

From:Melissa Dargay <mdargay@umn.edu>To:Brett Carlson <carls234@umn.edu>Cc:Walton, Theresa <TWalton@nybc.org>, Fang Li-5 <lifang@umn.edu>, Du,<br/>Lanying <LDu@nybc.org>Sent:May 22, 2019 2:33:56 PM CDTReceived:May 22, 2019 2:34:35 PM CDT

Thank you!

Melissa J Dargay Administrative Director, Department of Veterinary and Biomedical Sciences College of Veterinary Medicine

301 Veterinary Science Building 1971 Commonwealth Avenue Saint Paul, MN 55108 (o): 612-301-1234

Intent to Submit a Grant Form: z.umn.edu/cvmintenttosubmit

On Wed, May 22, 2019 at 2:33 PM Brett Carlson <<u>carls234@umn.edu</u>> wrote: Hi Theresa,

Attached is the revised letter.

Thank you,

Brett

```
Brett Carlson
Sr. Grant & Contract Administrator
University of Minnesota
Office of Sponsored Projects Administration
450 McNamara Alumni Center
200 Oak Street SE
Minneapolis, MN 55455
Phone: 612-626-7441
Fax: 612-624-4843
```

#### On 5/22/2019 10:28 AM, Walton, Theresa wrote:

Hi Brett,

The budget period of the Cover letter/ Letter of Intent does not match the proposed project period 07/01/2020 - 06/30/2025. Can you also address the letter to the Business Official his information is below.

Barry A. Greene MPA Vice President, Chief Administrative Officer New York Blood Center 310 East 67th Street New York, NY 10065 I will change the budget period on the Research & Related budget from our end.

Thanks, Theresa R. Walton, MPA Manager, Grants & Contract Proposals

Office of Sponsored Programs New York Blood Center 310 East 67th Street New York, NY 10065 T: 212-570-3150 twalton@nybc.org

-----Original Message-----From: Brett Carlson <<u>carls234@umn.edu></u> Sent: Thursday, May 16, 2019 2:46 PM To: Walton, Theresa <<u>TWalton@nybc.org></u> Cc: Fang Li-5 <<u>lifang@umn.edu></u>; Melissa J Dargay (mdargay) <<u>mdargay@umn.edu></u> Subject: Proposal Submission: PRF 985967 Li NYBC

Title:Novel nanobodies targeting highly pathogenic human coronaviruses UMN PI: Fang Li

Ms. Walton,

Attached is a proposal for the above referenced project. It has been institutionally endorsed on behalf of the Regents of the University of Minnesota.

If you have programmatic questions, please contact the Principal Investigator. If you have administrative questions, please contact me.

Thank you,

Brett

Brett Carlson Sr. Grant & Contract Administrator University of Minnesota Office of Sponsored Projects Administration 450 McNamara Alumni Center 200 Oak Street SE Minneapolis, MN 55455 Phone: 612-626-7441 Fax: 612-624-4843

[New York Blood Center]<http://www.nybc.org> LIFESAVING INNOVATION SINCE 1964 [NYBC Facebook]<https://www.facebook.com/newyorkbloodcenter> [NYBC Twitter] <https://twitter.com/NYBloodCenter> [NYBC Instagram] <https://instagram.com/newyorkbloodcenter/> [NYBC YouTube] <https://www.youtube.com/user/NewYorkBloodCenter> [NYBC LinkedIn] <https://www.linkedin.com/company/new-york-blood-center> Donate Blood<https://www.nybc.org/donate-blood/> |
Volunteer<https://nybc.org/support-us/volunteer-nybc/> | Support
NYBC<https://www.nybc.org/support-us/make-financial-contribution/>

This email transmission and any documents, files or previous email messages attached to it may contain information that is confidential or legally privileged. If you are not the intended recipient or a person responsible for delivering this transmission to the intended recipient, you are hereby notified that you must not read this transmission and that any disclosure, copying, printing, distribution or use of this transmission is strictly prohibited. If you have received this transmission in error, please immediately notify the sender by telephone or return email and delete the original transmission and its attachments without reading or saving in any manner.

## Re: Proposal Submission: PRF 985967 Li NYBC

From Fang Li <lifang@umn.edu>

To:Brett Carlson <carls234@umn.edu>Cc:Walton, Theresa <TWalton@nybc.org>, Melissa J Dargay (mdargay)<br/><mdargay@umn.edu>, Du, Lanying <LDu@nybc.org>Sent:May 23, 2019 4:43:34 PM CDT

Thanks!

On Wed, May 22, 2019 at 2:33 PM Brett Carlson <<u>carls234@umn.edu</u>> wrote: Hi Theresa,

Attached is the revised letter.

Thank you,

Brett

```
Brett Carlson
Sr. Grant & Contract Administrator
University of Minnesota
Office of Sponsored Projects Administration
450 McNamara Alumni Center
200 Oak Street SE
Minneapolis, MN 55455
Phone: 612-626-7441
Fax: 612-624-4843
```

On 5/22/2019 10:28 AM, Walton, Theresa wrote:

Hi Brett,

The budget period of the Cover letter/ Letter of Intent does not match the proposed project period 07/01/2020 - 06/30/2025. Can you also address the letter to the Business Official his information is below.

Barry A. Greene MPA Vice President, Chief Administrative Officer New York Blood Center 310 East 67th Street New York, NY 10065

I will change the budget period on the Research & Related budget from our end.

Thanks, Theresa R. Walton, MPA Manager, Grants & Contract Proposals

Office of Sponsored Programs New York Blood Center 310 East 67th Street New York, NY 10065 T: 212-570-3150 twalton@nybc.org

-----Original Message-----From: Brett Carlson <<u>Carls234@umn.edu></u> Sent: Thursday, May 16, 2019 2:46 PM To: Walton, Theresa <<u>TWalton@nybc.org></u>

Cc: Fang Li-5 <lifang@umn.edu>; Melissa J Dargay (mdargay) <mdargay@umn.edu> Subject: Proposal Submission: PRF 985967 Li NYBC Title:Novel nanobodies targeting highly pathogenic human coronaviruses UMN PI: Fang Li Ms. Walton, Attached is a proposal for the above referenced project. It has been institutionally endorsed on behalf of the Regents of the University of Minnesota. If you have programmatic questions, please contact the Principal Investigator. If you have administrative questions, please contact me. Thank you, Brett Brett Carlson Sr. Grant & Contract Administrator University of Minnesota Office of Sponsored Projects Administration 450 McNamara Alumni Center 200 Oak Street SE Minneapolis, MN 55455 Phone: 612-626-7441 Fax: 612-624-4843

[New York Blood Center]<http://www.nybc.org> LIFESAVING INNOVATION SINCE 1964 [NYBC Facebook]<https://www.facebook.com/newyorkbloodcenter> [NYBC Twitter] <https://twitter.com/NYBloodCenter> [NYBC Instagram] <https://instagram.com/newyorkbloodcenter/> [NYBC YouTube] <https://www.youtube.com/user/NewYorkBloodCenter> [NYBC YouTube] <https://www.linkedin.com/company/new-york-blood-center> Donate Blood<https://www.nybc.org/donate-blood/> | Volunteer<https://nybc.org/support-us/volunteer-nybc/> | Support NYBC<https://www.nybc.org/support-us/make-financial-contribution/>

This email transmission and any documents, files or previous email messages attached to it may contain information that is confidential or legally privileged. If you are not the intended recipient or a person responsible for delivering this transmission to the intended recipient, you are hereby notified that you must not read this transmission and that any disclosure, copying, printing, distribution or use of this transmission is strictly prohibited. If you have received this transmission in error, please immediately notify the sender by telephone or return email and delete the original transmission and its attachments without reading or saving in any manner.

Fang Li, Ph.D. Associate Professor Department of Veterinary and Biomedical Sciences University of Minnesota Twin Cities 612-625-6149, <u>lifang@umn.edu</u> <u>http://www.msi.umn.edu/~lifang</u>

# **RE: MHV manuscript**

From:	Baric, Ralph S <rbaric@email.unc.edu></rbaric@email.unc.edu>
То:	Fang Li <lifang@umn.edu></lifang@umn.edu>
Sent:	June 24, 2019 6:47:24 AM CDT
Received:	June 24, 2019 6:47:28 AM CDT
Hi Fang, nice work-I'll take a look. I have some interesting data on the strains. Seems like we also need to take how to and whether we want to renew the existing RO1 that ends next year. Lets chat when you have a ralph	
From: Fang Li <lifang@umn edua<="" td=""><td></td></lifang@umn>	

Sent: Sunday, June 23, 2019 10:13 PM			
То:	>;		
	; Baric, Ralph S <rbaric@em< td=""><td>ail.unc.edu&gt;</td><td></td></rbaric@em<>	ail.unc.edu>	

Subject: MHV manuscript

Dear all,

Please see attached our manuscript on the cryo-EM structure of MHV spike protein complexed with receptor. I would appreciate it if you could send me your detailed comments by Saturday (June 29). I plan to submit it to Nature Communications on Sunday (June 30).

Thanks! Fang --

Fang Li, Ph.D. Associate Professor Department of Veterinary and Biomedical Sciences University of Minnesota Twin Cities 612-625-6149, <u>lifang@umn.edu</u> <u>http://www.msi.umn.edu/~lifang</u>

## Re: MHV manuscript

From:Fang Li <lifang@umn.edu>To:Baric, Ralph S <rbaric@email.unc.edu>Sent:June 24, 2019 10:26:42 PM CDT

Hi Ralph,

Yes, we can talk next week about a variety of things.

By the way, will you come to Minnesota next month for the ASV meeting?

Best, Fang

On Mon, Jun 24, 2019 at 6:47 AM Baric, Ralph S <<u>rbaric@email.unc.edu</u>> wrote:

Hi Fang, nice work-I'll take a look. I have some interesting data on the latter uses the **second second sec** 

## From: Fang Li <<u>lifang@umn.edu</u>>

Sent: Sunday, June 23, 2019 10:13 PM

E	Baric, Ralph S < <u>rbaric@em</u>	ail.unc.edu>	

Subject: MHV manuscript

Dear all,

To:

Please see attached our manuscript on the cryo-EM structure of MHV spike protein complexed with receptor. I would appreciate it if you could send me your detailed comments by Saturday (June 29). I plan to submit it to Nature Communications on Sunday (June 30).

Thanks!

Fang

--

Fang Li, Ph.D. Associate Professor Department of Veterinary and Biomedical Sciences University of Minnesota Twin Cities 612-625-6149, <u>lifang@umn.edu</u> Fang Li, Ph.D. Associate Professor Department of Veterinary and Biomedical Sciences University of Minnesota Twin Cities 612-625-6149, <u>lifang@umn.edu</u> <u>http://www.msi.umn.edu/~lifang</u>

## **Re: MHV manuscript**

From:	Fang Li <lifang@umn.edu></lifang@umn.edu>
То:	Baric, Toni C <antoinette_baric@med.unc.edu></antoinette_baric@med.unc.edu>
Cc:	Baric, Ralph S <rbaric@email.unc.edu></rbaric@email.unc.edu>
Sent:	July 2, 2019 10:31:37 AM CDT
Will do.	

On Tue, Jul 2, 2019 at 7:45 AM Baric, Toni C <a href="mailto:antoinette\_baric@med.unc.edu">antoinette\_baric@med.unc.edu</a>> wrote:

Dear Fang,

Yes he is still available. Can you call his office at 919-966-3895.

Thank you

Toni

From: Fang Li lifang@umn.edu>
Sent: Monday, July 01, 2019 9:27 PM
To: Baric, Toni C <antoinette\_baric@med.unc.edu>
Cc: Baric, Ralph S <rbaric@email.unc.edu>
Subject: Re: MHV manuscript

Hi Toni,

Thanks for your email. I can do 4 pm (your time) on 7/12 (Friday). Would that work for Ralph?

Best,

Fang

On Mon, Jul 1, 2019 at 2:04 PM Baric, Toni C <a href="mailto:antoinette\_baric@med.unc.edu">antoinette\_baric@med.unc.edu</a>> wrote:

Dear Fang,

Ralph is available during the following times (ET)

7/2 3-4

7/3 3-4

7/8 anytime, except 11-12

7/9 after 1:30

7/10 11-12 and 1:30-3

7/11 after 2:30

7/12 anytime

Best regards, Toni

From: Baric, Ralph S <<u>rbaric@email.unc.edu</u>>
Sent: Sunday, June 30, 2019 9:31 AM
To: Fang Li <<u>lifang@umn.edu</u>>
Cc: Baric, Toni C <<u>antoinette\_baric@med.unc.edu</u>>
Subject: RE: MHV manuscript

Hi Fang, Toni will be in touch to find a time for us to talk. Talk with you soon. ralph

From: Fang Li <<u>lifang@umn.edu</u>> Sent: Saturday, June 29, 2019 9:11 PM To: Baric, Ralph S <<u>rbaric@email.unc.edu</u>> Subject: Re: MHV manuscript

Hi Ralph,

Thanks for your comments. You have provided valuable discussions to our MHV research, and so we are in this together.

Will you be available next week to talk on the phone about projects and grants?

Best,

Fang

On Thu, Jun 27, 2019 at 1:57 PM Baric, Ralph S <<u>rbaric@email.unc.edu</u>> wrote:

Hi Fang, nice paper. I have included comments for your appraisal. Mostly cosmetic, although I also asked a few questions that might be of interest. I didn't contribute much to this story, so if you want to move me into the acknowledgements section, this is okay. Congrats on a beautiful story. Ralph

From: Fang Li <<u>lifang@umn.edu</u>> Sent: Sunday, June 23, 2019 10:13 PM

Subject: MHV manuscript

Baric, Ralph S <<u>rbaric@email.unc.edu</u>>

Dear all,

To:

Please see attached our manuscript on the cryo-EM structure of MHV spike protein complexed with receptor. I would appreciate it if you could send me your detailed comments by Saturday (June 29). I plan to submit it to Nature Communications on Sunday (June 30).

Thanks!

Fang

--

\*\*\*\*\*

Fang Li, Ph.D. Associate Professor Department of Veterinary and Biomedical Sciences University of Minnesota Twin Cities 612-625-6149, <u>lifang@umn.edu</u> <u>http://www.msi.umn.edu/~lifang</u>

--

Fang Li, Ph.D. Associate Professor Department of Veterinary and Biomedical Sciences University of Minnesota Twin Cities 612-625-6149, <u>lifang@umn.edu</u> <u>http://www.msi.umn.edu/~lifang</u>

--

Fang Li, Ph.D. Associate Professor Department of Veterinary and Biomedical Sciences University of Minnesota Twin Cities Fang Li, Ph.D. Associate Professor Department of Veterinary and Biomedical Sciences University of Minnesota Twin Cities 612-625-6149, <u>lifang@umn.edu</u> <u>http://www.msi.umn.edu/~lifang</u>

# Re: [Pathogens] Special Issue: Comparative Animal Models of Human Viral

## Infections

From:	Cherry Liu/MDPI <cherry.liu@mdpi.com></cherry.liu@mdpi.com>
To:	Du, Lanying <ldu@nybc.org>, Hinh Ly <hly@umn.edu></hly@umn.edu></ldu@nybc.org>
Cc:	Fang Li <lifang@umn.edu>, Lanying Du <lanydu2007@yahoo.com>, pathogens@mdpi.com</lanydu2007@yahoo.com></lifang@umn.edu>
Sent:	July 8, 2019 9:50:12 PM CDT
Received:	July 8, 2019 9:50:19 PM CDT

Dear Dr. Du,

Thank you very much for your kind reply and help. We look forward to cooperating with you in the near future.

We will be honored if you could keep an eye on the publications in this journal (http://www.mdpi.com/journal/pathogens), and could consider Pathogens as a venue for your future publications. All papers can be downloaded freely. Hope it will bring you a cutting-edge view in this field and be helpful to your research.

Please note that /Pathogens/ received its first Impact Factor in the recent version of the Journal Citation Reports. Based on citation activity in the Web of Science in 2018, the Impact Factor for Journal is 3.405. It ranks 45/133 (Q2) in the category 'Microbiology'. We also get CiteScore 2018 (Scopus): 3.65, which equals rank 40/266 (Q1) in the 'Infectious Diseases' category, rank 9/39 (Q1) in 'General Immunology and Microbiology' and rank 21/109 (Q1) in 'Microbiology (medical).'

If you have any questions, feel free to contact me.

Best regards, Cherry Liu Assistant Managing Editor

#### News:

Pathogens receives its first Impact Factor, 3.405 (2018) Pathogens join Twitter now, follow us at @Pathogens\_MDPI and be part of our scientific community. https://twitter.com/Pathogens\_MDPI

Disclaimer: MDPI recognizes the importance of data privacy and protection. We treat personal data in line with the General Data Protection Regulation (GDPR) and with what the community expects of us. The information contained in this message is confidential and intended solely for the use of the individual or entity to whom they are addressed. If you have received this message in error, please notify me and delete this message from your system. You may not copy this message in its entirety or in part, or disclose its contents to anyone.

On 7/9/2019 4:30 AM, Du, Lanying wrote:

#### Dear Hinh,

Thanks for the information. Looks like I have no related article for this issue. I will check if my colleagues are interested in this.

Best regards,

Lanying

\*From:\*Hinh Ly <hly@umn.edu> \*Sent:\* Thursday, July 04, 2019 3:40 PM \*To:\* Fang Li <lifang@umn.edu>; Du, Lanying <LDu@nybc.org>; Lanying Du <lanydu2007@yahoo.com> \*Cc:\* Cherry Liu <cherry.liu@mdpi.com> \*Subject:\* Fwd: [Pathogens] Special Issue: Comparative Animal Models of Human Viral Infections

Dear Fang and Lanying:

I am writing to inform you that a new Special Issue on Comparative Animal Models of Human Viral Infections has been posted online (see web-link below) and is now open for manuscript submissions.

I am hoping that you can consider to submit a review article and/or primary research article(s) for consideration of publication in this new Special Issue as I think that your work on animal modeling of infectious diseases is exciting and significant, and therefore should be featured in this journal that has just received its first-ever but already a decent impact factor of 3.405.

With this message, I am also personally soliciting your help to spread the words about this call for papers to your colleagues.

Thank you for your consideration to submit your work and for your help to make this new Special Issue a success.

Best wishes,

Hinh

---

Hinh Ly, PhD Associate Professor of Virology University of Minnesota, Twin Cities 1988 Fitch Ave., AS/VM Bldg. Saint Paul, MN 55108 Tel: 612-625-3358 Fax: 612-625-0204 hly@umn.edu <mailto:hly@umn.edu>

Sent from my iPhone

Begin forwarded message:

\*From:\* Cherry Liu/MDPI <cherry.liu@mdpi.com

<mailto:cherry.liu@mdpi.com>> \*Date:\* July 4, 2019 at 8:35:50 AM CDT \*To:\* hly@umn.edu <mailto:hly@umn.edu> \*Cc:\* pathogens@mdpi.com <mailto:pathogens@mdpi.com> \*Subject:\* \*[Pathogens] Special Issue: Comparative Animal Models of Human Viral Infections\* \*Reply-To:\* cherry.liu@mdpi.com <mailto:cherry.liu@mdpi.com>

Dear Dr. Ly,

I am pleased to inform that the special issue website has been created. Please check it at https://www.mdpi.com/journal/pathogens/special\_issues/Comparative\_Animal\_Models\_Human\_Viral\_Infections

Any questions, feel free to let me know.

Best regards, Cherry Liu Assistant Managing Editor

News: Pathogens receives its first Impact Factor, 3.405 (2018) Pathogens join Twitter now, follow us at @Pathogens\_MDPI and be part of our scientific community. https://twitter.com/Pathogens\_MDPI

Disclaimer: MDPI recognizes the importance of data privacy and protection. We treat personal data in line with the General Data Protection Regulation (GDPR) and with what the community expects of us. The information contained in this message is confidential and intended solely for the use of the individual or entity to whom they are addressed. If you have received this message in error, please notify me and delete this message from your system. You may not copy this message in its entirety or in part, or disclose its contents to anyone.

New York Blood Center <http://www.nybc.org> LIFESAVING INNOVATION SINCE 1964 NYBC Facebook <https://www.facebook.com/newyorkbloodcenter> NYBC Twitter

<https://twitter.com/NYBloodCenter> NYBC Instagram <https://instagram.com/newyorkbloodcenter/> NYBC YouTube <https://www.youtube.com/user/NewYorkBloodCenter> NYBC LinkedIn <https://www.linkedin.com/company/new-york-blood-center> Donate Blood <https://www.nybc.org/donate-blood/> | Volunteer <https://nybc.org/support-us/volunteer-nybc/> | Support NYBC <https://www.nybc.org/support-us/make-financial-contribution/>

This email transmission and any documents, files or previous email messages attached to it may contain information that is confidential or legally privileged. If you are not the intended recipient or a person responsible for delivering this transmission to the intended recipient, you are hereby notified that you must not read this transmission and that any disclosure, copying, printing, distribution or use of this transmission is strictly prohibited. If you have received this transmission in error, please immediately notify the sender by telephone or return email and delete the original transmission and its attachments without reading or saving in any manner.

# Re: Subaward NYBC to University of Minnesota PO NYB1001719 for Dr. Li

From:Anne Mockovak <a-mock@umn.edu>To:Walton, Theresa <TWalton@nybc.org>Cc:Brett Carlson <carls234@umn.edu>, Fang Li <lifang@umn.edu>, Du, Lanying<br/><LDu@nybc.org>, Ross, Deborah <DRoss2@nybc.org>Sent:July 9, 2019 1:18:35 PM CDTReceived:July 9, 2019 1:18:48 PM CDT

Theresa,

I don't have record of receiving the year 2 purchase order for this project. Did I miss it? If not, can you let me know when we can expect it? -Anne

Anne Mockovak Accountant Department of Veterinary and Biomedical Sciences 612.301.2143

On Tue, May 14, 2019 at 2:11 PM Walton, Theresa <<u>TWalton@nybc.org</u>> wrote:

Great, thanks!

From: Anne Mockovak <a-mock@umn.edu Sent: Tuesday, May 14, 2019 3:11 PM To: Walton, Theresa <<u>TWalton@nybc.org</u>> Cc: Brett Carlson <<u>carls234@umn.edu</u>>; Fang Li <<u>lifang@umn.edu</u>>; Du, Lanying <<u>LDu@nybc.org</u>>; Ross, Deborah <<u>DRoss2@nybc.org</u>> Subject: Re: Subaward NYBC to University of Minnesota PO NYB1001719 for Dr. Li

Here is the revised budget and justification. I'll work with Dr. Li to prepare a carry forward letter.

-Anne

Anne Mockovak

Accountant

Department of Veterinary and Biomedical Sciences 612.301.2143 On Tue, May 14, 2019 at 2:09 PM Walton, Theresa <<u>TWalton@nybc.org</u>> wrote:

Sorry for the confusion.

From: Anne Mockovak <<u>a-mock@umn.edu</u>>
Sent: Tuesday, May 14, 2019 3:08 PM
To: Walton, Theresa <<u>TWalton@nybc.org</u>>
Cc: Brett Carlson <<u>carls234@umn.edu</u>>; Fang Li <<u>lifang@umn.edu</u>>; Du, Lanying <<u>LDu@nybc.org</u>>;
Ross, Deborah <<u>DRoss2@nybc.org</u>>
Subject: Re: Subaward NYBC to University of Minnesota PO NYB1001719 for Dr. Li

That makes sense. I was working with the proposed budget.

-Anne

Anne Mockovak

Accountant

Department of Veterinary and Biomedical Sciences 612.301.2143

On Tue, May 14, 2019 at 1:50 PM Walton, Theresa <<u>TWalton@nybc.org</u>> wrote:

Hi Anne,

Just to clarify, \$184,600 (\$120,000 direct costs + \$64,600 indirect cost) was awarded in Year 1 which is \$200 less than the proposed budget. So using the base number in year 1 of \$184,600 it is 703.33 not the 903.33. If we were using the proposed budget and not the previously awarded amount in Year 1 then it would be 903.33.

Hope that helps.

Thanks,

From: Anne Mockovak <a-mock@umn.edu Sent: Tuesday, May 14, 2019 2:42 PM To: Walton, Theresa <<u>TWalton@nybc.org</u>> Cc: Brett Carlson <<u>carls234@umn.edu</u>>; Fang Li <<u>lifang@umn.edu</u>>; Du, Lanying <<u>LDu@nybc.org</u>>; Ross, Deborah <<u>DRoss2@nybc.org</u>> Subject: Re: Subaward NYBC to University of Minnesota PO NYB1001719 for Dr. Li

Theresa

183,896.67 is \$903.33 less than the original budget. I'm assuming the 703.33 was a typo. Let me know if that is not the case.

-Anne

Anne Mockovak

Accountant

Department of Veterinary and Biomedical Sciences 612.301.2143

On Mon, May 13, 2019 at 2:55 PM Walton, Theresa <<u>TWalton@nybc.org</u>> wrote:

Good Afternoon,

We have received the NOA for grant # 5R01AI139092-02\_Year 2 for Dr. Lanying Du. The funding for year 2 has been reduced by \$703.33 at this time we have no knowledge if this will occur in years 3-5. In the meantime, please submit an updated budget and justification reflecting the slight reduction. I have provided the original proposed budget & Justification for Year 2 once received I can process an amendment for Year 2. Please also send a request for carryover funds from Year 1.

Please submit a budget for Year 2

\$183.896.67 (Direct & Indirect total)

## Year 1 Breakdown

\$184,600 (\$120,000 direct costs + \$64,600 indirect cost)

Please do not hesitate to let me know if you have any questions.

Thanks,

Theresa R. Walton, MPA

Manager, Grants & Contract Proposals

Office of Sponsored Programs


New York Blood Center

310 East 67th Street


New York, NY 10065


T: 212-570-3150

twalton@nybc.org




## LIFESAVING INNOVATION SINCE 1964









### Donate Blood | Volunteer | Support NYBC

This email transmission and any documents, files or previous email messages attached to it may contain information that is confidential or legally privileged. If you are not the intended recipient or a person responsible for delivering this transmission to the intended recipient, you are hereby notified that you must not read this transmission and that any disclosure, copying, printing, distribution or use of this transmission is strictly prohibited. If you have received this

transmission in error, please immediately notify the sender by telephone or return email and delete the original transmission and its attachments without reading or saving in any manner.

# potential mutations in

From:Fang Li fang@umn.edu>To:Ralph Baric <rbaric@email.unc.edu>

Sent: July 12, 2019 3:32:37 PM CDT

Hi Ralph,

Nice talking to you on the phone. Things look quite promising.

Here are the mutations that we found very interesting in our biochemical studies. Please consider introducing them to your infectious clones.



Thanks, Fang --Fang Li, Ph.D. Associate Professor Department of Veterinary and Biomedical Sciences University of Minnesota Twin Cities 612-625-6149, lifang@umn.edu http://www.msi.umn.edu/~lifang

# Re: [Viruses] Special Issue "MERS-CoV "- Editorial

From:	Ms. Man Luo / MDPI <man.luo@mdpi.com></man.luo@mdpi.com>
То:	Du, Lanying <ldu@nybc.org>, Allison Yang/MDPI <allison.yang@mdpi.com></allison.yang@mdpi.com></ldu@nybc.org>
Cc:	lifang@umn.edu, Viruses Editorial Office <viruses@mdpi.com></viruses@mdpi.com>
Sent:	August 1, 2019 1:44:18 AM CDT
Received:	August 1, 2019 1:46:46 AM CDT
Attachments:	MDPI REPRINT BOOK FORM 2019.docx

## Dear Lanying,

Thanks. To prepare the SI book, could you please fill out all the information in the blue boxes. Please note that the editorial could be used as the preface for the book. We will start the book production once we receive your material.

Please feel free to contact me if you have any questions.

Best, Man

On 2019/7/16 23:35, Du, Lanying wrote:

Dear Man,

Thanks for the information. Yes, we'd be happy to receive the free hard copies of the book. No additional hard copies are needed.

Best regards, Lanying

From: Ms. Man Luo / MDPI <<u>man.luo@mdpi.com></u>
Sent: Monday, July 15, 2019 10:24 PM
To: Du, Lanying <<u>LDu@nybc.org></u>; Allison Yang/MDPI <<u>allison.yang@mdpi.com></u>; <u>lifang@umn.edu</u>
Cc: <u>viruses@mdpi.com</u>
Subject: Re: [Viruses] Special Issue "MERS-CoV "- Editorial

Dear Lanying,

Thanks for sending the introductory editorial to me. It looks pretty good. I will upload it to our system and send it to the Editor-in-Chief for approval soon.

I am not sure if Allison had a chance to talk with you about having the SI reprinted in a book format. We have this option and as the guest editors, you and Fang will receive one hard copy of the book for free as a gift. The books are free to read on our platform (<u>http://www.mdpi.com/books</u>) and scholars interested can order soft-cover copies on demand. Let me know if this option sounds interesting to you and I will provide more information.

Best, Man Ms. Man Luo
Managing Editor
Viruses (http://www.mdpi.com/journal/viruses)
Follow us on Twitter: @VirusesMDPI
Open for Registration: Viruses 2020 - Novel Concepts in Virology
5-7 February 2020, Barcelona, Spain
https://viruses2020.sciforum.net/

On 2019/7/16 10:07, Du, Lanying wrote:

Dear Allison and Man,

We have the editorial ready. Please see the attachment.

Feel free to let us know if you need further information or have any questions.

Best regards, Lanying

From: Allison Yang/MDPI <u><allison.yang@mdpi.com></u>
Sent: Wednesday, May 1, 2019 9:04 PM
To: Du, Lanying; <u>lifang@umn.edu</u>
Cc: <u>viruses@mdpi.com</u>; <u>man.luo@mdpi.com</u>
Subject: Re: [Viruses] Special Issue "MERS-CoV "- Editorial

Dear Lanying,

Thanks for your reply. We look forward to hearing from you again :-).

Best, Allison

On 5/2/2019 7:22 AM, Du, Lanying wrote:

Dear Allison,

Thanks for checking back about the editorial. We will try to have the editorial ready by late June. But I will let you and Man know if we have any delay on the submission.

Have a good and safe maternity leave.

Best regards, Lanying

From: Allison Yang/MDPI <allison.yang@mdpi.com> Sent: Tuesday, April 30, 2019 5:35 AM To: Du, Lanying <LDu@nybc.org>; lifang@umn.edu Cc: viruses@mdpi.com; man.luo@mdpi.com Subject: [Viruses] Special Issue "MERS-CoV "- Editorial

Dear Lanying, dear Fang,

I am pleased to let you know that we have successfully finalize this special issue with 16 publications. You can have a look at our special issue website:

#### https://www.mdpi.com/journal/viruses/special\_issues/MERS\_CoV.

In addition, you kindly accepted to write a short editorial for this edition by late June. Could you please confirm that it still works for you? I am asking because I will be on maternity leave from 8 May, you can contact my colleague, Man Luo (CC'd here) if you have the editorial ready.

Thank you, we look forward to hearing from you again.

Best regards, Allison

On 3/1/2019 11:50 AM, Allison Yang/MDPI wrote:

Dear Lanying, dear Fang,

Thank you for your reply. We are pleased to know that you are able to write an editorial for this issue. For the editorial, there is not a standard format, and 2-5 pages will be enough and you can find some examples at:

https://www.mdpi.com/1999-4915/10/8/403 https://www.mdpi.com/1999-4915/11/2/113.

There isn't a specific deadline to add such an Editorial but, of course, the sooner would be the better. How about we check back with you in May?

Thank you, I look forward to your reply.

Best, Allison

On 3/1/2019 11:18 AM, Du, Lanying wrote:

Dear Allison,

Thanks for the update of the special issue.

We'll be glad to write an editorial on this special issue. Is there any format for the editorial?

By the way, both Fang and I have very busy schedules recently, so we won't have time to work on this before June 10. Is it OK to have it ready by late June?

Best regards, Lanying From: Allison Yang/MDPI <allison.yang@mdpi.com> Sent: Wednesday, February 27, 2019 2:51 AM To: Du, Lanying; <u>lifang@umn.edu</u> Cc: <u>viruses@mdpi.com</u>; <u>liu.6244@osu.edu</u> Subject: [Viruses] Special Issue "MERS-CoV "-Status Report

Dear Lanying, dear Fang,

I am sending you the February update on your Special Issue "MERS-CoV".

Please find below the current status of the SI and attached the "planned papers" file.

Submission deadline: 30 November 2018 (closed) Published papers: 13 Processing papers: 1 Planned papers: 3

I resent messages to the authors this month. Unfortunately, Emmie de Wit will not be able to submit. Bart L. Haagmans is working on a better version which will be submitted by the end of February. Since I did not hear from David Veesler and Jason McLellan, I think it would be safe to assume they will not submit.

I would like to invite you by this chance to prepare an editorial to summarize our special issue. Of course, we can get back after the last 1-3 papers are in. We will be happy if you accept this invitation.

Thank you, feel free to let me know if you have any questions.

Best, Allison

## LIFESAVING INNOVATION SINCE 1964

Donate Blood | Volunteer | Support NYBC

This email transmission and any documents, files or previous email messages attached to it may contain information that is confidential or legally privileged. If you are not the intended recipient or a person responsible for delivering this transmission to the intended recipient, you are hereby notified that you must not read this transmission and that any disclosure, copying, printing, distribution or use of this transmission is strictly prohibited. If you have received this transmission in error, please

immediately notify the sender by telephone or return email and delete the original transmission and its attachments without reading or saving in any manner.

## 1. MDPI REPRINT BOOK FORM 2019.docx

Type:application/vnd.openxmlformats-officedocument.wordprocessingml.documentSize:393 KB (403,185 bytes)

# **Reprint Books Form**

- □ Special Issue Reprint
- □ Topical Collection Reprint
- Selection Intra-Journal (Reprint of Selected Articles from one journal)
- Selection Multi-Journal (Reprint of Selected Articles from different journals)

## **Information for Editors**

## **Production Process:**

Please fill out the form completely (all entry fields) and carefully: All information provided must be correct and accurate, as it will be used in the Reprint Book.

- (1) Our in-house English Editor will check grammar and spelling of biographical note/s and preface.
- (2) Our MDPI layout team will prepare the manuscript, design the book cover and promotional material (*please see our Cover Image Guidelines on page 2*).
- (3) You will be asked to approve the final version of the manuscript.
- (4) The Book Production Editor will publish the Reprint Book online (http://www.mdpi.com/books) and you will receive one complimentary paperback copy upon publication.
- (5) Upon publication, title reports will be sent to international indexing databases and archives.

### **Further Information:**

- The Reprint Book production is free of charge.
- The final product is a printed paperback edition in 244 x 170 mm (6.69 x 9.61 in) format.
- MDPI offers a print-on-demand service; contributors can purchase copies at discount price.
- MDPI Reprints Books are distributed under the terms and conditions of the Creative Commons Attribution License (CC BY-NC-ND).
- We count on our editors, authors, and colleagues to assist us in advertising a new publication. The Reprint Book will be announced on social media and we kindly ask you to share the links accordingly. We also request that you list the Special Issue Reprint on your personal and institutional websites.

## IN ORDER TO GUARANTEE A FAST PRODUCTION TIMELINE, PLEASE FILL OUT

ALL THE INFORMATION IN THE BLUE BOXES.


### **Cover Image Guidelines**

MDPI strives for a clear, visual identity. Accordingly, the cover image for a Reprint Book must meet the following criteria:

- (a) A minimal resolution of 300 dpi at 20 × 25 cm;
- (b) the provided image has to be a photograph;
- (c) the copy-right must be cleared.

Please note that our design team will:


- (a) Adapt the color to match that of the journal;
- (b) adapt size and detail to fit the cover;
- (c) adapt the image to fit our corporate design.



If the suggested image does not fulfil these criteria, MDPI will make use of the standard cover. Please submit the image together with the completed form. Images submitted after the manuscript preparation cannot be considered.

**Copyright Holder:** Enter the name of the person who took/ provided the image here!

#### Multi-Journal Selection Cover



### Intra-Journal Selection Cover



Selections always use the Selection Cover (auto generated image).

Link to Special Issue/Topical Collection: not relevant for *Special Issue/Topical Collection Reprints*) Enter Link here!

### **Table of Contents**

Please fill out!

Please rearrange the online articles. Please note: Our streamlined production process does not allow us to divide books in sections or chapters.

enter here: [Article Link 1] [Article Link 2] [Article Link 3] [Article Link 4] Etc....

Etc....

#### Sections

## Please tick boxes that apply

Bioengineering
Biology and Life Sciences
Business and Economics
Chemistry and Materials Science
Engineering
Environmental and Earth Sciences
Mathematics and Physics
Medicine and Pharmacology
Public Health and Healthcare
Social Sciences, Arts and Humanities

## Keywords

## Please fill out! Separate with ;

[Keyword]; [Keyword];	[Keyword]; [Keyword	; [Keyword]; [Keyword]	; [Keyword]; [Keyword];
[Keyword]; [Keyword];	[Keyword]; [Keyword	; [Keyword]; [Keyword]	; [Keyword]; [Keyword];
[Keyword]; [Keyword];	[Keyword]; [Keyword	; [Keyword]; [Keyword]	; [Keyword]; [Keyword];
[Keyword]; [Keyword];	[Keyword]; [Keyword	; [Keyword]; [Keyword]	; [Keyword]; [Keyword];
[Keyword]; [Keyword];	[Keyword]; [Keyword	; [Keyword]; [Keyword]	; [Keyword]; [Keyword];

## Subjects

Our distribution network partners use 1–3 subjects to categorize books. These categories briefly describe the content of a book. Retailers, distributors, and libraries require you to select at least one subject. (Example: "Social Science: General"; "Social Science: Anthropology"; "Social Science: Criminology"etc.)

[enter Subject 1] [enter Subject 2] [enter Subject 3] [enter Subject 4] [enter Subject 5] [enter Subject 6] [enter Subject 7] [enter Subject 8]

**Details for Editors** [enter Title / Full Name] [enter Affiliation] [enter Email Address]

Enter here: GE 1 [enter Title / Full Name] [enter Affiliation] [enter Email Address]

Enter here: GE 2 (if applicable) [enter Title / Full Name] [enter Affiliation] [enter Email Address]

Enter here: GE 3 (if applicable) [enter Title / Full Name] [enter Affiliation] [enter Email Address]

Enter here: GE 4 (if applicable) [enter Title / Full Name] [enter Affiliation] [enter Email Address]

### Postal Addresses (for the Complimentary Copy)

Please fill in the following information completely. Address line and postal code are important in order to guarantee delivery (our courier services do not deliver to PO boxes!).

GE 1 Enter here

[enter Company Name] [enter Contact Name]\* [enter Address Line]\* [enter Postal Code]\* [enter City]\* [enter City]\* [enter State/Province] [enter Country]\* [enter Phone]\*

### GE 2 Enter here (if applicable)

[enter Company Name] [enter Contact Name]\* [enter Address Line]\* [enter Postal Code]\* [enter City]\* [enter State/Province] [enter Country]\* [enter Phone]\*

### GE 3 Enter here (if applicable)

[enter Company Name] [enter Contact Name]\* [enter Address Line]\* [enter Postal Code]\* [enter City]\* [enter City]\* [enter State/Province] [enter Country]\* [enter Phone]\*

### GE 4 Enter here (if applicable)

[enter Company Name] [enter Contact Name]\* [enter Address Line]\* [enter Postal Code]\* [enter City]\* [enter Country]\* [enter Country]\* [enter Phone]\*

Preface (Editorial are allowed as well, but please state title and link)

Please enter here!

#### Summary/Description

ca. 200 words; this text will present the book in all promotional forms (e.g. flyers). Please describe the book in straightforward and consumer-friendly terms.

Enter Summary/ Description here!

Relevant resources and people to approach

Please give any additional information which would be helpful (such as e-mail lists), and let us know which libraries, directories, blogs, journals, listservs, departments etc. need to be informed [enter Name] [enter email]

[enter Name] [enter email] [enter Name] [enter email] [enter Name] [enter email] [enter Name] [enter email] [enter Name] [enter email] [enter Name] [enter email]

Will the book be displayed at a relevant conference? Please enter the exact date of the conference Enter Date here!

Notes

**Guest Editors Biographical Notes** [enter First Name Last Name (Academic Title) bio...] > not relevant for *Selections* 

Guest Editor 1 First Name Last Name (Academic Title) Biography Text ...

Guest Editor 2 (if applicable) First Name Last Name (Academic Title) Biography Text ...

Guest Editor 3 (if applicable) First Name Last Name (Academic Title) Biography Text ...

Guest Editor 4 (if applicable) First Name Last Name (Academic Title) Biography Text ...

**ISBN:** assigned by MDPI, leave empty

Provided by MDPI, do not fill out!

# Re: [Viruses] Special Issue "MERS-CoV "- Editorial

From:Ms. Man Luo / MDPI <man.luo@mdpi.com>To:Du, Lanying <LDu@nybc.org>, Allison Yang/MDPI <allison.yang@mdpi.com>Cc:viruses@mdpi.com, lifang@umn.eduSent:August 2, 2019 1:33:38 AM CDTReceived:August 2, 2019 1:36:05 AM CDT

Dear Lanying,

That is great. I look forward to hearing from you again.

Best, Man

On 2019/8/2 5:19, Du, Lanying wrote:

Dear Man, Thanks for the information. We will fill out the required information and send back to you soon. Best regards, Lanying From: Ms. Man Luo / MDPI <<u>man.luo@mdpi.com></u> Sent: Thursday, August 1, 2019 2:44 AM To: Du, Lanying <<u>LDu@nybc.org></u>; Allison Yang/MDPI <<u>allison.yang@mdpi.com></u> Cc: lifang@umn.edu <lifang@umn.edu>; Viruses Editorial Office <<u>viruses@mdpi.com></u> Subject: Re: [Viruses] Special Issue "MERS-CoV "- Editorial

Dear Lanying,

Thanks. To prepare the SI book, could you please fill out all the information in the blue boxes. Please note that the editorial could be used as the preface for the book. We will start the book production once we receive your material.

Please feel free to contact me if you have any questions.

Best, Man

On 2019/7/16 23:35, Du, Lanying wrote:

Dear Man,

Thanks for the information. Yes, we'd be happy to receive the free hard copies of the book. No additional hard copies are needed.

Best regards, Lanying

From: Ms. Man Luo / MDPI <man.luo@mdpi.com>
Sent: Monday, July 15, 2019 10:24 PM
To: Du, Lanying <LDu@nybc.org>; Allison Yang/MDPI <allison.yang@mdpi.com>;
lifang@umn.edu
Cc: viruses@mdpi.com
Subject: Re: [Viruses] Special Issue "MERS-CoV "- Editorial

Dear Lanying,

Thanks for sending the introductory editorial to me. It looks pretty good. I will upload it to our system and send it to the Editor-in-Chief for approval soon.

I am not sure if Allison had a chance to talk with you about having the SI reprinted in a book format. We have this option and as the guest editors, you and Fang will receive one hard copy of the book for free as a gift. The books are free to read on our platform (<u>http://www.mdpi.com/books</u>) and scholars interested can order softcover copies on demand. Let me know if this option sounds interesting to you and I will provide more information.

Best, Man ------Ms. Man Luo Managing Editor Viruses (<u>http://www.mdpi.com/journal/viruses</u>) Follow us on Twitter: @VirusesMDPI Open for Registration: Viruses 2020 - Novel Concepts in Virology 5-7 February 2020, Barcelona, Spain <u>https://viruses2020.sciforum.net/</u> On 2019/7/16 10:07, Du, Lanying wrote:

Dear Allison and Man,

We have the editorial ready. Please see the attachment.

Feel free to let us know if you need further information or have any questions.

Best regards, Lanying

From: Allison Yang/MDPI <u><allison.yang@mdpi.com></u>
Sent: Wednesday, May 1, 2019 9:04 PM
To: Du, Lanying; <u>lifang@umn.edu</u>
Cc: <u>viruses@mdpi.com</u>; <u>man.luo@mdpi.com</u>
Subject: Re: [Viruses] Special Issue "MERS-CoV "- Editorial

Dear Lanying,

Thanks for your reply. We look forward to hearing from you again :-).

Best, Allison

On 5/2/2019 7:22 AM, Du, Lanying wrote:

Dear Allison,

Thanks for checking back about the editorial. We will try to have the editorial ready by late June. But I will let you and Man know if we have any delay on the submission. Have a good and safe maternity leave.

Best regards, Lanying

From: Allison Yang/MDPI <allison.yang@mdpi.com> Sent: Tuesday, April 30, 2019 5:35 AM To: Du, Lanying <LDu@nybc.org>; lifang@umn.edu Cc: viruses@mdpi.com; man.luo@mdpi.com Subject: [Viruses] Special Issue "MERS-CoV "- Editorial

Dear Lanying, dear Fang,

I am pleased to let you know that we have successfully finalize this special issue with 16 publications. You can have a look at our special issue website: https://www.mdpi.com/journal/viruses/special\_issues/MERS\_

<u>CoV</u>.

In addition, you kindly accepted to write a short editorial for this edition by late June. Could you please confirm that it still works for you? I am asking because I will be on maternity leave from 8 May, you can contact my colleague, Man Luo (CC'd here) if you have the editorial ready.

Thank you, we look forward to hearing from you again.

Best regards, Allison

On 3/1/2019 11:50 AM, Allison Yang/MDPI wrote:

Dear Lanying, dear Fang,

Thank you for your reply. We are pleased to know that you are able to write an editorial for this issue. For the editorial, there is not a standard format, and 2-5 pages will be enough and you can find some examples at: <u>https://www.mdpi.com/1999-4915/10/8/403</u> <u>https://www.mdpi.com/1999-4915/11/2/113</u>.

There isn't a specific deadline to add such an Editorial but, of course, the sooner would be the better. How about we check back with you in May?

Thank you, I look forward to your reply.

Best, Allison

On 3/1/2019 11:18 AM, Du, Lanying wrote:

Dear Allison,

Thanks for the update of the special issue.

We'll be glad to write an editorial on this special issue. Is there any format for the editorial?

By the way, both Fang and I have very busy schedules recently, so we won't have time to work on this before June 10. Is it OK to have it ready by late June?

Best regards, Lanying

From: Allison Yang/MDPI <allison.yang@mdpi.com> Sent: Wednesday, February 27, 2019 2:51 AM To: Du, Lanying; <u>lifang@umn.edu</u> Cc: viruses@mdpi.com; <u>liu.6244@osu.edu</u> Subject: [Viruses] Special Issue "MERS-CoV "- Status Report

Dear Lanying, dear Fang,

I am sending you the February update on your Special Issue "MERS-CoV".

Please find below the current status of the SI and attached the "planned papers" file.

Submission deadline: 30 November 2018 (closed) Published papers: 13 Processing papers: 1 Planned papers: 3

I resent messages to the authors this month. Unfortunately, Emmie de Wit will not be able to submit. Bart L. Haagmans is working on a better version which will be submitted by the end of February. Since I did not hear from David Veesler and Jason McLellan, I think it would be safe to assume they will not submit.

I would like to invite you by this chance to prepare an editorial to

summarize our special issue. Of course, we can get back after the last 1-3 papers are in. We will be happy if you accept this invitation.

Thank you, feel free to let me know if you have any questions.

Best, Allison

# LIFESAVING INNOVATION SINCE 1964

#### Donate Blood | Volunteer | Support NYBC

This email transmission and any documents, files or previous email messages attached to it may contain information that is confidential or legally privileged. If you are not the intended recipient or a person responsible for delivering this transmission to the intended recipient, you are hereby notified that you must not read this transmission and that any disclosure, copying, printing, distribution or use of this transmission is strictly prohibited. If you have received this transmission in error, please immediately notify the sender by telephone or return email and delete the original transmission and its attachments without reading or saving in any manner.

## RE: Dr. Fang Li's address

From:	Rice, Lauren <lrice@nybc.org></lrice@nybc.org>
То:	Du, Lanying <ldu@nybc.org>, Greene, Barry <bgreene@nybc.org></bgreene@nybc.org></ldu@nybc.org>
Cc:	Fang Li <lifang@umn.edu></lifang@umn.edu>
Sent:	August 28, 2019 3:35:42 PM CDT
Received:	August 28, 2019 3:35:46 PM CDT

Thank you Fang and Lanying!

From: Du, Lanying <LDu@nybc.org>
Sent: Wednesday, August 28, 2019 4:28 PM
To: Greene, Barry <BGreene@nybc.org>; Rice, Lauren <LRice@nybc.org>
Cc: Fang Li <lifang@umn.edu>
Subject: Dr. Fang Li's address

Hi Barry and Lauren,

Below is Dr. Fang Li's contact information and home address. You can contact him directly for further information regarding the patent application.

Best regards, Lanying

From: Fang Li <<u>lifang@umn.edu</u>> Sent: Wednesday, August 28, 2019 4:25 PM To: Du, Lanying <<u>LDu@nybc.org</u>> Subject:

Fang Li, Ph.D. Associate Professor Department of Veterinary and Biomedical Sciences University of Minnesota Twin Cities 612-625-6149, <u>lifang@umn.edu</u> <u>http://www.msi.umn.edu/~lifang</u>

## LIFESAVING INNOVATION SINCE 1964

#### Donate Blood | Volunteer | Support NYBC

This email transmission and any documents, files or previous email messages attached to it may contain information that is confidential or legally privileged. If you are not the intended recipient or a person responsible for delivering this transmission to the intended recipient, you are hereby notified that you must not read this transmission and that any disclosure, copying, printing, distribution or use of this transmission is strictly prohibited. If you have received this transmission in error, please immediately notify the sender by telephone or return email and delete the original transmission and its attachments without reading or saving in any manner.

# Re: thank you from Viruses

From:	Du, Lanying <ldu@nybc.org></ldu@nybc.org>
To:	Freed, Eric (NIH/NCI) [E] <efreed@mail.nih.gov></efreed@mail.nih.gov>
Cc:	Aimar Xiong <aimar.xiong@mdpi.com>, Fang Li <lifang@umn.edu></lifang@umn.edu></aimar.xiong@mdpi.com>
Sent:	September 2, 2019 3:23:31 PM CDT
Received:	September 2, 2019 3:23:36 PM CDT
Dear Eric,	
guest editors for th journal again in the Best regards, Lanying	you at ASV in Minnesota in July. It was a great pleasure for Fang and me to serve as e special issue on MERS-CoV. We hope to have the opportunity to work with <i>VIRUSES</i> future.
Lanying Du, Ph.D.	
Head, Viral Immun	
-	Lindsley F. Kimball Research Institute
New York Blood C 310 East 67th Stree	
New York, NY 100	
Tel: 212-570-345	
Email: <u>ldu@nybc.o</u>	
From: Fang Li <lifang< td=""><td></td></lifang<>	
	mber 2, 2019 3:29 PM
	NCI) [E] <efreed@mail.nih.gov></efreed@mail.nih.gov>
Subject: Re: thank yo	@nybc.org>;
•••• <b>;•••</b> •••••••	
Dear Eric,	
e e	anying and me the opportunity to serve the coronavirus field as guest editors for the
1 0	reatly enjoyed the experience, and look forward to working with your journal on future
opportunities.	
Sincerely, Fang	
1 ung	
Dear Fang and Lar Viruses on MERS-	
Eric O. Freed, Ph.I	
Editor-in-Chief, Vi	
Director, HIV Dyn Center for Cancer	namics and Replication Program Research
National Cancer In	

Frederick, MD 21702-1201 http://home.ncifcrf.gov/hivdrp/Freed.html

Fang Li, Ph.D.

Associate Professor Department of Veterinary and Biomedical Sciences University of Minnesota Twin Cities 612-625-6149, <u>lifang@umn.edu</u> <u>http://www.msi.umn.edu/~lifang</u>

## LIFESAVING INNOVATION SINCE 1964

#### Donate Blood | Volunteer | Support NYBC

This email transmission and any documents, files or previous email messages attached to it may contain information that is confidential or legally privileged. If you are not the intended recipient or a person responsible for delivering this transmission to the intended recipient, you are hereby notified that you must not read this transmission and that any disclosure, copying, printing, distribution or use of this transmission is strictly prohibited. If you have received this transmission in error, please immediately notify the sender by telephone or return email and delete the original transmission and its attachments without reading or saving in any manner.

# Re: [Viruses] Special Issue "MERS-CoV "- Editorial

From:	Du, Lanying <ldu@nybc.org></ldu@nybc.org>
То:	Allison Yang/MDPI <allison.yang@mdpi.com>, man.luo@mdpi.com</allison.yang@mdpi.com>
Cc:	viruses@mdpi.com, lifang@umn.edu
Sent:	November 3, 2019 6:51:19 PM CST
Received:	November 3, 2019 6:51:29 PM CST
Attachments:	MDPI REPRINT BOOK FORM 2019_MERS-CoV special issue.docx

Dear Man and Allison,

The attached please find the completed information for the reprint book.

Sorry for taking so long to get this back to you due to our busy schedules. Please feel free to contact us if you need any further information.

Thanks,

Lanying From: Ms. Man Luo / MDPI <man.luo@mdpi.com> Sent: Friday, August 2, 2019 2:33 AM To: Du, Lanying <LDu@nybc.org>; Allison Yang/MDPI <allison.yang@mdpi.com> Cc: viruses@mdpi.com <viruses@mdpi.com>; lifang@umn.edu <lifang@umn.edu> Subject: Re: [Viruses] Special Issue "MERS-CoV "- Editorial

Dear Lanying,

That is great. I look forward to hearing from you again.

Best, Man

On 2019/8/2 5:19, Du, Lanying wrote:

Dear Man, Thanks for the information. We will fill out the required information and send back to you soon. Best regards, Lanying From: Ms. Man Luo / MDPI <<u>man.luo@mdpi.com></u> Sent: Thursday, August 1, 2019 2:44 AM To: Du, Lanying <<u>LDu@nybc.org></u>; Allison Yang/MDPI <<u>allison.yang@mdpi.com></u> Cc: <u>lifang@umn.edu</u> <<u>lifang@umn.edu></u>; Viruses Editorial Office <<u>viruses@mdpi.com></u> Subject: Re: [Viruses] Special Issue "MERS-CoV "- Editorial

Dear Lanying,

Thanks. To prepare the SI book, could you please fill out all the information in the blue boxes. Please note that the editorial could be used as the preface for the book. We will start the book production once we receive your material.

Please feel free to contact me if you have any questions.

Best, Man

On 2019/7/16 23:35, Du, Lanying wrote:

Dear Man,

Thanks for the information. Yes, we'd be happy to receive the free hard copies of the book. No additional hard copies are needed.

Best regards, Lanying

From: Ms. Man Luo / MDPI <man.luo@mdpi.com>
Sent: Monday, July 15, 2019 10:24 PM
To: Du, Lanying <LDu@nybc.org>; Allison Yang/MDPI <allison.yang@mdpi.com>;
lifang@umn.edu
Cc: viruses@mdpi.com
Subject: Re: [Viruses] Special Issue "MERS-CoV "- Editorial

Dear Lanying,

Thanks for sending the introductory editorial to me. It looks pretty good. I will upload it to our system and send it to the Editor-in-Chief for approval soon.

I am not sure if Allison had a chance to talk with you about having the SI reprinted in a book format. We have this option and as the guest editors, you and Fang will receive one hard copy of the book for free as a gift. The books are free to read on our platform (<u>http://www.mdpi.com/books</u>) and scholars interested can order softcover copies on demand. Let me know if this option sounds interesting to you and I will provide more information.

Best, Man -----Ms. Man Luo Managing Editor Viruses (<u>http://www.mdpi.com/journal/viruses</u>) Follow us on Twitter: @VirusesMDPI Open for Registration: Viruses 2020 - Novel Concepts in Virology 5-7 February 2020, Barcelona, Spain https://viruses2020.sciforum.net/

On 2019/7/16 10:07, Du, Lanying wrote:

Dear Allison and Man,

We have the editorial ready. Please see the attachment.

Feel free to let us know if you need further information or have any questions.

Best regards, Lanying

From: Allison Yang/MDPI <u><allison.yang@mdpi.com></u>
Sent: Wednesday, May 1, 2019 9:04 PM
To: Du, Lanying; <u>lifang@umn.edu</u>
Cc: <u>viruses@mdpi.com</u>; <u>man.luo@mdpi.com</u>
Subject: Re: [Viruses] Special Issue "MERS-CoV "- Editorial

Dear Lanying,

Thanks for your reply. We look forward to hearing from you again :-).

Best, Allison

On 5/2/2019 7:22 AM, Du, Lanying wrote:

Dear Allison,

Thanks for checking back about the editorial. We will try to have the editorial ready by late June. But I will let you and Man know if we have any delay on the submission.

Have a good and safe maternity leave.

Best regards, Lanying

From: Allison Yang/MDPI <allison.yang@mdpi.com> Sent: Tuesday, April 30, 2019 5:35 AM To: Du, Lanying <LDu@nybc.org>; lifang@umn.edu Cc: viruses@mdpi.com; man.luo@mdpi.com Subject: [Viruses] Special Issue "MERS-CoV "- Editorial

Dear Lanying, dear Fang,

I am pleased to let you know that we have successfully finalize this special issue with 16 publications. You can have a look at our special issue website:

https://www.mdpi.com/journal/viruses/special\_issues/MERS\_CoV.

In addition, you kindly accepted to write a short editorial for this edition by late June. Could you please confirm that it still works for you? I am asking because I will be on maternity leave from 8 May, you can contact my colleague, Man Luo (CC'd here) if you have the editorial ready.

Thank you, we look forward to hearing from you again.

Best regards, Allison

On 3/1/2019 11:50 AM, Allison Yang/MDPI wrote:

Dear Lanying, dear Fang,

Thank you for your reply. We are pleased to know that you are able to write an editorial for this issue. For the editorial, there is not a standard format, and 2-5 pages will be enough and you can find some examples at: <u>https://www.mdpi.com/1999-4915/10/8/403</u> <u>https://www.mdpi.com/1999-4915/11/2/113</u>. There isn't a specific deadline to add such an Editorial but, of course, the sooner would be the better. How about we check back with you in May?

Thank you, I look forward to your reply.

Best, Allison

On 3/1/2019 11:18 AM, Du, Lanying wrote:

Dear Allison,

Thanks for the update of the special issue.

We'll be glad to write an editorial on this special issue. Is there any format for the editorial?

By the way, both Fang and I have very busy schedules recently, so we won't have time to work on this before June 10. Is it OK to have it ready by late June?

Best regards, Lanying

From: Allison Yang/MDPI <allison.yang@mdpi.com> Sent: Wednesday, February 27, 2019 2:51 AM To: Du, Lanying; lifang@umn.edu Cc: viruses@mdpi.com; liu.6244@osu.edu Subject: [Viruses] Special Issue "MERS-CoV "- Status Report

Dear Lanying, dear Fang,

I am sending you the February update on your Special Issue "MERS-CoV".

Please find below the current status of the SI and attached the "planned papers" file.

Submission deadline: 30 November 2018 (closed) Published papers: 13 Processing papers: 1 Planned papers: 3 I resent messages to the authors this month. Unfortunately, Emmie de Wit

will not be able to submit. Bart L. Haagmans is working on a better version which will be submitted by the end of February. Since I did not hear from David Veesler and Jason McLellan, I think it would be safe to assume they will not submit.

I would like to invite you by this chance to prepare an editorial to summarize our special issue. Of course, we can get back after the last

1-3 papers are in. We will be happy if you accept this invitation.

Thank you, feel free to let me know if you have any questions.

Best, Allison

## LIFESAVING INNOVATION SINCE 1964

#### Donate Blood | Volunteer | Support NYBC

This email transmission and any documents, files or previous email messages attached to it may contain information that is confidential or legally privileged. If you are not the intended recipient or a person responsible for delivering this transmission to the intended recipient, you are hereby notified that you must not read this transmission and that any disclosure, copying, printing, distribution or use of this transmission is strictly prohibited. If you have received this transmission in error, please immediately notify the sender by telephone or return email and delete the original transmission and its attachments without reading or saving in any manner.

About	
From:	
То:	rbaric@email.unc.edu
Cc:	Fang Li <lifang@umn.edu></lifang@umn.edu>
Sent:	November 4, 2019 3:10:47 PM CST
Received:	November 4, 2019 3:10:59 PM CST
Hi Dr. Baric,	
I'm from Dr. Fang L	i's Lab. We want to do an experiment with
Thanks!	
Virus-free. <u>www.avast.co</u>	<u>om</u>

#### Re: Plasmids and cells have been shipped

From:	Tai, Wanbo <wtai@nybc.org></wtai@nybc.org>
То:	
Cc:	Fang Li <lifang@umn.edu>, Du, Lanying <ldu@nybc.org></ldu@nybc.org></lifang@umn.edu>
Sent:	November 14, 2019 2:02:32 PM CST
Received:	November 14, 2019 2:05:35 PM CST
I will let you know	w when I receive them.

Thanks,

Wanb<u>o</u>

From:

Sent: Friday, November 15, 2019 3:34 AM
To: Tai, Wanbo <WTai@nybc.org>
Cc: Fang Li fang@umn.edu>; Du, Lanying <LDu@nybc.org>
Subject: Plasmids and cells have been shipped

Hi Wanbo, We've shipped:

Best,

\_\_\_

Department of Veterinary and Biomedical Sciences, University of Minnesota Twin Cities Animal Science Veterinary Medical Building 1988 Fitch Ave Saint Paul, MN, 55108 +1 612-625-4820

#### LIFESAVING INNOVATION SINCE 1964

#### Donate Blood | Volunteer | Support NYBC

This email transmission and any documents, files or previous email messages attached to it may contain information that is confidential or legally privileged. If you are not the intended recipient or a person responsible for delivering this transmission to the intended recipient, you are hereby notified that you must not read this transmission and that any disclosure, copying, printing, distribution or use of this transmission is strictly prohibited. If you have received this transmission in error, please immediately notify the sender by telephone or return email and delete the original transmission and its attachments without reading or saving in any manner.

## Re: [Viruses] Special Issue "MERS-CoV "- SI Book

From:	Du, Lanying <ldu@nybc.org></ldu@nybc.org>	
То:	Allison Yang/MDPI <allison.yang@mdpi.com>, lifang@umn.edu</allison.yang@mdpi.com>	
Cc:	viruses@mdpi.com	
Sent:	November 19, 2019 7:01:46 PM CST	
Received:	November 19, 2019 7:01:53 PM CST	
Thanks Allison. Yes I was able to download the file this time. We will get back to you for any change		

Yes, I was able to download the file this time. We will get back to you for any changes. Lanying From: Allison Yang/MDPI <allison.yang@mdpi.com> Sent: Tuesday, November 19, 2019 7:40 PM To: Du, Lanying <LDu@nybc.org>; lifang@umn.edu <lifang@umn.edu> Cc: viruses@mdpi.com <viruses@mdpi.com> Subject: Re: [Viruses] Special Issue "MERS-CoV "- SI Book

Dear Lanying,

The file is too large to send as email attachments. Please try this new link:

the link will expire after 7 days).

Thank you, Allison

On 11/20/2019 12:52 AM, Du, Lanying wrote:

Dear Allison, Thanks for the information. Looks like the link has already expired and I cannot download the file. Could you please reset the link or send us the file? Best regards, Lanying From: Allison Yang/MDPI <allison.yang@mdpi.com> Sent: Tuesday, November 19, 2019 1:52 AM To: Du, Lanying <LDu@nybc.org>; lifang@umn.edu <lifang@umn.edu> Cc: viruses@mdpi.com <viruses@mdpi.com> Subject: [Viruses] Special Issue "MERS-CoV "- SI Book

Dear Lanying, dear Fang,

I am sending you the the compiled SI book. You can download the file at

the link will expire after 24 hours).

Could you check and let me know if there is anything to revise? You can highlight and leave comments for us on the PDF file if there is something you would like to revise.

Thank you, we look forward to hearing from you soon.

Best, Allison

#### LIFESAVING INNOVATION SINCE 1964

#### Donate Blood | Volunteer | Support NYBC

This email transmission and any documents, files or previous email messages attached to it may contain information that is confidential or legally privileged. If you are not the intended recipient or a person responsible for delivering this transmission to the intended recipient, you are hereby notified that you must not read this transmission and that any disclosure, copying, printing, distribution or use of this transmission is strictly prohibited. If you have received this transmission in error, please immediately notify the sender by telephone or return email and delete the original transmission and its attachments without reading or saving in any manner.

## Re: [Viruses] Special Issue "MERS-CoV "- SI Book

From:	Allison Yang/MDPI <allison.yang@mdpi.com></allison.yang@mdpi.com>
То:	Du, Lanying <ldu@nybc.org>, lifang@umn.edu</ldu@nybc.org>
Cc:	viruses@mdpi.com
Sent:	November 25, 2019 7:46:47 PM CST
Received:	November 25, 2019 7:46:54 PM CST

Dear Lanying,

Thank you for your confirmation. We will further process the production of the SI book.

Best, Allison

On 11/26/2019 8:13 AM, Du, Lanying wrote:

Dear Allison,

We have checked the file, and it looks good. We have nothing to revise.

Thanks, Lanying

From: Du, Lanying <LDu@nybc.org>
Sent: Tuesday, November 19, 2019 8:02 PM
To: Allison Yang/MDPI <allison.yang@mdpi.com>; lifang@umn.edu
Cc: viruses@mdpi.com
Subject: Re: [Viruses] Special Issue "MERS-CoV "- SI Book

Thanks Allison.

Yes, I was able to download the file this time. We will get back to you for any changes.

Lanying

From: Allison Yang/MDPI <<u>allison.yang@mdpi.com</u>>
Sent: Tuesday, November 19, 2019 7:40 PM
To: Du, Lanying <<u>LDu@nybc.org</u>>; <u>lifang@umn.edu</u> <<u>lifang@umn.edu</u>>
Cc: <u>viruses@mdpi.com</u> <<u>viruses@mdpi.com</u>>
Subject: Re: [Viruses] Special Issue "MERS-CoV "- SI Book

Dear Lanying,

The file is too large to send as email attachments. Please try this new link:

he link will expire after 7 days).

Thank you, Allison

On 11/20/2019 12:52 AM, Du, Lanying wrote:

Dear Allison,

Thanks for the information. Looks like the link has already expired and I cannot download the file. Could you please reset the link or send us the file?

Best regards, Lanying

From: Allison Yang/MDPI <allison.yang@mdpi.com> Sent: Tuesday, November 19, 2019 1:52 AM To: Du, Lanying <LDu@nybc.org>; lifang@umn.edu <lifang@umn.edu> Cc: viruses@mdpi.com <viruses@mdpi.com> Subject: [Viruses] Special Issue "MERS-CoV "- SI Book

Dear Lanying, dear Fang,

I am sending you the the compiled SI book. You can download the file at

the link will expire after 24 hours).

Could you check and let me know if there is anything to revise? You can highlight and leave comments for us on the PDF file if there is something you would like to revise.

Thank you, we look forward to hearing from you soon.

Best, Allison

## LIFESAVING INNOVATION SINCE 1964

#### Donate Blood | Volunteer | Support NYBC

This email transmission and any documents, files or previous email messages attached to it may contain information that is confidential or legally privileged. If you are not the intended recipient or a person responsible for delivering this transmission to the intended recipient, you are hereby notified that you must not read this transmission and that any disclosure, copying, printing, distribution or use of this transmission is strictly prohibited. If you have received this transmission in error, please immediately notify the sender by telephone or return email and delete the original transmission and its attachments without reading or saving in any manner.

# Re: Happy Thanksgiving and meeting next year, June 12-13, 2020

From	Toon Ving stay Ragan adus
	-
	-
From: To: Cc:	Tsan Xiao <tsx@case.edu> Liu, Shan-Lu <liu.6244@osu.edu> zhengzhiming4@gmail.com, haitguo@jupui.edu, tzhou@mail.nih.gov, GCheng@mednet.ucla.edu, liangy@umn.edu, rli@vcu.edu, wjma@ksu.edu, xjmeng@vt.edu, Zhijian.Chen@UTSouthwestern.edu <zhijian.chen@utsouthwestern.edu, uzhu1@umd.edu, jqiu@kumc.edu, julun@uic.edu, fengwei.bai@usm.edu, andyu@iupui.edu, reachxw@vt.edu, gluo@uab.edu, ldu@nybc.org, hxu@tulane.edu, liu_fy@berkeley.edu, shitao.li@okstate.edu, Shan.lu@umassmed.edu, hainu@UTMB.edu &lt; hainu@utmb.edu&gt;, wenzheho@temple.edu, Qfeng4@central.uh.edu, tang@bio.fsu.edu, feng.li@sdstate.edu, ruilu@isu.edu, sxiang2@unl.edu, qiyi.tang@howard.edu, gaos8@upmc.edu, gewang@uchc.edu, xiangy@uthscsa.edu, fzhu@bio.fsu.edu, chen.liang@mcgill.ca, lyuan@vt.edu, fgao@duke.edu, wangjw28@163.com, xfyu1@zju.edu.cn, bzhao@partners.org, jianw@musc.edu, zyang@ksu.edu, yu.cong@nih.gov, weiming.yuan@usc.edu, Zongdi.feng@nationwidechildrens.org, juh13@psu.edu, hengx@missouri.edu, lsu@med.unc.edu, ywu8@gmu.edu, jwu@whu.edu.cn, tshuo@uic.edu, shixia.wang@umassmed.edu, yhe@ipbcams.ac.cn, Pinghui.feng@usc.edu, ju- tao.guo@bblumberg.org, jianz@n10112@gmail.com, ronghai@ucr.edu, jun.zhu@georgetown.edu, yuxingl@som.umaryland.edu, shixia.wang@umassmed.edu, yiangpems.ac.en, Pinghui.feng@usc.edu, ju- tao.guo@bblumberg.org, jianzhu1012@gmail.com, ronghai@ucr.edu, jun.zhu@nih.gov, jiuni.liu@defence.gov.au, Liang.shan@wustl.edu, hlao@duke.edu, yan2@upenn.edu, zxing@umm.edu, haoquanwu@outlook.com, Wenjun.liu@defence.gov.au, Liang.shan@wustl.edu, hlao@duke.edu, yaw103@case.edu, xiangguo.giu@canada.ca, Feng Shao <shaofeng@nibs.ac.ch>, zlshi@wh.iov.cn, klan@whu.edu.cn, zengmsh@mail.sysu.edu.cn, Nan Yan <nan.yan@utsouthwestern.edu>, Zhang, Rong <rongzhang@vustl.edu>, jiinxa@utsouthwestern.edu&gt;, Zhang, Rong <rongzhang@vustl.edu>, tiliwang@upenn.edu, Linheng Li <ll_@stowers.org>, kli1@uthsc.edu, sun.@manvaro.edu, peijun@strubi.ox.ac.uk, jiayu@coh.org, bchen@crystal.harvard.edu, Vehano.Ji@umanitoba.ca, Li, Zhai <zihai@msc.ed< td=""></zihai@msc.ed<></ll_@stowers.org></rongzhang@vustl.edu></rongzhang@vustl.edu></nan.yan@utsouthwestern.edu></shaofeng@nibs.ac.ch></zhijian.chen@utsouthwestern.edu, </liu.6244@osu.edu></tsx@case.edu>
	zhanglinqi@tsinghua.edu.cn, wxiao@temple.edu, Whu@temple.edu, RSun@mednet.ucla.edu, Guangping.Gao@umassmed.edu,
	GMSWANG@nus.edu.sg, peshi@UTMB.EDU <peshi@utmb.edu>, ziying-</peshi@utmb.edu>
	yan@uiowa.edu, lqiao@luc.edu, yong.xiong@yale.edu, Wang, Qiuhong <wang.655@osu.edu>, shuping_tong_md@brown.edu, pinghuif@usc.edu,</wang.655@osu.edu>
•	gaof@im.ac.cn
Sent:	November 28, 2019 1:29:40 PM CST
Received:	November 28, 2019 1:31:20 PM CST
Thanks for shari	ng Happy holidays!

Thanks for sharing. Happy holidays!

Sam

On Thu, Nov 28, 2019, 12:19 PM Liu, Shan-Lu <<u>liu.6244@osu.edu</u>> wrote:

Dear friends and colleagues,

I wish you all a great Thanksgiving holiday!

A few updates:

- 1. We will have our first scientific meeting on June 12-13, 2020, right before the ASV annual meeting (June 13-17) in Fort Collins, Colorado State University. Organizing and scientific committees will be formed soon.
- 2. I am excited to share that Dr. Xiang-Jin (XJ) Meng of Virginia Tech, a distinguished virology and a member of the US National Academy of Science, will be the keynote speaker of this meeting. Details will follow.
- 3. In addition to scientific programs, we will also hold an election; a new leadership team will be elected to serve our community for the next two years.
- 4. Attached please find a brief report of our Kunming meeting, along with a few photos.

Please let me know if you have comments and suggestions.

All best wishes, and happy holidays!

Shan-Lu



Shan-Lu Liu, M.D., Ph.D.

Professor

Co-Director, Viruses and Emerging Pathogens Program

Infectious Diseases Institute

Center for Retrovirus Research

Departments of Veterinary Biosciences, Microbial Infection and Immunity, and Microbiology

The Ohio State University

1900 Coffey Rd, Room 480 VMAB

Columbus, Ohio 43210

Phone: (614) 292-8690

Fax: (614) 292-6473

Email: liu.6244@osu.edu; shan-lu.liu@osumc.edu

## **RE: shipping address**

From:	Baric, Ralph S <rbaric@email.unc.edu></rbaric@email.unc.edu>	
То:		
Cc:	Fang Li <lifang@umn.edu>, Lindesmith, Lisa C <lisal@unc.edu></lisal@unc.edu></lifang@umn.edu>	
Sent:	December 19, 2019 12:04:01 PM CST	
Received:	December 19, 2019 12:04:03 PM CST	
Hi can this be stored at -20oC or what do you suggest? This will occur after Christmas. Ralph		

#### From:

Sent: Wednesday, December 18, 2019 1:35 PM
To: Baric, Ralph S <rbaric@email.unc.edu>
Cc: Fang Li <lifang@umn.edu>; Lindesmith, Lisa C <lisal@unc.edu>
Subject: Re: shipping address

Hi Dr. Baric,

Here's the tracking number:

The package contains 3 tubes of CEACAM1A (12.75 mg/ml, C-terminal His-tag), 2 tubes of Trypsin (10 mg/ml) and 1 tube of Soybean trypsin inhibitor (STI, 10 mg/ml).

Thanks,

On Wed, Dec 18, 2019 at 11:17 AM Baric, Ralph S <<u>rbaric@email.unc.edu</u>> wrote:

Lisa Lindesmith University of North Carolina 3109 MHRC 135 Dauer Dr. Chapel Hill, NC 27599 Ph: 919-966-4689

#### From:

Sent: Tuesday, December 17, 2019 3:50 PM
To: Baric, Ralph S <<u>rbaric@email.unc.edu</u>>
Cc: Fang Li <<u>lifang@umn.edu</u>>
Subject: Re: About MHV live virus infection assay

All these experiments need to be done in a receptor-expressed cell line, as well as a non-receptorexpressed cell line.

Thanks,

On Tue, Dec 17, 2019 at 2:41 PM

wrote:

Hi Dr. Baric

Could you please give me your shipping address? CEACAM1A could be shipped out tomorrow.

The treatment conditions for this experiment are as follows.

a. No virus infection or inactivated virus infection

b. MHV virus infection without any treatment

c. Pre-treatment of MHV virus with trypsin, and then do infection after stopping trypsin treatment.

d. Incubate MHV virus with CEACAM1A for at least 1 h at 37 °C (let CEACAM1A having enough time to trigger conformational changes on MHV spike). After incubation, treat the sample with trypsin and then do infection after stopping trypsin treatment.

e. without any treatment to the viruses, just add the sample amount of CEACAM1A to the cells during MHV virus infection.

For purified pseudoviruses, the concentration of trypsin we used is 0.001mg/ml and time for treatment is 15-20 min.

If the virus is not purified and just packaged in medium with FBS, the concentration of trypsin used should be largely increased (eg. 0.05-0.1 mg/ml for pseudovirus).

For the concentration of CEACAM1A, it's hard to say. The amount we used during pseudovirus assay is excess (final concentration is about 5 ug/ml).

By the way, the mutation for 422-CoV spike is R302H.

Thanks,

## **Re: shipping address**

From:	
To:	Baric, Ralph S <rbaric@email.unc.edu></rbaric@email.unc.edu>
Cc:	Fang Li <li>fang@umn.edu&gt;, Lindesmith, Lisa C <lisal@unc.edu></lisal@unc.edu></li>
Sent:	December 19, 2019 12:11:28 PM CST
Received:	December 19, 2019 12:11:42 PM CST
Hi Dr. Baric,	

Yes, it's better to be stored at -20C.

Thanks,

On Thu, Dec 19, 2019 at 12:04 PM Baric, Ralph S <<u>rbaric@email.unc.edu</u>> wrote:

Hi can this be stored at -20oC or what do you suggest? This will occur after Christmas. Ralph

From:

Sent: Wednesday, December 18, 2019 1:35 PM
To: Baric, Ralph S <<u>rbaric@email.unc.edu</u>>
Cc: Fang Li <<u>lifang@umn.edu</u>>; Lindesmith, Lisa C <<u>lisal@unc.edu</u>>
Subject: Re: shipping address

Hi Dr. Baric,

Here's the tracking number:

The package contains 3 tubes of CEACAM1A (12.75 mg/ml, C-terminal His-tag), 2 tubes of Trypsin (10 mg/ml) and 1 tube of Soybean trypsin inhibitor (STI, 10 mg/ml).

Thanks,

Lisa Lindesmith

University of North Carolina

3109 MHRC

135 Dauer Dr.

Chapel Hill, NC 27599

Ph: 919-966-4689

From: Sent: Tuesday, December 17, 2019 3:50 PM To: Baric, Ralph S <<u>rbaric@email.unc.edu</u>> Cc: Fang Li <<u>lifang@umn.edu</u>> Subject: Re: About MHV live virus infection assay

All these experiments need to be done in a receptor-expressed cell line, as well as a non-receptorexpressed cell line.

Thanks,

On Tue, Dec 17, 2019 at 2:41 PM wrote:

Hi Dr. Baric

Could you please give me your shipping address? CEACAM1A could be shipped out tomorrow.

The treatment conditions for this experiment are as follows.

a. No virus infection or inactivated virus infection

b. MHV virus infection without any treatment

c. Pre-treatment of MHV virus with trypsin, and then do infection after stopping trypsin treatment.

d. Incubate MHV virus with CEACAM1A for at least 1 h at 37 °C (let CEACAM1A having enough time to trigger conformational changes on MHV spike). After incubation, treat the sample with trypsin and then do infection after stopping trypsin treatment.

e. without any treatment to the viruses, just add the sample amount of CEACAM1A to the cells during MHV virus infection.

For purified pseudoviruses, the concentration of trypsin we used is 0.001mg/ml and time for treatment is 15-20 min.

If the virus is not purified and just packaged in medium with FBS, the concentration of trypsin used should be largely increased (eg. 0.05-0.1 mg/ml for pseudovirus).

For the concentration of CEACAM1A, it's hard to say. The amount we used during pseudovirus assay is excess (final concentration is about 5 ug/ml).

By the way, the mutation for 422-CoV spike is R302H.

Thanks,

## ACVA/SCBA-Virology Division: 2019 Year in Review

From:	Liu, Shan-Lu <liu.6244@osu.edu></liu.6244@osu.edu>
From: To:	Liu, Shan-Lu <li>Liu, Shan-Lu <li>Liu, Shan-Lu <li>Liu, Shan-Lu <li>Liu, Shan-Lu </li> <li>Zhengzhiming4@gmail.com, haitguo@iupui.edu, tzhou@mail.nih.gov,</li> <li>GCheng@mednet.ucla.edu, liangy@umn.edu, lil@vcu.edu, wjma@ksu.edu,</li> <li>zhangyj@umd.edu, zhu1@umd.edu, jqiu@kumc.edu, lilun@uic.edu,</li> <li>fengwei.bai@usm.edu, andyu@iupui.edu, reachxw@vt.edu, gluo@uab.edu,</li> <li>ldu@nybc.org, hxu@tulane.edu, liu_fy@berkeley.edu, shitao.li@okstate.edu,</li> <li>Shan.lu@umassmed.edu, haihu@UTMB.edu, wenzheho@temple.edu,</li> <li>Qfeng4@central.uh.edu, tang@bio.fsu.edu, feng.li@sdstate.edu,</li> <li>ruihu@isu.edu, sxiang2@unl.edu, qiyi.tang@howard.edu, dingsw@ucr.edu,</li> <li>guohua@missouri.edu, bling@tulane.edu, junwang@pharmacy.arizona.edu,</li> <li>lifang@urm.edu, wang518@urmd.edu, gaos8@upmc.edu,</li> <li>pewang@uchc.edu, xiangy@uthscsa.edu, fzhu@bio.fsu.edu,</li> <li>rcha.gmcgill.ca, lyuan@vt.edu, fgao@duke.edu, wangiv28@163.com,</li> <li>xfyu1@ziu.edu.c., bzhao@partners.org, jianw@musc.edu, zyang@ksu.edu,</li> <li>yu.cong@nih.gov, weiming.yuan@usc.edu,</li> <li>Zongdi.feng@nationwidechildrens.org, juh13@psu.edu, hengx@missouri.edu,</li> <li>Bsibajiang@fudan.edu.cn, sjiang@nybc.org, pinwang@usc.edu,</li> <li>rzhao@som.umaryland.edu, shuylong@mail.sysu.edu.cn,</li> <li>xuefeng.liu@georgetown.edu, yuki@jibocams.ac.cn, Pinghui.feng@usc.edu,</li> <li>jun.zhu@nih.gov, jiianzhu1012@gmail.com, ronghai@ucr.edu,</li> <li>jun.guo, jiianzhu1012@gmail.com, ronghai@ucr.edu,</li> <li>jun.guo, jiianz@hu1012@gmail.com, ronghai@ucr.edu,</li> <li>jun.guo, jiianz@hu1012@gmail.com, ronghai@ucr.edu,</li> <li>jiiang@cohoko.com, Wenjun.liu@defence.gov.au,&lt;</li></li></li></li>
	zihai@musc.edu, zqin@uams.edu, guodeyin@www.sysu.edu.cn
Sent:	December 29, 2019 8:56:07 AM CST
Received:	December 29, 2019 8:58:13 AM CST
Attachments:	ACVASCBA-Virology 2019 year in review.pdf

#### **Dear Colleagues and Friends:**

Happy new year! I wish you all a healthy and productive 2020!

I would like to share the below summary on our major activities in 2019.

#### ACVA/SCBA-Virology Division: 2019 Year in Review (chronologically)

1. Continuous and focused discussion on the Science letter "Racial Profiling Harms Science" (original title "Racial Profiling Harms American Science and Innovation").

- Seven Chinese or Chinese American scientists, including 5 members of ACVA/SCBA-Virology Division, elected to the American Academy of Microbiology (AAM) - Genhong Cheng(程根宏), Pinghui Feng(冯平辉), Guangping Gao (高光坪), Jake T Liang (連展阳), Zhengli Shi(石正丽), Yumei Wen (闻玉梅), Richard Zhao(赵玉琪).
- 3. Themed discussion on the universal influenza vaccine, vectored ImmunoProphylaxis, and attenuated influenza vaccine.
- 4. Themed discussion of Open Access journal publishing.
- 5. Debate and discussion on the definition of "racial profiling": Chinese translations, differences between "racial profiling" and "racial discrimination", and differences in Chinese translations: "种族标签,种族偏见,种族歧视".
- 6. Themed discussion on virus-host evolutionary arms races: HIV and others.
- 7. Ultimate publication of the Science letter on March 21, 2019 (online) sagas and stories behind the scenes.
- 8. Responses to the Science letter and media reports "The Scientist", "知识分子", and others.
- 9. Discussion and responses to US institution's statements, Emory/MD Anderson faculty firing, and NIH's foreign influences and FBI investigations.
- Establishment of the ACVA/SCBA-Virology Division website (<u>https://sites.google.com/view/scba-virology/home</u>), as well as collection and distribution of membership list (<u>https://sites.google.com/view/scba-virology/members</u>).
- 11. Dr. George F. Gao elected to the US National Academy of Sciences as International Member (formerly called Foreign Associate).
- 12. Dr. Zongdi Feng (冯枞棣) won the 2019 ASV's Ann Palmenberg Junior Investigator's award.
- 13. ACVA/SCBA-Virology participation in the 17<sup>th</sup> SCBA International Symposium, Kunming, July 24-28, 2019, and scientific workshop and social gathering at the 2<sup>nd</sup> ACVA/SCBA-virology meeting in Kunming, July 28, 2019.
- 14. Response and discussion on the role of  $\alpha 4\beta 7$  antibody in the control of HIV/SIV infection: 3 Science papers with all negative results what has gone wrong and what is next?
- 15. Dr. Feng Shao won the 2019 Future Scientific Prize in Biological Sciences: congratulations and discussions on the scientific evaluation systems in China ideas and solutions.
- 16. Three members among the 2019 Journal of Virology top 25 reviewers: Drs. Dongdi Feng (冯枞棣), Bin He (何斌), and Dong-Yan Jin (金冬雁); note that Dr. Bin He is PhD advisor of Dr. Feng, and both have been on the list multiple times, including 2018 (Drs. Ju-tao Guo and Jianming Hu were among the 2018's JVI top 25 reviewers)
- 17. Response and discussion about the 2019 Lasker award for the discovery of T and B development.

- 18. Overwhelming responses to Dr. Xuetao Cao's publication issues raised by <u>Pubpeer.com</u>, and heated discussion on scientific misconduct in general.
- 19. Heated discussion on publishing in CNS (Cell, Nature and Science), selection of conference speakers, and scientific community networking.
- 20. Themed discussion on self-plagiarism and direct feedback from Editor in Chiefs of Journal of Virology (Roz Sandri-Goldin), Journal of Immunology (Gene Oltz), Viruses (Eric Freed), Emerging Microbes and Infections (Shan Lu), etc.
- 21. Themed discussion on publications of structural biology studies in CNS a scientific favor or true advance in biology?
- 22. Themed discussion on US patents and institution royalties why are they different?
- 23. Themed discussion on viral entry: definition of viral receptors requirements and pitfalls.

Shan-Lu Liu, MD, PhD President of ACVA/SCBA-Virology The Ohio State University

## **Re: shipping address**

From:

To: Baric, Ralph S <rbaric@email.unc.edu>

Fang Li lifang@umn.edu>

Cc: Lindesmith, Lisa C <lisal@unc.edu>

Sent: January 6, 2020 11:26:39 AM CST

Hi Ralph and Lisa,

Happy new year!

How are things going with the MHV experiment? Just a friendly reminder that we will need to send the revision back to the journal before February 4th and we will also need some time to do the writing.

has finished all of the pseudovirus assays. The results are just what we expected. If you have any questions or need help with anything, please let **w** know.

Thanks, Fang

On Wed, Dec 18, 2019 at 11:17 AM Baric, Ralph S <<u>rbaric@email.unc.edu</u>> wrote:

Lisa Lindesmith

University of North Carolina

3109 MHRC

135 Dauer Dr.

Chapel Hill, NC 27599

Ph: 919-966-4689

From: Sent: Tuesday, December 17, 2019 3:50 PM To: Baric, Ralph S <<u>rbaric@email.unc.edu</u>> Cc: Fang Li <<u>lifang@umn.edu</u>> Subject: Re: About MHV live virus infection assay

All these experiments need to be done in a receptor-expressed cell line, as well as a non-receptor-expressed cell line.

Thanks,

On Tue, Dec 17, 2019 at 2:41 PM

wrote:

Hi Dr. Baric

Could you please give me your shipping address? CEACAM1A could be shipped out tomorrow.

The treatment conditions for this experiment are as follows.

a. No virus infection or inactivated virus infection

b. MHV virus infection without any treatment

c. Pre-treatment of MHV virus with trypsin, and then do infection after stopping trypsin treatment.

d. Incubate MHV virus with CEACAM1A for at least 1 h at 37 °C (let CEACAM1A having enough time to trigger conformational changes on MHV spike). After incubation, treat the sample with trypsin and then do infection after stopping trypsin treatment.

e. without any treatment to the viruses, just add the sample amount of CEACAM1A to the cells during MHV virus infection.

For purified pseudoviruses, the concentration of trypsin we used is 0.001mg/ml and time for treatment is 15-20 min.

If the virus is not purified and just packaged in medium with FBS, the concentration of trypsin used should be largely increased (eg. 0.05-0.1 mg/ml for pseudovirus).

For the concentration of CEACAM1A, it's hard to say. The amount we used during pseudovirus assay is excess (final concentration is about 5 ug/ml).

By the way, the mutation for 422-CoV spike is R302H.

Thanks,

University of Minnesota Twin Cities 612-625-6149, <u>lifang@umn.edu</u> <u>http://www.msi.umn.edu/~lifang</u>

#### Re: new coronavirus from Wuhan

From:Fang Li <lifang@umn.edu>To:Baric, Ralph S <rbaric@email.unc.edu>Sent:January 9, 2020 2:51:29 PM CST

Hi Ralph,

Sorry I missed your email earlier today. I am available for the rest of the day. Please let me know when you are available to talk.

Best regards, Fang

On Thu, Jan 9, 2020 at 12:05 PM Baric, Ralph S <<u>rbaric@email.unc.edu</u>> wrote:

Hi fang, do you have 30 mins available now? Ralph

From: Fang Li <<u>lifang@umn.edu</u>> Sent: Thursday, January 9, 2020 1:13 AM To: Baric, Ralph S <<u>rbaric@email.unc.edu</u>> Subject: new coronavirus from Wuhan

Hi Ralph,

I assume you have heard the news. Will you be available to talk on the phone?

Best,

Fang

--

Fang Li, Ph.D. Associate Professor Department of Veterinary and Biomedical Sciences University of Minnesota Twin Cities 612-625-6149, <u>lifang@umn.edu</u> <u>http://www.msi.umn.edu/~lifang</u>

Fang Li, Ph.D.

Associate Professor Department of Veterinary and Biomedical Sciences University of Minnesota Twin Cities 612-625-6149, <u>lifang@umn.edu</u> <u>http://www.msi.umn.edu/~lifang</u>

# Re: shipping address

From: To: Cc: Sent: Received: Hi Dr. Baric,	Fang Li <lifang@umn.edu> Baric, Ralph S <rbaric@email.unc.edu>, Lindesmith, Lisa C <lisal@unc.edu> January 10, 2020 2:21:24 PM CST January 10, 2020 2:21:38 PM CST</lisal@unc.edu></rbaric@email.unc.edu></lifang@umn.edu>
Thanks for offerin	g the . Here's the shipping address,
1988 F Saint Paul, MN. 5:	Titch Ave. 5108.
Thanks,	
On Mon, Jan 6, 20 Hi Ralph and Li	20 at 11:27 AM Fang Li < <u>lifang@umn.edu</u> > wrote: sa,
Happy new year	·!
U	going with the MHV experiment? Just a friendly reminder that we will need to send the the journal before February 4th and we will also need some time to do the writing.
	d all of the pseudovirus assays. The results are just what we expected. If you have any ed help with anything, please let know.
Thanks, Fang	
On Wed, Dec 13	8, 2019 at 11:17 AM Baric, Ralph S < <u>rbaric@email.unc.edu</u> > wrote:

University of North Carolina

3109 MHRC

135 Dauer Dr.

Chapel Hill, NC 27599

Ph: 919-966-4689

#### From

Sent: Tuesday, December 17, 2019 3:50 PM To: Baric, Ralph S <<u>rbaric@email.unc.edu</u>> Cc: Fang Li <<u>lifang@umn.edu</u>> Subject: Re: About MHV live virus infection assay All these experiments need to be done in a receptor-expressed cell line, as well as a non-receptor-expressed cell line.

Thanks,

On Tue, Dec 17, 2019 at 2:41 PM wrote:

Hi Dr. Baric

Could you please give me your shipping address? CEACAM1A could be shipped out tomorrow.

The treatment conditions for this experiment are as follows.

a. No virus infection or inactivated virus infection

b. MHV virus infection without any treatment

c. Pre-treatment of MHV virus with trypsin, and then do infection after stopping trypsin treatment.

d. Incubate MHV virus with CEACAM1A for at least 1 h at 37 °C (let CEACAM1A having enough time to trigger conformational changes on MHV spike). After incubation, treat the sample with trypsin and then do infection after stopping trypsin treatment.

e. without any treatment to the viruses, just add the sample amount of CEACAM1A to the cells during MHV virus infection.

For purified pseudoviruses, the concentration of trypsin we used is 0.001mg/ml and time for treatment is 15-20 min.

If the virus is not purified and just packaged in medium with FBS, the concentration of trypsin used should be largely increased (eg. 0.05-0.1 mg/ml for pseudovirus).

For the concentration of CEACAM1A, it's hard to say. The amount we used during pseudovirus assay is excess (final concentration is about 5 ug/ml).

By the way, the mutation for 422-CoV spike is R302H.

Thanks,



Fang Li, Ph.D. Associate Professor Department of Veterinary and Biomedical Sciences University of Minnesota Twin Cities 612-625-6149, <u>lifang@umn.edu</u> <u>http://www.msi.umn.edu/~lifang</u>

#### Re: new coronavirus from Wuhan

From:Fang Li <lifang@umn.edu>To:Baric, Ralph S <rbaric@email.unc.edu>Sent:January 10, 2020 2:55:52 PM CST

Hi Ralph,

Nice talking to you. Let's work together to win the race against this new virus.

Please see the following paper: https://www.ncbi.nlm.nih.gov/pubmed/17314167

But based on what we know so far, this time palm civets can probably be ruled out.

Best, Fang

On Fri, Jan 10, 2020 at 11:25 AM Baric, Ralph S <<u>rbaric@email.unc.edu</u>> wrote:

Sounds good. Forgot my cell phone today, so call 919-966-3895 or send me a number and I'll call. Talk with you soon. Ralph

From: Fang Li <<u>lifang@umn.edu</u>>
Sent: Friday, January 10, 2020 11:40 AM
To: Baric, Ralph S <<u>rbaric@email.unc.edu</u>>
Subject: Re: new coronavirus from Wuhan

sure, I can adjust my schedule. 2 pm of your time?

On Fri, Jan 10, 2020 at 10:30 AM Baric, Ralph S <<u>rbaric@email.unc.edu</u>> wrote:

Yes meeting with company today, after 2PM?

From: Fang Li <<u>lifang@umn.edu</u>> Sent: Friday, January 10, 2020 11:23 AM To: Baric, Ralph S <<u>rbaric@email.unc.edu</u>> Subject: Re: new coronavirus from Wuhan

Hi Ralph,

Will you be available to talk today? I will be available before 2 pm or after 4 pm of your time.

Fang

On Thu, Jan 9, 2020 at 12:12 AM Fang Li <<u>lifang@umn.edu</u>> wrote:

Hi Ralph,

I assume you have heard the news. Will you be available to talk on the phone?

Best,

Fang

--

Fang Li, Ph.D. Associate Professor Department of Veterinary and Biomedical Sciences University of Minnesota Twin Cities 612-625-6149, <u>lifang@umn.edu</u> <u>http://www.msi.umn.edu/~lifang</u>

--

\*\*\*\*\*

Fang Li, Ph.D. Associate Professor Department of Veterinary and Biomedical Sciences University of Minnesota Twin Cities 612-625-6149, <u>lifang@umn.edu</u> <u>http://www.msi.umn.edu/~lifang</u>

--

Fang Li, Ph.D. Associate Professor Department of Veterinary and Biomedical Sciences University of Minnesota Twin Cities 612-625-6149, <u>lifang@umn.edu</u> <u>http://www.msi.umn.edu/~lifang</u>

## RE: FW: Rg novel coronavirus

From:	Baric, Ralph S <rbaric@email.unc.edu></rbaric@email.unc.edu>
То:	Fang Li <lifang@umn.edu></lifang@umn.edu>
Sent:	January 12, 2020 9:20:00 AM CST
Received:	January 12, 2020 9:20:05 AM CST

Hi Fang, 5 new sequences have been downloaded. Sure I'd be glad to take a look and participate in the paper. Send it along. ralph

From: Fang Li <lifang@umn.edu> Sent: Saturday, January 11, 2020 9:08 PM To: Baric, Ralph S <rbaric@email.unc.edu> Subject: Re: FW: Rg novel coronavirus

Thanks, Ralph.

I am working on a manuscript discussing **sector and an analysis** of this virus based on the newly released sequence information as well as our previous decade-long structural analysis of SARS. The manuscript should be ready tomorrow and we are aiming to submit it on Monday. Would you be interested in being a co-author of the paper?

Best, Fang

On Fri, Jan 10, 2020 at 8:13 PM Baric, Ralph S <<u>rbaric@email.unc.edu</u>> wrote:

http://virological.org/t/initial-genome-release-of-novel-coronavirus/319

Fang Li, Ph.D. Associate Professor Department of Veterinary and Biomedical Sciences University of Minnesota Twin Cities 612-625-6149, <u>lifang@umn.edu</u> <u>http://www.msi.umn.edu/~lifang</u>

## Re: manuscript on Wuhan coronavirus

From: Fang Li <lifang@umn.edu>

To: Baric, Ralph S <rbaric@email.unc.edu>

- Cc: Graham, Rachel <rlgraham@email.unc.edu>
- Sent: January 13, 2020 3:09:02 PM CST

Thanks, Ralph and Rachel. I will add Rachel to the author list.

I thought about making predictions on the potential intermediate hosts for WH-CoV, but I don't want to be wrong. :-) So I played it safe.

What journals should we try? Any suggestions?

Best, Fang

On Mon, Jan 13, 2020 at 11:22 AM Baric, Ralph S <<u>rbaric@email.unc.edu</u>> wrote:

From: Fang Li <<u>lifang@umn.edu</u>> Sent: Monday, January 13, 2020 4:14 AM To: Baric, Ralph S <<u>rbaric@email.unc.edu</u>>;

coronavirus

Dear all,

Please see attached the manuscript. Please send your comments back to me by the end of the day (Monday). I will submit it on Monday night.

Thanks,

Fang

--

Fang Li, Ph.D. Associate Professor Department of Veterinary and Biomedical Sciences University of Minnesota Twin Cities 612-625-6149, <u>lifang@umn.edu</u> <u>http://www.msi.umn.edu/~lifang</u>

Fang Li, Ph.D. Associate Professor Department of Veterinary and Biomedical Sciences University of Minnesota Twin Cities 612-625-6149, <u>lifang@umn.edu</u> <u>http://www.msi.umn.edu/~lifang</u>

## **RE: manuscript on Wuhan coronavirus**

From:	Baric, Ralph S <rbaric@email.unc.edu></rbaric@email.unc.edu>
То:	Fang Li <lifang@umn.edu></lifang@umn.edu>
Sent:	January 13, 2020 6:33:53 PM CST
Received:	January 13, 2020 6:33:56 PM CST

Hi Fang,

I'm not sure what the best journal is for the paper. mBIO has a short

communication paper. JID might be interested. I don't know whether any of the intermediate nature/science journals will bite. Ralph

From: Fang Li lifang@umn.edu>
Sent: Monday, January 13, 2020 4:23 PM
To: Graham, Rachel <rlgraham@email.unc.edu>
Cc: Baric, Ralph S <rbaric@email.unc.edu>
Subject: Re: manuscript on Wuhan coronavirus

Hi Rachel,

Could you increase the font size in the tree figure?

Thanks, Fang

On Mon, Jan 13, 2020 at 12:33 PM Graham, Rachel <<u>rlgraham@email.unc.edu</u>> wrote:

Hi Fang,

Please find the tree, figure legend, and methods text (if needed) attached. Please let me know if you have any questions or would like anything changed (i.e., the name of WH-CoV\_Original).

Rachel

Rachel Graham, Ph.D. Assistant Professor Baric Lab | UNC-Chapel Hill (919) 966-4689

On January 13, 2020 at 12:22:53 PM, Baric, Ralph S (rbaric@email.unc.edu) wrote:

From: Fang Li <<u>lifang@umn.edu</u>> Sent: Monday, January 13, 2020 4:14 AM To: Baric, Ralph S <<u>rbaric@email.unc.edu</u>>;

Subject: manuscript on Wuhan coronavirus

Dear all,

Please see attached the manuscript. Please send your comments back to me by the end of the day (Monday). I will submit it on Monday night.

Thanks, Fang --Fang Li, Ph.D. Associate Professor

Associate Professor Department of Veterinary and Biomedical Sciences University of Minnesota Twin Cities 612-625-6149, <u>lifang@umn.edu</u> <u>http://www.msi.umn.edu/~lifang</u>

Fang Li, Ph.D. Associate Professor Department of Veterinary and Biomedical Sciences University of Minnesota Twin Cities 612-625-6149, <u>lifang@umn.edu</u> <u>http://www.msi.umn.edu/~lifang</u>

# RE: NIH Automated Email: Progress Report for Grant 5 R01 Al139092-03, Due by 03/15/2020

From:	Han, Jeffrey <khan@nybc.org></khan@nybc.org>
То:	Du, Lanying <ldu@nybc.org>, Jiang Zhu (jiang@scripps.edu) <jiang@scripps.edu>, Perlman, Stanley <stanley-perlman@uiowa.edu>, Fang Li <lifang@umn.edu></lifang@umn.edu></stanley-perlman@uiowa.edu></jiang@scripps.edu></ldu@nybc.org>
Sent:	January 15, 2020 10:22:52 AM CST
Received:	January 15, 2020 10:23:01 AM CST
Attachments:	Performance Site Location.pdf, All Personnel Report Form.pdf

Good morning all,

The following items I would need from you to complete the RPPR.

- 1. All Personnel Report list all key and non-key personnel. Don't need to enter in SSN or DoB
- 2. Primary Location Site Need to update the primary location site
- 3. Other Support for Key Personnel (Word) For RPPRs, NIH wants active and inactive grants that had changed over the past year. Also, mention if there were any new active grants that was added since 03/15/2019.

Regards,

From: Du, Lanying <LDu@nybc.org>
Sent: Wednesday, January 15, 2020 11:16 AM
To: Jiang Zhu (jiang@scripps.edu) <jiang@scripps.edu>; Perlman, Stanley <stanley-perlman@uiowa.edu>; 'Fang Li'<<li>lifang@umn.edu>
Cc: Han, Jeffrey <KHan@nybc.org>
Subject: FW: NIH Automated Email: Progress Report for Grant 5 R01 Al139092-03, Due by 03/15/2020

Dear all,

The 2<sup>nd</sup> progress report on our R01 grant will be due by 03/15/2020.

Our grant officer Jeff (cc'ed) will send you a list of files required from your schools and the related deadlines.

Regarding the science part of the report, please summarize the work you have done in the past year, including any publications on this grant and the work to be done for the next step, and send to me by Feb. 20, 2020 if possible.

Stanley is doing some animal challenge studies, and hopefully we can get some data by then.

Thanks, Lanying

From: era-notify@mail.nih.gov <era-notify@mail.nih.gov>
Sent: Wednesday, January 15, 2020 6:02 AM
To: Du, Lanying <<u>LDu@nybc.org</u>>
Subject: NIH Automated Email: Progress Report for Grant 5 R01 Al139092-03, Due by 03/15/2020

\*\*\* This is an automated notification - Please do not reply to this message. \*\*\*

The progress report for NIH Grant Number is due by 03/15/2020.

The next budget period start date for the above-referenced award is 05/01/2020. The due date for Progress Reports for grants excluded from the Streamlined Non-Competing Award Process (SNAP) authorities grants is the 1st of the month preceding the month in which the current budget period ends (e.g., if the budget period ends 11/30, the due date is 10/1). If the 1st falls on a weekend or Federal holiday, the due date is automatically extended to the next business day. If you are unsure whether the award is excluded from SNAP authorities, check the Notice of Award (NoA) under Section III Terms and Conditions.

**NOTE: NIH POLICY REQUIRES ELECTRONIC SUBMISSION OF ALL ANNUAL PROGRESS REPORTS USING THE RPPR MODULE IN eRA COMMONS** (see <u>NOT-OD-15-014</u>). RPPR instructions and resoures can be found at <u>http://grants.nih.gov/grants/rppr/index.htm</u>.

Questions regarding the eRA Commons should be addressed to:

eRA Commons Help Desk

Web: <u>http://era.nih.gov/help/</u> (Preferred method of contact)

Toll-free: 1-866-504-9552

Phone:301-402-7469

Hours: Mon-Fri, 7 a.m. to 8 p.m. Eastern Time

Please submit the progress report by the due date noted above. If you have already submitted the progress report, disregard this notice.

Thank you.

LIFESAVING INNOVATION SINCE 1964

#### Donate Blood | Volunteer | Support NYBC

This email transmission and any documents, files or previous email messages attached to it may contain information that is confidential or legally privileged. If you are not the intended recipient or a person responsible for delivering this transmission to the intended recipient, you are hereby notified that you must not read this transmission and that any disclosure, copying, printing, distribution or use of this transmission is strictly prohibited. If you have received this transmission in error, please immediately notify the sender by telephone or return email and delete the original transmission and its attachments without reading or saving in any manner.

#### 1. Performance Site Location.pdf

Туре:	application/pdf				
Size:	143 KB (146,744 bytes)				

#### 2. All Personnel Report Form.pdf

Туре:	application/pdf					
Size:	618 KB (633,201 bytes)					

## Project/Performance Site Location(s)

rganization Name:	
UNS Number:	
Street1:	
Street2:	
City:	County:
State:	
Province:	
<sup>r</sup> Country:	
ZIP / Postal Code:	* Project/ Performance Site Congressional District:
roject/Performanc	e Site Location I am submitting an application as an individual, and not on behalf of a company, state, local or tribal government, academia, or other type of organization.
-	
Organization Name:	
Project/Performanc Drganization Name: DUNS Number:	
Organization Name: DUNS Number: * Street1:	
Drganization Name: DUNS Number: Street1:	
Drganization Name: DUNS Number: Street1: Street2: City:	local or tribal government, academia, or other type of organization.
Organization Name: DUNS Number:  Street1: City: State:	local or tribal government, academia, or other type of organization.
Organization Name:	local or tribal government, academia, or other type of organization.

Program Director/Principal Investigator (Last, First, Middle):

#### ALL PERSONNEL REPORT

GRANT NUMBER

Place this form at the end of the signed original copy of the application. Do not duplicate.

Always list the PD/PI(s). In addition, list all other personnel who participated in the project during the current budget period for at least one person month or more, regardless of the source of compensation (a person month equals approximately 160 hours or 8.3% of annualized effort). Use the following abbreviated categories for describing Role on Project:

- PD/PI
- Co-Investigator
- Faculty
- Postdoctoral (scholar, fellow, or other postdoctoral position)
- Technician
- Staff Scientist (doctoral level)

- Statistician
- Graduate Student (research assistant)
- Non-student Research Assistant
- Undergraduate Student
- High School Student
- Consultant
- Other (please specify)

If personnel are supported by a Reentry or Diversity Supplement please indicate such after the Role on Project, using the following abbreviations: RS - Reentry Supplement; DS - Diversity Supplement.

Use Cal (calendar), Acad, or Summer to enter months devoted to project.

Commons ID	Name	Degree(s)	SSN (last 4 digits)	Role on Project	DoB (MM /YY)	Cal	Acad	Summer
	Nane	Degree(3)	uigitaj			Uai	Acau	Guilline

## Re: new R01 application on Wuhan coronavirus

From:Fang Li <lifang@umn.edu>To:Baric, Ralph S <rbaric@email.unc.edu>Sent:January 19, 2020 10:33:29 PM CST

Talk Monday afternoon?

On Wed, Jan 15, 2020 at 6:19 PM Baric, Ralph S <<u>rbaric@email.unc.edu</u>> wrote:

Sure! I'll send some times over the next hr.congrats on getting it sent out for review. Ralph

From: Fang Li <<u>lifang@umn.edu</u>>
Sent: Wednesday, January 15, 2020 5:42 PM
To: Baric, Ralph S <<u>rbaric@email.unc.edu</u>>
Subject: new R01 application on Wuhan coronavirus

Hi Ralph,

Our manuscript is being sent out by Science for in-depth review.

I am thinking that we should try to submit a new R01 together on this new virus for the mid Feb deadline. What do you think? Talk on the phone tomorrow?

Best,

Fang

--

\*\*\*\*\*\*\*\*\*\*

Fang Li, Ph.D. Associate Professor Department of Veterinary and Biomedical Sciences University of Minnesota Twin Cities 612-625-6149, <u>lifang@umn.edu</u> <u>http://www.msi.umn.edu/~lifang</u>

Fang Li, Ph.D. Associate Professor Department of Veterinary and Biomedical Sciences University of Minnesota Twin Cities 612-625-6149, <u>lifang@umn.edu</u> http://www.msi.umn.edu/~lifang

# RE: new R01 application on Wuhan coronavirus

From:	Baric, Ralph S <rbaric@email.unc.edu></rbaric@email.unc.edu>
To:	Fang Li <lifang@umn.edu></lifang@umn.edu>
Sent:	January 20, 2020 4:21:52 AM CST
Received:	January 20, 2020 4:21:59 AM CST
Yes, 4PM okay	

From: Fang Li lifang@umn.edu>
Sent: Sunday, January 19, 2020 11:33 PM
To: Baric, Ralph S <rbaric@email.unc.edu>
Subject: Re: new R01 application on Wuhan coronavirus

Talk Monday afternoon?

On Wed, Jan 15, 2020 at 6:19 PM Baric, Ralph S <<u>rbaric@email.unc.edu</u>> wrote:

Sure! I'll send some times over the next hr.congrats on getting it sent out for review. Ralph

From: Fang Li <<u>lifang@umn.edu</u>>
Sent: Wednesday, January 15, 2020 5:42 PM
To: Baric, Ralph S <<u>rbaric@email.unc.edu</u>>
Subject: new R01 application on Wuhan coronavirus

Hi Ralph,

Our manuscript is being sent out by Science for in-depth review.

I am thinking that we should try to submit a new R01 together on this new virus for the mid Feb deadline. What do you think? Talk on the phone tomorrow?

Best,

Fang

Fang Li, Ph.D. Associate Professor Department of Veterinary and Biomedical Sciences University of Minnesota Twin Cities 612-625-6149, <u>lifang@umn.edu</u> <u>http://www.msi.umn.edu/~lifang</u>

--

# Re: new R01 application on Wuhan coronavirus

From:
To:
Sent:
Received:
01 / 11 /

Fang Li <lifang@umn.edu> Baric, Ralph S <rbaric@email.unc.edu> January 20, 2020 9:05:08 AM CST January 20, 2020 9:05:08 AM CST

Ok, talk to you then.

On Monday, January 20, 2020, Baric, Ralph S <<u>rbaric@email.unc.edu</u>> wrote:

Yes, 4PM okay

From: Fang Li <<u>lifang@umn.edu</u>>
Sent: Sunday, January 19, 2020 11:33 PM
To: Baric, Ralph S <<u>rbaric@email.unc.edu</u>>
Subject: Re: new R01 application on Wuhan coronavirus

Talk Monday afternoon?

On Wed, Jan 15, 2020 at 6:19 PM Baric, Ralph S <<u>rbaric@email.unc.edu</u>> wrote:

Sure! I'll send some times over the next hr.congrats on getting it sent out for review. Ralph

From: Fang Li <<u>lifang@umn.edu</u>>
Sent: Wednesday, January 15, 2020 5:42 PM
To: Baric, Ralph S <<u>rbaric@email.unc.edu</u>>
Subject: new R01 application on Wuhan coronavirus

Hi Ralph,

Our manuscript is being sent out by Science for in-depth review.

I am thinking that we should try to submit a new R01 together on this new virus for the mid Feb deadline. What do you think? Talk on the phone tomorrow?

Best,

Fang

--

\*\*\*\*\*

Fang Li, Ph.D. Associate Professor Department of Veterinary and Biomedical Sciences University of Minnesota Twin Cities 612-625-6149, <u>lifang@umn.edu</u> <u>http://www.msi.umn.edu/~lifang</u>

--

Fang Li, Ph.D. Associate Professor Department of Veterinary and Biomedical Sciences University of Minnesota Twin Cities 612-625-6149, <u>lifang@umn.edu</u> <u>http://www.msi.umn.edu/~lifang</u>

# new NIH R01 application with UNC

From<br/>:Fang Li lifang@umn.edu>To:Ralph Baric <rbaric@email.unc.edu>Cc:Lesley Schmidt Sindberg <schm1421@umn.edu>, Shannon Kasperson<br/><kaspe110@umn.edu>Sent:January 20, 2020 3:38:47 PM CST

Dear Lesley and Shannon, I will submit a new NIH R01 grant with Dr. Ralph Baric from University of North Carolina. Dr. Baric will be the contact PI, and I will be the co-PI. I just completed the intent-to-submit form. The deadline will be February 19.

Dear Ralph, both Lesley and Shannon are grants officers in my college. Please connect them with your grants officer.

Thanks, Fang

# **RE: new NIH R01 application with UNC**

From:	Baric, Ralph S <rbaric@email.unc.edu></rbaric@email.unc.edu>
То:	Fang Li <lifang@umn.edu>, Baric, Toni C <antoinette_baric@med.unc.edu></antoinette_baric@med.unc.edu></lifang@umn.edu>
Cc:	Lesley Schmidt Sindberg <schm1421@umn.edu>, Shannon Kasperson <kaspe110@umn.edu></kaspe110@umn.edu></schm1421@umn.edu>
Sent:	January 20, 2020 3:53:48 PM CST
Received:	January 20, 2020 3:53:50 PM CST

Toni will be the key person on our end for Shannon and Lesley to interface with. Thanks, ralph

From: Fang Li <lifang@umn.edu>
Sent: Monday, January 20, 2020 4:39 PM
To: Baric, Ralph S <rbaric@email.unc.edu>
Cc: Lesley Schmidt Sindberg <schm1421@umn.edu>; Shannon Kasperson <kaspe110@umn.edu>
Subject: new NIH R01 application with UNC

Dear Lesley and Shannon, I will submit a new NIH R01 grant with Dr. Ralph Baric from University of North Carolina. Dr. Baric will be the contact PI, and I will be the co-PI. I just completed the intent-to-submit form. The deadline will be February 19.

Dear Ralph, both Lesley and Shannon are grants officers in my college. Please connect them with your grants officer.

Thanks, Fang

# outline of WH-CoV R01 proposal

From:	Fang Li <lifang@umn.edu></lifang@umn.edu>
To:	Ralph Baric <rbaric@email.unc.edu></rbaric@email.unc.edu>
Sent:	January 20, 2020 9:11:30 PM CST
Attachments:	WHCoV-R01-2020-outline-v1.doc, flpaper70-whcov-science-submission.pdf

Hi Ralph,

Please see attached a preliminary draft of the outline of the grant. If you have any questions or comments please let me know.

Please also see attached the submitted version of our manuscript. I made changes based on your feedback. It contains useful information that can be incorporated into our proposal.

#### 1. WHCoV-R01-2020-outline-v1.doc

Туре:	application/vnd.ms-word
Size:	63 KB (64,512 bytes)

#### 2. flpaper70-whcov-science-submission.pdf

Туре:	application/pdf
Size:	5 MB (6,088,323 bytes)

#### Specific Aim 1: Receptor recognition and cell entry mechanisms of WH-CoV

#### Specific Aim 2: Evolution and cross-species transmission of WH-CoV

Specific Aim 3: Animal model and pathogenesis of WH-CoV

# supplement for R01Al089728

From:	Fang Li <lifang@umn.edu></lifang@umn.edu>
То:	Ralph Baric <rbaric@email.unc.edu></rbaric@email.unc.edu>
Sent:	January 20, 2020 9:38:08 PM CST

Hi Ralph,

Regarding one of our currently funded grants R01AI089728 (Receptor recognition and cell entry of coronaviruses), I would like to request a one-year supplement, but I have never done this before. Do you have a template for such a supplement request letter that you could share with me?

# RE: supplement for R01Al089728

From:	Baric, Ralph S <rbaric@email.unc.edu></rbaric@email.unc.edu>
То:	Fang Li <lifang@umn.edu></lifang@umn.edu>
Sent:	January 21, 2020 1:30:55 PM CST
Received:	January 21, 2020 1:31:01 PM CST

Hi Fang, do you have 5 mins for a call now. Need to talk about some details of the mhv experiment that were not clear from the protocol. ralph

From: Fang Li <lifang@umn.edu> Sent: Monday, January 20, 2020 10:38 PM To: Baric, Ralph S <rbaric@email.unc.edu> Subject: supplement for R01AI089728

Hi Ralph,

Regarding one of our currently funded grants R01AI089728 (Receptor recognition and cell entry of coronaviruses), I would like to request a one-year supplement, but I have never done this before. Do you have a template for such a supplement request letter that you could share with me?

# Fwd: About MHV live virus infection assay

From: To: Sent: Received:

Fang Li <lifang@umn.edu>, Baric, Ralph S <rbaric@email.unc.edu> January 21, 2020 1:44:39 PM CST January 21, 2020 1:44:53 PM CST

----- Forwarded message ------

From:

Date: Tue, Dec 17, 2019 at 2:41 PM Subject: About MHV live virus infection assay To: <<u>rbaric@email.unc.edu</u>> Cc: Fang Li <<u>lifang@umn.edu</u>>

Hi Dr. Baric

Could you please give me your shipping address? CEACAM1A could be shipped out tomorrow.

The treatment conditions for this experiment are as follows.

- a. No virus infection or inactivated virus infection
- b. MHV virus infection without any treatment
- c. Pre-treatment of MHV virus with trypsin, and then do infection after stopping trypsin treatment.

d. Incubate MHV virus with CEACAM1A for at least 1 h at 37 °C (let CEACAM1A having enough time to trigger conformational changes on MHV spike). After incubation, treat the sample with trypsin and then do infection after stopping trypsin treatment.

e. without any treatment to the viruses, just add the sample amount of CEACAM1A to the cells during MHV virus infection.

For purified pseudoviruses, the concentration of trypsin we used is 0.001mg/ml and time for treatment is 15-20 min.

If the virus is not purified and just packaged in medium with FBS, the concentration of trypsin used should be largely increased (eg. 0.05-0.1 mg/ml for pseudovirus).

For the concentration of CEACAM1A, it's hard to say. The amount we used during pseudovirus assay is excess (final concentration is about 5 ug/ml).

By the way, the mutation for 422-CoV spike is R302H.

Thanks,

# Fwd: MHV pseudovirus assay

From: To: Sent: Received: Attachments:

Fang Li lifang@umn.edu>, Baric, Ralph S <rbaric@email.unc.edu> January 21, 2020 1:45:04 PM CST January 21, 2020 1:45:18 PM CST pseudovirus.tif

----- Forwarded message -----

From:

Date: Fri, Jan 10, 2020 at 1:01 PM Subject: MHV pseudovirus assay To: Fang Li <<u>lifang@umn.edu</u>>

#### 1. pseudovirus.tif

Type:image/tiffSize:185 KB (189,828 bytes)

# The continuing 2019-nCoV epidemic threat of novel coronaviruses to global health - The latest 2019 novel coronavirus outbreak in Wuhan, China.

From:	vinu arumugham <vaccine.safety@aol.com></vaccine.safety@aol.com>
То:	dschui@cuhk.edu.hk, wpchnwr@who.int, wpchnmedia@who.int, wprocom@who.int, mediainquiries@who.int, 13698665@qq.com, lifang@umn.edu, LDu@nybc.org
Sent:	January 22, 2020 10:32:52 PM CST
Received:	January 22, 2020 10:33:12 PM CST

Dr. Hui,

IgE mediated sensitization to peptides that have homology to 2019-nCoV peptides may contribute to disease severity. In that case, antihistamines and other allergy treatments such as mast cell stabilizers may help reduce infection severity.

A BLASTP analysis of 2019-nCoV proteome against common vaccine antigens was performed. Preliminary results suggest that IgE mediated sensitization to common vaccine antigens can result in cross reactive immune responses to 2019-nCoV.

Please see details of the mechanisms here:

Influenza vaccines and dengue-like disease

https://www.bmj.com/content/360/bmj.k1378/rr-15

https://www.quora.com/Why-was-the-flu-so-deadly-in-outbreaks-in-the-past-And-what-made-the-flu-become-less-deadly/answers/86456279

Thanks,

Vinu

# **MHV** experiment

From:	Yount, Boyd L Jr <byount@email.unc.edu></byount@email.unc.edu>
To:	lifang@umn.edu,
Cc:	Baric, Ralph S <rbaric@email.unc.edu></rbaric@email.unc.edu>
Sent:	January 23, 2020 7:39:32 AM CST
Received:	January 23, 2020 7:39:35 AM CST

Hey gentlemen,

One last question, please. We're planning on using 1ug/mL (the amount you have used) of trypsin since the MHV stock was made in serum free media. Then to stop this reaction, how much of the trypsin inhibitor (STI) do you use? Sorry if the answer is in your paper, but the only thing I saw was that the soybean trypsin inhibitor was "in excess". Thank you, -Boyd

# RE: outline of WH-CoV R01 proposal

Baric, Ralph S <rbaric@email.unc.edu></rbaric@email.unc.edu>
Fang Li <lifang@umn.edu></lifang@umn.edu>
January 25, 2020 3:17:25 PM CST
January 25, 2020 3:17:29 PM CST
WHCoV-R01-2020-outline-v2.doc

Hi Fang, my comments. Good start. Ralph

From: Fang Li <lifang@umn.edu> Sent: Monday, January 20, 2020 10:12 PM To: Baric, Ralph S <rbaric@email.unc.edu> Subject: outline of WH-CoV R01 proposal

Hi Ralph,

Please see attached a preliminary draft of the outline of the grant. If you have any questions or comments please let me know.

Please also see attached the submitted version of our manuscript. I made changes based on your feedback. It contains useful information that can be incorporated into our proposal.

# Re: outline of WH-CoV R01 proposal

From:Fang Li <lifang@umn.edu>To:Baric, Ralph S <rbaric@email.unc.edu>Sent:January 30, 2020 11:48:38 AM CST

Hi Ralph,

I will start working on this proposal. What is the title?

Here is one suggestion: "Cell entry, pathogenesis and evolution of novel coronavirus from Wuhan"

Any other suggestions?

Thanks, Fang

On Sat, Jan 25, 2020 at 3:17 PM Baric, Ralph S <<u>rbaric@email.unc.edu</u>> wrote:

Hi Fang, my comments. Good start. Ralph

From: Fang Li <<u>lifang@umn.edu</u>>
Sent: Monday, January 20, 2020 10:12 PM
To: Baric, Ralph S <<u>rbaric@email.unc.edu</u>>
Subject: outline of WH-CoV R01 proposal

Hi Ralph,

Please see attached a preliminary draft of the outline of the grant. If you have any questions or comments please let me know.

Please also see attached the submitted version of our manuscript. I made changes based on your feedback. It contains useful information that can be incorporated into our proposal.

Thanks,

Fang

--

Fang Li, Ph.D. Associate Professor Department of Veterinary and Biomedical Sciences University of Minnesota Twin Cities 612-625-6149, <u>lifang@umn.edu</u> 

#### deadline question re: Virology paper/for publication in San Jose Mercury News/Bay Area News Group

From:	Lisa Krieger <lkrieger@bayareanewsgroup.com></lkrieger@bayareanewsgroup.com>
То:	rbaric@email.unc.edu, lifang@umn.edu
Sent:	January 30, 2020 2:16:44 PM CST
Received:	January 30, 2020 2:16:53 PM CST
Dear	Fang Li and Ralph Baric,

Enjoyed your paper in Virology.

A few questions. May I phone one of you, or get answers via email?

1.) If SARS and the coronavirus use the same receptor, do you know why their disease profiles (& epidemiology?) are a bit different?

2.) Is the new coronavirus newly emerged - or just new in humans?

3.) Did it change, genetically, so it was possible to infect humans? Or has it been stable, and were we just exposed to it for the first time?

4.) How should we monitor it for mutations that could significantly enhance its ability to bind with human ACE2? Could mutations also *reduce* its ability to bind with ACE2?

THANK YOU! Suggest a time & # and I'm happy to call.

Regards,



# Re: outline of WH-CoV R01 proposal

From:Fang Li <lifang@umn.edu>To:Baric, Ralph S <rbaric@email.unc.edu>Sent:January 30, 2020 2:47:50 PM CST

What about ""Cell entry, cross-species transmission and pathogenesis of novel coronavirus from Wuhan"?

On Thu, Jan 30, 2020 at 11:48 AM Fang Li <<u>lifang@umn.edu</u>> wrote: Hi Ralph,

I will start working on this proposal. What is the title?

Here is one suggestion: "Cell entry, pathogenesis and evolution of novel coronavirus from Wuhan"

Any other suggestions?

Thanks, Fang

On Sat, Jan 25, 2020 at 3:17 PM Baric, Ralph S <<u>rbaric@email.unc.edu</u>> wrote:

Hi Fang, my comments. Good start. Ralph

From: Fang Li <<u>lifang@umn.edu</u>>
Sent: Monday, January 20, 2020 10:12 PM
To: Baric, Ralph S <<u>rbaric@email.unc.edu</u>>
Subject: outline of WH-CoV R01 proposal

Hi Ralph,

Please see attached a preliminary draft of the outline of the grant. If you have any questions or comments please let me know.

Please also see attached the submitted version of our manuscript. I made changes based on your feedback. It contains useful information that can be incorporated into our proposal.

Thanks,

Fang

--

Fang Li, Ph.D. Associate Professor Department of Veterinary and Biomedical Sciences University of Minnesota Twin Cities 612-625-6149, lifang@umn.edu http://www.msi.umn.edu/~lifang \*\*\*\*\*

--

Fang Li, Ph.D. Associate Professor Department of Veterinary and Biomedical Sciences University of Minnesota Twin Cities 612-625-6149, lifang@umn.edu http://www.msi.umn.edu/~lifang \*\*\*\*\*

# RE: outline of WH-CoV R01 proposal

From:	Baric, Ralph S <rbaric@email.unc.edu></rbaric@email.unc.edu>
То:	Fang Li <lifang@umn.edu></lifang@umn.edu>
Cc:	Baric, Toni C <antoinette_baric@med.unc.edu></antoinette_baric@med.unc.edu>
Sent:	January 30, 2020 5:28:11 PM CST
Received:	January 30, 2020 5:28:14 PM CST

Hi Fang, congrats on the paper. This new title is fine with me. ralph

From: Fang Li fang@umn.edu>
Sent: Thursday, January 30, 2020 12:49 PM
To: Baric, Ralph S <rbaric@email.unc.edu>
Subject: Re: outline of WH-CoV R01 proposal

Hi Ralph,

I will start working on this proposal. What is the title?

Here is one suggestion: "Cell entry, pathogenesis and evolution of novel coronavirus from Wuhan"

Any other suggestions?

Thanks, Fang

On Sat, Jan 25, 2020 at 3:17 PM Baric, Ralph S <<u>rbaric@email.unc.edu</u>> wrote:

Hi Fang, my comments. Good start. Ralph

From: Fang Li <<u>lifang@umn.edu</u>> Sent: Monday, January 20, 2020 10:12 PM To: Baric, Ralph S <<u>rbaric@email.unc.edu</u>> Subject: outline of WH-CoV R01 proposal

Hi Ralph,

Please see attached a preliminary draft of the outline of the grant. If you have any questions or comments please let me know.

Please also see attached the submitted version of our manuscript. I made changes based on your feedback. It contains useful information that can be incorporated into our proposal.

# RE: outline of WH-CoV R01 proposal

From:	Baric, Ralph S <rbaric@email.unc.edu></rbaric@email.unc.edu>
То:	Fang Li <lifang@umn.edu></lifang@umn.edu>
Cc:	Baric, Toni C <antoinette_baric@med.unc.edu></antoinette_baric@med.unc.edu>
Sent:	January 30, 2020 6:27:26 PM CST
Received:	January 30, 2020 6:27:29 PM CST

I think this is a good title that captures the essence of the grant. Lets go with this. ralph

From: Fang Li lifang@umn.edu>
Sent: Thursday, January 30, 2020 7:24 PM
To: Baric, Ralph S <rbaric@email.unc.edu>
Cc: Baric, Toni C <antoinette\_baric@med.unc.edu>
Subject: Re: outline of WH-CoV R01 proposal

Thanks, Ralph.

Should we go with "Cell entry, cross-species transmission and pathogenesis of novel coronavirus from Wuhan"?

"Cross-species transmission" seems to be attractive, given the current spotlight on the potential sources of the virus.

Please let me know your thoughts on the title.

Best, Fang

On Thu, Jan 30, 2020 at 5:28 PM Baric, Ralph S <<u>rbaric@email.unc.edu</u>> wrote:

Hi Fang, congrats on the paper. This new title is fine with me. ralph

From: Fang Li <<u>lifang@umn.edu</u>>
Sent: Thursday, January 30, 2020 12:49 PM
To: Baric, Ralph S <<u>rbaric@email.unc.edu</u>>
Subject: Re: outline of WH-CoV R01 proposal

Hi Ralph,

I will start working on this proposal. What is the title?

Here is one suggestion: "Cell entry, pathogenesis and evolution of novel coronavirus from Wuhan"

Any other suggestions?

Thanks, Fang

On Sat, Jan 25, 2020 at 3:17 PM Baric, Ralph S <<u>rbaric@email.unc.edu</u>> wrote:

Hi Fang, my comments. Good start. Ralph

From: Fang Li <<u>lifang@umn.edu</u>> Sent: Monday, January 20, 2020 10:12 PM

#### Hi Ralph,

Please see attached a preliminary draft of the outline of the grant. If you have any questions or comments please let me know.

Please also see attached the submitted version of our manuscript. I made changes based on your feedback. It contains useful information that can be incorporated into our proposal.

Thanks, Fang --Fang Li, Ph.D. Associate Professor Department of Veterinary and Biomedical Sciences University of Minnesota Twin Cities 612-625-6149, <u>lifang@umn.edu</u> <u>http://www.msi.umn.edu/~lifang</u>

Fang Li, Ph.D. Associate Professor Department of Veterinary and Biomedical Sciences University of Minnesota Twin Cities 612-625-6149, <u>lifang@umn.edu</u> <u>http://www.msi.umn.edu/~lifang</u>

--

## Re: Fwd: revised figure

From:	Graham, Rachel <rlgraham@email.unc.edu></rlgraham@email.unc.edu>	
То:	Fang Li <lifang@umn.edu>, Ralph S <rbaric@email.unc.edu>, Graham, Rachel <rlgraham@email.unc.edu></rlgraham@email.unc.edu></rbaric@email.unc.edu></lifang@umn.edu>	Baric,
Sent:	February 2, 2020 11:08:02 PM CST	
Received:	February 2, 2020 11:08:05 PM CST	
Attachments:	FangLi Tree noGISAID.pdf	
Hi Cong		

Hi Fang,

I saw that too. I've attached the edited tree. I was having some trouble getting it to look like the original tree, so I rooted it to the **second second second** since it is the least like the 2019-nCoV sequence, and that did the trick. Let me know if you need a hi-res version for publication. I've got the Illustrator file and can make a TIF. Rachel

~~~~~~

Rachel Graham, Ph.D.

Assistant Professor Baric Lab | UNC-Chapel Hill (919) 966-4689

On February 2, 2020 at 11:50:56 PM, Fang Li (lifang@umn.edu) wrote:

Hi Rachel,

We received complaints from GISAD about using their sequences (aren't they annoying!). Those sequences are highlighted in the figure below. Could you remove these sequences and send me the revised figure for the final proof? I don't think removing those several sequences will affect any of our conclusions.


It seems that the paper is well received by the virology community. Thanks for your contribution! Sincerely,

Fang

----- Forwarded message ------

From: Date: Sun, Feb 2, 2020 at 10:39 PM Subject: revised figure To: Fang Li <<u>lifang@umn.edu</u>>

Hi Dr. Li Please see the figure below



#### 1. FangLi Tree noGISAID.pdf

Type:application/pdfSize:124 KB (127,652 bytes)

## Re: Fwd: revised figure

| From:                                                     | Fang Li <lifang@umn.edu></lifang@umn.edu>                        |  |
|-----------------------------------------------------------|------------------------------------------------------------------|--|
| То:                                                       | Graham, Rachel <rlgraham@email.unc.edu></rlgraham@email.unc.edu> |  |
| Cc:                                                       | Baric, Ralph S <rbaric@email.unc.edu></rbaric@email.unc.edu>     |  |
| Sent:                                                     | February 2, 2020 11:38:08 PM CST                                 |  |
| Hi Rachel,                                                |                                                                  |  |
| Thanks for your prompt response. The pdf version is good. |                                                                  |  |

Best, Fang

On Sun, Feb 2, 2020 at 11:08 PM Graham, Rachel <<u>rlgraham@email.unc.edu</u>> wrote: Hi Fang,

I saw that too. I've attached the edited tree. I was having some trouble getting it to look like the original tree, so I rooted it to the **Sector Control** since it is the least like the 2019-nCoV sequence, and that did the trick. Let me know if you need a hi-res version for publication. I've got the Illustrator file and can make a TIF. Rachel

Rachel Graham, Ph.D. Assistant Professor Baric Lab | UNC-Chapel Hill (919) 966-4689

On February 2, 2020 at 11:50:56 PM, Fang Li (lifang@umn.edu) wrote:

Hi Rachel,

We received complaints from GISAD about using their sequences (aren't they annoying!). Those sequences are highlighted in the figure below. Could you remove these sequences and send me the revised figure for the final proof? I don't think removing those several sequences will affect any of our conclusions.

It seems that the paper is well received by the virology community. Thanks for your contribution!


Sincerely, Fang

----- Forwarded message ------

From:

Date: Sun, Feb 2, 2020 at 10:39 PM Subject: revised figure To: Fang Li <<u>lifang@umn.edu</u>>

Hi Dr. Li Please see the figure below



Fang Li, Ph.D. Associate Professor Department of Veterinary and Biomedical Sciences University of Minnesota Twin Cities 612-625-6149, <u>lifang@umn.edu</u> <u>http://www.msi.umn.edu/~lifang</u>

# Re: MHV manuscript

From:Fang Li <lifang@umn.edu>To:Baric, Ralph S <rbaric@email.unc.edu>Sent:February 4, 2020 11:01:05 AM CST

What is Kendra Gully's email address? I will need it for paper submission.

#### Thanks,

Fang

On Sun, Jan 26, 2020 at 4:48 PM Baric, Ralph S <<u>rbaric@email.unc.edu</u>> wrote:

Kendra Gully and Boyd Yount worked on the manuscript together. Thanks, ralph

From: Fang Li <<u>lifang@umn.edu</u>> Sent: Sunday, January 26, 2020 5:46 PM To: Baric, Ralph S <<u>rbaric@email.unc.edu</u>> Subject: MHV manuscript

Hi Ralph,

Thanks for the MHV experiment. I will add Boyd Yount as a co-author. Anyone else from your lab that you would like to add to the author list?

Best,

Fang

--

\*\*\*\*\*\*\*\*\*\*\*\*\*\*\*\*\*\*\*\*\*\*

Fang Li, Ph.D. Associate Professor Department of Veterinary and Biomedical Sciences University of Minnesota Twin Cities 612-625-6149, <u>lifang@umn.edu</u> <u>http://www.msi.umn.edu/~lifang</u>

Fang Li, Ph.D. Associate Professor Department of Veterinary and Biomedical Sciences University of Minnesota Twin Cities 612-625-6149, <u>lifang@umn.edu</u> http://www.msi.umn.edu/~lifang

# Re: MHV manuscript

| From: | Fang Li <lifang@umn.edu></lifang@umn.edu>                     |
|-------|---------------------------------------------------------------|
| То:   | Baric, Ralph S <rbaric@email.unc.edu></rbaric@email.unc.edu>  |
| Cc:   | Gully, Kendra <klgully@email.unc.edu></klgully@email.unc.edu> |
| Sent: | February 4, 2020 11:13:37 AM CST                              |

Thanks! We are all set for resubmission.

On Tue, Feb 4, 2020 at 11:12 AM Baric, Ralph S <<u>rbaric@email.unc.edu</u>> wrote:

Gully, Kendra <<u>klgully@email.unc.edu</u>>

Hi Fang, She is cc'd if you need to talk with her about anything. Ralph

From: Fang Li <<u>lifang@umn.edu</u>>
Sent: Tuesday, February 4, 2020 12:01 PM
To: Baric, Ralph S <<u>rbaric@email.unc.edu</u>>
Subject: Re: MHV manuscript

What is Kendra Gully's email address? I will need it for paper submission.

Thanks,

Fang

On Sun, Jan 26, 2020 at 4:48 PM Baric, Ralph S <<u>rbaric@email.unc.edu</u>> wrote:

Kendra Gully and Boyd Yount worked on the manuscript together. Thanks, ralph

From: Fang Li <<u>lifang@umn.edu</u>>
Sent: Sunday, January 26, 2020 5:46 PM
To: Baric, Ralph S <<u>rbaric@email.unc.edu</u>>
Subject: MHV manuscript

Hi Ralph,

Thanks for the MHV experiment. I will add Boyd Yount as a co-author. Anyone else from your lab that you would like to add to the author list?

Best,

Fang

\*\*\*\*\*

Fang Li, Ph.D. Associate Professor Department of Veterinary and Biomedical Sciences University of Minnesota Twin Cities 612-625-6149, <u>lifang@umn.edu</u> <u>http://www.msi.umn.edu/~lifang</u>

\*\*\*\*\*\*\*\*

Fang Li, Ph.D. Associate Professor Department of Veterinary and Biomedical Sciences University of Minnesota Twin Cities 612-625-6149, <u>lifang@umn.edu</u> <u>http://www.msi.umn.edu/~lifang</u>

\*\*\*\*\*\*\*\*

# NOT-AI-20-030: Supplement Application

| From:        | Han, Jeffrey <khan@nybc.org></khan@nybc.org>                                         |
|--------------|--------------------------------------------------------------------------------------|
| То:          | Lesley Schmidt Sindberg <schm1421@umn.edu></schm1421@umn.edu>                        |
| Cc:          | Fang Li <lifang@umn.edu>, Du, Lanying <ldu@nybc.org></ldu@nybc.org></lifang@umn.edu> |
| Sent:        | February 18, 2020 9:19:51 AM CST                                                     |
| Received:    | February 18, 2020 9:19:55 AM CST                                                     |
| Attachments: | PerformanceSite_2_0-V2.0 (2).pdf                                                     |
|              |                                                                                      |

Good afternoon Lesley,

Dr. Laying Du is preparing to submit a supplement and is collaborating with Dr. Fang Li and Dr. Stanley Perlman at University of Iowa. Our goal is to submit the supplement on Tuesday, Feb. 25<sup>th</sup> and I'm hoping we can get the documents by Friday, Feb 21<sup>st</sup>.

Drs. Du and Li will figure out the budget and Supplement Title and let us know when they are ready.

https://grants.nih.gov/grants/guide/notice-files/NOT-AI-20-030.html

These are the following documents I need for the supplement submission

- 1. Budget
- 2. Budget Justification (Word Document)
- 3. Facepage/Statement of Intent with Signing Official
- 4. Facilities & Resources (Word Document)
- 5. Equipment (Word Document)
- 6. Project & Performance Site (see attached)
- 7. Biosketch(es) (Key personnel; Word Document)
- 8. Vertebrate Animals/Human Subject (Word Documents)
- 9. Scope of Work
- 10. Letter of Support from Sub PI (if applicable)
- 11. Attachment 3B
- 12. F&A Agreement

Regards,

Jeffrey Han Director of Research Administration | New York Blood Center Phone: 212.570.3034

Website: www.nybloodcenter.org

# LIFESAVING INNOVATION SINCE 1964



Donate Blood | Volunteer | Support NYBC

This email transmission and any documents, files or previous email messages attached to it may contain information that is confidential or legally privileged. If you are not the intended recipient or a person responsible for delivering this transmission to the intended recipient, you are hereby notified that you must not read this transmission and that any disclosure, copying, printing, distribution or use of this transmission is strictly prohibited. If you have received this transmission in error, please immediately notify the sender by telephone or return email and delete the original transmission and its attachments without reading or saving in any manner.

## 1. PerformanceSite\_2\_0-V2.0 (2).pdf

Type:application/pdfSize:125 KB (128,993 bytes)

## Re: NOT-AI-20-030: Supplement Application

From:Lesley Schmidt Sindberg <schm1421@umn.edu>To:Han, Jeffrey <KHan@nybc.org>Cc:Fang Li <lifang@umn.edu>, Du, Lanying <LDu@nybc.org>Sent:February 18, 2020 10:17:17 AM CSTReceived:February 18, 2020 10:17:31 AM CSTHi Jeff,

I will work with Dr. Li to get these materials to you as soon as I can, but I am not very confident that I can meet a deadline of this Friday. Our college and central research office need to sign off on the proposal which is a bit out of my control. I'll be in touch as I have a better handle on the exact date by which you can expect to receive the proposal materials once I received details on the budget and have the scientific proposal documents in hand. I have been in communication with Dr. Li so he is aware and we are working quickly to pull everything together.

Thanks, Lesley

Lesley Schmidt Sindberg, MPH Administrative Director | <u>Department of Veterinary & Biomedical Sciences</u> College of Veterinary Medicine | University of Minnesota <u>schm1421@umn.edu</u> | 612-301-1234 |

Preparing a research proposal? Please submit an Intent to Submit form.

On Tue, Feb 18, 2020 at 9:19 AM Han, Jeffrey <<u>KHan@nybc.org</u>> wrote:

Good afternoon Lesley,

Dr. Laying Du is preparing to submit a supplement and is collaborating with Dr. Fang Li and Dr. Stanley Perlman at University of Iowa. Our goal is to submit the supplement on Tuesday, Feb. 25<sup>th</sup> and I'm hoping we can get the documents by Friday, Feb 21<sup>st</sup>.

Drs. Du and Li will figure out the budget and Supplement Title and let us know when they are ready.

https://grants.nih.gov/grants/guide/notice-files/NOT-AI-20-030.html

These are the following documents I need for the supplement submission

- 1. Budget
- 2. Budget Justification (Word Document)
- 3. Facepage/Statement of Intent with Signing Official
- 4. Facilities & Resources (Word Document)
- 5. Equipment (Word Document)

- 6. Project & Performance Site (see attached)
- 7. Biosketch(es) (Key personnel; Word Document)
- 8. Vertebrate Animals/Human Subject (Word Documents)
- 9. Scope of Work
- 10. Letter of Support from Sub PI (if applicable)
- 11. Attachment 3B
- 12. F&A Agreement

Regards,

Jeffrey Han

Director of Research Administration | New York Blood Center

Phone: 212.570.3034

Website: www.nybloodcenter.org

## LIFESAVING INNOVATION SINCE 1964

#### Donate Blood | Volunteer | Support NYBC

This email transmission and any documents, files or previous email messages attached to it may contain information that is confidential or legally privileged. If you are not the intended recipient or a person responsible for delivering this transmission to the intended recipient, you are hereby notified that you must not read this transmission and that any disclosure, copying, printing, distribution or use of this transmission is strictly prohibited. If you have received this transmission in error, please immediately notify the sender by telephone or return email and delete the original transmission and its attachments without reading or saving in any manner.

## R.affinis-ACE2 sequence from Shi Lab

| From:        |
|--------------|
| То:          |
| Cc:          |
| Sent:        |
| Received:    |
| Attachments: |
|              |

Dear Pro. Li

Ra-ACE2.txt

guohua931213@gmail.com lifang <lifang@umn.edu> zlshi <zlshi@wh.iov.cn>

February 26, 2020 5:51:53 PM CST February 26, 2020 5:51:56 PM CST

It's Guo Hua from the Shi lab, please check the attachment about the

And it's a unpublished sequence in our lab.


If you have any questions, please feel free to contact me.

Kind regards Guo Hua

Guo Hua Wuhan Institute of Virology, Chinese Academy of Sciences 44 Xiao Hong Shan 430071 Wuhan, Hubei China Email: guohua931213@gmail.com



Type: Size: text/plain 2 KB (2,462 bytes)



## Re: R.affinis-ACE2 sequence from Shi Lab

From:Fang Li <lifang@umn.edu>To:guohua931213@gmail.comCc:zlshi <zlshi@wh.iov.cn>Sent:February 26, 2020 9:07:36 PM CST

Thanks a lot! I appreciate it.

On Wed, Feb 26, 2020 at 5:51 PM guohua931213@gmail.com <guohua931213@gmail.com > wrote: Dear Pro. Li

It's Guo Hua from the Shi lab, please check the attachment about the unpublished sequence in our lab.

. And it's a

If you have any questions, please feel free to contact me.

Kind regards Guo Hua

Guo Hua

Wuhan Institute of Virology, Chinese Academy of Sciences 44 Xiao Hong Shan 430071 Wuhan, Hubei China Email: <u>guohua931213@gmail.com</u>

Fang Li, Ph.D. Associate Professor Department of Veterinary and Biomedical Sciences University of Minnesota Twin Cities 612-625-6149, <u>lifang@umn.edu</u> <u>http://www.msi.umn.edu/~lifang</u>

# Fwd: URGENT: Save The Date: CEPI-BC meeting on preventing disease enhancement with COVID-19 vaccines

| From:           | Robert Chen <rtchen1135@gmail.com></rtchen1135@gmail.com>                                                                                                                                                                                                                                                                                                                                                                                                                                                                                                                                                                                                                                                                                                                                                                                                                                                                                                                                                                                                                                                                                                                                                                                                                                                                                                                                                                                   |
|-----------------|---------------------------------------------------------------------------------------------------------------------------------------------------------------------------------------------------------------------------------------------------------------------------------------------------------------------------------------------------------------------------------------------------------------------------------------------------------------------------------------------------------------------------------------------------------------------------------------------------------------------------------------------------------------------------------------------------------------------------------------------------------------------------------------------------------------------------------------------------------------------------------------------------------------------------------------------------------------------------------------------------------------------------------------------------------------------------------------------------------------------------------------------------------------------------------------------------------------------------------------------------------------------------------------------------------------------------------------------------------------------------------------------------------------------------------------------|
| To:             | Chuan Qin <qinchuan@pumc.edu.cn>, Subbarao, Kanta<br/><kanta.subbarao@influenzacentre.org>, Perlman, Stanley <stanley-<br>perlman@uiowa.edu&gt;, Ralph Baric <rbaric@email.unc.edu>, Barney Graham<br/><bgraham@mail.nih.gov>, Arnaud .Didierlaurent<br/><arnaud.didierlaurent@unige.ch>, Paul Henri Lambert<br/><paul.lambert@unige.ch>, Steve Black <stevblack@gmail.com>, Corry<br/>Dekker <cdekker@stanford.edu>, Gaof@im.ac.cn, Andrew Pollard<br/><andrew.pollard@paediatrics.ox.ac.uk>, StanleyPlotkin@vaxconsult.com,<br/>Marco.Cavaleri@ema.europa.eu, Gruber, Marion<br/><marion.gruber@fda.hhs.gov>, cookee@who.int, henaorestrepoa@who.int,<br/>Pieter.Neels@vaccine-advice.be, Miles.Carroll@phe.gov.uk,<br/>Simon.Funnell@phe.gov.uk, Arnaud.Marchant@ulb.ac.be,<br/>geert.lerouxroels@ugent.be, lifang@umn.edu, jerry.weir@fda.hhs.gov,<br/>albert.osterhaus@tiho-hannover.de, rcouch@bcm.edu, gary.kobinger@phac-<br/>aspc.gc.ca, Chien-Te (Kent) Tseng PhD <sktseng@utmb.edu>,<br/>rodewaldl@chinacdc.cn, Flor Munoz <florm@bcm.edu>,<br/>brian.ward@mcgill.ca, eva.vanbraeckel@ugent.be</florm@bcm.edu></sktseng@utmb.edu></marion.gruber@fda.hhs.gov></andrew.pollard@paediatrics.ox.ac.uk></cdekker@stanford.edu></stevblack@gmail.com></paul.lambert@unige.ch></arnaud.didierlaurent@unige.ch></bgraham@mail.nih.gov></rbaric@email.unc.edu></stanley-<br></kanta.subbarao@influenzacentre.org></qinchuan@pumc.edu.cn> |
| Cc:             | Svein Rune Andersen <svein.rune.andersen@cepi.net>, Jakob Cramer<br/><jakob.cramer@cepi.net>, SPEAC Executive Board <eb@speac-cepi.net>,<br/>Imanol Urcola Lecuona <imanol@wedo-projects.com></imanol@wedo-projects.com></eb@speac-cepi.net></jakob.cramer@cepi.net></svein.rune.andersen@cepi.net>                                                                                                                                                                                                                                                                                                                                                                                                                                                                                                                                                                                                                                                                                                                                                                                                                                                                                                                                                                                                                                                                                                                                         |
| Sent:           | March 4, 2020 1:54:14 PM CST                                                                                                                                                                                                                                                                                                                                                                                                                                                                                                                                                                                                                                                                                                                                                                                                                                                                                                                                                                                                                                                                                                                                                                                                                                                                                                                                                                                                                |
| Received:       | March 4, 2020 1:54:30 PM CST                                                                                                                                                                                                                                                                                                                                                                                                                                                                                                                                                                                                                                                                                                                                                                                                                                                                                                                                                                                                                                                                                                                                                                                                                                                                                                                                                                                                                |
| Attachments:    | Draft agenda.Acc Assess ED.4Mar202011_with annexes.pdf                                                                                                                                                                                                                                                                                                                                                                                                                                                                                                                                                                                                                                                                                                                                                                                                                                                                                                                                                                                                                                                                                                                                                                                                                                                                                                                                                                                      |
| Dear Colleague, |                                                                                                                                                                                                                                                                                                                                                                                                                                                                                                                                                                                                                                                                                                                                                                                                                                                                                                                                                                                                                                                                                                                                                                                                                                                                                                                                                                                                                                             |

The Coalition for Epidemic Preparedness and Innovation (CEPI) has funded several programs to develop a vaccine against COVID-19 <u>https://cepi.net/news\_cepi/cepi-to-fund-three-programmes-to-develop-vaccines-against-the-novel-coronavirus-ncov-2019/</u>). CEPI has partnered with the Brighton Collaboration (BC) to support the safety assessment of its vaccine candidates (<u>https://cepi.net/news\_cepi/cepi-partners-with-brighton-collaboration-to-support-safety-assessment-of-vaccine-candidates-against-emerging-infectious-diseases/</u>)

Some prior coronavirus vaccine candidates vs. SARS and MERS have shown enhanced disease (ED) can occur in immunized animals upon subsequent exposure to live virus. To better understand and hopefully prevent this phenomenon with COVID-19 vaccine candidates, CEPI and BC are organizing an urgent internal scientific consensus meeting (Draft Agenda attached; your suggestions welcome).

To cut the challenges, cost, and risk associated with traveling, we plan to hold this meeting on March 12-13, 2020 using an internet conference platform for 5 hours duration on two successive days at the following times on both days:

## 23:00-04:00+1 (Melbourne)

20:00-01:00+1 (Beijing)

12:00-17:00 GMT (London)

08:00-13:00 EDT (New York)

#### 05:00-10:00 PDT (San Francisco)

You will receive a calendar invite shortly from Imanol Lecuola of WEDO, the meeting logistician shortly .Please accept if you are interested and available to attend as a speaker, moderator, peer reviewer, or observer (you're in last two category unless listed in draft agenda as a speaker or moderator).

We anticipate the meeting outcomes to be presented and published in multiple scientific and policy forums subsequently. We look forward to your reply on your availability and your contribution towards a fruitful meeting. We'll follow up with more details as soon as we can. Please let me know if you have any questions.

Best regards,

Robert (Bob) Chen MD MA

Scientific Director, Brighton Collaboration Land: 1-404-248-0536 Cell: 1-678-662-0516 email: <u>rtchen1135@gmail.com</u>

JAKOB CRAMER

Head of Clinical Development CEPI

## 1. Draft agenda.Acc Assess ED.4Mar202011\_with annexes.pdf

Type:application/pdfSize:320 KB (327,830 bytes)

## Draft 4 March 2020

## Accelerated assessment of the risk of disease enhancement with COVID-19 vaccines

A Coalition for Epidemic Preparedness Innovation (CEPI)/Brighton Collaboration (BC) scientific working meeting

### Background

- The Coalition for Epidemic Preparedness and Innovation (CEPI) has funded several programs to develop a
  vaccine against COVID-19 <u>https://cepi.net/news\_cepi/cepi-to-fund-three-programmes-to-develop-vaccinesagainst-the-novel-coronavirus-ncov-2019/</u>). CEPI has partnered with the Brighton Collaboration (BC) to support
  the safety assessment of its vaccine candidates (<u>https://cepi.net/news\_cepi/cepi-partners-with-brightoncollaboration-to-support-safety-assessment-of-vaccine-candidates-against-emerging-infectious-diseases/</u>)
- Pre-clinical studies of various SARS vaccine candidates have indicated a risk of enhanced disease after challenge with SARS-CoV in previously immunized animals (mice, NHPs).
- The mechanism of enhancement appears to be linked either with the induction of an inappropriate immune response (Th2 dominance) associated with the accumulation of eosinophils in lung lesions, or with an enhanced lung inflammation associated with the formation of virus-antibody immune complexes and a cytokine storm.
- To better understand and hopefully prevent this phenomenon with COVID-19 vaccine candidates, CEPI and BC are organizing an urgent internal scientific consensus meeting

| Day 1:           | Total   |     |                                                                                                                               |
|------------------|---------|-----|-------------------------------------------------------------------------------------------------------------------------------|
| March. 12, 2020  | Minutes |     |                                                                                                                               |
| 12:00-12:20 GMT  | 20      | 1   | Preliminaries                                                                                                                 |
| 12:00-12:10      | 10      | 1.1 | Welcome & Introductions Melanie Saville (CEPI) Bob Chen (BC)                                                                  |
| 12:10-12:15      | 5       | 1.2 | Scope and objectives of the meeting- Jakob Cramer (CEPI)                                                                      |
| 12:15-12:20      | 5       | 1.3 | Videoconference logistics - TBD                                                                                               |
| 12:20-14:15      | 115     | 2   |                                                                                                                               |
| 12:20-12:40 Talk | 20      | 2.1 | Lessons from SARS animal models - relevance for COVID-19                                                                      |
| 12:40-12:45 Q&A  | 5       |     | <ul> <li>Review of SARS animal models: young and old mice, mouse adapted<br/>virus, hamsters, NHP and ferret model</li> </ul> |
|                  |         |     | <ul> <li>Outcomes observed in vaccine studies for SARS in mice, hamster and<br/>NHP</li> </ul>                                |
|                  |         |     | Kanta Subbarao (U of Melbourne)                                                                                               |
| 12:45-13:05 Talk | 20      | 2.2 | Lessons from SARS animal models- relevance for COVID-19                                                                       |
| 13:05-13:10 Q&A  | 5       |     | - SARS hACE2 Tg mice model: immunologic aspects and hypothesis related                                                        |
|                  |         |     | to eosinophils and/or enhanced pathology                                                                                      |
|                  |         |     | <ul> <li>Relevant findings from MERS models</li> </ul>                                                                        |
|                  |         |     | Stanley Perlman (U of Iowa)                                                                                                   |
| 13:10-13:20 Q&A  | 10      | 2.3 | Joint Q&A with Kanta Subbarao and Stanley Perlman                                                                             |
| 13:20-13:30 Talk | 10      | 2.4 | Mouse model of COVID 19 using hACE2 transgenic mice                                                                           |
| 13:30-13:35 Q&A  | 5       |     | Qin Chuan (Pekin Union Medical College)                                                                                       |
| 13:35-14:15      | 40      | 2.5 | Drafting guidance on COVID-19 animal models;                                                                                  |
|                  |         |     | moderator: Paul-Henri Lambert (Geneva Centre of Vaccinology)                                                                  |
| 14:15-14:20      | 5       | 3   | Break                                                                                                                         |
| 14:20-16:45      | 145     | 4   | Potential implication of IgG mediated pathology for vaccine design. Should                                                    |
|                  |         |     | one focus on ACE2-binding epitopes (RBD) to reduce the risk of enhanced                                                       |
|                  |         |     | antibody-mediated immunopathology?                                                                                            |
| 14:20-14:40 Talk | 20      | 4.1 | Structure and function of CoV spike protein                                                                                   |

#### Tentative agenda (GMT, London)

| 14:40-14:55 Q&A          | 15 |     | Ralph Baric (UNC)                                                                                       |
|--------------------------|----|-----|---------------------------------------------------------------------------------------------------------|
| 14:55-15:15 Talk         | 20 | 4.2 | Immunogenicity and neutralizing efficacy of truncated spike antigens                                    |
| 15:15-15:30 Q&A          | 15 |     | Barney Graham (NIH)                                                                                     |
| 15:30-15:50 Talk         | 20 | 4.3 | Which immunological/inflammatory markers should we monitor during a                                     |
| 15:50-16:05 Q&A          | 15 |     | first Phase 1 trial, including impact of adjuvants? Arnaud Didierlaurent (Geneva Centre of Vaccinology) |
| 16:05-16:45              | 40 | 4.4 | Drafting guidance on COVID-19 immunological markers;<br>moderator: <b>Corry Dekker</b> (Stanford/BC)    |
| 16:45-17:00              | 15 | 5   | Summary, Prepare for Day 2 Bob Chen (BC)                                                                |
| Day 2:<br>March 13, 2020 |    |     |                                                                                                         |
| 12:00-12:20              | 20 | 5   | Preliminaries                                                                                           |
| 12:00-12:10              | 10 | 5.1 | Welcome & Introductions Melanie Saville (CEPI) Bob Chen (BC)                                            |
| 12:10-12:15              | 5  | 5.2 | Scope and objectives of the meeting- Jakob Cramer (CEPI)                                                |
| 12:15-12:20              | 5  | 5.3 | Videoconference logistics - TBD                                                                         |
| 12:20-13:50              | 90 | 6   | Review draft guidance on COVID-19 animal models                                                         |
| 12:20-12:30              | 10 | 6.1 | Summary draft guidance by moderator <b>Paul-Henri Lambert</b> (Geneva Centre of Vaccinology)            |
| 12:30-13:50              | 80 | 6.2 | Peer review with web audience guided by moderator & videoconference coordinator                         |
| 13:50-14:00              | 10 | 7   | Break                                                                                                   |
| 14:00-15:30              | 90 | 8   | Review draft guidance on COVID-19 immunological markers                                                 |
| 14:00-14:10              | 10 | 8.1 | Summary draft guidance by moderator Corry Dekker (Stanford/BC)                                          |
| 14:10-15:30              | 80 | 8.2 | Peer review with web audience guided by moderator & videoconference coordinator                         |
| 15:30-16:00              | 30 | 9   | Next Steps: Melanie Saville (CEPI)                                                                      |

## Annex 1: times for the teleconference by Time Zone

12-13 March 2020, Teleconference (2 sessions, 5-hour each)

| MEETING TIME  | TIMEZONE            |
|---------------|---------------------|
| 08:00-13:00   | EDT (New York)      |
| 07:00-12:00   | CDT (Chicago)       |
| 05:00-10:00   | PDT (San Francisco) |
| 12:00-17:00   | GMT (London)        |
| 13:00-18:00   | CET (Brussels)      |
| 20:00-01:00+1 | CST (Beijing)       |
| 23:00-04:00+1 | AEDT (Melbourne)    |

# Annex 2: tentative agenda (EDT, New York)

| Day 1:           | Total   |     |                                                                                                |
|------------------|---------|-----|------------------------------------------------------------------------------------------------|
| March. 12, 2020  | Minutes |     |                                                                                                |
| 8:00-8:20 EDT    | 20      | 1   | Preliminaries                                                                                  |
| 8:00-8:10        | 10      | 1.1 | Welcome & Introductions Melanie Saville (CEPI) Bob Chen (BC)                                   |
| 8:10-8:15        | 5       | 1.2 | Scope and objectives of the meeting- Jakob Cramer (CEPI)                                       |
| 8:15-8:20        | 5       | 1.3 | Videoconference logistics - TBD                                                                |
| 8:20-10:15       | 115     | 2   | Lessons from animal models for zoonotic coronaviruses I and II                                 |
| 8:20-8:40 Talk   | 20      | 2.1 | Lessons from SARS animal models - relevance for COVID-19                                       |
| 8:40-8:45 Q&A    | 5       |     | - Review of SARS animal models: young and old mice, mouse adapted                              |
|                  |         |     | virus, hamsters, NHP and ferret model                                                          |
|                  |         |     | <ul> <li>Outcomes observed in vaccine studies for SARS in mice, hamster and<br/>NHP</li> </ul> |
|                  |         |     | Kanta Subbarao (U of Melbourne)                                                                |
| 8:45-9:05 Talk   | 20      | 2.2 | Lessons from SARS animal models- relevance for COVID-19                                        |
| 9:05-9:10 Q&A    | 5       | 2.2 | - SARS hACE2 Tg mice model: immunologic aspects and hypothesis related                         |
| 9.05-9.10 QAA    | 5       |     | to eosinophils and/or enhanced pathology                                                       |
|                  |         |     | - Relevant findings from MERS models                                                           |
|                  |         |     |                                                                                                |
|                  |         |     | Stanley Perlman (U of Iowa)                                                                    |
| 9:10-9:20 Q&A    | 10      | 2.3 | Joint Q&A with Kanta Subbarao and Stanley Perlman                                              |
| 9:20-9:30 Talk   | 10      | 2.4 | Mouse model of COVID 19 using hACE2 transgenic mice                                            |
| 9:30-9:35 Q&A    | 5       |     | Qin Chuan (Pekin Union Medical College)                                                        |
| 9:35-10:15       | 40      | 2.5 | Drafting guidance on COVID-19 animal models;                                                   |
| 5105 10115       |         | 2.5 | moderator: <b>Paul-Henri Lambert</b> (Geneva Centre of Vaccinology)                            |
| 10:15-10:20      | 5       | 3   | Break                                                                                          |
| 10:20-12:45      | 145     | 4   | Potential implication of IgG mediated pathology for vaccine design. Should                     |
|                  |         |     | one focus on ACE2-binding epitopes (RBD) to reduce the risk of enhanced                        |
|                  |         |     | antibody-mediated immunopathology?                                                             |
| 10:20-10:40 Talk | 20      | 4.1 | Structure and function of CoV spike protein                                                    |
| 10:40-10:55 Q&A  | 15      |     | Ralph Baric (UNC)                                                                              |
|                  |         |     |                                                                                                |
| 10:55-11:15 Talk | 20      | 4.2 | Immunogenicity and neutralizing efficacy of truncated spike antigens                           |
| 11:15-11:30 Q&A  | 15      |     | Barney Graham (NIH)                                                                            |
|                  |         |     |                                                                                                |
| 11:30-11:50 Talk | 20      | 4.3 | Which immunological/inflammatory markers should we monitor during a                            |
| 11:50-12:05 Q&A  | 15      |     | first Phase 1 trial, including impact of adjuvants? Arnaud Didierlaurent                       |
|                  |         |     | (Geneva Centre of Vaccinology)                                                                 |
| 12:05-12:45 Talk | 40      | 4.4 | Drafting guidance on COVID-19 immunological markers;                                           |
|                  |         |     | moderator: Corry Dekker? (Stanford/BC)                                                         |
| 12:45-13:00      | 15      | 5   | Summary, Prepare for Day 2 <b>Bob Chen</b> (BC)                                                |
| Day 2:           |         | 1   |                                                                                                |
| March 13, 2020   |         |     |                                                                                                |
| 8:00-8:20        | 20      | 5   | Preliminaries                                                                                  |
| 8:00-8:20        | 10      | 5.1 | Welcome & Introductions Melanie Saville (CEPI) Bob Chen (BC)                                   |
| 8:10-8:15        | 5       | 5.1 | Scope and objectives of the meeting- Jakob Cramer (CEPI)                                       |
|                  |         |     | Videoconference logistics - <b>TBD</b>                                                         |
| 8:15-8:20        | 5       | 5.3 |                                                                                                |

| 8:20-9:50   | 90 | 6   | Review draft guidance on COVID-19 animal models                       |
|-------------|----|-----|-----------------------------------------------------------------------|
| 8:20-8:30   | 10 | 6.1 | Summary draft guidance by moderator Paul-Henri Lambert (Geneva Centre |
|             |    |     | of Vaccinology)                                                       |
| 8:30-9:50   | 80 | 6.2 | Peer review with web audience guided by moderator & videoconference   |
|             |    |     | coordinator                                                           |
| 9:50-10:00  | 10 | 7   | Break                                                                 |
| 10:00-11:30 | 90 | 8   | Review draft guidance on COVID-19 immunological markers               |
| 10:00-10:10 | 10 | 8.1 | Summary draft guidance by moderator Corry Dekker? (Stanford/BC)       |
| 10:10-11:30 | 80 | 8.2 | Peer review with web audience guided by moderator & videoconference   |
|             |    |     | coordinator                                                           |
| 11:30-12:00 | 30 | 9   | Next Steps: Melanie Saville (CEPI)                                    |

# Annex 3: tentative agenda (CDT, Chicago)

| Day 1:           | Total   |     |                                                                                                |
|------------------|---------|-----|------------------------------------------------------------------------------------------------|
| March. 12, 2020  | Minutes |     |                                                                                                |
| 7:00-7:20 CDT    | 20      | 1   | Preliminaries                                                                                  |
| 7:00-7:10        | 10      | 1.1 | Welcome & Introductions Melanie Saville (CEPI) Bob Chen (BC)                                   |
| 7:10-7:15        | 5       | 1.2 | Scope and objectives of the meeting- Jakob Cramer (CEPI)                                       |
| 7:15-7:20        | 5       | 1.3 | Videoconference logistics - TBD                                                                |
| 7:20-9:15        | 115     | 2   | Lessons from animal models for zoonotic coronaviruses I and II                                 |
| 7:20-7:40 Talk   | 20      | 2.1 | Lessons from SARS animal models - relevance for COVID-19                                       |
| 7:40-7:45 Q&A    | 5       |     | - Review of SARS animal models: young and old mice, mouse adapted                              |
|                  |         |     | virus, hamsters, NHP and ferret model                                                          |
|                  |         |     | <ul> <li>Outcomes observed in vaccine studies for SARS in mice, hamster and<br/>NHP</li> </ul> |
|                  |         |     | Kanta Subbarao (U of Melbourne)                                                                |
| 7:45-8:05 Talk   | 20      | 2.2 | Lessons from SARS animal models- relevance for COVID-19                                        |
| 8:05-8:10 Q&A    | 5       |     | - SARS hACE2 Tg mice model: immunologic aspects and hypothesis related                         |
| -                |         |     | to eosinophils and/or enhanced pathology                                                       |
|                  |         |     | - Relevant findings from MERS models                                                           |
|                  |         |     | Stanley Perlman (U of Iowa)                                                                    |
| 8:10-8:20 Q&A    | 10      | 2.3 | Joint Q&A with Kanta Subbarao and Stanley Perlman                                              |
| 8:20-8:30 Talk   | 10      | 2.4 | Mouse model of COVID 19 using hACE2 transgenic mice                                            |
| 8:30-8:35 Q&A    | 5       | 2.4 | Qin Chuan (Pekin Union Medical College)                                                        |
| 8:35-9:15        | 40      | 2.5 | Drafting guidance on COVID-19 animal models;                                                   |
| 0.55-5.15        | 40      | 2.5 | moderator: <b>Paul-Henri Lambert</b> (Geneva Centre of Vaccinology)                            |
| 9:15-9:20        | 5       | 3   | Break                                                                                          |
| 9:20-11:45       | 145     | 4   | Potential implication of IgG mediated pathology for vaccine design. Should                     |
| 9.20-11.45       | 145     | 4   | one focus on ACE2-binding epitopes (RBD) to reduce the risk of enhanced                        |
|                  |         |     | antibody-mediated immunopathology?                                                             |
| 9:20-9:40 Talk   | 20      | 4.1 | Structure and function of CoV spike protein                                                    |
| 9:40-9:55 Q&A    | 15      |     | Ralph Baric (UNC)                                                                              |
| 5. 10 5.55 Quit  | 13      |     |                                                                                                |
| 9:55-10:15 Talk  | 20      | 4.2 | Immunogenicity and neutralizing efficacy of truncated spike antigens                           |
| 10:15-10:30 Q&A  | 15      |     | Barney Graham (NIH)                                                                            |
|                  |         |     |                                                                                                |
| 10:30-10:50 Talk | 20      | 4.3 | Which immunological/inflammatory markers should we monitor during a                            |
| 10:50-11:05 Q&A  | 15      |     | first Phase 1 trial, including impact of adjuvants? Arnaud Didierlaurent                       |
|                  |         |     | (Geneva Centre of Vaccinology)                                                                 |
| 11:05-11:45 Talk | 40      | 4.4 | Drafting guidance on COVID-19 immunological markers;                                           |
|                  |         |     | moderator: <b>Corry Dekker?</b> (Stanford/BC)                                                  |
| 11:45-12:00      | 15      | 5   | Summary, Prepare for Day 2 Bob Chen (BC)                                                       |
| Day 2:           |         |     |                                                                                                |
| March 13, 2020   |         |     |                                                                                                |
| 7:00-7:20        | 20      | 5   | Preliminaries                                                                                  |
| 7:00-7:10        | 10      | 5.1 | Welcome & Introductions Melanie Saville (CEPI) Bob Chen (BC)                                   |
| 7:10-7:15        | 5       | 5.2 | Scope and objectives of the meeting- Jakob Cramer (CEPI)                                       |
| 7:15-7:20        | 5       | 5.2 | Videoconference logistics - <b>TBD</b>                                                         |
|                  |         |     |                                                                                                |
| 7:20-8:50        | 90      | 6   | Review draft guidance on COVID-19 animal models                                                |

| 7:20-7:30   | 10 | 6.1 | Summary draft guidance by moderator Paul-Henri Lambert (Geneva Centre |
|-------------|----|-----|-----------------------------------------------------------------------|
|             |    |     | of Vaccinology)                                                       |
| 7:30-8:50   | 80 | 6.2 | Peer review with web audience guided by moderator & videoconference   |
|             |    |     | coordinator                                                           |
| 8:50-9:00   | 10 | 7   | Break                                                                 |
| 9:00-10:30  | 90 | 8   | Review draft guidance on COVID-19 immunological markers               |
| 9:00-9:10   | 10 | 8.1 | Summary draft guidance by moderator Corry Dekker? (Stanford/BC)       |
| 9:10-10:30  | 80 | 8.2 | Peer review with web audience guided by moderator & videoconference   |
|             |    |     | coordinator                                                           |
| 10:30-11:00 | 30 | 9   | Next Steps: Melanie Saville (CEPI)                                    |

# Annex 4: tentative agenda (PDT, San Francisco)

| Day 1:          | Total   |     |                                                                            |
|-----------------|---------|-----|----------------------------------------------------------------------------|
| March. 12, 2020 | Minutes |     |                                                                            |
| 5:00-5:20 PDT   | 20      | 1   | Preliminaries                                                              |
| 5:00-5:10       | 10      | 1.1 | Welcome & Introductions Melanie Saville (CEPI) Bob Chen (BC)               |
| 5:10-5:15       | 5       | 1.2 | Scope and objectives of the meeting- Jakob Cramer (CEPI)                   |
| 5:15-5:20       | 5       | 1.3 | Videoconference logistics - TBD                                            |
| 5:20-7:15       | 115     | 2   | Lessons from animal models for zoonotic coronaviruses I and II             |
| 5:20-5:40 Talk  | 20      | 2.1 | Lessons from SARS animal models - relevance for COVID-19                   |
| 5:40-5:45 Q&A   | 5       |     | - Review of SARS animal models: young and old mice, mouse adapted          |
|                 |         |     | virus, hamsters, NHP and ferret model                                      |
|                 |         |     | - Outcomes observed in vaccine studies for SARS in mice, hamster and NHP   |
|                 |         |     | Kanta Subbarao (U of Melbourne)                                            |
| 5:45-6:05 Talk  | 20      | 2.2 | Lessons from SARS animal models- relevance for COVID-19                    |
| 6:05-6:10 Q&A   | 5       |     | - SARS hACE2 Tg mice model: immunologic aspects and hypothesis related     |
|                 | 1       |     | to eosinophils and/or enhanced pathology                                   |
|                 |         |     | <ul> <li>Relevant findings from MERS models</li> </ul>                     |
|                 |         |     | Stanley Perlman (U of Iowa)                                                |
| 6:10-6:20 Q&A   | 10      | 2.3 | Joint Q&A with Kanta Subbarao and Stanley Perlman                          |
| 6:20-6:30 Talk  | 10      | 2.4 | Mouse model of COVID 19 using hACE2 transgenic mice                        |
| 6:30-6:35 Q&A   | 5       |     | Qin Chuan (Pekin Union Medical College)                                    |
| 6:35-7:15       | 40      | 2.5 | Drafting guidance on COVID-19 animal models;                               |
|                 |         |     | moderator: Paul-Henri Lambert (Geneva Centre of Vaccinology)               |
| 7:15-7:20       | 5       | 3   | Break                                                                      |
| 7:20-9:450      | 145     | 4   | Potential implication of IgG mediated pathology for vaccine design. Should |
|                 |         |     | one focus on ACE2-binding epitopes (RBD) to reduce the risk of enhanced    |
|                 |         |     | antibody-mediated immunopathology?                                         |
| 7:20-7:40 Talk  | 20      | 4.1 | Structure and function of CoV spike protein                                |
| 7:40-7:55 Q&A   | 15      |     | Ralph Baric (UNC)                                                          |
| 7:55-8:15 Talk  | 20      | 4.2 | Immunogenicity and neutralizing efficacy of truncated spike antigens       |
| 8:15-8:30 Q&A   | 15      |     | Barney Graham (NIH)                                                        |
|                 | 1       |     |                                                                            |
| 8:30-8:50 Talk  | 20      | 4.3 | Which immunological/inflammatory markers should we monitor during a        |
| 8:50-9:05 Q&A   | 15      |     | first Phase 1 trial, including impact of adjuvants? Arnaud Didierlaurent   |
| -               | 1       |     | (Geneva Centre of Vaccinology)                                             |
| 9:05-9:45       | 40      | 4.4 | Drafting guidance on COVID-19 immunological markers;                       |
|                 |         |     | moderator: <b>Corry Dekker?</b> (Stanford/BC)                              |
| 9:45-10:00      | 15      | 5   | Summary, Prepare for Day 2 Bob Chen (BC)                                   |
| Day 2:          |         |     |                                                                            |
| March 13, 2020  | 1       |     |                                                                            |
| 5:00-5:20       | 20      | 5   | Preliminaries                                                              |
| 5:00-5:10       | 10      | 5.1 | Welcome & Introductions Melanie Saville (CEPI) Bob Chen (BC)               |
| 5:10-5:15       | 5       | 5.1 | Scope and objectives of the meeting- Jakob Cramer (CEPI)                   |
| 5:15-5:20       | 5       | 5.2 | Videoconference logistics - <b>TBD</b>                                     |
|                 |         |     |                                                                            |
| 5:20-6:50       | 90      | 6   | Review draft guidance on COVID-19 animal models                            |

| 5:20-5:30 | 10 | 6.1 | Summary draft guidance by moderator Paul-Henri Lambert (Geneva Centre |
|-----------|----|-----|-----------------------------------------------------------------------|
|           |    |     | of Vaccinology)                                                       |
| 5:30-6:50 | 80 | 6.2 | Peer review with web audience guided by moderator & videoconference   |
|           |    |     | coordinator                                                           |
| 6:50-7:00 | 10 | 7   | Break                                                                 |
| 7:00-8:30 | 90 | 8   | Review draft guidance on COVID-19 immunological markers               |
| 7:00-7:10 | 10 | 8.1 | Summary draft guidance by moderator Corry Dekker? (Stanford/BC)       |
| 7:10-8:30 | 80 | 8.2 | Peer review with web audience guided by moderator & videoconference   |
|           |    |     | coordinator                                                           |
| 8:30-9:00 | 30 | 9   | Next Steps: Melanie Saville (CEPI)                                    |

# Annex 5: tentative agenda (CST, Beijing)

| Day 1:           | Total   |     |                                                                                                                                                       |
|------------------|---------|-----|-------------------------------------------------------------------------------------------------------------------------------------------------------|
| March. 12, 2020  | Minutes |     |                                                                                                                                                       |
| 20:00-20:20 CST  | 20      | 1   | Preliminaries                                                                                                                                         |
| 20:00-20:10      | 10      | 1.1 | Welcome & Introductions Melanie Saville (CEPI) Bob Chen (BC)                                                                                          |
| 20:10-20:15      | 5       | 1.2 | Scope and objectives of the meeting- Jakob Cramer (CEPI)                                                                                              |
| 20:15-20:20      | 5       | 1.3 | Videoconference logistics - TBD                                                                                                                       |
| 20:20-22:15      | 115     | 2   | Lessons from animal models for zoonotic coronaviruses I and II                                                                                        |
| 20:20-20:40 Talk | 20      | 2.1 | Lessons from SARS animal models - relevance for COVID-19                                                                                              |
| 20:40-20:45 Q&A  | 5       |     | - Review of SARS animal models: young and old mice, mouse adapted                                                                                     |
|                  |         |     | virus, hamsters, NHP and ferret model                                                                                                                 |
|                  |         |     | <ul> <li>Outcomes observed in vaccine studies for SARS in mice, hamster and<br/>NHP</li> </ul>                                                        |
|                  |         |     | Kanta Subbarao (U of Melbourne)                                                                                                                       |
| 20:45-21:05 Talk | 20      | 2.2 | Lessons from SARS animal models- relevance for COVID-19                                                                                               |
| 21:05-21:10 Q&A  | 5       |     | - SARS hACE2 Tg mice model: immunologic aspects and hypothesis related                                                                                |
|                  |         |     | to eosinophils and/or enhanced pathology                                                                                                              |
|                  |         |     | - Relevant findings from MERS models                                                                                                                  |
|                  |         |     |                                                                                                                                                       |
|                  |         |     | Stanley Periman (U of Iowa)                                                                                                                           |
| 21:10-21:20 Q&A  | 10      | 2.3 | Joint Q&A with Kanta Subbarao and Stanley Perlman                                                                                                     |
| 21:20-21:30 Talk | 10      | 2.4 | Mouse model of COVID 19 using hACE2 transgenic mice                                                                                                   |
| 21:30-21:35 Q&A  | 5       |     | Qin Chuan (Pekin Union Medical College)                                                                                                               |
| 21:35-22:15      | 40      | 2.5 | Drafting guidance on COVID-19 animal models;                                                                                                          |
| 22.45.22.20      | -       | 2   | moderator: Paul-Henri Lambert (Geneva Centre of Vaccinology)                                                                                          |
| 22:15-22:20      | 5       | 3   | Break                                                                                                                                                 |
| 22:20-00:45      | 145     | 4   | Potential implication of IgG mediated pathology for vaccine design. Should<br>one focus on ACE2-binding epitopes (RBD) to reduce the risk of enhanced |
| 22.20.22.40 T-II | 20      |     | antibody-mediated immunopathology?                                                                                                                    |
| 22:20-22:40 Talk | 20      | 4.1 | Structure and function of CoV spike protein                                                                                                           |
| 22:40-22:55 Q&A  | 15      |     | Ralph Baric (UNC)                                                                                                                                     |
| 22:55-23:15 Talk | 20      | 4.2 | Immunogenicity and neutralizing efficacy of truncated spike antigens                                                                                  |
| 23:15-23:30 Q&A  | 15      |     | Barney Graham (NIH)                                                                                                                                   |
| 23:30-23:50 Talk | 20      | 4.3 | Which immunological/inflammatory markers should we monitor during a                                                                                   |
| 23:50-00:05+1    | 15      | 5   | first Phase 1 trial, including impact of adjuvants? Arnaud Didierlaurent                                                                              |
| Q&A              |         |     | (Geneva Centre of Vaccinology)                                                                                                                        |
| 00:05-00:45      | 40      | 4.4 | Drafting guidance on COVID-19 immunological markers;                                                                                                  |
|                  |         |     | moderator: <b>Corry Dekker?</b> (Stanford/BC)                                                                                                         |
| 00:45-1:00       | 15      | 5   | Summary, Prepare for Day 2 <b>Bob Chen</b> (BC)                                                                                                       |
|                  |         |     |                                                                                                                                                       |
| Day 2:           |         |     |                                                                                                                                                       |
| March 13, 2020   | 20      | -   |                                                                                                                                                       |
| 20:00-20:20      | 20      | 5   | Preliminaries                                                                                                                                         |
| 20:00-20:10      | 10      | 5.1 | Welcome & Introductions Melanie Saville (CEPI) Bob Chen (BC)                                                                                          |
| 20:10-20:15      | 5       | 5.2 | Scope and objectives of the meeting- Jakob Cramer (CEPI)                                                                                              |
| 20:15-20:20      | 5       | 5.3 | Videoconference logistics - TBD                                                                                                                       |
| 20:20-21:50      | 90      | 6   | Review draft guidance on COVID-19 animal models                                                                                                       |

| 20:20-20:30   | 10 | 6.1 | Summary draft guidance by moderator <b>Paul-Henri Lambert</b> (Geneva Centre of Vaccinology) |
|---------------|----|-----|----------------------------------------------------------------------------------------------|
| 20:30-21:50   | 80 | 6.2 | Peer review with web audience guided by moderator & videoconference coordinator              |
| 21:50-22:00   | 10 | 7   | Break                                                                                        |
| 22:00-23:30   | 90 | 8   | Review draft guidance on COVID-19 immunological markers                                      |
| 22:00-22:10   | 10 | 8.1 | Summary draft guidance by moderator Corry Dekker? (Stanford/BC)                              |
| 22:10-23:30   | 80 | 8.2 | Peer review with web audience guided by moderator & videoconference                          |
|               |    |     | coordinator                                                                                  |
| 23:30-00:00+1 | 30 | 9   | Next Steps: Melanie Saville (CEPI)                                                           |

# Annex 6: tentative agenda (AEDT, Melbourne)

| Day 1:             | Total   |     |                                                                                                                                                    |
|--------------------|---------|-----|----------------------------------------------------------------------------------------------------------------------------------------------------|
| March. 12, 2020    | Minutes |     |                                                                                                                                                    |
| 23:00-23:20 AEDT   | 20      | 1   | Preliminaries                                                                                                                                      |
| 23:00-23:10        | 10      | 1.1 | Welcome & Introductions Melanie Saville (CEPI) Bob Chen (BC)                                                                                       |
| 23:10-23:15        | 5       | 1.2 | Scope and objectives of the meeting- Jakob Cramer (CEPI)                                                                                           |
| 23:15-23:20        | 5       | 1.3 | Videoconference logistics - TBD                                                                                                                    |
| 23:20-01:15+1      | 115     | 2   | Lessons from animal models for zoonotic coronaviruses I and II                                                                                     |
| 23:20-23:40 Talk   | 20      |     | Lessons from SARS animal models - relevance for COVID-19                                                                                           |
| 23:40-23:45 Q&A    | 5       | 2.1 | - Review of SARS animal models: young and old mice, mouse adapted                                                                                  |
|                    |         |     | virus, hamsters, NHP and ferret model                                                                                                              |
|                    |         |     | <ul> <li>Outcomes observed in vaccine studies for SARS in mice, hamster and<br/>NHP</li> </ul>                                                     |
|                    |         |     | Kanta Subbarao (U of Melbourne)                                                                                                                    |
| 23:45-00:05+1 Talk | 20      |     | Lessons from SARS animal models- relevance for COVID-19                                                                                            |
| 00:05-00:10 Q&A    | 5       | 2.2 | - SARS hACE2 Tg mice model: immunologic aspects and hypothesis related                                                                             |
|                    |         |     | to eosinophils and/or enhanced pathology                                                                                                           |
|                    |         |     | <ul> <li>Relevant findings from MERS models</li> </ul>                                                                                             |
|                    |         |     | Stanley Perlman (U of Iowa)                                                                                                                        |
| 00:10-00:20 Q&A    | 10      | 2.3 | Joint Q&A with Kanta Subbarao and Stanley Perlman                                                                                                  |
| 00:20-00:30 Talk   | 10      | 2.4 | Mouse model of COVID 19 using hACE2 transgenic mice                                                                                                |
| 00:30-00:35 Q&A    | 5       |     | Qin Chuan (Pekin Union Medical College)                                                                                                            |
| 00:35-1:15         | 40      |     | Drafting guidance on COVID-19 animal models;                                                                                                       |
|                    |         | 2.5 | moderator: Paul-Henri Lambert (Geneva Centre of Vaccinology)                                                                                       |
| 1:15-1:20          | 5       | 3   | Break                                                                                                                                              |
| 1:20-3:45          | 145     | 4   | Potential implication of IgG mediated pathology for vaccine design. Should one focus on ACE2-binding epitopes (RBD) to reduce the risk of enhanced |
| 1:20-1:40 Talk     | 20      |     | antibody-mediated immunopathology?<br>Structure and function of CoV spike protein                                                                  |
| 1:40-1:55 Q&A      | 15      | 4.1 | Ralph Baric (UNC)                                                                                                                                  |
| 1.40-1.35 Q&A      | 15      | 4.1 |                                                                                                                                                    |
| 1:55-2:15 Talk     | 20      |     | Immunogenicity and neutralizing efficacy of truncated spike antigens                                                                               |
| 2:15-2:30 Q&A      | 15      | 4.2 | Barney Graham (NIH)                                                                                                                                |
|                    |         |     |                                                                                                                                                    |
| 2:30-2:50 Talk     | 20      |     | Which immunological/inflammatory markers should we monitor during a                                                                                |
| 2:50-3:05 Q&A      | 15      | 4.3 | first Phase 1 trial, including impact of adjuvants? Arnaud Didierlaurent                                                                           |
|                    |         |     | (Geneva Centre of Vaccinology)                                                                                                                     |
| 3:05-3:45          | 40      |     | Drafting guidance on COVID-19 immunological markers;                                                                                               |
|                    |         | 4.4 | moderator: Corry Dekker? (Stanford/BC)                                                                                                             |
| 3:45-4:00          | 15      | 5   | Summary, Prepare for Day 2 <b>Bob Chen</b> (BC)                                                                                                    |
| Day 2:             |         |     |                                                                                                                                                    |
| March 13, 2020     |         |     |                                                                                                                                                    |
| 23:00-23:20        | 20      | 5   | Preliminaries                                                                                                                                      |
| 23:00-23:10        | 10      | 5.1 | Welcome & Introductions Melanie Saville (CEPI) Bob Chen (BC)                                                                                       |
| 23:10-23:15        | 5       | 5.2 | Scope and objectives of the meeting- Jakob Cramer (CEPI)                                                                                           |
| 23:15-23:20        | 5       | 5.3 | Videoconference logistics - TBD                                                                                                                    |
| 23:20-00:50+1      | 90      | 6   | Review draft guidance on COVID-19 animal models                                                                                                    |

| 23:20-23:30   | 10 |     | Summary draft guidance by moderator Paul-Henri Lambert (Geneva Centre |
|---------------|----|-----|-----------------------------------------------------------------------|
|               |    | 6.1 | of Vaccinology)                                                       |
| 23:30-00:50+1 | 80 |     | Peer review with web audience guided by moderator & videoconference   |
|               |    | 6.2 | coordinator                                                           |
| 00:50-01:00   | 10 | 7   | Break                                                                 |
| 01:00-02:30   | 90 | 8   | Review draft guidance on COVID-19 immunological markers               |
| 01:00-01:10   | 10 | 8.1 | Summary draft guidance by moderator Corry Dekker? (Stanford/BC)       |
| 01:10-02:30   | 80 |     | Peer review with web audience guided by moderator & videoconference   |
|               |    | 8.2 | coordinator                                                           |
| 02:30-03:00   | 30 | 9   | Next Steps: Melanie Saville (CEPI)                                    |

# Annex 7: tentative agenda (CET, Brussels)

| Day 1:           | Total   |     |                                                                                                |
|------------------|---------|-----|------------------------------------------------------------------------------------------------|
| March. 12, 2020  | Minutes |     |                                                                                                |
| 13:00-13:20 CET  | 20      | 1   | Preliminaries                                                                                  |
| 13:00-13:10      | 10      | 1.1 | Welcome & Introductions Melanie Saville (CEPI) Bob Chen (BC)                                   |
| 13:10-13:15      | 5       | 1.2 | Scope and objectives of the meeting- Jakob Cramer (CEPI)                                       |
| 13:15-13:20      | 5       | 1.3 | Videoconference logistics - TBD                                                                |
| 13:20-15:15      | 115     | 2   | Lessons from animal models for zoonotic coronaviruses I and II                                 |
| 13:20-13:40 Talk | 20      | 2.1 | Lessons from SARS animal models - relevance for COVID-19                                       |
| 13:40-13:45 Q&A  | 5       |     | - Review of SARS animal models: young and old mice, mouse adapted                              |
|                  |         |     | virus, hamsters, NHP and ferret model                                                          |
|                  |         |     | <ul> <li>Outcomes observed in vaccine studies for SARS in mice, hamster and<br/>NHP</li> </ul> |
|                  |         |     | Kanta Subbarao (U of Melbourne)                                                                |
| 13:45-14:05 Talk | 20      | 2.2 | Lessons from SARS animal models- relevance for COVID-19                                        |
| 14:05-14:10 Q&A  | 5       |     | - SARS hACE2 Tg mice model: immunologic aspects and hypothesis related                         |
|                  |         |     | to eosinophils and/or enhanced pathology                                                       |
|                  |         |     | - Relevant findings from MERS models                                                           |
|                  |         |     | Stanley Perlman (U of Iowa)                                                                    |
| 14:10-14:20 Q&A  | 10      | 2.3 | Joint Q&A with Kanta Subbarao and Stanley Perlman                                              |
| 14:20-14:30 Talk | 10      | 2.4 | Mouse model of COVID 19 using hACE2 transgenic mice                                            |
| 14:30-14:35 Q&A  | 5       |     | Qin Chuan (Pekin Union Medical College)                                                        |
| 14:35-15:15      | 40      | 2.5 | Drafting guidance on COVID-19 animal models;                                                   |
|                  |         |     | moderator: <b>Paul-Henri Lambert</b> (Geneva Centre of Vaccinology)                            |
| 15:15-15:20      | 5       | 3   | Break                                                                                          |
| 15:20-17:45      | 145     | 4   | Potential implication of IgG mediated pathology for vaccine design. Should                     |
|                  |         |     | one focus on ACE2-binding epitopes (RBD) to reduce the risk of enhanced                        |
|                  |         |     | antibody-mediated immunopathology?                                                             |
| 15:20-15:40 Talk | 20      | 4.1 | Structure and function of CoV spike protein                                                    |
| 15:40-15:55 Q&A  | 15      |     | Ralph Baric (UNC)                                                                              |
| 15:55-16:15 Talk | 20      | 4.2 | Immunogenicity and neutralizing efficacy of truncated spike antigens                           |
| 16:15-16:30 Q&A  | 15      |     | Barney Graham (NIH)                                                                            |
| 20.20 20.00 Quit |         |     |                                                                                                |
| 16:30-16:50 Talk | 20      | 4.3 | Which immunological/inflammatory markers should we monitor during a                            |
| 16:50-17:05 Q&A  | 15      |     | first Phase 1 trial, including impact of adjuvants? <b>Arnaud Didierlaurent</b>                |
|                  |         |     | (Geneva Centre of Vaccinology)                                                                 |
| 17:05-17:45      | 40      | 4.4 | Drafting guidance on COVID-19 immunological markers;                                           |
|                  |         |     | moderator: <b>Corry Dekker</b> (Stanford/BC)                                                   |
| 17:45-18:00      | 15      | 5   | Summary, Prepare for Day 2 <b>Bob Chen</b> (BC)                                                |
|                  |         |     |                                                                                                |
| Day 2:           |         |     |                                                                                                |
| March 13, 2020   |         |     |                                                                                                |
| 13:00-13:20      | 20      | 5   | Preliminaries                                                                                  |
| 13:00-13:10      | 10      | 5.1 | Welcome & Introductions Melanie Saville (CEPI) Bob Chen (BC)                                   |
| 13:10-13:15      | 5       | 5.2 | Scope and objectives of the meeting- Jakob Cramer (CEPI)                                       |
| 13:15-13:20      | 5       | 5.3 | Videoconference logistics - TBD                                                                |
|                  |         |     | -                                                                                              |

| 13:20-13:30 | 10 | 6.1 | Summary draft guidance by moderator Paul-Henri Lambert (Geneva Centre |
|-------------|----|-----|-----------------------------------------------------------------------|
|             |    |     | of Vaccinology)                                                       |
| 13:30-14:50 | 80 | 6.2 | Peer review with web audience guided by moderator & videoconference   |
|             |    |     | coordinator                                                           |
| 14:50-15:00 | 10 | 7   | Break                                                                 |
| 15:00-16:30 | 90 | 8   | Review draft guidance on COVID-19 immunological markers               |
| 15:00-15:10 | 10 | 8.1 | Summary draft guidance by moderator Corry Dekker (Stanford/BC)        |
| 15:10-16:30 | 80 | 8.2 | Peer review with web audience guided by moderator & videoconference   |
|             |    |     | coordinator                                                           |
| 16:30-17:00 | 30 | 9   | Next Steps: Melanie Saville (CEPI)                                    |

# **Re: URGENT: Save The Date: CEPI-BC meeting on preventing disease enhancement with COVID-19 vaccines**

| <b>F</b>  | UENAO DEOTREDO, Az a Maria, de ana atrança Queba inte                                                                          |
|-----------|--------------------------------------------------------------------------------------------------------------------------------|
| From:     | HENAO RESTREPO, Ana Maria <henaorestrepoa@who.int></henaorestrepoa@who.int>                                                    |
| To:       | Robert Chen <rtchen1135@gmail.com>, philip.krause@fda.hhs.gov, Simon</rtchen1135@gmail.com>                                    |
|           | Funnell <simon.funnell@phe.gov.uk>, William Dowling</simon.funnell@phe.gov.uk>                                                 |
|           | <william.dowling@cepi.net>, Cesar Munoz-Fontela <munoz-fontela@bnitm.de>,</munoz-fontela@bnitm.de></william.dowling@cepi.net>  |
|           | GSELL, Pierre <gsellp@who.int></gsellp@who.int>                                                                                |
| Cc:       | qinchuan <qinchuan@pumc.edu.cn>, kanta.subbarao</qinchuan@pumc.edu.cn>                                                         |
|           | <kanta.subbarao@influenzacentre.org>, Perlman, Stanley <stanley-< td=""></stanley-<></kanta.subbarao@influenzacentre.org>      |
|           | perlman@uiowa.edu>, rbaric <rbaric@email.unc.edu>, bgraham</rbaric@email.unc.edu>                                              |
|           | <bgraham@mail.nih.gov>, Arnaud .Didierlaurent</bgraham@mail.nih.gov>                                                           |
|           | <arnaud.didierlaurent@unige.ch>, Paul.Lambert <paul.lambert@unige.ch>,</paul.lambert@unige.ch></arnaud.didierlaurent@unige.ch> |
|           | Steve Black <stevblack@gmail.com>, Corry Dekker <cdekker@stanford.edu>,</cdekker@stanford.edu></stevblack@gmail.com>           |
|           | Gaof@im.ac.cn, Andrew Pollard <andrew.pollard@paediatrics.ox.ac.uk>,</andrew.pollard@paediatrics.ox.ac.uk>                     |
|           | StanleyPlotkin@vaxconsult.com, Marco.Cavaleri@ema.europa.eu, Gruber,                                                           |
|           | Marion <marion.gruber@fda.hhs.gov>, COOKE, Emer <cookee@who.int>,</cookee@who.int></marion.gruber@fda.hhs.gov>                 |
|           | Pieter.Neels@vaccine-advice.be, Miles.Carroll <miles.carroll@phe.gov.uk>,</miles.carroll@phe.gov.uk>                           |
|           | Simon Funnell <simon.funnell@phe.gov.uk>, Arnaud.Marchant@ulb.ac.be,</simon.funnell@phe.gov.uk>                                |
|           | geert.lerouxroels@ugent.be, lifang@umn.edu, jerry.weir@fda.hhs.gov,                                                            |
|           | albert.osterhaus@tiho-hannover.de, rcouch@bcm.edu, gary.kobinger@phac-                                                         |
|           | aspc.gc.ca, sktseng <sktseng@utmb.edu>, rodewaldl@chinacdc.cn, Flor</sktseng@utmb.edu>                                         |
|           | Munoz <florm@bcm.edu>, brian.ward@mcgill.ca, eva.vanbraeckel@ugent.be,</florm@bcm.edu>                                         |
|           | Svein Rune Andersen <svein.rune.andersen@cepi.net>, Jakob Cramer</svein.rune.andersen@cepi.net>                                |
|           | <pre><jakob.cramer@cepi.net>, SPEAC Executive Board <eb@speac-cepi.net>, </eb@speac-cepi.net></jakob.cramer@cepi.net></pre>    |
|           | Imanol Urcola Lecuona <imanol@wedo-projects.com></imanol@wedo-projects.com>                                                    |
| Sent:     | March 5, 2020 2:20:22 AM CST                                                                                                   |
| Received: | March 5, 2020 2:24:01 AM CST                                                                                                   |
| Dear Bob, |                                                                                                                                |
| 1 1 0     |                                                                                                                                |

Many thanks for the kind invitation.

Given the urgency and the public health imperatives it is important not to duplicate efforts? We would like to refer to the outcomes of the recent GLobal Research Forum for COVID -19, the discussions in our vaccine expert groups among others.

Also the same pool of experts is invited numerous times.

Any chance that this meetings and efforts focus on aspects not being yet included by other forums ? Perhaps a mapping of questions and complementarias is pertinent?

I am copying Phil Krause we is the Chair our Vaccine expert group and the colleagues who are coordinating the animal model and enhanced disease expert group deliberations.

Thanks for consider including them in these deliberations.

Kind regards,

Ana Maria

Sent from my iPhone

On 4 Mar 2020, at 20:55, Robert Chen <rtchen1135@gmail.com> wrote:

Dear Colleague,

The Coalition for Epidemic Preparedness and Innovation (CEPI) has funded several programs to develop a vaccine against COVID-19 <u>https://cepi.net/news\_cepi/cepi-to-fund-three-programmes-to-develop-vaccines-against-the-novel-coronavirus-ncov-2019/</u>). CEPI has partnered with the Brighton Collaboration (BC) to support the safety assessment of its vaccine candidates (<u>https://cepi.net/news\_cepi/cepi-partners-with-brighton-collaboration-to-support-safety-assessment-of-vaccine-candidates-against-emerging-infectious-diseases/</u>)

Some prior coronavirus vaccine candidates vs. SARS and MERS have shown enhanced disease (ED) can occur in immunized animals upon subsequent exposure to live virus. To better understand and hopefully prevent this phenomenon with COVID-19 vaccine candidates, CEPI and BC are organizing an urgent internal scientific consensus meeting (Draft Agenda attached; your suggestions welcome).

To cut the challenges, cost, and risk associated with traveling, we plan to hold this meeting on March 12-13, 2020 using an internet conference platform for 5 hours duration on two successive days at the following times on both days:

23:00-04:00+1 (Melbourne)

20:00-01:00+1 (Beijing)

12:00-17:00 GMT (London)

08:00-13:00 EDT (New York)

05:00-10:00 PDT (San Francisco)

You will receive a calendar invite shortly from Imanol Lecuola of WEDO, the meeting logistician shortly .Please accept if you are interested and available to attend as a speaker, moderator, peer reviewer, or observer (you're in last two category unless listed in draft agenda as a speaker or moderator).

We anticipate the meeting outcomes to be presented and published in multiple scientific and policy forums subsequently. We look forward to your reply on your availability and your contribution towards a fruitful meeting. We'll follow up with more details as soon as we can. Please let me know if you have any questions.

Best regards,

Robert (Bob) Chen MD MA

Scientific Director, Brighton Collaboration Land: 1-404-248-0536 Cell: 1-678-662-0516 email: rtchen1135@gmail.com

JAKOB CRAMER

Head of Clinical Development CEPI <Draft agenda.Acc Assess ED.4Mar202011\_with annexes.pdf>

# **RE : URGENT: Save The Date: CEPI-BC meeting on preventing disease enhancement with COVID-19 vaccines**

| From:<br>To: | Paul Henri Lambert <paul.lambert@unige.ch><br/>HENAO RESTREPO, Ana Maria <henaorestrepoa@who.int>, Robert Chen<br/><rtchen1135@gmail.com>, philip.krause@fda.hhs.gov, Simon Funnell<br/><simon.funnell@phe.gov.uk>, William Dowling <william.dowling@cepi.net>,<br/>Cesar Munoz-Fontela <munoz-fontela@bnitm.de>, GSELL, Pierre</munoz-fontela@bnitm.de></william.dowling@cepi.net></simon.funnell@phe.gov.uk></rtchen1135@gmail.com></henaorestrepoa@who.int></paul.lambert@unige.ch>                                                                                                                                                                                                                                                                                                                                                                                                                                                                                                                                                                                                                                                                      |
|--------------|-------------------------------------------------------------------------------------------------------------------------------------------------------------------------------------------------------------------------------------------------------------------------------------------------------------------------------------------------------------------------------------------------------------------------------------------------------------------------------------------------------------------------------------------------------------------------------------------------------------------------------------------------------------------------------------------------------------------------------------------------------------------------------------------------------------------------------------------------------------------------------------------------------------------------------------------------------------------------------------------------------------------------------------------------------------------------------------------------------------------------------------------------------------|
| Cc:          | <pre><gsellp@who.int> qinchuan <qinchuan@pumc.edu.cn>, kanta.subbarao <kanta.subbarao@influenzacentre.org>, Perlman, Stanley <stanley- perlman@uiowa.edu="">, rbaric <rbaric@email.unc.edu>, bgraham <bgraham@mail.nih.gov>, Arnaud Didierlaurent <arnaud.didierlaurent@unige.ch>, Steve Black <stevblack@gmail.com>, Corry Dekker <cdekker@stanford.edu>, Gaof@im.ac.cn, Andrew Pollard <andrew.pollard@paediatrics.ox.ac.uk>, StanleyPlotkin@vaxconsult.com, Marco.Cavaleri@ema.europa.eu, Gruber, Marion <marion.gruber@fda.hhs.gov>, COOKE, Emer <cookee@who.int>, Pieter.Neels@vaccine-advice.be, Miles.Carroll <miles.carroll@phe.gov.uk>, Simon Funnell <simon.funnell@phe.gov.uk>, Arnaud.Marchant@ulb.ac.be, geert.lerouxroels@ugent.be, lifang@umn.edu, jerry.weir@fda.hhs.gov,</simon.funnell@phe.gov.uk></miles.carroll@phe.gov.uk></cookee@who.int></marion.gruber@fda.hhs.gov></andrew.pollard@paediatrics.ox.ac.uk></cdekker@stanford.edu></stevblack@gmail.com></arnaud.didierlaurent@unige.ch></bgraham@mail.nih.gov></rbaric@email.unc.edu></stanley-></kanta.subbarao@influenzacentre.org></qinchuan@pumc.edu.cn></gsellp@who.int></pre> |
|              | albert.osterhaus@tiho-hannover.de, rcouch@bcm.edu, gary.kobinger@phac-<br>aspc.gc.ca, sktseng <sktseng@utmb.edu>, rodewaldl@chinacdc.cn, Flor<br/>Munoz <florm@bcm.edu>, brian.ward@mcgill.ca, eva.vanbraeckel@ugent.be,<br/>Svein Rune Andersen <svein.rune.andersen@cepi.net>, Jakob Cramer<br/><jakob.cramer@cepi.net>, SPEAC Executive Board <eb@speac-cepi.net>,<br/>Imanol Urcola Lecuona <imanol@wedo-projects.com></imanol@wedo-projects.com></eb@speac-cepi.net></jakob.cramer@cepi.net></svein.rune.andersen@cepi.net></florm@bcm.edu></sktseng@utmb.edu>                                                                                                                                                                                                                                                                                                                                                                                                                                                                                                                                                                                         |
| Sent:        | March 5, 2020 2:32:19 AM CST                                                                                                                                                                                                                                                                                                                                                                                                                                                                                                                                                                                                                                                                                                                                                                                                                                                                                                                                                                                                                                                                                                                                |
| Received:    | March 5, 2020 2:32:27 AM CST                                                                                                                                                                                                                                                                                                                                                                                                                                                                                                                                                                                                                                                                                                                                                                                                                                                                                                                                                                                                                                                                                                                                |

Dear Ana Maria

These are very good points.

I think that the CEPI meeting as planned will be fully complementary to the global research forum. Best regards

Paul-Henri

Provenance : Courrier pour Windows 10

#### De : <u>HENAO RESTREPO, Ana Maria</u>

Envoyé le : jeudi, 5 mars 2020 09:24

À: <u>Robert Chen; philip.krause@fda.hhs.gov; Simon Funnell; William Dowling; Cesar Munoz-Fontela; GSELL, Pierre</u>
 Cc: <u>qinchuan; kanta.subbarao; Perlman, Stanley; rbaric; bgraham; Arnaud Didierlaurent; Paul Henri Lambert; Steve</u>
 <u>Black; Corry Dekker; Gaof@im.ac.cn; Andrew Pollard; StanleyPlotkin@vaxconsult.com;</u>

<u>Marco.Cavaleri@ema.europa.eu;</u> <u>Gruber, Marion;</u> <u>COOKE, Emer;</u> <u>Pieter.Neels@vaccine-advice.be;</u> <u>Miles.Carroll;</u> <u>Simon Funnell;</u> <u>Arnaud.Marchant@ulb.ac.be;</u> <u>geert.lerouxroels@ugent.be;</u> <u>lifang@umn.edu;</u>

jerry.weir@fda.hhs.gov; albert.osterhaus@tiho-hannover.de; rcouch@bcm.edu; gary.kobinger@phac-aspc.gc.ca; sktseng; rodewaldl@chinacdc.cn; Flor Munoz; brian.ward@mcgill.ca; eva.vanbraeckel@ugent.be; Svein Rune Andersen; Jakob Cramer; SPEAC Executive Board; Imanol Urcola Lecuona

Objet :Re: URGENT: Save The Date: CEPI-BC meeting on preventing disease enhancement with COVID-19 vaccines

Dear Bob,

Many thanks for the kind invitation.

Given the urgency and the public health imperatives it is important not to duplicate efforts? We would like to refer to the outcomes of the recent GLobal Research Forum for COVID -19, the discussions in our vaccine expert groups among others.

Also the same pool of experts is invited numerous times.

Any chance that this meetings and efforts focus on aspects not being yet included by other forums ?

Perhaps a mapping of questions and complementarias is pertinent? I am copying Phil Krause we is the Chair our Vaccine expert group and the colleagues who are coordinating the animal model and enhanced disease expert group deliberations. Thanks for consider including them in these deliberations. Kind regards, Ana Maria

Sent from my iPhone

On 4 Mar 2020, at 20:55, Robert Chen <rtchen1135@gmail.com> wrote:

Dear Colleague,

The Coalition for Epidemic Preparedness and Innovation (CEPI) has funded several programs to develop a vaccine against COVID-19 <u>https://cepi.net/news\_cepi/cepi-to-fund-three-programmes-to-develop-vaccines-against-the-novel-coronavirus-ncov-2019/</u>). CEPI has partnered with the Brighton Collaboration (BC) to support the safety assessment of its vaccine candidates (<u>https://cepi.net/news\_cepi/cepi-partners-with-brighton-collaboration-to-support-safety-assessment-of-vaccine-candidates-against-emerging-infectious-diseases/</u>)

Some prior coronavirus vaccine candidates vs. SARS and MERS have shown enhanced disease (ED) can occur in immunized animals upon subsequent exposure to live virus. To better understand and hopefully prevent this phenomenon with COVID-19 vaccine candidates, CEPI and BC are organizing an urgent internal scientific consensus meeting (Draft Agenda attached; your suggestions welcome).

To cut the challenges, cost, and risk associated with traveling, we plan to hold this meeting on March 12-13, 2020 using an internet conference platform for 5 hours duration on two successive days at the following times on both days:

23:00-04:00+1 (Melbourne) 20:00-01:00+1 (Beijing) 12:00-17:00 GMT (London) 08:00-13:00 EDT (New York) 05:00-10:00 PDT (San Francisco)

You will receive a calendar invite shortly from Imanol Lecuola of WEDO, the meeting logistician shortly .Please accept if you are interested and available to attend as a speaker, moderator, peer reviewer, or observer (you're in last two category unless listed in draft agenda as a speaker or moderator).

We anticipate the meeting outcomes to be presented and published in multiple scientific and policy forums subsequently. We look forward to your reply on your availability and your contribution towards a fruitful meeting. We'll follow up with more details as soon as we can. Please let me know if you have any questions.

Best regards,

Robert (Bob) Chen MD MA Scientific Director, Brighton Collaboration Land: 1-404-248-0536 Cell: 1-678-662-0516 email: <u>rtchen1135@gmail.com</u>

JAKOB CRAMER

Head of Clinical Development CEPI

<Draft agenda.Acc Assess ED.4Mar202011\_with annexes.pdf>

## Supplement grant application (R01Al139092) on 2019 novel coronavirus

| From:        | Du, Lanying <ldu@nybc.org></ldu@nybc.org>                                                                           |
|--------------|---------------------------------------------------------------------------------------------------------------------|
| То:          | Stemmy, Erik (NIH/NIAID) [E] <erik.stemmy@nih.gov></erik.stemmy@nih.gov>                                            |
| Cc:          | Perlman, Stanley <stanley-perlman@uiowa.edu>, Fang Li <lifang@umn.edu></lifang@umn.edu></stanley-perlman@uiowa.edu> |
| Sent:        | March 6, 2020 2:06:32 PM CST                                                                                        |
| Received:    | March 6, 2020 2:06:36 PM CST                                                                                        |
| Attachments: | NOT-AI-20-030 Supplement (R01AI139092)_cover letter.pdf                                                             |

Dear Dr. Stemmy,

Collaborating with Stanley and Fang, I have just submitted an urgent supplement grant application (to our current R01Al139092) for the rapid development of a novel structure-based subunit vaccine against 2019nCoV (SARS-CoV-2). This application is in response to NOT-AI-20-030 on the novel coronavirus (2019nCoV).

The application has been submitted successfully, but the online system did not allow us to upload a cover letter during the submission process. I attached the cover letter for your reference.

Please feel free to contact me if you need any further information.

Thanks,

Lanying

From: Stemmy, Erik (NIH/NIAID) [E] <erik.stemmy@nih.gov> Sent: Thursday, February 6, 2020 10:04 AM To: Stemmy, Erik (NIH/NIAID) [E] <erik.stemmy@nih.gov> Subject: NIAID NOSI for Competitive Revisions

Dear Colleagues,

Many of you have been in touch regarding the possibility of supplementing your existing NIAID awards for work focusing in the novel coronavirus. NIAID has just published a Notice of Special Interest (NOSI) requesting supplement requests (NOT-AI-20-030). Importantly, this NOSI allows changes in scope of an active award. Supplement requests that do not require a change in scope should be submitted via the standing administrative supplement PA (PA-18-935).

I encourage you to submit any nCoV supplement requests and to share this information with others.

Best, Erik

https://grants.nih.gov/grants/guide/pa-files/pa-18-935.html https://grants.nih.gov/grants/guide/notice-files/NOT-AI-20-030.html

Erik J. Stemmy, Ph.D. Program Officer Respiratory Diseases Branch Division of Microbiology and Infectious Diseases NIAID/NIH/HHS 5601 Fishers Lane, Room 8E18 Bethesda, MD 20892-9825 Phone: (240)-627-3380 Email: <u>erik.stemmy@nih.gov</u>



This email transmission and any documents, files or previous email messages attached to it may contain information that is confidential or legally privileged. If you are not the intended recipient or a person responsible for delivering this transmission to the intended recipient, you are hereby notified that you must not read this transmission and that any disclosure, copying, printing, distribution or use of this transmission is strictly prohibited. If you have received this transmission in error, please immediately notify the sender by telephone or return email and delete the original transmission and its attachments without reading or saving in any manner.

### 1. NOT-AI-20-030 Supplement (R01AI139092)\_cover letter.pdf

Type:application/pdfSize:75 KB (77,707 bytes)



National Institute of Allergy and Infectious Diseases (NIAID) National Institutes of Health (NIH)

Application for R01 Urgent Supplement Grant (to current R01 grant: R01Al139092)

### Dear Dr. Stemmy,

This R01 Urgent Supplement Grant Application, entitled "**Structure-based design of RBD-based** vaccines against 2019 novel coronavirus", aims to rapidly design and develop a safe and effective structure-based subunit vaccine against the novel coronavirus, 2019-nCoV (SARS-CoV-2). It is in response to the NIH funding notice "Notice of Special Interest (NOSI) regarding the Availability of Urgent Competitive Revisions for Research on the 2019 Novel Coronavirus (2019-nCoV)" (Notice Number: NOT-AI-20-030) (<u>https://grants.nih.gov/grants/guide/notice-files/NOT-AI-20-030.html</u>). This is a supplement application to the current R01 grant (R01AI139092) entitled "Structure-based design of coronavirus subunit vaccines" to develop structure-based subunit vaccines against SARS and MERS.

I had been busy with the grant reviews and served on the Study Section during the past weeks. So, we have just had time to complete this supplement grant application.

The participating Investigators and their institutions are indicated as follows. This is a strong research team with complementary expertise in the coronavirus studies, and the investigators are well-qualified for the proposed project.

#### 1) Lanying Du, Ph.D. (Contact PI)

Member & Head Viral Immunology Lab Lindsley F. Kimball Research Institute New York Blood Center Phone: 212-570-3459 Email: LDu@nybc.org

### 2) Fang Li, Ph.D. (Co-Investigator)

Associate Professor Department of Veterinary and Biomedical Sciences University of Minnesota Twin Cities Saint Paul, Minnesota, USA Phone: 612-625-6149 Email: lifang@umn.edu

3) Stanley Perlman, M.D. & Ph.D. (Co-investigator) Professor Departments of Microbiology and Immunology, and Pediatrics University of Iowa Iowa City, IA 52242, USA Phone: 319-335-8549 E-mail: stanley-perlman@uiowa.edu

Thank you very much for your consideration!

310 E 67th Street New York, NY10065-6275 Phone: (212)570-3459 E-mail: <u>Idu@nybc.org</u>

March 5th, 2020

## Re: Supplement grant application (R01AI139092) on 2019 novel coronavirus

| From:     | Du, Lanying <ldu@nybc.org></ldu@nybc.org>                                                                                                                             |
|-----------|-----------------------------------------------------------------------------------------------------------------------------------------------------------------------|
| То:       | Stemmy, Erik (NIH/NIAID) [E] <erik.stemmy@nih.gov></erik.stemmy@nih.gov>                                                                                              |
| Cc:       | Perlman, Stanley <stanley-perlman@uiowa.edu>, Fang Li <lifang@umn.edu>,<br/>Han, Jeffrey <khan@nybc.org></khan@nybc.org></lifang@umn.edu></stanley-perlman@uiowa.edu> |
| Sent:     | March 7, 2020 8:35:13 PM CST                                                                                                                                          |
| Received: | March 7, 2020 8:35:19 PM CST                                                                                                                                          |

Thanks Dr. Stemmy for letting us know.

OK. Our Grant Director Jeff will resubmit this supplement application on Monday.

Best regards,

Lanying

From: Stemmy, Erik (NIH/NIAID) [E] <erik.stemmy@nih.gov>

Sent: Saturday, March 7, 2020 9:21 AM

To: Du, Lanying <LDu@nybc.org>

**Cc:** Perlman, Stanley <stanley-perlman@uiowa.edu>; Fang Li <lifang@umn.edu>

Subject: Re: Supplement grant application (R01Al139092) on 2019 novel coronavirus

Hi Lanying,

Thanks for letting me know. I saw your request come through our system. It looks like the work you are proposing is actually within the scope of your parent award, so the request can't go through the NOSI as that is specific for requests that would be a change in scope. I will have to reject the current submission and have you resubmit it through the standard administrative supplement mechanism (see link below). Let me know if you have any questions.

Thanks! Erik https://grants.nih.gov/grants/guide/pa-files/PA-18-591.html

Sent from my iPhone

On Mar 6, 2020, at 3:06 PM, Du, Lanying <<u>LDu@nybc.org</u>> wrote:

Dear Dr. Stemmy,

Collaborating with Stanley and Fang, I have just submitted an urgent supplement grant application (to our current R01Al139092) for the rapid development of a novel structure-based subunit vaccine against 2019-nCoV (SARS-CoV-2). This application is in response to NOT-Al-20-030 on the novel coronavirus (2019-nCoV).

The application has been submitted successfully, but the online system did not allow us to upload a cover letter during the submission process. I attached the cover letter for your reference.

Please feel free to contact me if you need any further information.

Thanks,

Lanying

Π

From: Stemmy, Erik (NIH/NIAID) [E] <<u>erik.stemmy@nih.gov</u>>
Sent: Thursday, February 6, 2020 10:04 AM
To: Stemmy, Erik (NIH/NIAID) [E] <<u>erik.stemmy@nih.gov</u>>
Subject: NIAID NOSI for Competitive Revisions

Dear Colleagues,

Many of you have been in touch regarding the possibility of supplementing your existing NIAID awards for work focusing in the novel coronavirus. NIAID has just published a Notice of Special Interest (NOSI)

requesting supplement requests (<u>NOT-AI-20-030</u>). Importantly, this NOSI allows changes in scope of an active award. Supplement requests that do not require a change in scope should be submitted via the standing administrative supplement PA (<u>PA-18-935</u>).

I encourage you to submit any nCoV supplement requests and to share this information with others.

Best, Erik

https://grants.nih.gov/grants/guide/pa-files/pa-18-935.html https://grants.nih.gov/grants/guide/notice-files/NOT-AI-20-030.html

Erik J. Stemmy, Ph.D. Program Officer Respiratory Diseases Branch Division of Microbiology and Infectious Diseases NIAID/NIH/HHS 5601 Fishers Lane, Room 8E18 Bethesda, MD 20892-9825 Phone: (240)-627-3380 Email: erik.stemmy@nih.gov

# LIFESAVING INNOVATION SINCE 1964

#### Donate Blood | Volunteer | Support NYBC

This email transmission and any documents, files or previous email messages attached to it may contain information that is confidential or legally privileged. If you are not the intended recipient or a person responsible for delivering this transmission to the intended recipient, you are hereby notified that you must not read this transmission and that any disclosure, copying, printing, distribution or use of this transmission is strictly prohibited. If you have received this transmission in error, please immediately notify the sender by telephone or return email and delete the original transmission and its attachments without reading or saving in any manner.

# RE: 2019-nCoV R01 application

| From:     | Baric, Ralph S <rbaric@email.unc.edu></rbaric@email.unc.edu> |
|-----------|--------------------------------------------------------------|
| То:       | Fang Li <lifang@umn.edu></lifang@umn.edu>                    |
| Sent:     | March 8, 2020 2:42:47 PM CDT                                 |
| Received: | March 8, 2020 2:42:50 PM CDT                                 |

We need to submit before the 20<sup>th</sup>, but for safety we should submit by the 16-17<sup>th</sup>. Ralph

From: Fang Li <lifang@umn.edu> Sent: Sunday, March 8, 2020 12:23 PM To: Baric, Ralph S <rbaric@email.unc.edu> Subject: Re: 2019-nCoV R01 application

Hi Ralph,

Thanks for your email. I will work on it. When is the submission deadline?

Best, Fang

On Sat, Mar 7, 2020 at 9:31 PM Baric, Ralph S <<u>rbaric@email.unc.edu</u>> wrote:

Hi Fang, my modifications including all of Aim 3 attached. Hope your doing well. We need to finish this up in about 7-8 days. Ralph

From: Fang Li <<u>lifang@umn.edu</u>> Sent: Tuesday, February 11, 2020 1:22 PM To: Baric, Ralph S <<u>rbaric@email.unc.edu</u>> Subject: 2019-nCoV R01 application

Hi Ralph,

I have drafted some parts of the proposal. Please see attached.

I am currently working on the research portions for Aims 1 and 2.

Feel free to make changes.

When is the submission deadline?

Best, Fang

---

Fang Li, Ph.D. Associate Professor Department of Veterinary and Biomedical Sciences University of Minnesota Twin Cities 612-625-6149, <u>lifang@umn.edu</u> <u>http://www.msi.umn.edu/~lifang</u>

# RE: 2019-nCoV R01 application

| From:                                               | Baric, Ralph S <rbaric@email.ur< th=""><th>nc.edu&gt;</th></rbaric@email.ur<> | nc.edu>                             |
|-----------------------------------------------------|-------------------------------------------------------------------------------|-------------------------------------|
| То:                                                 | Fang Li <lifang@umn.edu></lifang@umn.edu>                                     |                                     |
| Sent:                                               | March 9, 2020 1:41:37 PM CDT                                                  |                                     |
| Received:                                           | March 9, 2020 1:41:39 PM CDT                                                  |                                     |
| Hi Fang, could you propose a few<br>in Aim 3? Thank |                                                                               | to test for improved use of and for |

From: Fang Li lifang@umn.edu>
Sent: Sunday, March 8, 2020 12:23 PM
To: Baric, Ralph S <rbaric@email.unc.edu>
Subject: Re: 2019-nCoV R01 application

Hi Ralph,

Thanks for your email. I will work on it. When is the submission deadline?

Best, Fang

On Sat, Mar 7, 2020 at 9:31 PM Baric, Ralph S <<u>rbaric@email.unc.edu</u>> wrote:

Hi Fang, my modifications including all of Aim 3 attached. Hope your doing well. We need to finish this up in about 7-8 days. Ralph

From: Fang Li <<u>lifang@umn.edu</u>> Sent: Tuesday, February 11, 2020 1:22 PM To: Baric, Ralph S <<u>rbaric@email.unc.edu</u>> Subject: 2019-nCoV R01 application

Hi Ralph,

I have drafted some parts of the proposal. Please see attached.

I am currently working on the research portions for Aims 1 and 2.

Feel free to make changes.

When is the submission deadline?

Best, Fang --Fang Li, Ph.D. Associate Professor Department of Veterinary and Biomedical Sciences University of Minnesota Twin Cities 612-625-6149, <u>lifang@umn.edu</u> <u>http://www.msi.umn.edu/~lifang</u>

# RE: Supplement grant application (R01AI139092) on 2019 novel coronavirus

From:Du, Lanying <LDu@nybc.org>To:Stemmy, Erik (NIH/NIAID) [E] <erik.stemmy@nih.gov>Cc:Han, Jeffrey <KHan@nybc.org>, Perlman, Stanley <stanley-<br/>perlman@uiowa.edu>, Fang Li <lifang@umn.edu>Sent:March 10, 2020 9:45:39 AM CDT

Received: March 10, 2020 9:45:43 AM CDT

Thanks Dr. Stemmy.

Look forward to the good news soon.

Best regards, Lanying

From: Stemmy, Erik (NIH/NIAID) [E] <erik.stemmy@nih.gov>
Sent: Monday, March 9, 2020 5:00 PM
To: Du, Lanying <LDu@nybc.org>
Cc: Han, Jeffrey <KHan@nybc.org>; Perlman, Stanley <stanley-perlman@uiowa.edu>; Fang Li fang@umn.edu>
Subject: RE: Supplement grant application (R01AI139092) on 2019 novel coronavirus

Thank you Lanying, that's great.

Erik

From: Du, Lanying <LDu@nybc.org>
Sent: Monday, March 9, 2020 4:55 PM
To: Stemmy, Erik (NIH/NIAID) [E] <erik.stemmy@nih.gov>
Cc: Han, Jeffrey <KHan@nybc.org>; Perlman, Stanley <stanley-perlman@uiowa.edu>; Fang Li lifang@umn.edu>
Subject: RE: Supplement grant application (R01AI139092) on 2019 novel coronavirus

Dear Dr. Stemmy,

We have just resubmitted this supplement application through the standard administrative supplement mechanism (PA-18-591) as mentioned below. Please feel free to contact us if you need any further information.

Thanks, Lanying

From: Du, Lanying <LDu@nybc.org>
Sent: Saturday, March 7, 2020 9:35 PM
To: Stemmy, Erik (NIH/NIAID) [E] <<u>erik.stemmy@nih.gov</u>>
Cc: Perlman, Stanley <<u>stanley-perlman@uiowa.edu</u>>; Fang Li <<u>lifang@umn.edu</u>>; Han, Jeffrey
<<u>KHan@nybc.org</u>>
Subject: Re: Supplement grant application (R01AI139092) on 2019 novel coronavirus

Thanks Dr. Stemmy for letting us know.

OK. Our Grant Director Jeff will resubmit this supplement application on Monday.

Best regards, Lanying From: Stemmy, Erik (NIH/NIAID) [E] <<u>erik.stemmy@nih.gov</u>>
Sent: Saturday, March 7, 2020 9:21 AM
To: Du, Lanying <<u>LDu@nybc.org</u>>
Cc: Perlman, Stanley <<u>stanley-perlman@uiowa.edu</u>>; Fang Li <<u>lifang@umn.edu</u>>
Subject: Re: Supplement grant application (R01AI139092) on 2019 novel coronavirus

Hi Lanying,

Thanks for letting me know. I saw your request come through our system. It looks like the work you are proposing is actually within the scope of your parent award, so the request can't go through the NOSI as that is specific for requests that would be a change in scope. I will have to reject the current submission and have you resubmit it through the standard administrative supplement mechanism (see link below). Let me know if you have any questions.

Thanks! Erik

https://grants.nih.gov/grants/guide/pa-files/PA-18-591.html

Sent from my iPhone

On Mar 6, 2020, at 3:06 PM, Du, Lanying <<u>LDu@nybc.org</u>> wrote:

Dear Dr. Stemmy,

Collaborating with Stanley and Fang, I have just submitted an urgent supplement grant application (to our current R01Al139092) for the rapid development of a novel structure-based subunit vaccine against 2019-nCoV (SARS-CoV-2). This application is in response to NOT-AI-20-030 on the novel coronavirus (2019-nCoV).

The application has been submitted successfully, but the online system did not allow us to upload a cover letter during the submission process. I attached the cover letter for your reference.

Please feel free to contact me if you need any further information.

Thanks, Lanying

From: Stemmy, Erik (NIH/NIAID) [E] <<u>erik.stemmy@nih.gov</u>>
Sent: Thursday, February 6, 2020 10:04 AM
To: Stemmy, Erik (NIH/NIAID) [E] <<u>erik.stemmy@nih.gov</u>>
Subject: NIAID NOSI for Competitive Revisions

Dear Colleagues,

Many of you have been in touch regarding the possibility of supplementing your existing NIAID awards for work focusing in the novel coronavirus. NIAID has just published a Notice of Special Interest (NOSI) requesting supplement requests (NOT-AI-20-030). Importantly, this NOSI allows changes in scope of an active award. Supplement requests that do not require a change in scope should be submitted via the standing administrative supplement PA (PA-18-935).

I encourage you to submit any nCoV supplement requests and to share this information with others.

Best,

Erik

https://grants.nih.gov/grants/guide/pa-files/pa-18-935.html

https://grants.nih.gov/grants/guide/notice-files/NOT-AI-20-030.html

Erik J. Stemmy, Ph.D.

Program Officer

Respiratory Diseases Branch

Division of Microbiology and Infectious Diseases NIAID/NIH/HHS

5601 Fishers Lane, Room 8E18

Bethesda, MD 20892-9825

Phone: (240)-627-3380

Email: erik.stemmy@nih.gov

## LIFESAVING INNOVATION SINCE 1964

#### Donate Blood | Volunteer | Support NYBC

This email transmission and any documents, files or previous email messages attached to it may contain information that is confidential or legally privileged. If you are not the intended recipient or a person responsible for delivering this transmission to the intended recipient, you are hereby notified that you must not read this transmission and that any disclosure, copying, printing, distribution or use of this transmission is strictly prohibited. If you have received this transmission in error, please immediately notify the sender by telephone or return email and delete the original transmission and its attachments without reading or saving in any manner.

# Re: NIH Automated Email: Progress Report for Grant 5 R01 Al139092-03, Due by 03/15/2020

| From:        | Fang Li <lifang@umn.edu></lifang@umn.edu>                                  |
|--------------|----------------------------------------------------------------------------|
| To:          | Du, Lanying <ldu@nybc.org></ldu@nybc.org>                                  |
| Sent:        | March 10, 2020 11:18:56 AM CDT                                             |
| Attachments: | FangLi_CV_research_supports-March2020.pdf, Personnel doc for NY Year 2.pdf |

I thought my department already sent these to you. Anyway, here they are again. Thanks.

On Tue, Mar 10, 2020 at 11:04 AM Du, Lanying <<u>LDu@nybc.org</u>> wrote:

Dear all,

I am working on year 2 progress report, which is due by 03/15/20. I assume we will have no greater than 25% of the total budget. Let me know ASAP if you think you might have.

I will need Stanley's other support file.

Looks like I have not received files from Fang. Please send me all related files, including personnel and other support, ASAP.

Best regards,

Lanying

#### G.10 Estimated Unobligated Balance

G.10.a Is it anticipated that an estimated unobligated balance (including prior year carryover) will be greater than 25% of the current year's total approved budget? Yes No

From: <u>era-notify@mail.nih.gov</u> <<u>era-notify@mail.nih.gov</u>> Sent: Saturday, February 15, 2020 6:04 AM To: Du, Lanying <<u>LDu@nybc.org</u>> Subject: NIH Automated Email: Progress Report for Grant 5 R01 AI139092-03, Due by 03/15/2020 \*\*\* This is an automated notification - Please do not reply to this message. \*\*\*

The progress report for NIH Grant Number is due by 03/15/2020.

The next budget period start date for the above-referenced award is 05/01/2020. The due date for Progress Reports for grants excluded from the Streamlined Non-Competing Award Process (SNAP) authorities grants is the 1st of the month preceding the month in which the current budget period ends (e.g., if the budget period ends 11/30, the due date is 10/1). If the 1st falls on a weekend or Federal holiday, the due date is automatically extended to the next business day. If you are unsure whether the award is excluded from SNAP authorities, check the Notice of Award (NoA) under Section III Terms and Conditions.

**NOTE: NIH POLICY REQUIRES ELECTRONIC SUBMISSION OF ALL ANNUAL PROGRESS REPORTS USING THE RPPR MODULE IN eRA COMMONS** (see <u>NOT-OD-15-014</u>). RPPR instructions and resoures can be found at http://grants.nih.gov/grants/rppr/index.htm.

Questions regarding the eRA Commons should be addressed to:

eRA Commons Help Desk

Web: <u>http://era.nih.gov/help/</u> (Preferred method of contact)

Toll-free: 1-866-504-9552

Phone:301-402-7469

Hours: Mon-Fri, 7 a.m. to 8 p.m. Eastern Time

Please submit the progress report by the due date noted above. If you have already submitted the progress report, disregard this notice.

Thank you.

# LIFESAVING INNOVATION SINCE 1964

### Donate Blood | Volunteer | Support NYBC

This email transmission and any documents, files or previous email messages attached to it may contain information that is confidential or legally privileged. If you are not the intended recipient or a person responsible for delivering this transmission to the intended recipient, you are hereby notified that you must not read this transmission and that any disclosure, copying, printing, distribution or use of this transmission is strictly prohibited. If you have received this transmission in error, please immediately notify the sender by telephone or return email and delete the original transmission and its attachments without reading or saving in any manner.

Fang Li, Ph.D. Associate Professor Department of Veterinary and Biomedical Sciences University of Minnesota Twin Cities 612-625-6149, <u>lifang@umn.edu</u> <u>http://www.msi.umn.edu/~lifang</u>

## 1. FangLi\_CV\_research\_supports-March2020.pdf

| Туре: | application/pdf      |
|-------|----------------------|
| Size: | 68 KB (70,067 bytes) |

## 2. Personnel doc for NY Year 2.pdf

| Туре: | application/pdf        |
|-------|------------------------|
| Size: | 631 KB (647,006 bytes) |

1

06/7/2016 - 05/31/2021

## **RESEARCH SUPPORT**

## Active

National Institutes of Health (allergy and infectious diseases) R01AI089728 (competitively renewed in 2016)

Receptor recognition and cell entry of coronaviruses

Role: Principal Investigator

Goal: This research investigates the molecular and structural mechanisms for the receptor recognition and cell entry of coronaviruses. It explores novel principles governing viral evolution, receptor recognition, cell entry, host ranges, cross-species infections, and tissue tropisms. These studies are critical for evaluating the emerging disease potentials of coronaviruses and for preventing, controlling and treating the spread of coronaviruses in humans or other animals.

National Institutes of Health (allergy and infectious diseases) R01AI110700

#### Mechanisms of MERS-CoV entry, cross-species transmission and pathogenesis

Role: Principal Investigator (The other PI: Ralph Baric, University of North Carolina) Goal: This research investigates genetic pathways regulating MERS coronavirus cross species transmission and receptor homolog usage, establishes robust animal models of human disease, and discovers critical reagents for therapeutic and vaccine testing.

National Institutes of Health (allergy and infectious diseases)05/21/2018 - 04/30/2023R01AI13909205/21/2018 - 04/30/2023

### Structure-based design of coronavirus subunit vaccines

Role: Co-Investigator (PI: Lanying Du, New York Blood Center)

Goal: This research establishes that artificially exposed unfavorable epitopes on viral subunit vaccines pose a severe intrinsic limitation to viral subunit vaccine designs. It further develops novel structure-based approaches to overcome this limitation in vaccine design. It produces highly effective subunit vaccines to combat the infections of highly pathogenic coronaviruses such as MERS and SARS coronaviruses, and also has implications for subunit vaccine design against other life-threatening viruses.

National Institutes of Health (cancer) R01CA245922

### Cyclic peptide protease inhibitors for the treatment of prostate cancer

Role: Co-Investigator (PI: Aaron LeBeau, University of Minnesota)

Goal: This research is to develop clinically relevant therapeutics by targeting a cell surface protease overexpressed in aggressive variant prostate carcinoma. This approach has significant clinical potential to result in an effective treatment modality for a form of prostate cancer that is currently incurable.

04/1/2015 - 03/31/2020

1/01/2020 - 12/31/2024

March, 2020

10/01/2019-9/30/2022

University of Minnesota

# Academic Investment Research Program

## **Bioengineering conformation-stabilized HIV-1 Env immunogens**

Role: Co-Investigator (PI: Alon Herschhorn, University of Minnesota)

Goal: This research builds a new collaborative platform for the development of a conformationdefined HIV Envelope protein vaccine. Program Director/Principal Investigator (Last, First, Middle):

#### ALL PERSONNEL REPORT

GRANT NUMBER

Place this form at the end of the signed original copy of the application. Do not duplicate.

Always list the PD/PI(s). In addition, list all other personnel who participated in the project during the current budget period for at least one person month or more, regardless of the source of compensation (a person month equals approximately 160 hours or 8.3% of annualized effort). Use the following abbreviated categories for describing Role on Project:

- PD/PI
- Co-Investigator
- Faculty
- Postdoctoral (scholar, fellow, or other postdoctoral position)
- Technician
- Staff Scientist (doctoral level)

- Statistician
- Graduate Student (research assistant)
- Non-student Research Assistant
- Undergraduate Student
- High School Student
- Consultant
- Other (please specify)

If personnel are supported by a Reentry or Diversity Supplement please indicate such after the Role on Project, using the following abbreviations: RS - Reentry Supplement; DS - Diversity Supplement.

Use Cal (calendar), Acad, or Summer to enter months devoted to project.

| Commons ID | Name | Degree(s) | SSN<br>(last 4<br>digits) | Role on Project | DoB<br>(MM /YY) | Cal | Acad | Summer  |
|------------|------|-----------|---------------------------|-----------------|-----------------|-----|------|---------|
|            | Nane | Degree(3) | uigitaj                   |                 |                 | Uai | Acau | ounnier |
|            |      |           |                           |                 |                 |     |      |         |
|            |      |           |                           |                 |                 |     |      |         |
|            |      |           |                           |                 |                 |     |      |         |
|            |      |           |                           |                 |                 |     |      |         |
|            |      |           |                           |                 |                 |     |      |         |
|            |      |           |                           |                 |                 |     |      |         |
|            |      |           |                           |                 |                 |     |      |         |
|            |      |           |                           |                 |                 |     |      |         |
|            |      |           |                           |                 |                 |     |      |         |
|            |      |           |                           |                 |                 |     |      |         |
|            |      |           |                           |                 |                 |     |      |         |
|            |      |           |                           |                 |                 |     |      |         |
|            |      |           |                           |                 |                 |     |      |         |
|            |      |           |                           |                 |                 |     |      |         |
|            |      |           |                           |                 |                 |     |      |         |
|            |      |           |                           |                 |                 |     |      |         |

# Re: 2019-nCoV R01 application

| From:                                     | Fang Li <lifang@umn.edu< th=""><th>&gt;</th></lifang@umn.edu<>          | >                                   |
|-------------------------------------------|-------------------------------------------------------------------------|-------------------------------------|
| To:                                       | Baric, Ralph S <rbaric@er< td=""><td>nail.unc.edu&gt;</td></rbaric@er<> | nail.unc.edu>                       |
| Sent:                                     | March 11, 2020 12:41:06 A                                               | AM CDT                              |
| Attachments:                              | sars2-mutations-for-mACE                                                | 2.tif                               |
| Hi Ralph,                                 |                                                                         |                                     |
| Please see attached a fig<br>let me know. | gure describing                                                         | . If you have any questions, please |
| Best,                                     |                                                                         |                                     |
| Fang                                      |                                                                         |                                     |

On Mon, Mar 9, 2020 at 1:41 PM Baric, Ralph S <<u>rbaric@email.unc.edu</u>> wrote:

| Hi Fang, could you propose a few | to test for improved use o | f |
|----------------------------------|----------------------------|---|
| in Aim 3? Thanks, ralph          |                            |   |

From: Fang Li <<u>lifang@umn.edu</u>>
Sent: Sunday, March 8, 2020 12:23 PM
To: Baric, Ralph S <<u>rbaric@email.unc.edu</u>>
Subject: Re: 2019-nCoV R01 application

Hi Ralph,

Thanks for your email. I will work on it. When is the submission deadline?

Best,

Fang

On Sat, Mar 7, 2020 at 9:31 PM Baric, Ralph S <<u>rbaric@email.unc.edu</u>> wrote:

Hi Fang, my modifications including all of Aim 3 attached. Hope your doing well. We need to finish this up in about 7-8 days. Ralph

From: Fang Li lifang@umn.edu>
Sent: Tuesday, February 11, 2020 1:22 PM
To: Baric, Ralph S <rbaric@email.unc.edu>
Subject: 2019-nCoV R01 application

I have drafted some parts of the proposal. Please see attached.

I am currently working on the research portions for Aims 1 and 2.

Feel free to make changes.

When is the submission deadline?

Best,

Fang

--

\*\*\*\*\*

Fang Li, Ph.D. Associate Professor Department of Veterinary and Biomedical Sciences University of Minnesota Twin Cities 612-625-6149, <u>lifang@umn.edu</u> <u>http://www.msi.umn.edu/~lifang</u>

\*\*\*\*\*

Fang Li, Ph.D. Associate Professor Department of Veterinary and Biomedical Sciences University of Minnesota Twin Cities 612-625-6149, <u>lifang@umn.edu</u> <u>http://www.msi.umn.edu/~lifang</u>

Fang Li, Ph.D. Associate Professor Department of Veterinary and Biomedical Sciences University of Minnesota Twin Cities 612-625-6149, <u>lifang@umn.edu</u> http://www.msi.umn.edu/~lifang

Type:image/tiffSize:6 MB (7,268,974 bytes)

1.

# Fwd: 5R01AI139092-02 Supplement Requested through PA-18-591

From:Du, Lanying <LDu@nybc.org>To:Stanley Perlman <stanley-perlman@uiowa.edu>, Fang Li <lifang@umn.edu>Sent:March 12, 2020 8:12:03 AM CDTReceived:March 12, 2020 8:12:06 AM CDT

Sent from my iPhone

Begin forwarded message:

From: "era-notify@mail.nih.gov" <era-notify@mail.nih.gov> Date: March 12, 2020 at 12:02:56 AM EDT To: "Du, Lanying" <LDu@nybc.org> Cc: ResearchAdmin <ResearchAdmin@nybc.org> Subject: 5R01AI139092-02 Supplement Requested through PA-18-591 Reply-To: eraNotifications@mail.nih.gov

\*\*\* This is an automated notification - Please do not reply to this message.\*\*\*

A request for an administrative supplement has been submitted to NIH through the eSubmission and may now be viewed in the eRA Commons on the Status Information screen for 5R01AI139092-02. You can also view the submitted administrative supplement through the Administrative Supplements Status page.

NIH will now review the administrative supplement request and either accept it for consideration or reject it. If accepted for consideration NIH will automatically forward the request to the appropriate grants management and program staff for further review and processing. If the request is not accepted for consideration you will receive a notification along with the reason it was not accepted.

If you have any questions about the administrative supplement request process at NIH, please contact the Grants Management Officer or the Grants Management Specialist identified in the Notice of Award (NoA).

For any further questions about this email, please contact the eRA Help Desk at our preferred method of contact https://public.era.nih.gov/commonshelp or call 1-866-504-9552 (tty: 301-451-5939) or commons@od.nih.gov . Please access the Commons at http://public.era.nih.gov/commons/

For more information please visit http://era.nih.gov/

## LIFESAVING INNOVATION SINCE 1964

#### Donate Blood | Volunteer | Support NYBC

This email transmission and any documents, files or previous email messages attached to it may contain information that is confidential or legally privileged. If you are not the intended recipient or a person responsible for delivering this transmission to the intended recipient, you are hereby notified that you must not read this transmission and that any disclosure, copying, printing,

distribution or use of this transmission is strictly prohibited. If you have received this transmission in error, please immediately notify the sender by telephone or return email and delete the original transmission and its attachments without reading or saving in any manner.

# [IMPORTANT] CEPI-BC COVID-19 Consensus Meeting - 12 March session feedback

| From:     | Ángel Honrado <angel@wedo-projects.com></angel@wedo-projects.com>                                                                                                                                                       |
|-----------|-------------------------------------------------------------------------------------------------------------------------------------------------------------------------------------------------------------------------|
| То:       | melanie.saville@cepi.net, Jakob Cramer (CEPI) <jakob.cramer@cepi.net>, Svein<br/>Rune Andersen <svein.rune.andersen@cepi.net>, paul.oloo@cepi.net,</svein.rune.andersen@cepi.net></jakob.cramer@cepi.net>               |
|           | william.dowling@cepi.net, amol.chaudhari@cepi.net, debra.yeskey@cepi.net,<br>Sarah.Gould@crl.com, carolyn.clark@cepi.net, amy.c.shurtleff@cepi.net,                                                                     |
|           | richard.hatchett@cepi.net, mike.whelan@cepi.net, nick.jackson@cepi.net,                                                                                                                                                 |
|           | kwasi.amfo@cepi.net, in-kyu.yoon@cepi.net, shanni.dhoofer@cepi.net,                                                                                                                                                     |
|           | johan.holst@cepi.net, robert.chen@cepi.net, Steve Black<br><stevblack@gmail.com>, Cornelia L. Dekker <cdekker@stanford.edu>, Jim</cdekker@stanford.edu></stevblack@gmail.com>                                           |
|           | Mootrey (TFGH) <jmootrey-consultant@taskforce.org>, Ángel Honrado</jmootrey-consultant@taskforce.org>                                                                                                                   |
|           | <angel@wedo-projects.com>, Barbara Law <barblaw2015@gmail.com>, Miriam<br/>Sturkenboom (STUR) <mcjm.sturkenboom@gmail.com>, Marc Gurwith</mcjm.sturkenboom@gmail.com></barblaw2015@gmail.com></angel@wedo-projects.com> |
|           | <mjgurwith@gmail.com>, Wan-Ting Huang (TCDC) <pecuchet@gmail.com>,</pecuchet@gmail.com></mjgurwith@gmail.com>                                                                                                           |
|           | Imanol Urcola Lecuona <imanol@wedo-projects.com>, Chung, Lisa<br/><lisa.chung@emory.edu>, Chantal Veira (TFGH) <cveira@taskforce.org>,</cveira@taskforce.org></lisa.chung@emory.edu></imanol@wedo-projects.com>         |
|           | mmckinlay@taskforce.org, Robert Chen <robert.chen@cepi.net>,</robert.chen@cepi.net>                                                                                                                                     |
|           | kanta.subbarao@influenzacentre.org, qinchuan@pumc.edu.cn, stanley-<br>perlman@uiowa.edu, rbaric@email.unc.edu, bgraham@mail.nih.gov,                                                                                    |
|           | Gaof@im.ac.cn, Marco.Cavaleri@ema.europa.eu, Marion.Gruber@fda.hhs.gov,                                                                                                                                                 |
|           | cookee@who.int, rodewaldl@chinacdc.cn, gerd.sutter@lmu.de,<br>sarah.gilbert@ndm.ox.ac.uk, paul.roberts@nih.gov, vincent.munster@nih.gov,                                                                                |
|           | neeltje.vandoremalen@nih.gov, Robin.Levis@fda.hhs.gov,                                                                                                                                                                  |
|           | elwyn.griffiths2011@btinternet.com, Kaatje.Smits@fagg-afmps.be,<br>darwyn.kobasa@canada.ca, Mireille.plamondon@canada.ca,                                                                                               |
|           | ANZJ@chinacdc.cn, YUWZ@chinacdc.cn, LIKL@chinacdc.cn,                                                                                                                                                                   |
|           | yinzd@chinacdc.cn, Fernando.p.polack@vanderbilt.edu,<br>spergel@email.chop.edu, Flor Muñoz-Rivas (BCM) <florm@bcm.edu>,</florm@bcm.edu>                                                                                 |
|           | brian.ward@mcgill.ca, stephane.pillet@mail.mcgill.ca,                                                                                                                                                                   |
|           | eva.vanbraeckel@ugent.be, francesco.berlanda-scorza@gatesfoundation.org,<br>Jacqueline.Kirchner@gatesfoundation.org, Karen.Makar@gatesfoundation.org,                                                                   |
|           | lidia.oostvogels@curevac.com, Rhonda.Kuolee@nrc-cnrc.gc.ca,                                                                                                                                                             |
|           | k.chappell@uq.edu.au, hilary.marston@nih.gov, Kate.Broderick<br><kate.broderick@inovio.com>, lhumeau@inovio.com,</kate.broderick@inovio.com>                                                                            |
|           | stefan.mueller@curevac.com, gianluca.quintini@curevac.com, olaf-                                                                                                                                                        |
|           | oliver.wolz@curevac.com, benjamin.petsch@curevac.com,<br>susanne.rauch@curevac.com, katell.bidethuang@curevac.com,                                                                                                      |
|           | christina.neske@curevac.com, ebru.cabadowns@curevac.com,                                                                                                                                                                |
|           | brosen@novavax.com, gsmith@novavax.com, ckeech@novavax.com,<br>gglenn@novavax.com, npatel@novavax.com, lifang@umn.edu,                                                                                                  |
|           | jerry.weir@fda.hhs.gov                                                                                                                                                                                                  |
| Cc:       | SPEAC PMO <pmo@speac-cepi.net></pmo@speac-cepi.net>                                                                                                                                                                     |
| Sent:     | March 12, 2020 5:33:50 PM CDT                                                                                                                                                                                           |
| Received: | March 12, 2020 5:33:55 PM CDT                                                                                                                                                                                           |
| Dear all, |                                                                                                                                                                                                                         |

Thank you very much for attending the first session of the **Consensus meeting on preventing disease enhancement** with COVID-19 vaccines. We appreciate your participation and hope you have found it enriching and useful.

As attendee, we would like to share with you a link to a questionnaire on **considerations on possible approaches to assess the risk of disease enhancement with COVID-19 vaccines.** Please **click on the link** and share your comments and answers about the topics discussed today.

All the feedback received will be triaged tomorrow before the meeting and will be used for conducting the discussions and peer review sessions.

https://app.smartsheet.com/b/form/00a09890a15a4c139c5e4d245ee7a086

Please, put your comments in the document before 10am GMT tomorrow (Friday, March 13) so both moderators and rapporteurs can do the triage before the beginning of tomorrow's session.

Thank you for your collaboration, we look forward to seeing you tomorrow.

#### Best regards

Ángel Honrado WeDo | Project Intelligence Made Easy

Visiting Address: Utopicus Plaça Catalunya Ronda Sant Pere 16, 08010, Barcelona (Catalonia, Spain)

E/ angel@wedo-projects.com T/ <u>+34 657 039 949</u> W/ www.wedo-projects.com

This email (and any attachment) is confidential, may be legally privileged and is intended solely for the use of the individual or entity to whom it is addressed. If you are not the intended recipient, please do not disclose, copy or take any action in reliance on it. If you received this message in error, please tell us by reply (or telephone the sender) and delete all copies on your system. Thank you very much.

We inform you that your data will be treated for administrative, accounting and fiscal management, as well as to send commercial communications about our products and/or services. Data provided will be stored for the length of our commercial relationship or for as long as required to fulfil legal obligations. Data will not be disclosed to third parties unless it exists a legal obligation.

We also inform that you can exercise on your personal data your rights of: access, rectification, deletion, limitation, opposition, portability and withdrawal of consent by sending an email to <u>hola@wedo-projects.com</u> You can also contact the competent Authorities to obtain additional information or to address any claim.

If you do not wish to receive our information please contact us by sending an email to hola@wedo-projects.com

Data owner: **WeDo** | Project Intelligence Made Easy SL C/ Rosselló 248, P 5 PTA2, 08008, Barcelona, Spain



Please consider the environment before printing this e-mail

# RE: 2019-nCoV R01 application

| From:     | Baric, Ralph S <rbaric@email.unc.edu></rbaric@email.unc.edu> |
|-----------|--------------------------------------------------------------|
| To:       | Fang Li <lifang@umn.edu></lifang@umn.edu>                    |
| Sent:     | March 16, 2020 5:22:45 AM CDT                                |
| Received: | March 16, 2020 5:22:48 AM CDT                                |

Thanks, congrats on the structure!

From: Fang Li fang@umn.edu> Sent: Monday, March 16, 2020 2:58 AM To: Baric, Ralph S <rbaric@email.unc.edu> Subject: Re: 2019-nCoV R01 application

Hi Ralph,

Please see attached the proposal. Please feel free to modify.

If you have questions, I would be happy to chat on the phone.

Thanks, Fang

On Sun, Mar 15, 2020 at 3:15 PM Fang Li <<u>lifang@umn.edu</u>> wrote:

Hi Ralph,

I will send it to you tomorrow morning.

Thanks, Fang

On Sun, Mar 15, 2020 at 2:51 PM Baric, Ralph S <<u>rbaric@email.unc.edu</u>> wrote:

Hi Fang, Any chance I can get the grant from you by tomorrow morning? Thanks, ralph

From: Fang Li <<u>lifang@umn.edu</u>> Sent: Friday, March 13, 2020 9:29 AM To: Baric, Ralph S <<u>rbaric@email.unc.edu</u>> Subject: Re: 2019-nCoV R01 application

Hi Ralph,

I am working on the grant, but I am behind the schedule a little bit. My complex complex structure paper has been "in principle" accepted by Nature. But I have to deal with with some editorial formatting issues, which should be finished today. The paper is going to help our grant application.

Best, Fang

On Fri, Mar 13, 2020 at 8:18 AM Baric, Ralph S <<u>rbaric@email.unc.edu</u>> wrote:

Thanks very helpful. We will make it. How is the body of the grant coming? Hope your doing well. Thanks, ralph

From: Fang Li <<u>lifang@umn.edu</u>>
Sent: Wednesday, March 11, 2020 1:41 AM
To: Baric, Ralph S <<u>rbaric@email.unc.edu</u>>
Subject: Re: 2019-nCoV R01 application

Hi Ralph,

Please see attached a figure describing possible **and the set of t** 

Best, Fang

On Mon, Mar 9, 2020 at 1:41 PM Baric, Ralph S <<u>rbaric@email.unc.edu</u>> wrote:

Hi Fang, could you propose a few to test for improved use in Aim 3? Thanks, ralph

From: Fang Li <<u>lifang@umn.edu</u>>
Sent: Sunday, March 8, 2020 12:23 PM
To: Baric, Ralph S <<u>rbaric@email.unc.edu</u>>
Subject: Re: 2019-nCoV R01 application

Hi Ralph,

Thanks for your email. I will work on it. When is the submission deadline?

Best, Fang

On Sat, Mar 7, 2020 at 9:31 PM Baric, Ralph S <<u>rbaric@email.unc.edu</u>> wrote:

Hi Fang, my modifications including all of Aim 3 attached. Hope your doing well. We need to finish this up in about 7-8 days. Ralph

From: Fang Li <<u>lifang@umn.edu</u>>
Sent: Tuesday, February 11, 2020 1:22 PM
To: Baric, Ralph S <<u>rbaric@email.unc.edu</u>>
Subject: 2019-nCoV R01 application

Hi Ralph,

I have drafted some parts of the proposal. Please see attached.

I am currently working on the research portions for Aims 1 and 2.

Feel free to make changes.

When is the submission deadline?

Best, Fang --

Fang Li, Ph.D. Associate Professor Department of Veterinary and Biomedical Sciences University of Minnesota Twin Cities 612-625-6149, <u>lifang@umn.edu</u> <u>http://www.msi.umn.edu/~lifang</u>

Fang Li, Ph.D. Associate Professor Department of Veterinary and Biomedical Sciences University of Minnesota Twin Cities 612-625-6149, <u>lifang@umn.edu</u> <u>http://www.msi.umn.edu/~lifang</u>

Fang Li, Ph.D. Associate Professor Department of Veterinary and Biomedical Sciences University of Minnesota Twin Cities 612-625-6149, <u>lifang@umn.edu</u> <u>http://www.msi.umn.edu/~lifang</u>

Fang Li, Ph.D. Associate Professor Department of Veterinary and Biomedical Sciences University of Minnesota Twin Cities 612-625-6149, <u>lifang@umn.edu</u> <u>http://www.msi.umn.edu/~lifang</u>

Fang Li, Ph.D. Associate Professor Department of Veterinary and Biomedical Sciences University of Minnesota Twin Cities 612-625-6149, <u>lifang@umn.edu</u> <u>http://www.msi.umn.edu/~lifang</u>

# Virtual Speaking Engagement: COVID-19 Summit, Washington, DC

| From:     | Edna Santos <events@covid-19-summit.net></events@covid-19-summit.net> |
|-----------|-----------------------------------------------------------------------|
| То:       | LDu@nybc.org, lifang@umn.edu                                          |
| Sent:     | March 16, 2020 11:46:20 AM CDT                                        |
| Received: | March 16, 2020 11:46:23 AM CDT                                        |
|           |                                                                       |

Dear Dr. Du,

It is my pleasure to invite you to speak via satellite at the upcoming Coronavirus Preparedness Summit planned for this June 17<sup>th</sup> to 19<sup>th</sup>.

We can (dependent on availability) facilitate your participation either at a local studio, convenient to you, or a camera crew can visit you at your office or home.

Our virtual attendees are from the United States and also attendees from more than 45 countries.

Topics include, but not limited to:

- CoVID-19 Management at Points of Entry
- Mass Fatality Management Planning
- Preparing Communities Strategies; Local Partnership and Participation
- Benefit-Risk Assessment: Public Health, Industry and Regulatory Perspectives
- Prevention Education Efforts and Risk Communication
- Emergency Management Services
- Command, Control and Management
- Delivery of Vaccine and Antiviral Medication
- Business-Based Planning
- Community-Based Planning
- Community Spread
- Nosocomial Transmission
- Social Distancing
- Hospital and Emergency Medical Services
- School/University Pandemic Planning
- Infectious Medical Waste
- Symptomless Spreaders
- Contact Tracing

I greatly appreciate your consideration of this request.

Best Regards,

Edna Santos (703) 651-2092 events@covid-19-summit.net Events Coordinator



WASHINGTON. DC JUNE 17-19. 2020 Syllabusx 11250 Roger Bacon Drive #10, Reston, VA 20190

# RE: 2019-nCoV R01 application

| From:     | Baric, Ralph S <rbaric@email.unc.edu></rbaric@email.unc.edu> |
|-----------|--------------------------------------------------------------|
| То:       | Fang Li <lifang@umn.edu></lifang@umn.edu>                    |
| Sent:     | March 17, 2020 10:35:32 AM CDT                               |
| Received: | March 17, 2020 10:35:34 AM CDT                               |

Hi Fang, can you send along your endnote files? Nice job on the grant. Thanks, ralph

From: Fang Li <lifang@umn.edu> Sent: Monday, March 16, 2020 2:58 AM To: Baric, Ralph S <rbaric@email.unc.edu> Subject: Re: 2019-nCoV R01 application

Hi Ralph,

Please see attached the proposal. Please feel free to modify.

If you have questions, I would be happy to chat on the phone.

Thanks, Fang

On Sun, Mar 15, 2020 at 3:15 PM Fang Li <<u>lifang@umn.edu</u>> wrote:

Hi Ralph,

I will send it to you tomorrow morning.

Thanks, Fang

On Sun, Mar 15, 2020 at 2:51 PM Baric, Ralph S <<u>rbaric@email.unc.edu</u>> wrote:

Hi Fang, Any chance I can get the grant from you by tomorrow morning? Thanks, ralph

From: Fang Li <<u>lifang@umn.edu</u>> Sent: Friday, March 13, 2020 9:29 AM To: Baric, Ralph S <<u>rbaric@email.unc.edu</u>> Subject: Re: 2019-nCoV R01 application

Hi Ralph,

I am working on the grant, but I am behind the schedule a little bit. My complex complex structure paper has been "in principle" accepted by Nature. But I have to deal with with some editorial formatting issues, which should be finished today. The paper is going to help our grant application.

Best, Fang

On Fri, Mar 13, 2020 at 8:18 AM Baric, Ralph S <<u>rbaric@email.unc.edu</u>> wrote:

Thanks very helpful. We will make it. How is the body of the grant coming? Hope your doing well. Thanks, ralph

# Re: 2019-nCoV R01 application-need authentication of reagents blerb

From:Fang Li <lifang@umn.edu>To:Baric, Ralph S <rbaric@email.unc.edu>Sent:March 17, 2020 11:20:27 PM CDT

OK, I am working on it. Will send it to you shortly.

On Tue, Mar 17, 2020 at 10:45 PM Baric, Ralph S <<u>rbaric@email.unc.edu</u>> wrote:

Hi Fang, do you have a and can you include sentences regarding how the structures will be deposited in public databases? This goes out tomorrow, so if you can get it to me quick that would be great. I'll send along a copy when its in. hope you are well and stay safe, this bug is nasty. Thanks, ralph

From: Fang Li <<u>lifang@umn.edu</u>> Sent: Tuesday, March 17, 2020 11:48 AM To: Baric, Ralph S <<u>rbaric@email.unc.edu</u>> Subject: Re: 2019-nCoV R01 application

Hi Ralph,

Please see attached the endnote files.

On a separate note, if there is still space in the proposal, you can add a subaim 4 for Aim 1 with a few sentences describing adaptation of from different species in cell culture. It is up to you. Either way is fine with me.

Thanks,

Fang

On Tue, Mar 17, 2020 at 10:35 AM Baric, Ralph S <<u>rbaric@email.unc.edu</u>> wrote:

Hi Fang, can you send along your endnote files? Nice job on the grant. Thanks, ralph

From: Fang Li <<u>lifang@umn.edu</u>>
Sent: Monday, March 16, 2020 2:58 AM
To: Baric, Ralph S <<u>rbaric@email.unc.edu</u>>
Subject: Re: 2019-nCoV R01 application

Hi Ralph,

Please see attached the proposal. Please feel free to modify.

If you have questions, I would be happy to chat on the phone.

Thanks,

Fang

On Sun, Mar 15, 2020 at 3:15 PM Fang Li <<u>lifang@umn.edu</u>> wrote:

Hi Ralph,

I will send it to you tomorrow morning.

Thanks,

Fang

On Sun, Mar 15, 2020 at 2:51 PM Baric, Ralph S <<u>rbaric@email.unc.edu</u>> wrote:

Hi Fang, Any chance I can get the grant from you by tomorrow morning? Thanks, ralph

From: Fang Li <<u>lifang@umn.edu</u>>
Sent: Friday, March 13, 2020 9:29 AM
To: Baric, Ralph S <<u>rbaric@email.unc.edu</u>>
Subject: Re: 2019-nCoV R01 application

Hi Ralph,

I am working on the grant, but I am behind the schedule a little bit. My complex structure paper has been "in principle" accepted by Nature. But I have to deal with with some editorial formatting issues, which should be finished today. The paper is going to help our grant application.

Best,

On Fri, Mar 13, 2020 at 8:18 AM Baric, Ralph S <<u>rbaric@email.unc.edu</u>> wrote:

Thanks very helpful. We will make it. How is the body of the grant coming? Hope your doing well. Thanks, ralph

From: Fang Li <<u>lifang@umn.edu</u>>
Sent: Wednesday, March 11, 2020 1:41 AM
To: Baric, Ralph S <<u>rbaric@email.unc.edu</u>>
Subject: Re: 2019-nCoV R01 application


Hi Ralph,

Please see attached a figure describing possible If you have any questions, please let me know.

Best,

Fang

On Mon, Mar 9, 2020 at 1:41 PM Baric, Ralph S <<u>rbaric@email.unc.edu</u>> wrote:



From: Fang Li <<u>lifang@umn.edu</u>> Sent: Sunday, March 8, 2020 12:23 PM To: Baric, Ralph S <<u>rbaric@email.unc.edu</u>> Subject: Re: 2019-nCoV R01 application

Hi Ralph,

Thanks for your email. I will work on it. When is the submission deadline?

Best,

Fang

On Sat, Mar 7, 2020 at 9:31 PM Baric, Ralph S <<u>rbaric@email.unc.edu</u>> wrote:

Hi Fang, my modifications including all of Aim 3 attached. Hope your doing well. We need to finish this up in about 7-8 days. Ralph

From: Fang Li <<u>lifang@umn.edu</u>>
Sent: Tuesday, February 11, 2020 1:22 PM
To: Baric, Ralph S <<u>rbaric@email.unc.edu</u>>
Subject: 2019-nCoV R01 application

Hi Ralph,

I have drafted some parts of the proposal. Please see attached.

I am currently working on the research portions for Aims 1 and 2.

Feel free to make changes.

When is the submission deadline?

Best,

Fang

--

\*\*\*\*\*\*\*\*\*\*

Fang Li, Ph.D. Associate Professor Department of Veterinary and Biomedical Sciences University of Minnesota Twin Cities 612-625-6149, <u>lifang@umn.edu</u> <u>http://www.msi.umn.edu/~lifang</u>

# Re: 2019-nCoV R01 application-need authentication of reagents blerb

| From: |  |
|-------|--|
| To:   |  |
| Sent: |  |

Fang Li <lifang@umn.edu> Baric, Ralph S <rbaric@email.unc.edu> March 17, 2020 11:28:18 PM CDT

Coordinates and structure factors will be deposited to the Protein Data Bank (PDB) for public sharing.

Thanks for working so hard on the grant! Fang

On Tue, Mar 17, 2020 at 10:45 PM Baric, Ralph S <<u>rbaric@email.unc.edu</u>> wrote:

Hi Fang, do you have a and can you include sentences regarding how the structures will be deposited in public databases? This goes out tomorrow, so if you can get it to me quick that would be great. I'll send along a copy when its in. hope you are well and stay safe, this bug is nasty. Thanks, ralph

From: Fang Li <<u>lifang@umn.edu</u>> Sent: Tuesday, March 17, 2020 11:48 AM To: Baric, Ralph S <<u>rbaric@email.unc.edu</u>> Subject: Re: 2019-nCoV R01 application

Hi Ralph,

Please see attached the endnote files.

On a separate note, if there is still space in the proposal, you can add a subaim 4 for Aim 1 with a few sentences describing adaptation of SARS-CoV-2 to ACE2 from different species in cell culture. It is up to you. Either way is fine with me.

Thanks,

Fang

On Tue, Mar 17, 2020 at 10:35 AM Baric, Ralph S <<u>rbaric@email.unc.edu</u>> wrote:

Hi Fang, can you send along your endnote files? Nice job on the grant. Thanks, ralph

# FW: experimental approach attached

| From:        | Baric, Ralph S <rbaric@email.unc.edu></rbaric@email.unc.edu> |
|--------------|--------------------------------------------------------------|
| То:          | lifang@umn.edu                                               |
| Sent:        | March 18, 2020 1:54:29 PM CDT                                |
| Received:    | March 18, 2020 1:54:42 PM CDT                                |
| Attachments: | Baric_Wuhan R01 Grant Package.pdf                            |

Submitted. And were off and running.

From: Caldwell, Chandra <ccaldwel@email.unc.edu> Sent: Wednesday, March 18, 2020 11:57 AM To: Baric, Ralph S <rbaric@email.unc.edu> Subject: RE: experimental approach attached

Hi Ralph,

Attached is the grant for your review.

Thanks, Chandra

From: Baric, Ralph S <<u>rbaric@email.unc.edu</u>>
Sent: Wednesday, March 18, 2020 10:14 AM
To: Caldwell, Chandra <<u>ccaldwel@email.unc.edu</u>>; McGlaughon, Ben <<u>benmcg@email.unc.edu</u>>
Subject: experimental approach attached

Hi Chandra, Am I missing anything? Thanks, ralph

## 1. Baric\_Wuhan R01 Grant Package.pdf

Type:application/pdfSize:1 MB (2,019,697 bytes)

| APPLICATION FOR FEDERAL ASSISTANCE<br>SF 424 R&R                                                                                                                                                                   |                                  | 3. DATE RECEIVED BY STATE State Application Identifier              |  |  |  |  |  |
|--------------------------------------------------------------------------------------------------------------------------------------------------------------------------------------------------------------------|----------------------------------|---------------------------------------------------------------------|--|--|--|--|--|
| 1. TYPE OF SUBMISSION                                                                                                                                                                                              |                                  | 4. a. Federal Identifier AI110700                                   |  |  |  |  |  |
| OPre-application •Application                                                                                                                                                                                      | OChanged/Corrected Applica       | ation b. Agency Routing Identifier                                  |  |  |  |  |  |
| 2. DATE SUBMITTED Applica                                                                                                                                                                                          | nt Identifier                    |                                                                     |  |  |  |  |  |
|                                                                                                                                                                                                                    |                                  | c. Previous Grants.gov<br>Tracking ID                               |  |  |  |  |  |
| 5. APPLICANT INFORMATION                                                                                                                                                                                           | Organizational DU                | NS: 608195277                                                       |  |  |  |  |  |
| Legal Name: The University of North Carolina at Chapel Hill                                                                                                                                                        |                                  |                                                                     |  |  |  |  |  |
| Department: Office os Sponsored Research                                                                                                                                                                           |                                  |                                                                     |  |  |  |  |  |
| Street1: 104 Airport Drive, CB 1350<br>City: Chapel Hill                                                                                                                                                           | County/Parish: Orar              | reet2: Suite 2200<br>punty/Parish: Orange State: NC: North Carolina |  |  |  |  |  |
|                                                                                                                                                                                                                    | •                                | -                                                                   |  |  |  |  |  |
| Province:                                                                                                                                                                                                          | Country: USA: UNIT               | TED STATES ZIP / Postal Code:<br>27599-1350                         |  |  |  |  |  |
| Person to be contacted on matters involving                                                                                                                                                                        | this application                 |                                                                     |  |  |  |  |  |
| Prefix: First Name:                                                                                                                                                                                                | Middle N                         |                                                                     |  |  |  |  |  |
| Ronda                                                                                                                                                                                                              |                                  | Farrell                                                             |  |  |  |  |  |
| Position/Title: Contract and Grant Specialist<br>Street1: 104 Airport Drive, Suite 2200                                                                                                                            | Street2:                         |                                                                     |  |  |  |  |  |
| City: Chapel Hill                                                                                                                                                                                                  | County/Parish: Orar              | nge State: NC: North Carolina                                       |  |  |  |  |  |
| Province:                                                                                                                                                                                                          | Country: USA: UNI                | 5                                                                   |  |  |  |  |  |
| Flovince.                                                                                                                                                                                                          | Country, USA, UNIT               | 27599-1350                                                          |  |  |  |  |  |
| Phone Number: (919) 962-4396                                                                                                                                                                                       | Fax Number: (919)                | 962-5011 Email: farrelrl@email.unc.edu                              |  |  |  |  |  |
| 6. EMPLOYER IDENTIFICATION NUMBER                                                                                                                                                                                  | (EIN) or (TIN): 1-566001393      | -A1                                                                 |  |  |  |  |  |
| 7. TYPE OF APPLICANT: H: Public/State C                                                                                                                                                                            | controlled Institution of Higher | Education                                                           |  |  |  |  |  |
| Other (Specify):<br>Small Business Organization Type                                                                                                                                                               | OWomen Owned OS                  | Socially and Economically Disadvantaged                             |  |  |  |  |  |
| 8. TYPE OF APPLICATION:                                                                                                                                                                                            |                                  | rk appropriate box(es).                                             |  |  |  |  |  |
| <b>O</b> 11                                                                                                                                                                                                        | OA. Increase                     |                                                                     |  |  |  |  |  |
| Creedbinissien                                                                                                                                                                                                     |                                  |                                                                     |  |  |  |  |  |
| • Renewal       OContinuation       ORevision       OD. Decrease Duration       OE. Other(specify):         Is this application being submitted to other agencies?       Yes       • No       What other Agencies? |                                  |                                                                     |  |  |  |  |  |
|                                                                                                                                                                                                                    |                                  | t uner Agencies :                                                   |  |  |  |  |  |
| D. NAME OF FEDERAL AGENCY:       10. CATALOG OF FEDERAL DOMESTIC ASSISTANCE NUMBER         National Institutes of Health       TITLE:                                                                              |                                  |                                                                     |  |  |  |  |  |
| <b>11. DESCRIPTIVE TITLE OF APPLICANT</b><br>Cell entry, cross-species transmission and p                                                                                                                          |                                  | irus from Wuhan                                                     |  |  |  |  |  |
| 12. PROPOSED PROJECT:                                                                                                                                                                                              |                                  | 13. CONGRESSIONAL DISTRICT OF THE APPLICANT:                        |  |  |  |  |  |
| Start Date Ending Date                                                                                                                                                                                             | NC-004                           | NC-004                                                              |  |  |  |  |  |
| 12/01/2020 11/30/2025                                                                                                                                                                                              |                                  |                                                                     |  |  |  |  |  |

# SF 424 R&RAPPLICATION FOR FEDERAL ASSISTANCE

| 14. PROJECT DIRECTOR/PRINCIPAL                                                                                                         | INVESTIGATOR CONT                                          | ACT INFORMATION                                                                                              |                                                                                       |                                |  |  |
|----------------------------------------------------------------------------------------------------------------------------------------|------------------------------------------------------------|--------------------------------------------------------------------------------------------------------------|---------------------------------------------------------------------------------------|--------------------------------|--|--|
| Prefix: First Name:                                                                                                                    |                                                            | Middle Name:                                                                                                 | Last Name:                                                                            | Suffix:                        |  |  |
| Ralph                                                                                                                                  |                                                            | S Baric                                                                                                      |                                                                                       |                                |  |  |
| Position/Title: Professor                                                                                                              | Organizati                                                 | Organization Name: The University of North Carolina at Chapel Hill                                           |                                                                                       |                                |  |  |
| Department: Epidemiology                                                                                                               | Department: Epidemiology Division: School of Public Health |                                                                                                              |                                                                                       |                                |  |  |
| Street1: 3303 Michael Hooker Res Bldg                                                                                                  | Street2: C                                                 | Street2: CB: 7435                                                                                            |                                                                                       |                                |  |  |
| City: Chapel Hill                                                                                                                      | County/Pa                                                  | County/Parish: Orange                                                                                        |                                                                                       | Irolina                        |  |  |
| Province:                                                                                                                              | Country: L                                                 | JSA: UNITED STATES                                                                                           | ZIP / Postal Code:<br>27599-7435                                                      |                                |  |  |
| Phone Number: (919) 966-3895                                                                                                           | Fax Numb                                                   | oer: (919) 966-2089                                                                                          | Email: rbaric@emai                                                                    | l.unc.edu                      |  |  |
| 15. ESTIMATED PROJECT FUNDING                                                                                                          | PROCESS?                                                   |                                                                                                              |                                                                                       |                                |  |  |
| a. Total Federal Funds Requested                                                                                                       | \$3,759,357.00                                             |                                                                                                              | S PREAPPLICATION/APPLICATION WAS<br>TE EXECUTIVE ORDER 12372 PROCES                   |                                |  |  |
| b. Total Non-Federal Funds                                                                                                             | \$0.00                                                     | DATE:                                                                                                        |                                                                                       |                                |  |  |
| c. Total Federal & Non-Federal Funds                                                                                                   | \$3,759,357.00                                             |                                                                                                              | GRAM IS NOT COVERED BY E.O. 1237                                                      | 2: OR                          |  |  |
| d. Estimated Program Income                                                                                                            | \$0.00                                                     |                                                                                                              |                                                                                       |                                |  |  |
|                                                                                                                                        |                                                            | O PRO                                                                                                        | GRAM HAS NOT BEEN SELECTED BY                                                         | STATE FOR REVIEW               |  |  |
| award. I am aware that any false, f<br>Code, Title 18, Section 1001)<br>I agree<br>The list of certifications and assurances, or an In | ictitious, or fraudulent                                   | statements or claims                                                                                         | nces * and agree to comply with any reals<br>may subject me to criminal, civil, or ad | dministrative penalties. (U.S. |  |  |
| 18. SFLLL or other Explanatory Docur                                                                                                   | mentation. File Name                                       | : Mime Type:                                                                                                 |                                                                                       |                                |  |  |
| 19. Authorized Representative                                                                                                          |                                                            |                                                                                                              |                                                                                       |                                |  |  |
| Prefix: First Name:                                                                                                                    |                                                            | Middle Name:                                                                                                 | Last Name:                                                                            | Suffix:                        |  |  |
| Dr. Terry                                                                                                                              |                                                            |                                                                                                              | Magnuson                                                                              | Ph.D.                          |  |  |
| Position/Title: Vice Chancellor for Resea<br>Department: Office of Sponsored Resea<br>Street1: 104 Airport Drive, Suite 2200           | rch Division: F                                            | Organization Name: The University of North Carolina at Chapel Hill<br>Division: Research<br>Street2: CB 1350 |                                                                                       |                                |  |  |
| City: Chapel Hill                                                                                                                      | County/Pa                                                  | arish: Orange                                                                                                | State: NC: North Ca                                                                   | Irolina                        |  |  |
| Province:                                                                                                                              | Country: L                                                 | JSA: UNITED STATES                                                                                           | ZIP / Postal Code:<br>27599-1350                                                      |                                |  |  |
| Phone Number: (919) 966-3411                                                                                                           | Fax Numb                                                   | oer: (919) 962-3352                                                                                          | Email: resadminosr                                                                    | @unc.edu                       |  |  |
| Signature of Authorized Representative                                                                                                 |                                                            |                                                                                                              | Date Signed                                                                           |                                |  |  |
|                                                                                                                                        |                                                            |                                                                                                              |                                                                                       |                                |  |  |
| 20. Pre-application File Name: Mime                                                                                                    | э Туре:                                                    |                                                                                                              |                                                                                       |                                |  |  |
| 21. Cover Letter Attachment File Nam                                                                                                   | ne: Cover_Letter104390                                     | 2866.pdf Mime Type:                                                                                          | application/pdf                                                                       |                                |  |  |

# Page 2



DEPARTMENT OF EPIDEMIOLOGYTHE UNIVERSITYMcGAVRAN-GREENBERG HALLof NORTH CAROLINACAMPUS BOX 7435at CHAPEL HILLCHAPEL HILL, NC 27599-7435at CHAPEL HILL

3/17/2020

National Institutes of Health Center for Scientific Review 6701 Rockledge Dr, Bethesda, MD 20817

RE: Al110700, Late RO1 renewal Application due to NIH Study Section Service by the PI, VirB Scientific Review Officer :Neerja Kaushik-Basu (301-435-1742)( <u>neerja.kaushik-basu@nih.gov</u>)

To whom it may concern,

Please find the R01 Al110700 proposal entitled "Cell entry, cross-species transmission and pathogenesis of novel coronavirus, SARS2 from Wuhan", which is Co-directed by Dr. Fang Li and Dr. Ralph Baric. Dr. Baric is the contact PI for this proposal. Please note that the original title "Mechanisms of MERS-CoV Entry, Cross-species Transmission and Pathogenesis" has been changed in the renewal application in response to the emerging SARS-CoV2 pandemic that is sweeping across the globe. SARS2 has caused over 200,000 cases and 8,000 deaths, including ~6500 cases in the US. Dr. Baric was a member of the VirB study Section, which met in San Francisco in February 20-21, under the direction of Dr. Neerja Kaushik-Basu. In keeping with policy, the renewal deadline was March 5, 2020 and we have submitted this application within 14 days of the original renewal deadline. We note that our group published close to 30 papers during the first 5 year cycle.

The proposal has three aims and importantly studies atomic level interactions that regulate SARS-CoV2 docking and entry, to receptor cross species transmission and the SARS-CoV2 virus-host interactions that regulate these processes. Moreover, the proposal develops key reagents for the SARS-CoV2 research community including two different reverse genetic platforms for early circulating strains, recombinant viruses bearing indicator genes, and improved mouse models of human disease. These studies, consequently, are key to the development of countermeasures like vaccines, drugs and therapeutics, which are desperately needed to control the expanding pandemic.

Please do not hesitate to contact me should you require additional information. We are committed to assisting in the global efforts to control the spread and disease severity of this new pandemic virus.

Sincerely,

Rugh & Bai

Ralph S. Baric, PhD Kenan Professor of Epidemiology Gillings School of Global Public Health University of North Carolina at Chapel Hill Chapel Hill, NC 27599-7435 919-966-3895 rbaric@email.unc.edu

## **Project/Performance Site Location(s)**

| Organization Name: The                             | e University of North Carolina at 0         | Chapel Hill                                |  |
|----------------------------------------------------|---------------------------------------------|--------------------------------------------|--|
| * Street1: 104 Airport Dr                          |                                             | Street2: Suite 2200                        |  |
| * City: Chapel Hill                                | County: Orange                              | * State: NC: North Carolina                |  |
| Province:                                          | * Country: USA: UNITED<br>STATES            | * Zip / Postal Code:<br>27599-1350         |  |
| DUNS Number: 608195                                | 277 * Project/Performance Site              | Congressional District: NC-004             |  |
|                                                    |                                             |                                            |  |
| Project/Performanc                                 | e Site Location 1                           |                                            |  |
| •                                                  |                                             | ota                                        |  |
| •                                                  | gents of the University of Minneso          | ota<br>Street2: 450 McNamara Alumni Center |  |
| Organization Name: Rep<br>* Street1: 200 Oak Stree | gents of the University of Minneso          |                                            |  |
|                                                    | gents of the University of Minneso<br>et SE | Street2: 450 McNamara Alumni Center        |  |

File Name

Mime Type

#### Additional Location(s)

## **RESEARCH & RELATED Other Project Information**

| 1. * Are Human Subjects Involved?           | O Yes           | No                   |                                   |                 |          |  |
|---------------------------------------------|-----------------|----------------------|-----------------------------------|-----------------|----------|--|
| 1.a. If YES to Human Subjects               |                 |                      |                                   |                 |          |  |
| Is the Project Exempt from Federal          | regulations?    | O Yes O              | No                                |                 |          |  |
| If yes, check appropriate exemption         | n number        |                      |                                   |                 |          |  |
| Exemption Number: 1                         | 2 _ 3 _         | 4 _ 5 _ 6            | _ 7 _ 8                           |                 |          |  |
| If no, is the IRB review Pending?           | O Yes           | O No                 |                                   |                 |          |  |
| IRB Approval Date:                          |                 |                      |                                   |                 |          |  |
| Human Subject Assurance Number              | r               |                      |                                   |                 |          |  |
| 2. * Are Vertebrate Animals Used?           | Yes             | O No                 |                                   |                 |          |  |
| 2.a. If YES to Vertebrate Animals           |                 |                      |                                   |                 |          |  |
| Is the IACUC review Pending?                | Yes             | O No                 |                                   |                 |          |  |
| IACUC Approval Date:                        |                 |                      |                                   |                 |          |  |
| Animal Welfare Assurance Number             | r               | A3410-01             |                                   |                 |          |  |
| 3. * Is proprietary/privileged information  | on O Yes        | No                   |                                   |                 |          |  |
| included in the application?                |                 |                      |                                   |                 |          |  |
| 4.a.* Does the Project have an Actual or    | r Perceived Im  | pact – positive or n | egative – on the environment?     | O Yes           | • No     |  |
| 4.b. If yes, please explain:                |                 |                      |                                   |                 |          |  |
| 4.c. If this project has an actual or poter | ntial impact or | n the environment, h | nas an exemption been authorize   | ed or an enviro | onmental |  |
| assessment (EA) or environmental            | impact statem   | ent (EIS) been perfe | ormed? O Yes                      | O No            |          |  |
| 4.d. If yes, please explain:                |                 |                      |                                   |                 |          |  |
| 5.a. * Is the research performance site d   | esignated, or   | eligible to be desig | nated, as a historic place?       | O Yes           | No       |  |
| 5.b. If yes, please explain:                |                 |                      |                                   |                 |          |  |
| 6.a. * Does this project involve activities | outside the U   | .S. or partnership v | vith International Collaborators? | O Yes           | No       |  |
| 6.b. If yes, identify countries:            |                 |                      |                                   |                 |          |  |
| 6.c. Optional Explanation:                  |                 |                      |                                   |                 |          |  |
| 7. Project Summary/Abstract                 | Abstract1043    | 3823220.pdf          | Mime Type: application/pdf        |                 |          |  |
| 8. Project Narrative                        | Narrative104    | 13823221.pdf         | Mime Type: application/pdf        |                 |          |  |
| 9. Bibliography & References Cited          | References      | final1043902869.pdf  |                                   |                 |          |  |
| 10. Facilities & Other Resources            |                 | •                    |                                   |                 |          |  |
|                                             | _               | L1043823222.pdf      | Mime Type: application/pdf        |                 |          |  |
| 11. Equipment                               | Equipment10     | 043823223.pdf        | Mime Type: application/pdf        |                 |          |  |

#### Abstract

The 21<sup>st</sup> century has recorded the emergence of three highly pathogenic respiratory coronaviruses, including Severe Acute Respiratory Coronavirus (SARS-CoV) in 2003, the ongoing Middle East Respiratory Coronavirus (MERS-CoV) in 2013 and a novel SARS-like coronaviruses SARS-CoV2 (SARS2) in Wuhan, China in Dec 2019. SARS2 causes COVID19, a severe acute respiratory distress syndrome (ARDS) and has infected 95000 individuals with ~20% severe cases and a ~3% mortality rate, resulting in over 3700 deaths. In the elderly, mortality rates approach 15%. The overall program goals are to identify the viral and host determinants, which regulate the atomic-level interactions between the SARS2 S-glycoprotein and various ACE2 receptor and associated entry components such as cellular proteases. The impact of these studies are high, as these interactions regulate 2019-nHCoV species specificity and host tropism, which play critical roles in viral pathogenesis and inform the evolutionary pathways leading to virus emergence and spread in humans and perhaps other intermediate hosts. In parallel, we apply these and other findings to developing robust mouse models of SARS2-mediated human disease, which is critical for not only evaluating viral pathogenesis but also for future testing of antiviral drugs, immunotherapeutics and vaccines.

#### **Project Narrative**

The proposal studies the mechanisms by which the SARS-like clade 1 SARS2 epidemic and zoonotic precursor strains use novel interaction networks to regulate cross species transmission and pathogenesis in mammals. The proposal develops novel reagents and animal models that support the global effort to control the spread and severity of COVID-19 disease.

#### **References:**

- 1. A. S. Cockrell *et al.*, A mouse model for MERS coronavirus-induced acute respiratory distress syndrome. *Nat Microbiol* **2**, 16226 (2016).
- 2. A. Wahl *et al.*, Precision mouse models with expanded tropism for human pathogens. *Nat Biotechnol* **37**, 1163-1173 (2019).
- 3. D. Corti *et al.*, Prophylactic and postexposure efficacy of a potent human monoclonal antibody against MERS coronavirus. *Proc Natl Acad Sci U S A* **112**, 10473-10478 (2015).
- 4. Y. Zheng *et al.*, Lysosomal Proteases Are a Determinant of Coronavirus Tropism. *J Virol* **92**, (2018).
- 5. V. D. Menachery *et al.*, Trypsin Treatment Unlocks Barrier for Zoonotic Bat Coronavirus Infection. *J Virol* **94**, (2020).
- 6. Y. Yang *et al.*, Two Mutations Were Critical for Bat-to-Human Transmission of Middle East Respiratory Syndrome Coronavirus. *J Virol* **89**, 9119-9123 (2015).
- 7. J. Shang *et al.*, Cryo-EM structure of infectious bronchitis coronavirus spike protein reveals structural and functional evolution of coronavirus spike proteins. *PLoS Pathog* **14**, e1007009 (2018).
- 8. C. M. Luo *et al.*, Discovery of Novel Bat Coronaviruses in South China That Use the Same Receptor as Middle East Respiratory Syndrome Coronavirus. *J Virol* **92**, (2018).
- 9. S. J. Anthony *et al.*, Further Evidence for Bats as the Evolutionary Source of Middle East Respiratory Syndrome Coronavirus. *mBio* **8**, (2017).
- 10. N. Lee *et al.*, A major outbreak of severe acute respiratory syndrome in Hong Kong. *New England Journal of Medicine* **348**, 1986-1994 (2003).
- 11. I. T. S. Yu *et al.*, Evidence of airborne transmission of the severe acute respiratory syndrome virus. *New England Journal of Medicine* **350**, 1731-1739 (2004).
- 12. M. A. Marra *et al.*, The genome sequence of the SARS-associated coronavirus. *Science* **300**, 1399-1404 (2003).
- 13. J. S. M. Peiris *et al.*, Coronavirus as a possible cause of severe acute respiratory syndrome. *Lancet* **361**, 1319-1325 (2003).
- 14. V. D. Menachery *et al.*, SARS-like WIV1-CoV poised for human emergence. *Proc Natl Acad Sci U S A* **113**, 3048-3053 (2016).
- 15. V. D. Menachery *et al.*, A SARS-like cluster of circulating bat coronaviruses shows potential for human emergence. *Nat Med* **21**, 1508-1513 (2015).
- 16. C. Huang *et al.*, Clinical features of patients infected with 2019 novel coronavirus in Wuhan, China. *Lancet*, (2020).
- 17. N. Chen *et al.*, Epidemiological and clinical characteristics of 99 cases of 2019 novel coronavirus pneumonia in Wuhan, China: a descriptive study. *Lancet*, (2020).
- 18. D. Wang *et al.*, Clinical Characteristics of 138 Hospitalized Patients With 2019 Novel Coronavirus-Infected Pneumonia in Wuhan, China. *Jama*, (2020).
- 19. Q. Li *et al.*, Early Transmission Dynamics in Wuhan, China, of Novel Coronavirus-Infected Pneumonia. *N Engl J Med*, (2020).
- 20. W.-j. Guan *et al.*, Clinical characteristics of 2019 novel coronavirus infection in China. *medRxiv*, 2020.2002.2006.20020974 (2020).
- 21. P. Liu, W. Chen, J. P. Chen, Viral Metagenomics Revealed Sendai Virus and Coronavirus Infection of Malayan Pangolins (Manis javanica). *Viruses* **11**, (2019).
- 22. S. Perlman, J. Netland, Coronaviruses post-SARS: update on replication and pathogenesis. *Nature Reviews Microbiology* **7**, 439-450 (2009).
- 23. W. H. Li *et al.*, Animal origins of the severe acute respiratory syndrome coronavirus: Insight from ACE2-S-protein interactions. *Journal of Virology* **80**, 4211-4219 (2006).
- 24. Y. Q. Chen *et al.*, Crystal Structure of the Receptor-Binding Domain from Newly Emerged Middle East Respiratory Syndrome Coronavirus. *Journal of Virology* **87**, 10777-10783 (2013).
- 25. L. Du *et al.*, Identification of a receptor-binding domain in the S protein of the novel human coronavirus Middle East respiratory syndrome coronavirus as an essential target for vaccine development. *J Virol* **87**, 9939-9942 (2013).

- 26. H. Mou *et al.*, The receptor binding domain of the new Middle East respiratory syndrome coronavirus maps to a 231-residue region in the spike protein that efficiently elicits neutralizing antibodies. *J Virol* **87**, 9379-9383 (2013).
- 27. G. Lu *et al.*, Molecular basis of binding between novel human coronavirus MERS-CoV and its receptor CD26. *Nature* **500**, 227-231 (2013).
- 28. N. Wang *et al.*, Structure of MERS-CoV spike receptor-binding domain complexed with human receptor DPP4. *Cell Res* **23**, 986-993 (2013).
- 29. Y. Wan, J. Shang, R. Graham, R. S. Baric, F. Li, Receptor recognition by novel coronavirus from Wuhan: An analysis based on decade-long structural studies of SARS. *J Virol*, (2020).
- 30. M. Letko, A. Marzi, V. Munster, Functional assessment of cell entry and receptor usage for SARS-CoV-2 and other lineage B betacoronaviruses. *Nat Microbiol*, (2020).
- 31. P. Zhou *et al.*, A pneumonia outbreak associated with a new coronavirus of probable bat origin. *Nature*, (2020).
- 32. M. Hoffmann *et al.*, SARS-CoV-2 Cell Entry Depends on ACE2 and TMPRSS2 and Is Blocked by a Clinically Proven Protease Inhibitor. *Cell*, (2020).
- 33. A. C. Walls *et al.*, Structure, Function, and Antigenicity of the SARS-CoV-2 Spike Glycoprotein. *Cell*, (2020).
- 34. D. Wrapp *et al.*, Cryo-EM structure of the 2019-nCoV spike in the prefusion conformation. *Science* **367**, 1260-1263 (2020).
- 35. S. Belouzard, J. K. Millet, B. N. Licitra, G. R. Whittaker, Mechanisms of coronavirus cell entry mediated by the viral spike protein. *Viruses* **4**, 1011-1033 (2012).
- 36. T. Heald-Sargent, T. Gallagher, Ready, set, fuse! The coronavirus spike protein and acquisition of fusion competence. *Viruses* **4**, 557-580 (2012).
- 37. G. Simmons, P. Zmora, S. Gierer, A. Heurich, S. Pohlmann, Proteolytic activation of the SARScoronavirus spike protein: cutting enzymes at the cutting edge of antiviral research. *Antiviral Res* **100**, 605-614 (2013).
- 38. G. Simmons *et al.*, Inhibitors of cathepsin L prevent severe acute respiratory syndrome coronavirus entry. *Proceedings of the National Academy of Sciences of the United States of America* **102**, 11876-11881 (2005).
- 39. G. Simmons *et al.*, Characterization of severe acute respiratory syndrome-associated coronavirus (SARS-CoV) spike glycoprotein-mediated viral entry. *Proceedings of the National Academy of Sciences of the United States of America* **101**, 4240-4245 (2004).
- 40. B. Coutard *et al.*, The spike glycoprotein of the new coronavirus 2019-nCoV contains a furin-like cleavage site absent in CoV of the same clade. *Antiviral Res* **176**, 104742 (2020).
- 41. The PyMOL Molecular Graphics System, Version 1.5.0.4 Schrödinger, LLC.
- 42. Y. Yang *et al.*, Receptor usage and cell entry of bat coronavirus HKU4 provide insight into bat-tohuman transmission of MERS coronavirus. *Proc Natl Acad Sci U S A* **111**, 12516-12521 (2014).
- 43. B. Rockx *et al.*, Synthetic reconstruction of zoonotic and early human severe acute respiratory syndrome coronavirus isolates that produce fatal disease in aged mice. *J Virol* **81**, 7410-7423 (2007).
- 44. T. Scobey *et al.*, Reverse genetics with a full-length infectious cDNA of the Middle East respiratory syndrome coronavirus. *Proc Natl Acad Sci U S A* **110**, 16157-16162 (2013).
- 45. B. Yount *et al.*, Reverse genetics with a full-length infectious cDNA of severe acute respiratory syndrome coronavirus. *Proc Natl Acad Sci U S A* **100**, 12995-13000 (2003).
- 46. C. W. Day *et al.*, A new mouse-adapted strain of SARS-CoV as a lethal model for evaluating antiviral agents in vitro and in vivo. *Virology* **395**, 210-222 (2009).
- 47. M. Frieman *et al.*, Molecular determinants of severe acute respiratory syndrome coronavirus pathogenesis and virulence in young and aged mouse models of human disease. *J Virol* **86**, 884-897 (2012).
- 48. W. H. Li *et al.*, Efficient replication of severe acute respiratory syndrome coronavirus in mouse cells is limited by murine angiotensin-converting enzyme 2. *Journal of Virology* **78**, 11429-11433 (2004).
- 49. W. H. Li *et al.*, Receptor and viral determinants of SARS-coronavirus adaptation to human ACE2. *Embo Journal* **24**, 1634-1643 (2005).

- 50. P. B. McCray *et al.*, Lethal infection of K18-hACE2 mice infected with severe acute respiratory syndrome coronavirus. *Journal of Virology* **81**, 813-821 (2007).
- 51. M. J. Moore *et al.*, Retroviruses pseudotyped with the severe acute respiratory syndrome coronavirus spike protein efficiently infect cells expressing angiotensin-converting enzyme 2. *Journal of Virology* **78**, 10628-10635 (2004).
- 52. X. X. Qu *et al.*, Identification of two critical amino acid residues of the severe acute respiratory syndrome coronavirus spike protein for its variation in zoonotic tropism transition via a double substitution strategy. *Journal of Biological Chemistry* **280**, 29588-29595 (2005).
- 53. F. Li, Structural analysis of major species barriers between humans and palm civets for severe acute respiratory syndrome coronavirus infections. *Journal of Virology* **82**, 6984-6991 (2008).
- 54. F. Li, W. Li, M. Farzan, S. C. Harrison, Structure of SARS coronavirus spike receptor-binding domain complexed with receptor. *Science* **309**, 1864-1868 (2005).
- 55. K. Wu, G. Peng, M. Wilken, R. J. Geraghty, F. Li, Mechanisms of host receptor adaptation by severe acute respiratory syndrome coronavirus. *J. Biol. Chem.* **287**, 8904-8911 (2012).
- 56. F. Li, Receptor recognition mechanisms of coronaviruses: a decade of structural studies. *J Virol* **89**, 1954-1964 (2015).
- 57. V. D. Menachery *et al.*, Middle East Respiratory Syndrome Coronavirus Nonstructural Protein 16 Is Necessary for Interferon Resistance and Viral Pathogenesis. *mSphere* **2**, (2017).
- 58. V. D. Menachery *et al.*, Combination Attenuation Offers Strategy for Live Attenuated Coronavirus Vaccines. *J Virol* **92**, (2018).
- 59. M. Hoffmann *et al.*, The novel coronavirus 2019 (2019-nCoV) uses the SARS-coronavirus receptor ACE2 and the cellular protease TMPRSS2 for entry into target cells. *bioRxiv*, 2020.2001.2031.929042 (2020).
- 60. J. Shang *et al.*, Structure of mouse coronavirus spike protein complexed with receptor reveals mechanism for viral entry. *PLoS Pathog* **16**, e1008392 (2020).
- 61. S. Belouzard, V. C. Chu, G. R. Whittaker, Activation of the SARS coronavirus spike protein via sequential proteolytic cleavage at two distinct sites. *Proceedings of the National Academy of Sciences of the United States of America* **106**, 5871-5876 (2009).
- 62. J. K. Millet, G. R. Whittaker, Host cell entry of Middle East respiratory syndrome coronavirus after twostep, furin-mediated activation of the spike protein. *Proc Natl Acad Sci U S A* **111**, 15214-15219 (2014).
- 63. S. Matsuyama, F. Taguchi, Receptor-induced conformational changes of murine coronavirus spike protein. *J Virol* **76**, 11819-11826 (2002).
- 64. R. Yan *et al.*, Structural basis for the recognition of the SARS-CoV-2 by full-length human ACE2. *Science*, (2020).
- 65. A. C. Walls *et al.*, Tectonic conformational changes of a coronavirus spike glycoprotein promote membrane fusion. *Proc Natl Acad Sci U S A* **114**, 11157-11162 (2017).
- 66. J. Shang *et al.*, Cryo-Electron Microscopy Structure of Porcine Deltacoronavirus Spike Protein in the Prefusion State. *J Virol* **92**, (2018).
- 67. A. S. Cockrell *et al.*, Mouse dipeptidyl peptidase 4 is not a functional receptor for Middle East respiratory syndrome coronavirus infection. *J Virol* **88**, 5195-5199 (2014).
- 68. K. M. Peck *et al.*, Glycosylation of mouse DPP4 plays a role in inhibiting Middle East respiratory syndrome coronavirus infection. *J Virol* **89**, 4696-4699 (2015).
- 69. A. Roberts *et al.*, A mouse-adapted SARS-coronavirus causes disease and mortality in BALB/c mice. *PLoS Pathog* **3**, e5 (2007).
- 70. T. P. Sheahan *et al.*, Comparative therapeutic efficacy of remdesivir and combination lopinavir, ritonavir, and interferon beta against MERS-CoV. *Nat Commun* **11**, 222 (2020).
- 71. T. P. Sheahan *et al.*, Broad-spectrum antiviral GS-5734 inhibits both epidemic and zoonotic coronaviruses. *Sci Transl Med* **9**, (2017).
- 72. L.E. Gralinski et al, Complement Activation Contributes to Severe Acute Respiratory Syndrome Coronavirus Pathogenesis. mBio. 2018 Oct 9;9(5). pii: e01753-18. PMC6178621.

#### FACILITIES AND OTHER RESOURCES BARIC LABORATORY

**Research Environment.** The Department of Epidemiology is internationally recognized as a leader in epidemiologic research and training. The Department offers research training in most specialized areas including cancer, cardiovascular diseases, environmental and occupational health, health services/clinical epidemiology, reproductive health and infectious diseases. For the fiscal year 2010/2011, the Department was awarded in excess of \$28 million in sponsored funding (research, training and public service) and ranks in the top five largest units at the University of North Carolina at Chapel Hill in the area of sponsored research awards. The department's current faculty consists of 51 regular full-time faculty and 151 adjunct faculty members. The department has 218 graduate students enrolled, including 20 in the MPH program, 5 in the MSPH program, 20 in the MSCR program and 173 in the Ph.D. program. The Department of Epidemiology is headquartered in the four-story McGavran-Greenberg Building, adjacent to Rosenau Hall directly across the street from the Carolina Vaccine Center in the School of Medicine. The epidemiology administrative and office space occupies 10,928 sq. ft. and provides additional classroom space. Most of the department's research staff occupies a research annex consisting of approximately 7,000 square feet of contiguous rental space in a commercial office building that is a 10-minute walk from McGavran/Greenberg Hall.

**BSL2 Facility.** Dr. Baric has three laboratories of ~2400 sq. ft. equipped as BL2 space for the molecular biology, virology, immunology and recombinant DNA techniques proposed in the application in Hooker Research Center. Equipment includes gel electrophoresis equipment, power supplies, thermal cyclers, a programmable heat block, heat blocks, water baths, CO<sub>2</sub> incubators (2), several -70°C freezers, one -140°C freezer, refrigerators, DNA documentation system, DNA sequencing and computer assisted sequence analysis programs, several microfuges, two Nikon microscopes with photographic and fluorescent capabilities, several class 2 environmental hoods, refrigerated water baths, several IBM and Apple Pentium II/III computers with accompanying software, three thermocyclers, a fume hood, Nuclisens reader, hybridization oven, real time thermocyclers, three fluorescent inverted scopes with computer software (Olympus IX51), and a spectrophotometer. A Roche Light Cycler 480II is available for real time measurements. The laboratory has an ELISA plate reader, an illuminometer, 200 cages for animal maintenance and breeding in Seal-Safe housing, Bio Rad low-pressure chromatography system, ELISA plate washer, spectrophotometers, and other equipment that is routinely used in characterizing antibody-protein interactions.

BSL 3 Facility. The Baric laboratory contains an additional 1200+ square feet of BSL3 facilities with enhanced features including 1) shower in/shower out facility, 2) dual anteroom access, 3) Hepa filtered exhaust, 4) redundant exhaust fans, 4) Card key access, alarm system to Public Health/Campus Police, Lab controlled combination lock, and 5) Techniplast SealsafeTM Hepa filtered animal housing for rodents (mice (~300 cages). PAPR and tyvek suits are worn at all times in the BSL3 facility. The BL3 facilities are in an adjacent, attached building (3221D McGavern-Greenberg Hall) or in Room 3104 Hooker Research Center, the latter space is directly adjacent to Dr. Baric's BSL2 laboratory resources. Each facility is equipped with sterile hoods (BSCIIA), four CO<sub>2</sub> incubators, gel electrophoresis equipment, thermal cyclers and power supplies, and related equipment necessary for virus cultivation and molecular genetic research. The facilities each house a -70C freezer, an inverted Nikon fluorescent microscope with an assortment of filters. magnifications and digital camera, an ELISA plate reader and illuminometer. Both facilities contain rodentsized Seal-Safe systems (~192 cages) for maintaining animals in a Hepa-filtered Air in/out environment, exhausted into the BSL3 Hepa-filtered exhaust system. An 8 chamber Buxco plethysmography system which allows for repetitive, noninvasive measures of the number of breaths, tidal volume, airway responsiveness, enhanced pause, respiratory gases, etc. from live control and infected mice in a contained system is available in the main BSL3 laboratory in McGavran Greenberg Hall (http://www.buxco.com/FinePointe.aspx?Page=FinePointe).

**Departmental and University Services.** The department provides cold-room, autoclave, centralized dishwashing and a darkroom with an automated developer. The campus has central facilities for DNA oligonucleotide synthesis, histopathology, DNA sequencing, EM, light and confocal microscopy, automated PCR genotyping and Taqman facilities, and Fluorescent activated cell sorter facilities (FAC). As a member of

the Department of Microbiology and Immunology and UNC Cancer center, our laboratory has access to these facilities and receives discounts. The University provides a variety of core services including sequencing and deep sequencing cores, genomics cores, oligonucleotide synthesis cores, hybridoma cores, transgenic cores, structural biology cores, etc. typical of any world class research institution. Campus wide core facilities are available for oligonucleotide synthesis, Sanger and 454

#### **University of Minnesota Resources**

(1) Laboratory:

Biochemical and structural portions of the proposal will be conducted in Dr. Fang Li's laboratory at the University of Minnesota. Dr. Li's laboratory has six benches, each allowing two experimenters to work simultaneously.

#### (2) Computers:

We have free access to computers in the Basic Sciences Computing Laboratory at the University of Minnesota.

(3) Other:

Crystallization screens will be performed using Rigaku's CrystalMation (crystal growth automation equipment).

In house X-ray data will be collected at the Kahlert Structural Biology Laboratory at the University of Minnesota.

Synchrotron X-ray data will be collected at national synchrotron facilities including the Advanced Photon Source near Chicago IL and Advanced Light Source at Berkeley CA.

Negative-stain electron microscopic images will be collected using a new FEI electron microscope operating at 300 kV at the University of Minnesota.

Cryo-electron microscopic data will be collected using a Titan-Krios TEM at Purdue University or FEI Titan-Krios TEM at Arizona State University.

Surface plasmon resonance experiments to measure protein-protein binding interactions will be performed using a Biacore 3000 at the University of Minnesota.

We also have access to the University of Minnesota Masonic Cancer Center Flow Cytometry facility, which contains BD LSRII and 3 FacsCalibur flow cytometers as well as high-speed cell sorting capabilities up to 22,000 events/sec with the FACSDiVa and FACSAria cell sorters.

#### **University of Minnesota - Major Equipments**

The following major equipments are available at the PI's laboratory or other facilities at the University of Minnesota:

Protein purification facilities: AKTA purifier protein purification systems, Pall Minimate concentrator, protein purification chromatography columns. Protein binding measurement facilities: Biacore 3000, AlphaScreen, BLITZ, Isothermal Titration Calorimeter. Cell culture hoods: two 4 ft. Thermo Sci Class II A2 biosafety hoods. Dishwasher: Miele G7804 lab glass and plastic washer. Freezers: Thermo Sci Revco UltraPlus -80°C, Thermo Sci Isotemp –20°C. Refrigerator: Thermo Sci chromatography sliding double-door refrigerator. Incubators: Thermo Sci Excellar E25 incubator/shaker. Thermo Sci MaxQ 4000 incubator/shaker, three Thermo Sci Forma Steri-Cycle CO<sub>2</sub> incubators with gas cylinder monitor and two CO<sub>2</sub> regulators, and two Bellco Bench Top Incubators with Bellco Rocker Platform, Bellco Orbital Shaker, and Bellco Cell-Production Roller Apparatus. Microscopy: Leica DMIL inverted-stand microscope with 3.2, 10, 20, and 40X phase objectives and fluorescence capabilities. Microcentrifuges: Sorvall Biofuge Pico and Sorvall Biofuge Fresco. Table-top centrifuge: Sorvall Legend RT plus refrigerated centrifuge with swinging bucket rotor and adaptors for 50, 15, and 5ml tubes, and 96-well plates. Floor model centrifuge: Beckman Avanti JE with JA-17 and JLA 10.5 rotors. Sonicator: Fisher Scientific 60 Sonic Dismembrator with Sonabox Accoustic Enclosure, Thermal cycler; BioRad DNA engine, Plate reader; Molecular Devices SpectraMaxM5 Plate Reader with SOFTmax PRO Software. Power supplies: BioRad PowerPac Universal, BioRad Power Pac 200, BioRad Power Pac 1000, and EC Apparatus Corporation EC-150 units. Electrophoresis: Two BioRad Transblot Cells, two BioRad Mini PROTEAN 3 Cells, two Continental Lab Products 12 cm x 14 cm horizontal electrophoresis devices, 1 Continental Lab Products mini-gel horizontal electrophoresis device, two BioRad Protean II xi vertical electrophoresis rigs. Miscellaneous: Mettler-Toledo PB-S/FACT series balance, Denver Instrument PI series analytical balance, Fisher Scientific Accumet Basic AB15 pH Meter, and Panasonic Microwave. Bellco pipet plugger. Biomate 3 spectrophotometer. Thermo Sci drying oven. FEI electron microscope operating at 300 kV.

Kahlert Structural Biology Lab: one RigakuMSC Micromax 007 X-ray generator with a Cr anode, VariMax Confocal Max-Flux Cr optics, R-axis IV++ image plate, helium cone, and X-stream low temperature device for *ab initio* structure solution by sulfur single wavelength anomalous diffraction (S-SAD); one RigakuMSC Micromax HF X-ray generator with a Cu anode, and two data collection systems; (1) VariMax Confocal Max-Flux optics, R-axis IV++ image plate, 20 stage, and RigakuMSC XStream low temperature device for high resolution in-house X-ray data collection; (2) Confocal Blue optics, inverse phi, and Oxford Instruments low temperature Cryojet for crystal screening; one RigakuMSC Micromax 007 HFM X-ray generator with a Cu anode, VariMax-HF Confocal Max-Flux optics, an AFC11 goniometer, a RigakuMSC Saturn 944+ CCD detector, and an X-Stream 2000 low temperature system. Multiple crystal incubators, running at a range of temperatures, are available for crystallization trials, and multiple stereomicroscopes enable crystals to be visualized and photographed. Two data processing computers. Rigaku's CrystalMation (crystal growth automation equipment). Basic Sciences Computing Laboratory: three shared memory systems (SGI Altix 3700, SGI Onyx4, Sun V880), sixteen workstations (linux, SGI, and PC), and all major software for structural biology.

## **RESEARCH & RELATED Senior/Key Person Profile (Expanded)**

| PROFILE - Project Director/Principal Investigator |                                                             |                                 |         |  |  |
|---------------------------------------------------|-------------------------------------------------------------|---------------------------------|---------|--|--|
| Prefix: First Name*:                              | Ralph Middle Name S                                         | Last Name*: Baric               | Suffix: |  |  |
| Position/Title*:                                  | Professor                                                   |                                 |         |  |  |
| Organization Name*:                               | The University of North Carolina at C                       | Chapel Hill                     |         |  |  |
| Department:                                       | Epidemiology                                                | -                               |         |  |  |
| Division:                                         | School of Public Health                                     |                                 |         |  |  |
| Street1*:                                         | 3303 Michael Hooker Res Bldg                                |                                 |         |  |  |
| Street2:                                          | CB: 7435                                                    |                                 |         |  |  |
| City*:                                            | Chapel Hill                                                 |                                 |         |  |  |
| County:                                           | Orange                                                      |                                 |         |  |  |
| State*:                                           | NC: North Carolina                                          |                                 |         |  |  |
| Province:                                         |                                                             |                                 |         |  |  |
| Country*:                                         | USA: UNITED STATES                                          |                                 |         |  |  |
| Zip / Postal Code*:                               | 27599-7435                                                  |                                 |         |  |  |
| Phone Number*: (919)<br>966-3895                  | Fax Number: (919) 966-2089                                  | E-Mail*: rbaric@email.unc.edu   |         |  |  |
| Credential, e.g., agency lo                       | gin: RALPH_BARIC                                            |                                 |         |  |  |
| Project Role*: PD/PI                              | Othe                                                        | r Project Role Category:        |         |  |  |
| Degree Type:                                      | Degi                                                        | ee Year:                        |         |  |  |
|                                                   | File N                                                      | ame                             |         |  |  |
| Attach Biographical Sketch                        | *: Baric_                                                   | Biosketch1043823667.pdf         |         |  |  |
| Attach Current & Pending S                        |                                                             | -                               |         |  |  |
| Attach Current & Fending C                        | support.                                                    |                                 |         |  |  |
|                                                   | PROFILE - Se                                                | nior/Key Person                 |         |  |  |
| Prefix: First Name*:                              | Lisa Middle Name E                                          | Last Name*: Gralinski           | Suffix: |  |  |
| Position/Title*:                                  | Assistant Professor                                         |                                 |         |  |  |
| Organization Name*:                               | University of North Carolina at Chap                        | el Hill                         |         |  |  |
| Department:                                       | Epidemiology                                                |                                 |         |  |  |
| Division:                                         | School of Public Health                                     |                                 |         |  |  |
| Street1*:                                         | 3109 Michael Hooker Research Bldg                           |                                 |         |  |  |
| Street2:                                          | CB: 7435                                                    |                                 |         |  |  |
| City*:                                            | Chapel Hill                                                 |                                 |         |  |  |
| County:                                           | Orange                                                      |                                 |         |  |  |
| State*:                                           | NC: North Carolina                                          |                                 |         |  |  |
| Province:                                         |                                                             |                                 |         |  |  |
| Country*:                                         | USA: UNITED STATES                                          |                                 |         |  |  |
| Zip / Postal Code*:                               | 27599-7435                                                  |                                 |         |  |  |
|                                                   | -7991 Fax Number: 919-966-2089                              | E-Mail*: lgralins@email.unc.edu |         |  |  |
| Credential, e.g., agency lo                       | ogin:                                                       |                                 |         |  |  |
|                                                   | Project Role*: Co-Investigator Other Project Role Category: |                                 |         |  |  |
| Degree Type:                                      |                                                             | ee Year:                        |         |  |  |
|                                                   | File N                                                      |                                 |         |  |  |
| Attach Biographical Sketch                        | *: Gralin                                                   | ski_biosketch1043823671.pdf     |         |  |  |
| Attach Current & Pending S                        |                                                             |                                 |         |  |  |
| Auton ourient & renality a                        | мррон                                                       |                                 |         |  |  |
| PROFILE - Senior/Key Person                       |                                                             |                                 |         |  |  |
| Prefix: First Name*:                              | Timothy Middle Name Patrick                                 | Last Name*: Sheahan             | Suffix: |  |  |

| Position/Title*:          | Assistant Professor                                            |  |  |
|---------------------------|----------------------------------------------------------------|--|--|
| Organization Name*:       | University of North Carolina at Chapel Hill                    |  |  |
| Department:               | Epidemiology                                                   |  |  |
| Division:                 | School of Public Health                                        |  |  |
| Street1*:                 | 3303 Michael Hooker Research Center                            |  |  |
| Street2:                  | CB: 7435                                                       |  |  |
| City*:                    | Chapel Hill                                                    |  |  |
| County:                   | Orange                                                         |  |  |
| State*:                   | NC: North Carolina                                             |  |  |
| Province:                 |                                                                |  |  |
| Country*:                 | USA: UNITED STATES                                             |  |  |
| Zip / Postal Code*:       | 27599-7435                                                     |  |  |
| Phone Number*: 919-96     | 6-3809 Fax Number: 919-966-2089 E-Mail*: sheahan@email.unc.edu |  |  |
| Credential, e.g., agency  | login:                                                         |  |  |
| Project Role*: Co-Invest  | roject Role*: Co-Investigator Other Project Role Category:     |  |  |
| Degree Type:              | Type: Degree Year:                                             |  |  |
|                           | File Name                                                      |  |  |
| Attach Biographical Sketc | h*: Sheahan_Biosketch1043823672.pdf                            |  |  |

Attach Current & Pending Support:

| PROFILE - Senior/Key Person       |                                                         |              |                          |                           |         |
|-----------------------------------|---------------------------------------------------------|--------------|--------------------------|---------------------------|---------|
| Prefix:                           | First Name*:                                            | Fang         | Middle Name              | Last Name*: Li            | Suffix: |
| Position/T                        | itle*:                                                  | Associate Pr | ofessor                  |                           |         |
| Organizati                        | on Name*:                                               | Regents of t | he University of Minneso | ota                       |         |
| Departme                          | nt:                                                     | Veterinary   |                          |                           |         |
| Division:                         |                                                         |              |                          |                           |         |
| Street1*:                         |                                                         | 1988 Fitch A | Ave                      |                           |         |
| Street2:                          |                                                         | AnSci        | /VetMed Bldg             |                           |         |
| City*:                            |                                                         | St Paul      |                          |                           |         |
| County:                           |                                                         |              |                          |                           |         |
| State*:                           |                                                         | MN: Minne    | sota                     |                           |         |
| Province:                         |                                                         |              |                          |                           |         |
| Country*:                         |                                                         | USA: UNIT    | ED STATES                |                           |         |
| Zip / Posta                       | al Code*:                                               | 55108-6009   |                          |                           |         |
| Phone Nu                          | mber*: 612-625-                                         | 6149 Fax N   | umber:                   | E-Mail*: lifang@umn.edu   |         |
| Credential                        | , e.g., agency lo                                       | gin: fangli  |                          |                           |         |
| Project Ro                        | ole*: PD/PI                                             |              | Othe                     | er Project Role Category: |         |
| Degree Ty                         | /pe:                                                    |              | Deg                      | ree Year:                 |         |
|                                   |                                                         |              | File N                   | lame                      |         |
| Attach Bio                        | Attach Biographical Sketch*: Biosketch_Li1043823525.pdf |              |                          |                           |         |
| Attach Current & Pending Support: |                                                         |              |                          |                           |         |
|                                   |                                                         |              |                          |                           |         |

#### **BIOGRAPHICAL SKETCH**

Provide the following information for the Senior/key personnel and other significant contributors. Follow this format for each person. **DO NOT EXCEED FIVE PAGES.** 

NAME: Baric, Ralph Steven

#### eRA COMMONS USER NAME (credential, e.g., agency login): RALPH\_BARIC

POSITION TITLE: Professor, Kenan Distinguished Professor

EDUCATION/TRAINING (Begin with baccalaureate or other initial professional education, such as nursing, include postdoctoral training and residency training if applicable. Add/delete rows as necessary.)

| INSTITUTION AND LOCATION                                     | DEGREE<br>(if<br>applicable) | Completion<br>Date<br>MM/YYYY | FIELD OF STUDY |
|--------------------------------------------------------------|------------------------------|-------------------------------|----------------|
| N.C. State University, Raleigh, NC                           | B.S.                         | 1977                          | Zoology        |
| N.C. State University, Raleigh, NC                           | Ph.D.                        | 1982                          | Microbiology   |
| University of Southern CA, School of Med., (Los Angeles, CA) | Post-Doc                     | 1986                          | Microbiology   |

#### A. Personal Statement

We use systems genetic, biochemical, molecular and immunologic approaches to study the molecular mechanisms regulating viral evolution, virus immunity, virus-host interactions, virus pathogenesis and vaccine mediated protective immunity primarily using coronaviruses (SARS-CoV, MERS-CoV), noroviruses (GII.4 and related strains) and flaviviruses (Dengue, Zikv) as models. Additional studies have focused on the pathogenesis of influenza and Ebola viruses. My major contributions include publications describing: a) emerging coronavirus, Dengue 1-4 and Zikv reverse genetic platforms, b) the identification of human host susceptibility alleles that regulate norovirus infection and pathogenesis, c) the identification of host susceptibility alleles that regulate SARS-CoV and Ebola virus pathogenesis and immunity using the Collaborative Cross Genetic Reference Population, d) the development of platform strategies and animal models to identify and culture emerging, preepidemic human viruses from outbreak samples or in silico sequences, e) the functional mapping of human monoclonal antibodies and their epitopes against all of the viruses described above, f) pioneering approaches in structure guided immunogen design to develop bivalent vaccine and immune diagnostic viruses and VLPs to all three virus families noted above, e) the mapping and characterization of the primary targets of polyclonal neutralizing antibodies following infection and vaccination, g) the design and testing of broadly cross protective coronavirus, norovirus and dengue virus vaccines, h) the identification novel antivirals targeting the emerging human, contemporary and prepandemic threat viruses and i) structure-function studies of viral genes involved in replication, pathogenesis, innate immune evasion and cross species transmission. We also helped to demonstrate the existence of the first proof-reading enzyme in an RNA virus. I have extensively collaborated with Dr. Li and his team in the past including joint publications and grants and developing new animal models of human disease.

- Lindesmith L, Moe C, Marionneau S, Ruvoen N, Jiang X, Lindblad L, Stewart P, LePendu J, Baric R (2003). Human susceptibility and resistance to Norwalk virus infection. Nat Med ;9(5):548-53. PMID:12692541.
- 2. Graham RL, Becker MM, Eckerle LD, Bolles M, Denison MR, **Baric RS**. 2012. A live, impaired-fidelity coronavirus vaccine protects in an aged, immunocompromised mouse model of lethal disease. **Nat Med** 6;18(12):1820-6. PMCID: PMC3518599.
- Menachery VD, Yount BL, Debbink K, Agnihothram S, Gralinski LE, Plante JA, Graham RL, Scobey T, Ge S-Y, Donaldson EF, Randell SH, Lanzavecchia A, Marasco WA, Shi Z-L, **Baric RS** (2015). Novel platform identifies threat posed by a SARS-like cluster of circulating bat coronavirus. **Nature Med** 21(12):1508-13. PMC4797993.

 Cockrell AS, Yount BL, Scobey T, Jensen K, Douglas M, Beall A, Tang XC, Marasco WA, Heise MT, Baric RS (2016). A mouse model for MERS coronavirus-induced acute respiratory distress syndrome. Nat Microbiol 28;2:16226. PMID:27892925.

#### **B.** Position and Honors

#### **Positions and Employment**

- 1986 -1992 Assistant Professor, Department of Parasitology and Laboratory Practice and Department of Epidemiology, University of North Carolina (UNC), Chapel Hill, NC
- 1992 -2001 Associate Professor, Departments of Epidemiology and Microbiology & Immunology, UNC Chapel Hill
- 2001 Professor, Departments of Epidemiology and Microbiology and Immunology, UNC Chapel Hill

#### Other Experience and Professional Membership

- 2005 -09 Permanent Member, NIH VirB Study Section
- 2005 -15 Review Board, J. Virology
- 2006 -07 Acting Chair and Chair, Division T RNA Viruses, American Society of Microbiology
- 2007 -08 Associate Editor, Plos Pathogens
- 2008 Nat'l Acad Sci: Working Group: Gene Sequence Methods for Classification of Select Agents
- 2008 -17 Senior Editor, Plos Pathogens
- 2014 National Academy of Sciences: Working Group on Risks and Benefits of Gain of Function Research
- 2015 MERS-CoV Stakeholders Workshop, Organizer and Invited panelist, NIH
- 2015 Natl. Acad. Of Sciences "China-U.S. Workshop on the Challenges of Emerging Infections, Laboratory Safety, and Global Health Security" September 28-30 in Beijing, China
- 2017 Natl. Acad. Of Sciences "China-U.S. Workshop on the Challenges of Emerging Infections, Laboratory Safety, and Global Health Security" Jan 16-18<sup>th</sup> in Galveston-Texas.
- 2018 Natl. Acad. Of Sciences "China-U.S. Workshop on the Challenges of Emerging Infections, Laboratory Safety, and Global Health Security" Jan 6-10<sup>th</sup> in Harbin China.

#### <u>Honors</u>

- 1984 -86 Harvey Weaver Scholar, National Multiple Sclerosis Society
- 1984 -87 Established Investigator: American Heart Association
- 2003 Finalist/Runner-up, World Technology Award
- 2011 Innovation/Inspiration Award for Faculty Research, UNC Gillins School of Public Health
- 2019 Kenan Distinguished Professor

#### C. Contribution to Science

**1. Contributions to Virology:** My group studies coronavirus, norovirus and flavivirus immunology, molecular biology, virus-host interactions, genetics, pathogenesis, vaccine and therapeutic design, using traditional and new technologies like structure guided immunogen design, synthetic genome design, and systems genetics. We developed new approaches to identify and recover prepandemic viruses.

- a. Yount B, Curtis K, Fritz L, Hensley L, Jahrling P, Prentice E, Denison M, Geisbert T, Baric RS (2003). Reverse Genetics with a full-length infectious cDNA for the SARS Coronavirus. Proc Natl Acad Sci USA 100(22):12995-13000. PMCID: PMC240733.
- b. Wan Y, Shang J, Graham R, **Baric** RS, **Li** F. Receptor recognition by novel coronavirus from Wuhan: An analysis based on decade-long structural studies of SARS. J Virol. 2020 Jan 29. pii: JVI.00127-20.
- c. Sheahan TP, Sims AC, Graham RL, Menachery VD, Gralinski LE, Case JB, Leist SR, Pyrc K, Feng JY, Trantcheva I, Bannister R, Park Y, Babusis D, Clarke MO, Mackman RL, Spahn JE, Palmiotti CA, Siegel D, Ray AS, Cihlar T, Jordan R, Denison MR, Baric RS (2017). Broad-spectrum antiviral GS-5734 inhibits both epidemic and zoonotic CoV. Sci Transl Med 28;9(396). PMC5567817.
- d. Menachery VD, Yount BL Jr, (+15 other authors) and **Baric RS** (2016). SARS-like WIV1-CoV poised for human emergence. **Proc Natl Acad Sci USA** 113:3048-3053, PMCID: PMC4801244.

2. Virus Receptor Interaction and Immunity. We have extensively studied mechanisms of zoonotic coronavirus cross species transmission mechanisms. Our group has pioneered the use of structure-guided immunogen design, coupled with reverse genetic strategies, to transfer complex conformational immunogen epitopes between viruses (or viral proteins), using noroviruses and dengue/zikv virus as model platforms.

- a. Yang Y, Du L, Liu C, Wang L, Ma C, Tang J, Baric RS, Jiang S, Li F. Receptor usage and cell entry of bat coronavirus HKU4 provide insight into bat-to-human transmission of MERS coronavirus. Proc Natl Acad Sci U S A. 2014 Aug 26;111(34):12516-21. PMC4151778
- b. Yang Y, Liu C, Du L, Jiang S, Shi Z, Baric RS, Li F. Two Mutations Were Critical for Bat-to-Human Transmission of Middle East Respiratory Syndrome Coronavirus. J Virol. 2015 Sep;89(17):9119-23. PMC4524054.
- c. Zheng Y, Shang J, Yang Y, Liu C, Wan Y, Geng Q, Wang M, **Baric** R, **Li** F. Lysosomal Proteases Are a Determinant of Coronavirus Tropism. J Virol. 2018 Nov 27;92(24). pii: e01504-18. PMC6258935
- d. Lindesmith LC, McDaniel JR, Changela A, Verardi R, Kerr SA, Costantini V, Brewer-Jensen PD, Mallory ML, Voss WN, Boutz DR, Blazeck JJ, Ippolito GC, Vinje J, Kwong PD, Georgiou G, Baric RS. Sera Antibody Repertoire Analyses Reveal Mechanisms of Broad and Pandemic Strain Neutralizing Responses after Human Norovirus Vaccination. Immunity. 2019 Jun 18;50(6):1530-1541.e8. PMID:31216462.

**3.** Animal Models, Molecular Genetics/Immunity. My group has pioneered strategies for performing reverse genetic analyses in coronaviruses and flaviviruses, We also developed novel animal models of human disease and studied the immunogenetic mechanisms regulating virus evolution in the face of human herd immunity.

- a. Wahl A, De C, Abad Fernandez M, Lenarcic EM, Xu Y, Cockrell AS, Cleary RA, Johnson CE, Schramm NJ, Rank LM, Newsome IG, Vincent HA, Sanders W, Aguilera-Sandoval CR, Boone A, Hildebrand WH, Dayton PA, Baric RS, Pickles RJ, Braunstein M, Moorman NJ, Goonetilleke N, Victor Garcia J. Precision mouse models with expanded tropism for human pathogens. Nat Biotechnol. 2019 Oct;37(10):1163-1173. PMC6776695.
- Lindesmith LC, Beltramello M, Donaldson EF, Corti D, Swanstrom J, Debbink K, Lanzavecchia A, Baric RS (2012). Immunogenetic mechanisms driving norovirus GII.4 antigenic variation. PLoS Pathog 8(5):e1002705. PMCID: PMC3355092.
- c. Menachery VD, Eisfeld AJ, (+23 other authors) and Baric RS. Pathogenic influenza viruses and coronaviruses utilize similar and contrasting approaches to control interferon-stimulated gene responses. **Mbio** 5:e01174-14, 2014. PMCID: PMC4030454.
- d. Graham JB, Swarts JL, Menachery VD, Gralinski LE, Schäfer A, Plante KS, Morrison CR, Voss KM, Green R, Choonoo G, Jeng S, Miller DR, Mooney MA, McWeeney SK, Ferris MT, Pardo-Manuel de Villena F, Gale M, Heise MT, Baric RS, Lund JM. Immune Predictors of Mortality After Ribonucleic Acid Virus Infection. J Infect Dis. 2020 Mar 2;221(6):882-889. PMID:31621854

**4.Host Susceptibility/Innate Immune Antagonism.** Coronaviruses, noroviruses and DENV are major causes of human morbidity and mortality worldwide. We have used the *Collaborative Cross Mice* to identify host susceptibility alleles that regulate SARS-CoV and EBoV pathogenesis, and demonstrated common epigenetic control mechanisms that antagonize antigen presentation after infection.

- a. Gralinski LE, Ferris MT, (+16 other authors) and Baric RS (2015). Genome Wide Identification of SARS-CoV Susceptibility Loci Using the Collaborative Cross. PLoS Genet 11:e1005504, PMC4599853.
- b. Gralinski L, Menachery V, (+9 other authors) and **Baric RS** (2017). *Ticam2* contributes to SARS-CoV pathogenesis. **G3** 7;7(6):1653-1663. PMID: 28592648. PMCID: PMC5473747.
- c. Rasmussen AL, Okumura A, (**Baric RS** + 18 others) and Katze MG (2014). Host genetic diversity enables Ebola hemorrhagic fever pathogenesis and resistance. **Science** 346:987-991, PMC4241145.
- d. Menachery VD, Schäfer A, (+12 other authors), Sims AC, Kawaoka Y, Baric RS (2018). MERS-CoV and H5N1 influenza virus antagonize antigen presentation by altering the epigenetic landscape. Proc Natl Acad Sci USA 30;115(5):E1012-E1021. PMID: 29339515. PMCID: PMC5798318.

**5.Pathogenesis and Intervention Studies**. Our group has studied the role of virus-host interactions in susceptibility, pathogenesis and vaccine design, including studies in the Collaborative Cross Mice.

- Adams Waldorf KM, Nelson BR, Stencel-Baerenwald JE, Studholme C, Kapur RP, Armistead B, Walker CL, Merillat S, Vornhagen J, Tisoncik-Go J, Baldessari A, Coleman M, Dighe MK, Shaw DWW, Roby JA, Santana-Ufret V, Boldenow E, Li J, Gao X, Davis MA, Swanstrom JA, Jensen K, Widman DG, Baric RS et al (2018). Congenital Zika virus infection as a silent pathology with loss of neurogenic output in the fetal brain. Nat Med 24(3):368-374. PMC5839998.
- b. Ferris MT, Aylor DL, Bottomly D, Whitmore AC, Aicher LD, Bell TA, Bradel-Tretheway B, Bryan JT, Buus RJ, Gralinski LE, Haagmans BL, McMillan L, Miller DR, Rosenzweig E, Valdar W, Wang J,

Churchill GA, Threadgill DW, McWeeney SK, Katze MG, Pardo-Manuel de Villena F, Baric RS, Heise MT. Modeling host genetic regulation of influenza pathogenesis in the collaborative cross. PLoS Pathog. 2013 Feb;9(2):e1003196. PMC3585141

- c. Zhang S, Kostyuchenko VA, Ng TS, Lim XN, Ooi JS, Lambert S, Tan TY, Widman DG, Shi J, Baric RS, Lok SM (2016). Neutralization mechanism of a highly potent antibody against Zika virus. Nat Commun 24;7:13679. PMID: 27882950. PMCID: PMC5123051.
- d. Menachery VD, Dinnon KH 3rd, Yount BL Jr, McAnarney ET, Gralinski LE, Hale A, Graham RL, Scobey T, Anthony SJ, Wang L, Graham B, Randell SH, Lipkin WI, Baric RS. Trypsin Treatment Unlocks Barrier for Zoonotic Bat Coronavirus Infection. J Virol. 2020 Feb 14;94(5). pii: e01774-19. PMC7022341

#### **Complete List of Publications in MyBibliography:**

http://www.ncbi.nlm.nih.gov/sites/myncbi/ralph.baric.1/bibliography/40583903/public/?sort=date&direction=asc ending. 342 total publications, >115 since 2014, overall H-index:89; 25135 total citations.

## D. Additional Information: Research Support and/or Scholastic Performance

## **Ongoing Research Support**

U19 AI 100625 (NIH/NIAID) Baric/Heise (MPI) Systems Immunogenetics of Biodefense Pathogens in the Collaborative Cross

The Collaborative Cross, a mouse resource designed to study complex genetic interactions in diverse populations, to identify novel polymorphic genes regulating immune responses to SARS, influenza and West Nile viruses, gain new insights into genetic interactions that shape immune phenotypes in mice and humans. and generate panels of genetically defined mice to probe how sets of polymorphic genes affect immune responses against a variety of pathogens or other immune stimuli.

#### R01 Al108197 (Vanderbilt/NIAID)

#### Denison/Baric (MPI) Determinants of Coronavirus Fidelity in Replication and Pathogenesis

Experiments in this aim will test the hypothesis that nsp14 functions in maintaining high replication fidelity and viral RNA synthesis are coupled and that targeted engineered mutations across nsp14 alter: a) RNA fidelity outcomes; b) sensitivity to nucleoside mutagens and polymerase inhibitors; c) sensitivity to innate immunity.

#### U19 AI 142759 (NIH/NIAID) Whitlev (PI)

Antiviral Drug Discovery and Development Center

The specific aims of the proposal will identify small molecule inhibitors of CoV fidelity and RNA capping, define their mechanism of action, and determine their efficacy against SARS-CoV and across CoV families using in vivo mouse models of acute and persistent CoV disease. Role: Co-Investigator

#### R01 AI110700 (NIH/NIAID) Baric (PI)

## Mechanisms of MERS-CoV Entry, Cross-species Transmission and Pathogenesis

The overall goal is to build a comprehensive understanding of the molecular mechanisms guiding group 2c CoV receptor recognition, entry and pathogenesis.

P01 AI106695 (NIH/NIAID)

Harris (PI) Protective immunity following dengue virus natural infections and vaccination

Project 2: Aravinda deSilva and Ralph S. Baric (Co-PI).

The goal is to identify natural correlates of protective immunity following natural infection and or vaccination. Role: Co-Investigator

R01 AI125198 (NIH/NIAID) de Silva (PI)

Preclinical assays to predict dengue vaccine efficacy We use samples from DENV tetravalent vaccine clinical trials with the Sanofi Pasteur vaccine to identify mechanisms and correlates of protective immunity or breakthrough infections in vaccinees. Role: Coinvestigator.

R01 1AI132178 (NIH/NIAID) Baric/Sheahan(MPI) 08/15/17-8/14/22 Broad-spectrum antiviral GS-5734 to treat MERS-CoV and related emerging CoV.

The goal of this proposal is collaborate with Gilead Inc. and obtain GS-5734 preclinical data for IND development and translational studies, all designed to move the therapeutic into human trials.

05/01/18-04/30/23

09/01/17-08/31/22

#### 04/20/15-03/31/20

07/1/2015-6/30/20

06/01/16 - 5/31/21

03/07/19-02/28/24

| Respira                                             | atory Virus Vaccine and Adjuvant I                                                 | Exploration                                                                                                                                                                                          |
|-----------------------------------------------------|------------------------------------------------------------------------------------|------------------------------------------------------------------------------------------------------------------------------------------------------------------------------------------------------|
| 14                                                  | (Baric, PI)                                                                        | 5/1/2019-4/30/2024                                                                                                                                                                                   |
| es proposed h                                       |                                                                                    | 01/1/19-12/30/24<br>Antibodies<br>ng simple assays to predict the mecha<br>natural primary and secondary infectio                                                                                    |
| f this program<br>ate a sustaina<br>Sciences at th  | ble supply of scientists in the region<br>e Universidad Nacional Autonoma de       | 05/10/18-02/28/23<br>entists in Infectious Disease Epidemiolo<br>by establishing an accredited PhD prog<br>Nicaragua Leon 3) foster professional<br>demic and research success. Role: Inv            |
| rize the natura<br>to sapovirus in<br>genetic and a | al history and risk factors for sapoviru<br>n early childhood and the potential pr | 09/27/16-08/31/21<br><b>povirus in a Nicaraguan birth cohort</b><br>s gastroenteritis, elucidate the developr<br>otective effect of maternal immunity, an<br>of sapovirus transmission in households |
| ting of drugs a                                     | and therapeutics. Project Leader: Dr                                               | al infections in Cystic Fibrosis mouse m<br>. Matthew Wolfgang, UNC Chapel Hill.                                                                                                                     |

Molecular Characterization of Functional RNA Structures in the ZikV genome The goal of this project is to study The RNA Structure of Zika virus, an emerging pathogen that is associated

with severe congenital neurologic defects, such as microcephaly. The proposed studies will identify new viral virulence determinants that can be targeted to generate safer and more effective Zika virus vaccines and therapeutics. Role: Co-Investigator.

HHSN272201700036I 07/15/2019-7/14/22 Baric, (PI)

Task Order: 75N93019F00131-Establishment of Chronic Bacterial Infection Models in Mouse Models of Cystic Fibrosis with Pseudomonas aeruginosa and Staphylococcus aureus.

The goal is odels for eventual tes

# R01AI12784

Natural hist To character nent of immunity d apply novel s and communities

## D43 TW010

Nicaraguan The goals of gy at the UNC, 2) cre ram in **Biomedical** growth and develop est.

R01 AI 1077 Molecular E These studie

nisms by ns. Role: which huma Investigator

## U01AI14964

NIH/NIAID To use systems genetic approaches to map susceptibility alleles that regulate vaccine and adjuvant performance in genetic reference models of outbred populations.

## **Completed Research Support**

University College London/Burroughs Welcome Trust Breuer (PI) Why do Norovirus pandemics occur and how can we control them?

The program uses hospital and community cohorts of NoV infected individuals to ask fundamental guestions into the molecular and evolutionary epidemiology of human NoV infections, focusing on the GII.4 strains, leading to new models of virus emergence and disease prevention. Role: Co-Investigator:

## R01 AI 089728

University of Minnesota/NIAID

#### Receptor recognition and cell entry of coronaviruses

The program studies receptor usage and cell entry mechanisms of emerging coronaviruses, focused on PEDV, MHV and SARS-like Coronaviruses. Role: Co-Investigator

R21 AI135682 Georgiou (PI) 04/01/18-03/30/20 UT Austin/NIAID

#### Molecular Analysis of Serum Antibody Constituents in Zika Virus Infection. The goal of this application is to identify antibodies that make up the serologic repertoire after Zikv infection of

Li (PI)

naive and DENV preimmune individuals. Role: Co-investigator. R21 AI137887 (NIH/NIAID) Moorman/Heise (MPI) 02/05/18-01/31/2021

07/01/16-06/30/21

02/01/17-01/31/20

#### **BIOGRAPHICAL SKETCH**

Provide the following information for the Senior/key personnel and other significant contributors. Follow this format for each person. **DO NOT EXCEED FIVE PAGES.** 

#### NAME: Lisa E. Gralinski

eRA COMMONS USER NAME (credential, e.g., agency login): LISA\_GRALINSKI

POSITION TITLE: Assistant Professor

EDUCATION/TRAINING (Begin with baccalaureate or other initial professional education, such as nursing, include postdoctoral training and residency training if applicable. Add/delete rows as necessary.)

| INSTITUTION AND LOCATION                    | DEGREE<br>(if applicable) | Completion<br>Date<br>MM/YYYY | FIELD OF STUDY               |
|---------------------------------------------|---------------------------|-------------------------------|------------------------------|
| Haverford College, Haverford, PA            | BA                        | 05/2002                       | Biology                      |
| University of Michigan, Ann Arbor, MI       | PhD                       | 12/2008                       | Microbiology &<br>Immunology |
| University of North Carolina at Chapel Hill |                           | 08/2013                       | Virology                     |

#### A. Personal Statement

My research is focused on unbiased discovery of host genes that contribute to viral pathogenesis with a long term goal of identifying polymorphic alleles and combinations of alleles that influence disease outcome. Through my studies of host-virus interactions I aim to identify host genetic signatures that predict general risk factors and individual disease severity allowing for personalized medical intervention as well as factors that enable zoonotic transmission. Towards this end I have focused on 1) systems biology approaches to mapping pathogenic or protective host response networks, 2) host susceptibility QTL mapping in a mammalian genetic reference panel, 3) mechanistic studies on QTL-derived candidate genes to determine function and 4) applying this knowledge to understanding mechanisms of disease emergence in humans.

As a graduate student I examined viral and host proteins that dictated the immune response and course of disease in response to MAV-1 infection. Continuing that theme, as a postdoc the Baric laboratory I focused on the host response to coronavirus infection, including SARS-CoV, MERS-CoV and newly identified SARS-like bat coronaviruses. I have published extensively (40 publications) on the topics of viral pathogenesis, systems immunogenetics and systems virology, identifying both essential pathways and critical allelic variation that dictate the outcome of SARS-CoV infection. For the past nine years I have been using mouse genetic reference populations such as the Collaborative Cross (CC) to study how host genetic variation impacts susceptibility to virus-induced disease and to identify polymorphic host genes that are associated with the variation in disease susceptibility. Using systems immunogenetics to examine the role of host allelic variation to response to infection I identified and validated the roles of *Trim55* and *Ticam2* in protecting from SARS-CoV-induced disease. Analysis of additional QTL and candidate genes continues with the goal of identifying functional allelic variation that contributes to all of our SARS-CoV infection phenotypes. Additionally, using the wealth of data generated from systems biology studies of *in vivo* SARS-CoV infections, I identified host extracellular matrix remodeling pathways as critical in determining a lethal or a recovery phenotype and validated *Serping1* as an essential gene in that pathway.

Therefore, my expertise in coronavirus virology, the use of mouse models, and genetic resources such as the Collaborative Cross, leaves me well positioned to study host polymorphic host genes and gene expression networks impact susceptibility to SARS-CoV-induced disease. Ultimately these combined data will give a broad and yet detailed picture of how dysregulation of the host immune response leads to viral pathogenesis. My work contributes to a greater understanding of the genetic underpinnings of immune responses in genetically complex populations, with the goal of reducing disease burdens in human populations.

- **Gralinski LE**, Bankhead A, Jeng S, Menachery VD, Proll S, Belisle SE, Matzke M, Webb-Robertson BJ, Luna ML, Shukla AK, Ferris MT, Bolles M, Chang J, Aicher L, Waters KM, Smith RD, Metz TO, Law GL, Katze MG, McWeeney S, Baric RS. Mechanisms of severe acute respiratory syndrome coronavirus-induced acute lung injury. mBio. 2013 Aug 6;4(4). PMC3747576.
- Gralinski LE, Ferris MT, Aylor DL, Whitmore AC, Green R, Frieman MB, Deming D, Menachery VD, Miller DR, Buus RJ, Bell TA, Churchill GA, Threadgill DW, Katze MG, McMillan L, Valdar W, Heise MT, Pardo-Manuel de Villena F, Baric RS. Genome Wide Identification of SARS-CoV Susceptibility Loci Using the Collaborative Cross. PLoS Genet. 2015 Oct 9;11(10):e1005504. doi: 10.1371/journal.pgen.1005504.
- Gralinski LE, Menachery VD, Morgan AP, Totura AL, Beall A, Kocher J, Plante J, Harrison-Shostak DC, Schäfer A, Pardo-Manuel de Villena F, Ferris MT, Baric RS. Allelic Variation in the Toll-Like Receptor Adaptor Protein *Ticam2* Contributes to SARS-Coronavirus Pathogenesis in Mice. G3 (Bethesda). 2017 Jun 7;7(6):1653-1663. doi: 10.1534/g3.117.041434.
- Gralinski LE, Sheahan TP, Morrison TE, Menachery VD, Jensen K, Leist S, Whitmore A, Heise MT, Baric RS. Complement activation contributes to SARS-Coronavirus pathogenesis. MBio. 2018 Oct 9;9(5). pii: e01753-18.

#### **B.** Positions and Honors

#### **Positions and Employment**

| 2002-2008 | Graduate Student, Laboratory of Dr. Katherine Spindler, University of Michigan, Ann Arbor, MI.    |
|-----------|---------------------------------------------------------------------------------------------------|
| 2008-2013 | Postdoctoral Fellow, Laboratory of Ralph S. Baric, University of North Carolina, Chapel Hill, NC. |
| 2013-2016 | Research Associate, Laboratory of Ralph S. Baric, University of North Carolina, Chapel Hill, NC.  |
| 2016-     | Assistant Professor, Department of Epidemiology, University of North Carolina, Chapel Hill, NC.   |

#### Honors

| 1998-2002<br>2004-2005<br>2006 | Magill-Rhodes Scholar, Haverford College<br>Molecular Mechanisms of Microbial Pathogenesis Training Grant (T32)<br>DNA Tumor Virus Meeting travel award |
|--------------------------------|---------------------------------------------------------------------------------------------------------------------------------------------------------|
| 2006, 2007                     | Horace H. Rackham School of Graduate Studies Travel Award                                                                                               |
| 2008-2010                      | American Society of Virology Travel Award                                                                                                               |
| 2011                           | UNC Microbiology and Immunology Postdoc Symposium Award Winner                                                                                          |
| 2013                           | 27th International Mammalian Genome Conference Travel Award                                                                                             |
| 2013                           | 27th International Mammalian Genome Conference - Outstanding Presentation                                                                               |
| 2014                           | Keystone Symposia scholarship                                                                                                                           |
|                                |                                                                                                                                                         |

#### **Professional Memberships**

2005- present Member, American Society for Virology

#### **Professional Service**

| 2016 - PresentReviewer, Scientific Reports2016 - PresentReviewer, Case Reports in Neurological Medicine2017 - PresentReviewer, International Journal of Molecular Sciences2019 - PresentReviewer, Viruses, Virology2019 - 2022Reviewer, Cell Reports2020-PresentReviewer, Frontiers in Genetics, BMC Medicine | 2016 – Present<br>2017 – Present<br>2017 – Present<br>2019 – Present<br>2019 – 2022 |
|---------------------------------------------------------------------------------------------------------------------------------------------------------------------------------------------------------------------------------------------------------------------------------------------------------------|-------------------------------------------------------------------------------------|
|---------------------------------------------------------------------------------------------------------------------------------------------------------------------------------------------------------------------------------------------------------------------------------------------------------------|-------------------------------------------------------------------------------------|

#### C. Contributions to Science

**1. Zoonotic viruses and their potential for emergence.** SARS-CoV and MERS-CoV are two recent examples of viruses that have emerged from zoonotic populations to cause devastating disease in humans. Zoonotic emergence has multiple factors and my studies aim to identify correlates of emergence from both the virus and host side of that equation. We have created chimeric viruses using synthetic-genome platforms and also re-derived full length viruses from sequence to allow for testing in mouse models. Critically, this work has

shown that circulating bat coronaviruses are capable of efficiently infecting primary human airway epithelial cells with no adaptive mutations required.

- Agnihothram S, Yount BL Jr, Donaldson EF, Huynh J, Menachery VD, **Gralinski LE**, Graham RL, Becker MM, Tomar S, Scobey TD, Osswald HL, Whitmore A, Gopal R, Ghosh AK, Mesecar A, Zambon M, Heise M, Denison MR, Baric RS. A mouse model for Betacoronavirus subgroup 2c using a bat coronavirus strain HKU5 variant. MBio. 2014 Mar 25;5(2):e00047-14. doi: 10.1128/mBio.00047-14.
- Menachery VD, Yount BL Jr, Debbink K, Agnihothram S, **Gralinski LE**, Plante JA, Graham RL, Scobey T, Ge XY, Donaldson EF, Randell SH, Lanzavecchia A, Marasco WA, Shi ZL, Baric RS. A SARS-like cluster of circulating bat coronaviruses shows potential for human emergence. Nat Med. 2015 Dec;21(12):1508-13. doi: 10.1038/nm.3985. Epub 2015 Nov 9.
- Menachery VD, Yount BL Jr, Sims AC, Debbink K, Agnihothram SS, **Gralinski LE**, Graham RL, Scobey T, Plante JA, Royal SR, Swanstrom J, Sheahan TP, Pickles RJ, Corti D, Randell SH, Lanzavecchia A, Marasco WA, Baric RS. SARS-like WIV1-CoV poised for human emergence. Proc Natl Acad Sci U S A. 2016 Mar 15;113(11):3048-53.
- Trypsin Treatment Unlocks Barrier for Zoonotic Bat Coronavirus Infection. Menachery VD, Dinnon KH 3rd, Yount BL Jr, McAnarney ET, Gralinski LE, Hale A, Graham RL, Scobey T, Anthony SJ, Wang L, Graham B, Randell SH, Lipkin WI, Baric RS. J Virol. 2020 Feb 14;94(5). pii: e01774-19. doi: 10.1128/JVI.01774-19.

**2. Understanding how host genetic diversity contributes to viral pathogenesis.** My ongoing studies focus on a systems genetics approach to understanding the role of host genes in contributing to viral pathogenesis. I have examined the role of host genetics in the response to SARS-CoV using the incipient lines of the Collaborative Cross (CC) as well as fully inbred CC lines. A wide range of responses to infection are observed spanning resistance to SARS-CoV infection to extreme susceptibility including early mortality; similar to the disease range observed in humans. In multiple mapping studies we have identified numerous quantitative trait loci responsible for a number of pathogenic phenotypes that have led to identification of novel host alleles that contribute to or protect from disease. I am leading several collaborative studies that follow up on this work, continuing efforts to map SARS-CoV susceptibility alleles and to also look for genes that have broad relevance for viral infection by comparing our SARS-CoV datasets to those being generated by our collaborators investigating West Nile Virus and Influenza A Virus.

- Bottomly D, Ferris MT, Aicher LD, Rosenzweig E, Whitmore A, Aylor DL, Haagmans BL, Gralinski LE, Bradel-Tretheway BG, Bryan JT, Threadgill DW, de Villena FP, Baric RS, Katze MG, Heise M, McWeeney SK. Expression quantitative trait Loci for extreme host response to influenza a in precollaborative cross mice. G3 (Bethesda). 2012 Feb;2(2):213-21.
- Ferris MT, Aylor DL, Bottomly D, Whitmore AC, Aicher LD, Bell TA, Bradel-Tretheway B, Bryan JT, Buus RJ, **Gralinski LE**, Haagmans BL, McMillan L, Miller DR, Rosenzweig E, Valdar W, Wang J, Churchill GA, Threadgill DW, McWeeney SK, Katze MG, Pardo-Manuel de Villena F, Baric RS, Heise MT. Modeling host genetic regulation of influenza pathogenesis in the collaborative cross. PLoS Pathog. 2013 Feb;9(2):e1003196. doi: 10.1371/journal.ppat.1003196.
- Gralinski LE, Ferris MT, Aylor DL, Whitmore AC, Green R, Frieman MB, Deming D, Menachery VD, Miller DR, Buus RJ, Bell TA, Churchill GA, Threadgill DW, Katze MG, McMillan L, Valdar W, Heise MT, Pardo-Manuel de Villena F, Baric RS. Genome Wide Identification of SARS-CoV Susceptibility Loci Using the Collaborative Cross. PLoS Genet. 2015 Oct 9;11(10):e1005504. doi: 10.1371/journal.pgen.1005504.
- **Gralinski LE**, Menachery VD, Morgan AP, Totura AL, Beall A, Kocher J, Plante J, Harrison-Shostak DC, Schäfer A, Pardo-Manuel de Villena F, Ferris MT, Baric RS. Allelic Variation in the Toll-Like Receptor Adaptor Protein *Ticam2* Contributes to SARS-Coronavirus Pathogenesis in Mice. G3 (Bethesda). 2017 Jun 7;7(6):1653-1663. doi: 10.1534/g3.117.041434.

**3. Systems biology based analysis of host-virus interactions.** In order to better understand the host response to both lethal and sublethal SARS-CoV infection I have used a systems biology approach to analyze transcriptomics and proteomics data from the lungs of infected mice. We used statistical analysis of differentially expressed genes to identify eigengenes and conserved signaling pathways with significant changes in expression between lethally infected mice and sublethally infected mice. This analysis identified extracellular matrix remodeling pathways, in particular the urokinase pathway, as being significantly

dysregulated following lethal SARS-CoV infection. Continuing analysis of this omics data has revealed pathogenic roles for both TNF and complement pathway signaling, highlighting well-known aspects of the immune response as potential targets for therapeutic treatment following coronavirus infection.

- Gralinski LE, Bankhead A, Jeng S, Menachery VD, Proll S, Belisle SE, Matzke M, Webb-Robertson BJ, Luna ML, Shukla AK, Ferris MT, Bolles M, Chang J, Aicher L, Waters KM, Smith RD, Metz TO, Law GL, Katze MG, McWeeney S, Baric RS. Mechanisms of severe acute respiratory syndrome coronavirus-induced acute lung injury. mBio. 2013 Aug 6;4(4). PMC3747576.
- Menachery VD, Josset L, **Gralinski LE**, Agnihothram S, Sova P, Carter VS, Yount BL, Graham RL, Baric RS, Katze MG. Cell Host Response to Infection with Novel Human Coronavirus EMC Predicts Potential Antivirals and Important Differences with SARS Coronavirus. MBio. 2013 Apr 30; 4(3). PMC3663187.
- Menachery VD, Eisfeld AJ, Josset L, Sims AC, Schaefer A, Proll S, Fan S, Li C, Neumann G, Tilton SC, Chang J, Gralinski LE, Long C, Green R, Matzke MM, Webb-Robertson BJ, Shukula AK, Burkett S, Metz TO, Pickles R, Smith RD, Waters KM, Katze MG, Kawaoka Y, Baric RS. Pathogenic influenza and coronaviruses utilize similar and contrasting approaches to control global interferon stimulated gene responses. mBio. 2014 May 20; 5(3): e1174-14. PMC4030454.
- McDermott JE, Mitchell HD, Gralinski LE, Eisfeld AJ, Josset L, Bankhead A 3rd, Neumann G, Tilton SC, Schäfer A, Li C, Fan S, McWeeney S, Baric RS, Katze MG, Waters KM. The effect of inhibition of PP1 and TNFα signaling on pathogenesis of SARS coronavirus. BMC Syst Biol. 2016 Sep 23;10(1):93.

**4. Viral genes and their role in infection and pathogenesis.** Viral genomes encode a variety of proteins that interact with host factors and modulate infection. My work has sought to identify the role of specific viral factors in infection and pathogenesis. My thesis work focused on the role of the MAV-1 E3gp11k protein in contributing to pathogenesis and I have continued to study the function of viral genes in relation to disease using coronaviruses. In particular, the accessory genes encoded by SARS-CoV and MERS-CoV are attractive targets for deletion in generating attenuated virus strains as potential vaccines.

- Sims AC, Tilton SC, Menachery VD, Gralinski LE, Schäfer A, Matzke MM, Webb-Robertson BJ, Chang J, Luna ML, Long CE, Shukla AK, Bankhead AR 3rd, Burkett SE, Zornetzer G, Tseng CT, Metz TO, Pickles R, McWeeney S, Smith RD, Katze MG, Waters KM, Baric RS. Release of severe acute respiratory syndrome coronavirus nuclear import block enhances host transcription in human lung cells. J Virol. 2013 Apr;87(7):3885-902. doi: 10.1128/JVI.02520-12.
- Menachery VD, Yount BL Jr, Josset L, **Gralinski LE**, Scobey T, Agnihothram S, Katze MG, Baric RS. Attenuation and restoration of severe acute respiratory syndrome coronavirus mutant lacking 2'-o-methyltransferase activity. J Virol. 2014 Apr;88(8):4251-64. doi: 10.1128/JVI.03571-13
- Menachery VD, Mitchell HD, Cockrell AS, Gralinski LE, Yount BL Jr, Graham RL, McAnarney ET, Douglas MG, Scobey T, Beall A, Dinnon K 3rd, Kocher JF, Hale AE, Stratton KG, Waters KM, Baric RS. MERS-CoV Accessory ORFs Play Key Role for Infection and Pathogenesis. MBio. 2017 Aug 22;8(4). pii: e00665-17. doi: 10.1128/mBio.00665-17.
- **Gralinski LE**, Sheahan TP, Morrison TE, Menachery VD, Jensen K, Leist S, Whitmore A, Heise MT, Baric RS. Complement activation contributes to SARS-Coronavirus pathogenesis. MBio. 2018 Oct 9;9(5). pii: e01753-18.

### Complete List of Published Work in NCBI MyBibliography:

https://www.ncbi.nlm.nih.gov/myncbi/1Vcz2CJWQmYAG/bibliography/public/

#### D. Additional Information: Research Support and/or Scholastic Performance

#### Active Research Support

U19 A1 Al100625 (PI Baric/Heise) September

September 2017 – July 2022

#### Systems Immunogenetics of Biodefense Pathogens in the Collaborative Cross, NIAID, NIH

In this proposal, we are utilizing the Collaborative Cross (CC), a novel panel of reproducible, recombinant inbred (RI) mouse lines to identify genes and gene interactions which regulate the induction, kinetics, and magnitude of the innate, inflammatory and adaptive arms of the immune response following virus infection. Specifically, we will develop novel modeling algorithms to predict and validate the causal relationships between natural genetic variation and host signaling networks, immune cell recruitment, and immune function. Role: Investigator

#### **Completed Research Support**

#### March 2014-February 2020

# U19 Al109761 CETR (PI: Lipkin) March 2014 Diagnostic and Prognostic Biomarkers for Viral Severe Lung Disease

The overall goal of this program is to develop new platform technologies that use functional genomics as diagnostic and prognostic indicators of severe end stage lung disease following virus infection of the lung. Role: Investigator

#### **BIOGRAPHICAL SKETCH**

Provide the following information for the Senior/key personnel and other significant contributors. Follow this format for each person. **DO NOT EXCEED FIVE PAGES.** 

NAME: Sheahan, Timothy Patrick

#### eRA COMMONS USER NAME (credential, e.g., agency login): tsheahan

POSITION TITLE: Assistant Professor

EDUCATION/TRAINING (Begin with baccalaureate or other initial professional education, such as nursing, include postdoctoral training and residency training if applicable. Add/delete rows as necessary.)

| INSTITUTION AND LOCATION                                                  | DEGREE<br>(if<br>applicable) | Completion<br>Date<br>MM/YYYY | FIELD OF STUDY                  |
|---------------------------------------------------------------------------|------------------------------|-------------------------------|---------------------------------|
| University of New Hampshire                                               | B.S.                         | 06/1999                       | Microbiology/Water<br>Resources |
| University of North Carolina at Chapel Hill<br>The Rockefeller University | Ph.D.<br>Postdoctoral        | 05/2008<br>03/2013            | Virology<br>Systems Virology    |

#### A. Personal Statement

I have over a fifteen years of experience performing translational research focused on evaluating antiviral therapeutics and elucidating virus and host factor targets for antiviral development. Through my academic and industrial training, I have acquired a broad skillset necessary to lead this program and meet our milestones. I gained extensive knowledge of coronavirus (CoV) molecular biology, pathogenesis, vaccinology, and animal model development within which to evaluate therapeutics through my graduate research at UNC Chapel Hill with Dr. Ralph S. Baric. The goals of my graduate research were to gain a better understand of the molecular mechanisms guiding CoV zoonotic emergence and to evaluate the efficacy of vaccines and antibodies against epidemic CoV and zoonotic CoV. During my graduate career I published extensively on zoonotic CoV and therapeutics (15 publications) and the skills gained executing these studies continue to be of use today. Under the guidance of Dr. Charles M. Rice at The Rockefeller University, my postdoctoral research focused on the creation of single cell systems within which to better understand the molecular mechanisms guiding hepatitis C virus (HCV) chronic infection. During my tenure at Rockefeller, I was awarded an NIH F32 fellowship through which I gained my first experience independently guiding milestone driven research. To carry out proposed grant aims, I developed a systems virology approach coupling primary human hepatocyte cultures and lasercapture microdissection facilitating the isolation and transcriptional profiling of HCV infected cells at a resolution approaching that of a single cell. This work was also featured on Dr. Vincent Racaniello's popular podcast "This Week in Virology." After my postdoctoral fellowship, I became an investigator at the Antiviral Discovery Performance Unit at GlaxoSmithKline (GSK) based in Research Triangle Park. At GSK, I was part of several programs focused on developing and evaluating host targeting small molecules as antivirals. Through this work, I gained expertise in whole genome siRNA screens and triage of hits, antiviral assay development, and design of in vivo efficacy studies. Importantly, I became fluent in the language of preclinical drug development through interactions with experts in drug metabolism, pharmacokinetics, drug safety and toxicology. I also led a three-way public private partnership between GSK, Perkin Elmer and the University of Wisconsin at Madison to develop in vivo imaging technology that facilitated the imaging of virus replication and pulmonary inflammation in live animals. Not only did this program result in a publication on in vivo imaging techniques for influenza virus, but I also gained expertise in managing research collaborations between academia and industry which continues to be of great value. In July of 2015, I became faculty at UNC Chapel Hill in the Department of Epidemiology focusing on broad-spectrum therapeutic approaches targeting CoV with the long-term goal of developing vaccines, therapeutic antibodies and small molecules to prevent future pandemics. Through a Partnership R01 (PI Sheahan/Baric) awarded in 2016, we have been working with Gilead Sciences and Vanderbilt School of Medicine to accelerate the preclinical development of the broadspectrum antiviral, remdesivir, to treat MERS-CoV and related CoVs. The publications resulting from this

program (see below) have in part facilitated the initiation of a clinical trial for remdesivir in China to treat nCoV-2019. My training and experience make me well suited to support this program to better understand coronavirus host range and pathogenesis.

## **B.** Positions and Honors

#### **Positions and Employment**

- 1999- Laboratory Technician, Harvard Gene Therapy Initiative, Harvard Medical School, Boston, MA. 2001
- 2001- Laboratory Technician, Tissue Engineering Laboratory of Joseph Vacanti. Massachusetts2003 General Hospital, Boston, MA.
- 2003- Graduate Student, Laboratory of Ralph S. Baric, University of North Carolina, Chapel Hill, NC.
- 2008 2008- Postdoctoral Fellow, Laboratory of Charles M. Rice, The Rockefeller University, NY, NY.
- 2014 Investigator, Antiviral Discovery Performance Unit, GlaxoSmithKline, RTP, NC.
- 2015
- 2015- Assistant Professor, Department of Epidemiology, University of North Carolina, Chapel Hill, NC.

#### Other Experience and Professional Memberships

- 2002- Member, American Society for Microbiology
- 2007- Member, American Society for Virology
- 2019- Member, International Society for Antiviral Research

#### <u>Honors</u>

- 1998 Gordon Byers Scholarship for an Outstanding Water Resources Student.
- 2002 Partners in Excellence Award, Massachusetts General Hospital.
- 2009 Ruth L. Kirschstein National Research Service Award (Postdoctoral Fellowship).
- 2015 Third Place Regional GSK Beautiful Biology Award. *"In vivo imaging: A new platform to accelerate drug discovery at the host/pathogen interface".*
- 2015 Second Place Global GSK Beautiful Biology Award. "In vivo imaging: A new platform to accelerate drug discovery at the host/pathogen interface".

#### C. Contributions to Science

- My early work focused on the molecular mechanisms guiding zoonotic CoV emergence and viral/host determinants of SARS-CoV pathogenesis. We elucidated mutations in the SARS-CoV required to increase pathogenesis in mice and shift zoonotic CoV host range to infect human cells. The mouse models created through these studies continue to be of use today as we evaluate new therapies targeting CoV. Moreover, these studies provided the technical foundation for synthetic genome design and recovery of recombinant zoonotic CoV, which has since been repeated multiple times by the Baric Lab.
  - a. Roberts A, Deming D, Paddock CD, Cheng A, Yount B, Vogel L, Herman BD, **Sheahan T**, Heise M, Genrich GL, Zaki SR, Baric R, Subbarao K. A mouse-adapted SARS-coronavirus causes disease and mortality in BALB/c mice. *PLoS Pathogens.* 2007 Jan;3(1):e5.
  - Sheahan T, Rockx B, Donaldson E, Sims A, Pickles R, Corti D, Baric R. Mechanisms of Zoonotic SARS-CoV Host Range Expansion in Human Airway Epithelium. *Journal of Virology*. 2008 Mar;82(5):2274-85.
  - c. **Sheahan T**, Rockx B, Donaldson E, Corti D, Baric R. Pathways of Cross Species Transmission of Synthetically Reconstructed Zoonotic SARS-CoV. *Journal of Virology.* 2008 Sep;82(17):8721-32.
  - d. **Sheahan T**, Morrison T, Funkhouser W, Akira S, Heise M, Baric R. MyD88 is required for protection from lethal infection with a mouse adapted SARS-CoV. *PLoS Pathogens*. 2008 Dec;4(12):e1000240.
- 2. Throughout my career, I have placed a special emphasis on pursuing and performing translational research, which is summarized in select publications below. My work on HCV in primary human hepatocytes demonstrated that specific interferon lambda alleles within hepatocytes were associated with permissiveness to infection corroborating phenotypes seen clinically. For the first time, these data showed

that genetic defects in hepatocytes likely guide the development of chronic HCV infection. More recently, I have been focusing on developing broad-spectrum antivirals for emerging coronavirus. We have published multiple high impact papers describing the preclinical development of the nucleoside analog, remdesivir, which are noted below. Together, these studies highlight my commitment to translational research and the development of therapeutics for emerging viral diseases.

- a. **Sheahan TP**, Imanaka N, Marukian S, Dorner M, Liu P, Ploss A, Rice CM. Interferon Lambda Alleles Predict Innate Antiviral Immune Responses and Hepatitis C Virus Permissiveness. *Cell Host and Microbe.* 2014 Feb 12;15(2):190-202.
- b. Sheahan TP, Sims AC, Graham RL, Menachery VD, Gralinski LE, Case JB, Leist SR, Pyrc K, Feng JY, Trantcheva I, Bannister R, Park Y, Babusis D, Clarke MO, Mackman RL, Spahn JE, Palmiotti CA, Siegel D, Ray AS, Cihlar T, Jordan R, Denison MR, Baric RS. Broad-spectrum antiviral GS-5734 inhibits both epidemic and zoonotic coronaviruses. Sci Transl Med. 2017 Jun 28;9(396).
- c. Brown AJ, Won JJ, Graham RL, Dinnon KH 3rd, Sims AC, Feng JY, Cihlar T, Denison MR, Baric RS, Sheahan TP. Broad spectrum antiviral remdesivir inhibits human endemic and zoonotic deltacoronaviruses with a highly divergent RNA dependent RNA polymerase. Antiviral Res. 2019 Jun 21;169:104541
- d. **Sheahan TP**, Sims AC, Leist SR, Schäfer A, Won J, Brown AJ, Montgomery SA, Hogg A, Babusis D, Clarke MO, Spahn JE, Bauer L, Sellers S, Porter D, Feng JY, Cihlar T, Jordan R, Denison MR, Baric RS. Comparative therapeutic efficacy of remdesivir and combination lopinavir, ritonavir, and interferon beta against MERS-CoV. Nat Commun. 2020 Jan 10;11(1):222.
- 3. New technologies facilitate advances in science by accelerating the pace of discovery and increasing observational resolution. The work below highlights how new technologies can refine and accelerate translational research. With in vivo bioluminescent imaging, virus replication can be visualized in live animals. When applied to drug efficacy studies, inhibition of virus replication can be observed instantaneously in a single animal over time thus eliminating the need for large cohorts and sacrifice of mice over time to measure virus replication. Antivirals often inhibit virus replication. Single molecule RNA fluorescence in situ hybridization (smRNA FISH) techniques facilitate the simultaneous quantitation of viral RNAs and cellular RNAs at the single cell level. When applied to drug development as in the publication below, this technique can be applied to define the stage of replication inhibited by an antiviral and help refine the mechanism of action. Lastly, we established readily translatable metrics like complete blood count at BSL3 for both SARS and MERS-CoV.
  - a. Tran V, Poole DS, Jeffery JJ, Sheahan TP, Creech D, Yevtodiyenko A, Peat AJ, Francis KP, You S, Mehle A. Multi-Modal Imaging with a Toolbox of Influenza A Reporter Viruses. Viruses. 2015 Oct 13;7(10):5319-27.
  - b. Ramanan V, Trehan K, Ong ML, Luna JM, Hoffmann HH, Espiritu C, Sheahan TP, Chandrasekar H, Schwartz RE, Christine KS, Rice CM, van Oudenaarden A, Bhatia SN. Viral genome imaging of hepatitis C virus to probe heterogeneous viral infection and responses to antiviral therapies. Virology. 2016 Apr 26;494:236-247. doi: 10.1016/j.virol.2016.04.020. PMID: 27128351
  - c. Leist SR, Jensen KL, Baric RS, **Sheahan TP**. Increasing the translation of mouse models of MERS coronavirus pathogenesis through kinetic hematological analysis. PLoS One. 2019 Jul 24;14(7):e0220126.

#### <u>Complete List of Published Work in NCBI MyBibliography:</u> http://www.ncbi.nlm.nih.gov/myncbi/browse/collection/40066608/?sort=date&direction=descending

### D. Additional Information: Research Support and/or Scholastic Performance

#### **Ongoing Research Support**

U19 AI142759 CETR (PI: Whitley) UAB/NIH/NIAID

03/01/19-02/28/24

### Antiviral Drug Discovery and Development Center

The specific aims of the proposal will identify small molecule inhibitors of CoV replication, define their mechanism of action, and determine their efficacy against SARS-CoV, MERS-CoV and across CoV families using in vivo mouse models of acute and persistent CoV disease. Role: Investigator

#### R01 Al131688-01 (PI: Rice)

03/15/17-02/281/22

Rockefeller/NIH

# Analysis of immunity, viral adaptation and pathogenesis in a new mouse model of HCV-related rodent hepacivirus infection

Mechanisms that contribute to the persistence of hepatotropic viruses, such as HCV, are not well understood. We have recently established the first immune-competent mouse model of an HCV-related virus. With this new model, we propose to systematically study immunity and host-virus interactions during a hepatotropic RNA virus infection in vivo. The specific aims of this proposal are to 1) characterize the innate and adaptive responses to NrHV infection in WT mice, 2) create new NrHV pathogenesis models through the adaptation of virus in WT and immune deficient mice and through the screening of CC mouse strains for increased susceptibility. Loci driving enhanced pathogenesis and resistance will be mapped, and 3) develop new models with mouse adapted virus to better model the effects of age, obesity and alcohol on the development of liver disease. Role: Subcontract PI

#### R01 Al132178-01 (MPI: Sheahan/Baric)

NIH

#### Broad-spectrum antiviral GS-5734 to treat MERS-CoV and related emerging CoV

In partnership with Gilead Sciences, we aim to accelerate the preclinical development of GS-5734 and promote IND licensure. We define the pharmacokinetics, pharmacodynamics, resistance profile, efficacy breadth and mechanism of action of GS-5734 against MERS-CoV and related emerging CoV.

08/09/17-07/31/22

03/01/18-02/28/23

#### R01AI108197-06 (MPI: Baric/Denison)

Vanderbilt/NIH

#### **Determinants of Coronavirus Fidelity in Replication and Pathogenesis**

To identify common and unique determinants of CoV nsp14-ExoN functions CoV replication, fidelity and IFN sensitivity across CoVs; To determine pathways of adaptation to loss of nsp14-ExoN activity in vitro and in vivo; and to define mechanisms of ExoN-regulated CoV sensitivity to the innate antiviral immune response. Role: Co-Investigator

U01AI149644 (PI: Baric) NIH

04/19/19-03/31/24

#### **Respiratory Virus Vaccine and Adjuvant Exploration**

Vaccination is one of the most effective public health measures for protecting against infectious disease, and the proposed studies will identify adjuvants and adjuvant combinations that safely elicit long lived protective immunity against emerging pathogens in at risk populations.

Role: Investigator

#### **BIOGRAPHICAL SKETCH**

Provide the following information for the Senior/key personnel and other significant contributors. Follow this format for each person. **DO NOT EXCEED FIVE PAGES.** 

#### NAME: Fang Li

#### eRA COMMONS USER NAME (credential, e.g., agency login): fangli

POSITION TITLE: Associate Professor with Tenure

EDUCATION/TRAINING (Begin with baccalaureate or other initial professional education, such as nursing, include postdoctoral training and residency training if applicable. Add/delete rows as necessary.)

| INSTITUTION AND LOCATION                                   | DEGREE<br>(if<br>applicable) | Completion<br>Date<br>MM/YYYY | FIELD OF STUDY                           |  |
|------------------------------------------------------------|------------------------------|-------------------------------|------------------------------------------|--|
| Beijing University, Beijing, China                         | B.S.                         | 07/1996                       | Biochemistry and<br>Molecular Biology    |  |
| Yale University, New Haven, CT                             | Ph.D.                        | 05/2002                       | Molecular Biophysics<br>and Biochemistry |  |
| Yale University, New Haven, CT                             | Postdoctoral                 | 06/2002 -<br>06/2003          | Structural Biology                       |  |
| Harvard Medical School, Children's Hospital,<br>Boston, MA | Postdoctoral                 | 07/2003 -<br>12/2006          | Structural Virology                      |  |

#### A. Personal Statement

I am a structural and molecular biologist, with a unique combination of technical skills in cutting-edge X-ray crystallography, cryo-electron microscopy, protein biochemistry, molecular virology, and computer design. Using these multidisciplinary skills, I study the molecular mechanisms of virus infections and cancer.

My main research interest is to understand how viruses infect host cells and transmit among host species. I am best known for pioneering work on the animal origins and cross-species transmissions of SARS and MERS coronaviruses. My group has determined many structures of coronavirus invasion proteins and discovered the molecular events that lead to coronavirus entry into host cells. My research has been one of the major driving forces in shaping up what we now know about receptor recognition and cell entry of coronaviruses. Moreover, we have developed structure-based strategies for viral vaccine designs and antibody developments. Our research provides foundational knowledge for the field of coronaviruses.

My second major area of research resides in the structural biology of cancer. My group has determined the structures of enzymes critical for tumor growth and invasion. An important new direction of my research is to identify new strategies to treat cancer.

My long-term goals are to (i) identify novel principles in virology that govern viral evolution, receptor recognition, cell entry, cross-species transmission and epidemics, (ii) understand the structure and function of proteins that are critical for virus infections and cancer, and (iii) develop novel therapy strategies to treat these human diseases.

- 1. Li, F., Li, W., Farzan, M., Harrison S.C. (2005) Structure of SARS coronavirus spike receptor-binding domain complexed with receptor. <u>Science</u>, 309, 1864-1868 (PMID: 16166518)
- Peng, G., Sun, D., Rajashankar, K., Qian, Z., Holmes, K., Li, F. (2011) Crystal structure of mouse coronavirus receptor-binding domain complexed with its murine receptor. <u>Proceedings of the National</u> <u>Academy of Sciences USA</u>, 108, 10696-10701 (PMID: 21670291; PMCID: PMC3127895)
- Chen, L., Lin, Y.L., Peng, G., Li, F. (2012) Structural basis for multifunctional roles of mammalian aminopeptidase N. <u>Proceedings of the National Academy of Sciences USA</u>, 109, 17966-17971 (PMID: 23071329; PMCID: PMC3497818)
- 4. Yang, Y., Du, L., Liu, C., Wang, L., Ma, C., Tang, J., Baric, R.S., Jiang, S., Li, F. (2014) Receptor usage and cell entry of bat coronavirus HKU4 provide insight into bat-to-human transmission of MERS

coronavirus. *Proceedings of the National Academy of Sciences USA*, 111, 12516-12521 (PMID: 25114257: PMCID: PMC4151778)

#### **B.** Positions and Honors

| 1996 – 2002  | Ph.D. Student, Department of Molecular Biophysics and Biochemistry, Yale University, (Advisor: Nobel laureate Dr. Thomas A. Steitz), New Haven, CT                                         |
|--------------|--------------------------------------------------------------------------------------------------------------------------------------------------------------------------------------------|
| 2002 – 2003  | Postdoctoral Fellow, Department of Molecular Biophysics and Biochemistry, Yale University, (Sponsor: Dr. Thomas A. Steitz), New Haven, CT                                                  |
| 2003 – 2006  | Postdoctoral Fellow, Department of Biological Chemistry and Molecular Pharmacology,<br>Harvard Medical School, Boston Children's Hospital (Sponsor: Dr. Stephen C.<br>Harrison) Boston, MA |
| 2007 – 2014  | Assistant Professor (tenure track), Department of Pharmacology, University of<br>Minnesota, Minneapolis, MN                                                                                |
| 2014 – 2017  | Associate Professor (with tenure), Department of Pharmacology, University of<br>Minnesota, Minneapolis, MN                                                                                 |
| 2017-present | Associate Professor (with tenure), Department of Veterinary and Biomedical Sciences,<br>University of Minnesota, Saint Paul, MN                                                            |

#### Professional Memberships

American Society for Virology – lifetime member American Society for Microbiology – full member American Crystallographic Association – full member American Society for Biochemistry and Molecular Biology – full member

#### C. Contributions to Science

- 1. <u>Animal origins and cross-species transmissions of SARS and MERS coronaviruses</u>: SARS coronavirus (SARS-CoV) and MERS coronaviruses (MERS-CoV) both originated from animals and transmitted to humans, causing serious threat to global health. One of the main goals of my research is to elucidate the molecular mechanisms by which emerging animal viruses transmit to humans. To this end, I study the structures and functions of coronavirus spike proteins, which guide coronavirus entry into host cells. I determined the crystal structures of the spike receptor-binding domains (RBDs) from different SARS-CoV strains complexed with their receptor from different host species. My research has revealed that receptor recognition serves as a critical barrier for cross-species transmissions of viruses and that a few RBD mutations allowed SARS-CoV. My research showed for the first time that cellular proteases from different host species serve as a barrier for cross-species transmissions of viruses and identified mutations in the protease cleavage sites in MERS-CoV spike protein that allowed MERS-CoV to transmit from animals to humans. Overall, my research has contributed critically to the knowledge about animal origins and cross-species transmissions of viruses, and has important implications on epidemic monitoring, prevention, and control.
  - a. Wan, Y., Shang, J., Graham, R., Baric, R.S., Li, F. (2020) Receptor recognition by novel coronavirus from Wuhan: an analysis based on decade-long structural studies of SARS. <u>Journal of</u> <u>Virology</u>, In Press
  - b. Li, F., Li, W., Farzan, M., Harrison S.C. (2005) Structure of SARS coronavirus spike receptorbinding domain complexed with receptor. <u>Science</u>, 309, 1864-1868 (PMID: 16166518)
  - Wu, K., Peng, G., Wilken, M., Geraghty, R., Li, F. (2012) Mechanisms of host receptor adaptation by severe acute respiratory syndrome coronavirus. *Journal of Biological Chemistry*, 287, 8904-8911 (PMID: 22291007; PMCID: PMC3308800)
  - Yang, Y., Du, L., Liu, C., Wang, L., Ma, C., Tang, J., Baric, R.S., Jiang, S., Li, F. (2014) Receptor usage and cell entry of bat coronavirus HKU4 provide insight into bat-to-human transmission of MERS coronavirus. *Proceedings of the National Academy of Sciences USA*, *111*, 12516-12521 (PMID: 25114257; PMCID: PMC4151778)

- 2. <u>Receptor recognition mechanisms of coronaviruses</u>: Coronaviruses recognize a variety of receptors, and display a complex receptor recognition pattern. Another major goal of my research is to elucidate the receptor recognition mechanisms of coronaviruses and to provide insights into how coronaviruses have evolved such a complex receptor recognition pattern. To this end, I have determined numerous crystal structures of coronavirus spike RBDs either alone or in complex with their respective receptor. My lab also identified the receptors for a number of coronaviruses. My research has shown that coronaviruses have undergone both divergent and convergent evolutions, resulting in (i) very different coronavirus RBDs recognizing a virus-binding hotspot on the same receptor, (ii) very similar coronavirus RBDs recognizing completely different receptors though subtle structural changes in their RBDs, and (iii) coronaviruses stealing a host protein and evolving it into viral RBD with novel receptor binding specificity. Overall, my research has established novel principles on the evolution and receptor recognition of viruses.
  - Wu, K., Li, W., Peng, G., Li, F. (2009) Crystal structure of NL63 respiratory coronavirus receptorbinding domain complexed with its human receptor. <u>Proceedings of the National Academy of</u> <u>Sciences USA</u>, 106, 19970-19974 (PMID: 19901337; PMCID: PMC2785276)
  - b. Peng, G., Sun, D., Rajashankar, K., Qian, Z., Holmes, K., Li, F. (2011) Crystal structure of mouse coronavirus receptor-binding domain complexed with its murine receptor. <u>Proceedings of the National Academy of Sciences USA</u>, 108, 10696-10701 (PMID: 21670291; PMCID: PMC3127895)
  - Chen, Y., Rajashankar, K.R., Yang, Y., Agnihothram, S.S., Liu, C., Lin, Y.L., Baric, R.S., Li, F. (2013) Crystal structure of the receptor-binding domain from newly emerged Middle East respiratory syndrome coronavirus. *Journal of Virology*, *87*, 10777-10783 (PMID: 23903833; PMCID: PMC3807420)
  - Shang, J., Zheng, Y., Yang, Y., Liu, C., Geng, Q., Luo, C., Zhang, W., Li, F. (2018) Cryo-EM structure of infectious bronchitis coronavirus spike protein reveals structural and functional evolution of coronavirus spike proteins. <u>PLOS Pathogens</u>, 14, e1007009 (PMID: 29684066; PMCID: PMC5933801)
- 3. <u>Cell entry mechanisms of coronaviruses</u>: For coronaviruses to enter host cells, their spike proteins must be proteolytically activated by host proteases and then undergo dramatic conformational changes. Using electron microscopy, I established distinct conformations of coronavirus spikes, corresponding to their conformations before and after cell entry, respectively. My lab has also determined high-resolution cryo-electron microscopic structures of coronavirus spikes. Moreover, my lab identified the specific proteases that activate the cell entry of coronaviruses, and the corresponding protease motifs in coronavirus spikes. Importantly, we showed for the first time that different activities of host protease serve as a critical barrier for the cross-species transmissions of viruses. Overall, my research has revealed how host proteases regulate viral entry, host range, tissue tropism, and pathogenesis.
  - Li, F., Berardi, M., Li, W., Farzan, M., Dormitzer, P.R., Harrison, S.C. (2006) Conformational states of the severe acute respiratory syndrome coronavirus spike protein ectodomain. *Journal of Virology*, 80, 6794-6800 (PMID: 16809285; PMCID: PMC1489032)
  - Liu, C., Tang, J., Ma, Y., Liang, X., Yang, Y., Peng, G., Qi, Q., Jiang, S., Li, J., Du, L., Li, F. (2015) Receptor usage and cell entry to porcine epidemic diarrhea coronavirus. *Journal of Virology*, 89, 6121-6125 (PMID: 25787280; PMCID: PMC4442452)
  - c. Yang, Y., Liu, C., Du, L., Jiang, S., Shi, Z., Baric, R.S., Li, F. (2015) Two mutations were critical for bat-to-human transmission of MERS coronavirus. <u>Journal of Virology</u>, 89, 9119-9123 (PMID: 26063432; PMCID: PMC4524054)
  - d. Shang, J., Zheng, Y., Yang, Y., Liu, C., Geng, Q., Tai, W., Du, L., Zhou, Y., Zhang, W., **Li, F**. (2018) Cryo-electron microscopic structure of porcine deltacoronavirus spike protein in the pre-fusion state. *Journal of Virology*, *92, e01556-17* (PMID: 29070693; PMCID: PMC5790952)
- 4. <u>Therapy strategies to control coronavirus infections</u>. Based on my research on the receptor recognition and cell entry mechanisms of coronaviruses, I seek novel strategies to control coronavirus infections. Two major approaches are being pursued: (i) development of neutralizing antibodies (both conventional antibodies and nanobodies) targeting coronavirus spike proteins; (ii) design of spike-protein-based subunit vaccines. Our collaborators and we have successfully developed antibodies and nanobodies that bind to coronavirus RBD with high affinity and specificity and neutralize coronavirus entry efficiently. Moreover, we have identified intrinsic limitations of viral subunit vaccines, and developed

strategies to overcome these limitations. Our goal is to extend our research on the structures and functions of coronavirus spikes to novel designs and developments of neutralizing antibodies and subunit vaccines against highly pathogenic coronaviruses as well as other viruses such as ZIKA virus.

- a. Du, L., Tai, W., Yang, Y., Zhao, G., Zhu, Q., Sun, S., Liu, C., Tao, X., Tseng, C., Perlman, S., Jiang, S., Zhou, Y., Li, F. (2016) Introduction of neutralizing immunogenicity index to the rational design of MERS coronavirus subunit vaccines. *Nature Communications*, *7*, 13473 (PMID: 27874853; PMCID: PMC5121417)
- b. Du, L., Zhao, G., Yang, Y., Qiu, H., Wang, L., Kou, Z., Tao, X., Yu, H., Sun, S., Tseng, K.C., Jiang. S., Li, F. \*, Zhou, Y. \* (\* co-correspondence) (2014) A conformation-dependent neutralizing monoclonal antibody specifically targeting receptor-binding domain in Middle East respiratory syndrome coronavirus spike protein. *Journal of Virology*, *88*, 7045-7053 (PMID: 24719424; PMCID: PMC4054355)
- c. Zhao, G., He, L., Sun, S., Qiu, H., Tai, W., Chen, J., Li, J., Chen, Y., Guo, Y., Wang, Y., Shang, J., Ji, K., Fan, R., Du, E., Jiang, S., Li, F., Du, L., Zhou, Y. (2018) A novel nanobody targeting Middle East Respiratory Syndrome Coronavirus (MERS-CoV) receptor-binding domain has potent cross-neutralizing activity and protective efficacy against MERS-CoV. *Journal of Virology*, *92*, e00116-18 (PMID: 29669833; PMCID: PMC6146697)
- d. Tai, W., Chen, J., Zhao, G., Geng, Q., He, L., Chen, Y., Zhou, Y., **Li, F.**\*, Du, L.\* (\* cocorrespondence) (2019) Rational design of Zika virus subunit vaccine with enhanced efficacy. *Journal of Virology*, 93, e02187-18 (PMID: 31189716; PMCID: PMC6146697)
- 5. <u>Multifunctional roles of proteases in cancer growth and cancer treatment</u>: Human cell-surface aminopeptidases cleave residues from the N-terminus of proteins, and play multifunctional roles in cancer growth. My lab has determined the crystal structures of two such enzymes, aminopeptidase N (APN) and aminopeptidase A (APA). My research on APN elucidated the detailed catalytic mechanism of APN, demonstrated the unique structural features of APN that allow many of its ligands to access its enzymatic site, and revealed a unified mechanism for the APN-based tumor cell motility and tumor-homing therapy. Overall, my research explores the structural and molecular mechanisms of cancer growth and seeks treatment of cancer based on these mechanisms.
  - Chen, L., Lin, Y.L., Peng, G., Li, F. (2012) Structural basis for multifunctional roles of mammalian aminopeptidase N. *Proceedings of the National Academy of Sciences USA*, *109*, 17966-17971 (PMID: 23071329; PMCID: PMC3497818)
  - Yang, Y., Liu, C., Lin, Y.L., Li F. (2013) Structural insights into central hypertension regulation by human aminopeptidase A. *Journal of Biological Chemistry*, 288, 25638-25645 (PMID: 23888046; PMCID: PMC3757224)
  - c. Liu, C., Yang, Y., Chen, L., Lin, Y.L., **Li, F.** (2014) A unified mechanism for aminopeptidase Nbased tumor cell motility and tumor-homing therapy. *Journal of Biological Chemistry*, *289*, 34520-34529 (PMID: 25359769; PMCID: PMC4263860)
  - d. Joshi, S., Chen, L., Winter, M., Lin, Y.L., Yang, Y., Shapovalova, M., Smith, P., Liu, C., Li, F. \*, LeBeau, A. \* (\* co-correspondence) (2017) The rational design of therapeutic peptides for aminopeptidase N using a substrate-based approach. *Scientific Reports, 7,* 1424 (PMID: 28465619; PMCID: PMC5431086)

#### **Complete List of Published Work:**

https://www.ncbi.nlm.nih.gov/sites/myncbi/collections/bibliography/48338253/

#### D. Additional Information: Research Support and/or Scholastic Performance

#### <u>Active</u>

National Institutes of Health (allergy and infectious diseases) 2R01AI089728 (competitively renewed in 2016) **Receptor Recognition and Cell Entry of Coronaviruses** Role: Principal Investigator 06/7/2016 - 05/31/2021

Goal: This research investigates the molecular and structural mechanisms for the receptor recognition and cell entry of coronaviruses. It explores novel principles governing viral evolution, receptor recognition, cell entry, host ranges, cross-species infections, and tissue tropisms. These studies are critical for evaluating the emerging disease potentials of coronaviruses and for preventing, controlling and treating the spread of coronaviruses in humans or other animals.

National Institutes of Health (allergy and infectious diseases) R01AI110700

Role: Co-Principal Investigator (The other Co-PI: Ralph Baric, University of North Carolina) Mechanisms of MERS-CoV Entry, Cross-species Transmission and Pathogenesis

Goal: This research investigates genetic pathways regulating MERS coronavirus cross species transmission and receptor homolog usage, establishes robust animal models of human disease, and discovers critical reagents for therapeutic and vaccine testing.

National Institutes of Health (allergy and infectious diseases) R01AI139092

#### Structure-based design of coronavirus subunit vaccines

Role: Co-Investigator (PI: Lanying Du, New York Blood Center)

Goal: This research establishes that artificially exposed unfavorable epitopes on viral subunit vaccines pose a severe intrinsic limitation to viral subunit vaccine designs. It further develops novel structure-based approaches to overcome this limitation in vaccine design. It produces highly effective subunit vaccines to combat the infections of highly pathogenic coronaviruses such as MERS and SARS coronaviruses, and also has implications for subunit vaccine design against other life-threatening viruses.

National Institutes of Health (cancer)

R01CA245922

#### Cyclic peptide protease inhibitors for the treatment of prostate cancer

Role: Co-Investigator (PI: Aaron LeBeau, University of Minnesota)

Goal: This research is to develop clinically relevant therapeutics by targeting a cell surface protease overexpressed in aggressive variant prostate carcinoma with novel cyclic peptides. This approach has significant clinical potential to result in an effective treatment modality for a form of prostate cancer that is incurable.

University of Minnesota

Academic Investment Research Program

#### Bioengineering conformation-stabilized HIV-1 Env immunogens

Role: Co-Investigator (PI: Alon Herschhorn, University of Minnesota)

Goal: This research builds a new collaborative platform for the development of a conformation-defined HIV Envelope protein vaccine.

#### **Completed**

National Institutes of Health R01Al089728 Role: Principal Investigator

Receptor recognition mechanisms of coronaviruses

Goal: This research investigates how coronaviruses recognize their receptors and how they interact with receptors from different hosts. It explores novel principles governing viral evolution, virus-receptor interactions, viral host ranges and cross-species infections, and may lead to new approaches in the prevention and treatment of coronavirus infections in humans and other animals.

10/01/2019-9/30/2022

01/01/2020 - 12/31/2025

05/15/2010 - 04/30/2015

05/21/2018 - 04/30/2023

04/1/2015 - 03/31/2020

#### **RESEARCH & RELATED BUDGET - SECTION A & B, BUDGET PERIOD 1**

\* ORGANIZATIONAL DUNS: 608195277

\* Budget Type: 

Project O Subaward/Consortium

Enter name of Organization: The University of North Carolina at Chapel Hill

|                                         |                                                                                                        |                                                | * Start Date             | e: 12-01-2020 | * End Date: 11  | -30-2021    | Budget F         | Period: 1       |             |                                                    |                                              |                                                    |
|-----------------------------------------|--------------------------------------------------------------------------------------------------------|------------------------------------------------|--------------------------|---------------|-----------------|-------------|------------------|-----------------|-------------|----------------------------------------------------|----------------------------------------------|----------------------------------------------------|
| A. Senior/Key                           | y Person                                                                                               |                                                |                          |               |                 |             |                  |                 |             |                                                    |                                              |                                                    |
| Prefix                                  | * First Name                                                                                           | Middle Name                                    | * Last Name              | Suffix        | * Project Role  | Base Salary | Cal.             | Acad.           | Sum.        | * Requested                                        | * Fringe                                     | * Funds Requested (\$)                             |
|                                         |                                                                                                        |                                                |                          |               |                 | (\$)        | Months           | Months          | Months      | Salary (\$)                                        | Benefits (\$)                                |                                                    |
| 1.                                      | Ralph                                                                                                  | S                                              | Baric                    |               | PD/PI           | 197,300.00  | 1.2              |                 |             | 19,730.00                                          | 5,536.00                                     | 25,266.00                                          |
| 2.                                      | Lisa                                                                                                   | E                                              | Gralinski                |               | Co-Investigator | 88,404.00   | 1.8              |                 |             | 13,261.00                                          | 4,243.00                                     | 17,504.00                                          |
| 3.                                      | Timothy                                                                                                | Patrick                                        | Sheahan                  |               | Co-Investigator | 93,989.00   | 1.8              |                 |             | 14,098.00                                          | 4,451.00                                     | 18,549.00                                          |
| Total Funds F                           | Requested for a                                                                                        | II Senior Key Perso                            | ons in the attached file |               |                 |             |                  |                 |             |                                                    |                                              |                                                    |
| Additional Senior Key Persons:          |                                                                                                        | File Name:                                     |                          |               | Mime Type:      |             |                  |                 | Total Senio | or/Key Person                                      | 61,319.00                                    |                                                    |
| B. Other Pers                           | sonnel                                                                                                 |                                                |                          |               |                 |             |                  |                 |             |                                                    |                                              |                                                    |
| B. Other Pers<br>* Number of            |                                                                                                        |                                                | * Project R              | ole           |                 |             | Cal.             | Acad.           | Sum.        | * Requested                                        | * Fringe                                     | * Funds Requested                                  |
|                                         |                                                                                                        |                                                | * Project R              | ole           |                 |             |                  | Acad.<br>Months |             | * Requested<br>Salary (\$)                         | * Fringe<br>Benefits                         | * Funds Requested<br>(\$)                          |
| * Number of                             |                                                                                                        | Associates                                     | * Project R              | ole           |                 |             |                  |                 |             | -                                                  | Benefits                                     | (\$)                                               |
| * Number of                             | Post Doctoral A<br>Graduate Stud                                                                       | ents                                           | * Project R              | ole           |                 |             | Months           |                 |             | Salary (\$)                                        | Benefits                                     | (\$)                                               |
| * Number of                             | Post Doctoral A<br>Graduate Stud<br>Undergraduate                                                      | ents<br>Students                               | * Project R              | ole           |                 |             | Months           |                 |             | Salary (\$)                                        | Benefits                                     | (\$)                                               |
| * Number of                             | Post Doctoral A<br>Graduate Stud<br>Undergraduate<br>Secretarial/Cle                                   | ents<br>Students<br>rical                      | * Project R              | ole           |                 |             | Months<br>6      |                 |             | Salary (\$)<br>26,502.00                           | <b>Benefits</b><br>4,683.00                  | <b>(\$)</b><br>31,185.00                           |
| * Number of                             | Post Doctoral A<br>Graduate Stud<br>Undergraduate<br>Secretarial/Cle<br>Research Spec                  | ents<br>Students<br>rical<br>cialis            | * Project R              | ole           |                 |             | Months<br>6<br>3 |                 |             | Salary (\$)<br>26,502.00<br>21,503.00              | Benefits<br>4,683.00<br>6,923.00             | <b>(\$)</b><br>31,185.00<br>28,426.00              |
| * Number of<br>Personnel<br>1<br>1<br>1 | Post Doctoral A<br>Graduate Stud<br>Undergraduate<br>Secretarial/Cle<br>Research Spec<br>Research Tech | ents<br>Students<br>rical<br>cialis<br>unician | * Project R              | ole           |                 |             | Months<br>6      |                 |             | Salary (\$)<br>26,502.00<br>21,503.00<br>23,320.00 | Benefits<br>4,683.00<br>6,923.00<br>8,951.00 | <b>(\$)</b><br>31,185.00<br>28,426.00<br>32,271.00 |
| * Number of                             | Post Doctoral A<br>Graduate Stud<br>Undergraduate<br>Secretarial/Cle<br>Research Spec<br>Research Tech | ents<br>Students<br>rical<br>cialis            | * Project R              | ole           |                 |             | Months<br>6<br>3 |                 |             | Salary (\$)<br>26,502.00<br>21,503.00<br>23,320.00 | Benefits<br>4,683.00<br>6,923.00             | <b>(\$)</b><br>31,185.00<br>28,426.00<br>32,271.00 |

RESEARCH & RELATED Budget {A-B} (Funds Requested)

#### **RESEARCH & RELATED BUDGET - SECTION C, D, & E, BUDGET PERIOD 1**

\* ORGANIZATIONAL DUNS: 608195277

\* Budget Type: 
• Project 
• Subaward/Consortium

Enter name of Organization: The University of North Carolina at Chapel Hill

|                                                               | * Start Date: 12-01-2020       | * End Date: 11-30-2 | 021 Budget Period: 1             |                        |
|---------------------------------------------------------------|--------------------------------|---------------------|----------------------------------|------------------------|
| C. Equipment Description                                      |                                |                     |                                  |                        |
| List items and dollar amount for                              | r each item exceeding \$5,000  |                     |                                  |                        |
|                                                               | Equipme                        | ent Item            |                                  | * Funds Requested (\$) |
| 1. CO2 incubator                                              |                                |                     |                                  | 6,500.00               |
| Total funds requested for all eq                              | uipment listed in the attached | d file              |                                  |                        |
|                                                               |                                |                     | Total Equipmen                   | t 6,500.00             |
| Additional Equipment:                                         | File Name:                     |                     | Mime Type:                       |                        |
|                                                               |                                |                     |                                  |                        |
| D. Travel                                                     |                                |                     |                                  | Funds Requested (\$)   |
| 1. Domestic Travel Costs (Incl. Ca<br>2. Foreign Travel Costs | anada, Mexico, and U.S. Posses | ssions)             |                                  | 4,500.00               |
|                                                               |                                |                     | Total Travel Cos                 | t 4,500.00             |
|                                                               |                                |                     |                                  |                        |
| E. Participant/Trainee Support C                              | Costs                          |                     |                                  | Funds Requested (\$)   |
| 1. Tuition/Fees/Health Insurance                              |                                |                     |                                  |                        |
| 2. Stipends                                                   |                                |                     |                                  |                        |
| 3. Travel                                                     |                                |                     |                                  |                        |
| 4. Subsistence<br>5. Other:                                   |                                |                     |                                  |                        |
| Number of Participants/Traine                                 | es                             | Total P             | articipant/Trainee Support Costs | 0.00                   |

RESEARCH & RELATED Budget {C-E} (Funds Requested)

\* ORGANIZATIONAL DUNS: 608195277

\* Budget Type: 

Project O Subaward/Consortium

Enter name of Organization: The University of North Carolina at Chapel Hill

| * (                                                                                                                                                                       | Start Date: 12-01-2020       | * End Date: 11-30-2021 B         | udget Period: 1                    |                                 |
|---------------------------------------------------------------------------------------------------------------------------------------------------------------------------|------------------------------|----------------------------------|------------------------------------|---------------------------------|
| F. Other Direct Costs                                                                                                                                                     |                              |                                  |                                    | Funds Requested (\$)            |
| <ol> <li>Materials and Supplies</li> <li>Publication Costs</li> <li>Consultant Services</li> <li>ADD/Computer Services</li> </ol>                                         |                              |                                  |                                    | 79,168.00                       |
| <ol> <li>ADP/Computer Services</li> <li>Subawards/Consortium/Contractual C</li> <li>Equipment or Facility Rental/User Fer</li> <li>Alterations and Renovations</li> </ol> |                              |                                  |                                    | 378,327.00                      |
|                                                                                                                                                                           |                              |                                  | Total Other Direct Costs           | 457,495.00                      |
| G. Direct Costs                                                                                                                                                           |                              |                                  |                                    | Funds Requested (\$)            |
|                                                                                                                                                                           |                              |                                  | Total Direct Costs (A thru F)      | 621,696.00                      |
| H. Indirect Costs                                                                                                                                                         |                              |                                  |                                    |                                 |
| Indirect Cost                                                                                                                                                             | Туре                         | Indirect Cost Rate (%)           | Indirect Cost Base (\$)            | * Funds Requested (\$)          |
| 1. Organized Research_On Campus                                                                                                                                           |                              | 55.5                             | 261,869.00<br>Total Indirect Costs | 145,337.00<br><b>145,337.00</b> |
| Cognizant Federal Agency                                                                                                                                                  | DF                           | HHS, Darryl Mayes, 202-401-2808  |                                    |                                 |
| (Agency Name, POC Name, and POC F                                                                                                                                         | <sup>&gt;</sup> hone Number) |                                  |                                    |                                 |
| I. Total Direct and Indirect Costs                                                                                                                                        |                              |                                  |                                    | Funds Requested (\$)            |
|                                                                                                                                                                           |                              | Total Direct and Indirec         | ct Institutional Costs (G + H)     | 767,033.00                      |
| J. Fee                                                                                                                                                                    |                              |                                  |                                    | Funds Requested (\$)            |
|                                                                                                                                                                           |                              |                                  |                                    |                                 |
| K. Total Costs and Fee                                                                                                                                                    |                              |                                  |                                    | Funds Requested (\$)            |
|                                                                                                                                                                           |                              |                                  | Total Costs and Fee (I + J)        | 767,033.00                      |
| L. * Budget Justification                                                                                                                                                 | File Name:                   |                                  | Mime Type: application/pdf         |                                 |
|                                                                                                                                                                           | UNC_Budget                   | t_Justification_RV1043823702.pdf |                                    |                                 |
|                                                                                                                                                                           | (Only attach o               | one file.)                       |                                    |                                 |

\* ORGANIZATIONAL DUNS: 608195277

\* Budget Type: 

Project O Subaward/Consortium

Enter name of Organization: The University of North Carolina at Chapel Hill

|                              |                                                                                                        |                                      | * Start Date             | <b>:</b> 12-01-2021 | * End Date: 11  | -30-2022    | Budget F         | Period: 2 |        |                                                           |                                  |                                                    |
|------------------------------|--------------------------------------------------------------------------------------------------------|--------------------------------------|--------------------------|---------------------|-----------------|-------------|------------------|-----------|--------|-----------------------------------------------------------|----------------------------------|----------------------------------------------------|
| A. Senior/Key                | y Person                                                                                               |                                      |                          |                     |                 |             |                  |           |        |                                                           |                                  |                                                    |
| Prefix                       | * First Name                                                                                           | Middle Name                          | * Last Name              | Suffix              | * Project Role  | Base Salary | Cal.             | Acad.     | Sum.   | * Requested                                               | * Fringe                         | * Funds Requested (\$)                             |
|                              |                                                                                                        |                                      |                          |                     |                 | (\$)        | Months           | Months    | Months | Salary (\$)                                               | Benefits (\$)                    |                                                    |
| 1.                           | Ralph                                                                                                  | S                                    | Baric                    |                     | PD/PI           | 197,300.00  | 1.2              |           |        | 19,730.00                                                 | 5,536.00                         | 25,266.00                                          |
| 2.                           | Lisa                                                                                                   | E                                    | Gralinski                |                     | Co-Investigator | 88,404.00   | 1.8              |           |        | 13,261.00                                                 | 4,243.00                         | 17,504.00                                          |
| 3.                           | Timothy                                                                                                | Patrick                              | Sheahan                  |                     | Co-Investigator | 93,989.00   | 1.8              |           |        | 14,098.00                                                 | 4,451.00                         | 18,549.00                                          |
| Total Funds F                | Requested for a                                                                                        | all Senior Key Perso                 | ons in the attached file |                     |                 |             |                  |           |        |                                                           |                                  |                                                    |
| Additional Se                | enior Key Perso                                                                                        | ons:                                 | File Name:               |                     | 1               | Mime Type:  |                  |           |        | Total Senio                                               | or/Key Person                    | 61,319.00                                          |
| B. Other Pers                | sonnel                                                                                                 |                                      |                          |                     |                 |             |                  |           |        |                                                           |                                  |                                                    |
| B. Other Pers<br>* Number of |                                                                                                        |                                      | * Project R              | ole                 |                 |             | Cal.             | Acad.     | Sum.   | * Requested                                               | * Fringe                         | * Funds Requested                                  |
|                              |                                                                                                        |                                      | * Project R              | ole                 |                 |             |                  | Acad.     |        | -                                                         | * Fringe<br>Benefits             | * Funds Requested<br>(\$)                          |
| * Number of                  |                                                                                                        | Associates                           | * Project R              | ole                 |                 |             |                  |           |        | -                                                         | Benefits                         | (\$)                                               |
| * Number of                  | Post Doctoral A<br>Graduate Stud                                                                       | ents                                 | * Project R              | ole                 |                 |             | Months           |           |        | Salary (\$)                                               | Benefits                         | (\$)                                               |
| * Number of                  | Post Doctoral A<br>Graduate Stud<br>Undergraduate                                                      | ents<br>Students                     | * Project R              | ole                 |                 |             | Months           |           |        | Salary (\$)                                               | Benefits                         | (\$)                                               |
| * Number of                  | Post Doctoral A<br>Graduate Stud<br>Undergraduate<br>Secretarial/Cle                                   | ents<br>Students<br>rical            | * Project R              | ole                 |                 |             | Months<br>6      |           |        | Salary (\$)<br>26,502.00                                  | <b>Benefits</b><br>4,683.00      | <b>(\$)</b><br>31,185.00                           |
| * Number of                  | Post Doctoral A<br>Graduate Stud<br>Undergraduate<br>Secretarial/Cle<br>Research Spec                  | ents<br>Students<br>rical<br>cialist | * Project R              | ole                 |                 |             | Months<br>6<br>3 |           |        | <b>Salary (\$)</b><br>26,502.00<br>21,503.00              | Benefits<br>4,683.00<br>6,923.00 | <b>(\$)</b><br>31,185.00<br>28,426.00              |
| * Number of                  | Post Doctoral A<br>Graduate Stud<br>Undergraduate<br>Secretarial/Cle                                   | ents<br>Students<br>rical<br>cialist | * Project R              | ole                 |                 |             | Months<br>6      |           |        | Salary (\$)<br>26,502.00                                  | Benefits<br>4,683.00<br>6,923.00 | <b>(\$)</b><br>31,185.00<br>28,426.00              |
| * Number of                  | Post Doctoral A<br>Graduate Stud<br>Undergraduate<br>Secretarial/Cle<br>Research Spec<br>Research Tech | ents<br>Students<br>rical<br>cialist | * Project R              | ole                 |                 |             | Months<br>6<br>3 |           |        | <b>Salary (\$)</b><br>26,502.00<br>21,503.00<br>23,320.00 | Benefits<br>4,683.00<br>6,923.00 | <b>(\$)</b><br>31,185.00<br>28,426.00<br>32,271.00 |

\* ORGANIZATIONAL DUNS: 608195277

\* Budget Type: 
• Project 
• Subaward/Consortium

Enter name of Organization: The University of North Carolina at Chapel Hill

|                                                              | * Start Date: 12-01-2021        | * End Date: 11-30-2022 | Budget Period: 2            |                        |
|--------------------------------------------------------------|---------------------------------|------------------------|-----------------------------|------------------------|
| C. Equipment Description                                     |                                 |                        |                             |                        |
| List items and dollar amount for                             | or each item exceeding \$5,000  |                        |                             |                        |
|                                                              | Equipme                         | ent Item               |                             | * Funds Requested (\$) |
| Total funds requested for all e                              | quipment listed in the attached | file                   |                             |                        |
|                                                              |                                 |                        | Total Equipmer              | it                     |
| Additional Equipment:                                        | File Name:                      |                        | Mime Type:                  |                        |
| r                                                            |                                 |                        |                             |                        |
| D. Travel                                                    |                                 |                        |                             | Funds Requested (\$)   |
| 1. Domestic Travel Costs (Incl. C<br>2. Foreign Travel Costs | Canada, Mexico, and U.S. Posses | ssions)                |                             | 4,500.00               |
| Ĵ                                                            |                                 |                        | Total Travel Cos            | st 4,500.00            |
| E. Participant/Trainee Support                               | Costs                           |                        |                             | Funds Requested (\$)   |
| 1. Tuition/Fees/Health Insurance                             |                                 |                        |                             |                        |
| 2. Stipends                                                  |                                 |                        |                             |                        |
| <ol> <li>Travel</li> <li>Subsistence</li> </ol>              |                                 |                        |                             |                        |
| 5. Other:                                                    |                                 |                        |                             |                        |
| Number of Participants/Train                                 | ees                             | Total Partic           | ipant/Trainee Support Costs | 0.00                   |
| RESEARCH & RELATED Budget                                    | t {C-E} (Funds Requested)       |                        |                             |                        |

\* ORGANIZATIONAL DUNS: 608195277

\* Budget Type: 

Project O Subaward/Consortium

Enter name of Organization: The University of North Carolina at Chapel Hill

| * St                                                                                                                                                                        | tart Date: 12-01-2021 | * End Date: 11-30-2022 B         | Budget Period: 2                   |                        |
|-----------------------------------------------------------------------------------------------------------------------------------------------------------------------------|-----------------------|----------------------------------|------------------------------------|------------------------|
| F. Other Direct Costs                                                                                                                                                       |                       |                                  |                                    | Funds Requested (\$)   |
| 1. Materials and Supplies<br>2. Publication Costs<br>3. Consultant Services<br>4. ADP/Computer Services                                                                     |                       |                                  |                                    | 79,168.00              |
| <ol> <li>ADP/Computer Services</li> <li>Subawards/Consortium/Contractual Co</li> <li>Equipment or Facility Rental/User Fees</li> <li>Alterations and Renovations</li> </ol> |                       |                                  |                                    | 379,750.00             |
|                                                                                                                                                                             |                       |                                  | Total Other Direct Costs           | 458,918.00             |
| G. Direct Costs                                                                                                                                                             |                       |                                  |                                    | Funds Requested (\$)   |
|                                                                                                                                                                             |                       |                                  | Total Direct Costs (A thru F)      | 616,619.00             |
| H. Indirect Costs                                                                                                                                                           |                       |                                  |                                    |                        |
| Indirect Cost Ty                                                                                                                                                            | /pe                   | Indirect Cost Rate (%)           | Indirect Cost Base (\$)            | * Funds Requested (\$) |
| 1. Organized Research_On Campus                                                                                                                                             |                       | 55.5                             | 236,869.00<br>Total Indirect Costs | 131,462.00             |
| Cognizant Federal Agency                                                                                                                                                    | DF                    | HHS, Darryl Mayes, 202-401-2808  |                                    |                        |
| (Agency Name, POC Name, and POC Ph                                                                                                                                          | ione Number)          |                                  |                                    |                        |
| I. Total Direct and Indirect Costs                                                                                                                                          |                       |                                  |                                    | Funds Requested (\$)   |
|                                                                                                                                                                             |                       | Total Direct and Indirec         | ct Institutional Costs (G + H)     | 748,081.00             |
| J. Fee                                                                                                                                                                      |                       |                                  |                                    | Funds Requested (\$)   |
|                                                                                                                                                                             |                       |                                  |                                    |                        |
| K. Total Costs and Fee                                                                                                                                                      |                       |                                  |                                    | Funds Requested (\$)   |
|                                                                                                                                                                             |                       |                                  | Total Costs and Fee (I + J)        | 748,081.00             |
| L. * Budget Justification                                                                                                                                                   | File Name:            |                                  | Mime Type: application/pdf         |                        |
|                                                                                                                                                                             | UNC_Budgef            | t_Justification_RV1043823702.pdf |                                    |                        |
|                                                                                                                                                                             | (Only attach o        | one file.)                       |                                    |                        |

\* ORGANIZATIONAL DUNS: 608195277

\* Budget Type: 

Project O Subaward/Consortium

Enter name of Organization: The University of North Carolina at Chapel Hill

|                              |                                                                                                        |                                        | * Start Date             | e: 12-01-2022 | * End Date: 11  | -30-2023    | Budget F         | Period: 3 |        |                                                    |                                  |                                                    |
|------------------------------|--------------------------------------------------------------------------------------------------------|----------------------------------------|--------------------------|---------------|-----------------|-------------|------------------|-----------|--------|----------------------------------------------------|----------------------------------|----------------------------------------------------|
| A. Senior/Key                | y Person                                                                                               |                                        |                          |               |                 |             |                  |           |        |                                                    |                                  |                                                    |
| Prefix                       | * First Name                                                                                           | Middle Name                            | * Last Name              | Suffix        | * Project Role  | Base Salary | Cal.             | Acad.     | Sum.   | * Requested                                        | * Fringe                         | * Funds Requested (\$)                             |
|                              |                                                                                                        |                                        |                          |               |                 | (\$)        | Months           | Months    | Months | Salary (\$)                                        | Benefits (\$)                    |                                                    |
| 1.                           | Ralph                                                                                                  | S                                      | Baric                    |               | PD/PI           | 197,300.00  | 1.2              |           |        | 19,730.00                                          | 5,536.00                         | 25,266.00                                          |
| 2.                           | Lisa                                                                                                   | E                                      | Gralinski                |               | Co-Investigator | 88,404.00   | 1.8              |           |        | 13,261.00                                          | 4,243.00                         | 17,504.00                                          |
| 3.                           | Timothy                                                                                                | Patrick                                | Sheahan                  |               | Co-Investigator | 93,989.00   | 1.8              |           |        | 14,098.00                                          | 4,451.00                         | 18,549.00                                          |
| Total Funds F                | Requested for a                                                                                        | all Senior Key Perso                   | ons in the attached file |               |                 |             |                  |           |        |                                                    |                                  |                                                    |
| Additional Se                | enior Key Perso                                                                                        | ons:                                   | File Name:               |               | 1               | Mime Type:  |                  |           |        | Total Senio                                        | or/Key Person                    | 61,319.00                                          |
| B. Other Pers                | sonnel                                                                                                 |                                        |                          |               |                 |             |                  |           |        |                                                    |                                  |                                                    |
| B. Other Pers<br>* Number of |                                                                                                        |                                        | * Project R              | ole           |                 |             | Cal.             | Acad.     | Sum.   | * Requested                                        | * Fringe                         | * Funds Requested                                  |
|                              |                                                                                                        |                                        | * Project R              | ole           |                 |             |                  | Acad.     |        | * Requested<br>Salary (\$)                         | * Fringe<br>Benefits             | * Funds Requested<br>(\$)                          |
| * Number of                  |                                                                                                        | Associates                             | * Project R              | ole           |                 |             |                  |           |        | -                                                  | Benefits                         | (\$)                                               |
| * Number of                  | Post Doctoral A<br>Graduate Stud                                                                       | ents                                   | * Project R              | ole           |                 |             | Months           |           |        | Salary (\$)                                        | Benefits                         | (\$)                                               |
| * Number of                  | Post Doctoral A<br>Graduate Stud<br>Undergraduate                                                      | ents<br>Students                       | * Project R              | ole           |                 |             | Months           |           |        | Salary (\$)                                        | Benefits                         | (\$)                                               |
| * Number of                  | Post Doctoral A<br>Graduate Stud<br>Undergraduate<br>Secretarial/Cle                                   | ents<br>Students<br>rical              | * Project R              | ole           |                 |             | Months<br>6      |           |        | Salary (\$)<br>26,502.00                           | <b>Benefits</b><br>4,683.00      | <b>(\$)</b><br>31,185.00                           |
| * Number of                  | Post Doctoral A<br>Graduate Stud<br>Undergraduate<br>Secretarial/Cle<br>Research Spec                  | ents<br>9 Students<br>rical<br>cialist | * Project R              | ole           |                 |             | Months<br>6<br>3 |           |        | Salary (\$)<br>26,502.00<br>21,503.00              | Benefits<br>4,683.00<br>6,923.00 | <b>(\$)</b><br>31,185.00<br>28,426.00              |
| * Number of                  | Post Doctoral A<br>Graduate Stud<br>Undergraduate<br>Secretarial/Cle                                   | ents<br>9 Students<br>rical<br>cialist | * Project R              | ole           |                 |             | Months<br>6      |           |        | Salary (\$)<br>26,502.00                           | Benefits<br>4,683.00<br>6,923.00 | <b>(\$)</b><br>31,185.00<br>28,426.00              |
| * Number of                  | Post Doctoral A<br>Graduate Stud<br>Undergraduate<br>Secretarial/Cle<br>Research Spec<br>Research Tech | ents<br>9 Students<br>rical<br>cialist | * Project R              | ole           |                 |             | Months<br>6<br>3 |           |        | Salary (\$)<br>26,502.00<br>21,503.00<br>23,320.00 | Benefits<br>4,683.00<br>6,923.00 | <b>(\$)</b><br>31,185.00<br>28,426.00<br>32,271.00 |

\* ORGANIZATIONAL DUNS: 608195277

\* Budget Type: 
• Project 
• Subaward/Consortium

Enter name of Organization: The University of North Carolina at Chapel Hill

|                                                              | * Start Date: 12-01-2022        | * End Date: 11-30-2023 | Budget Period: 3             |                        |
|--------------------------------------------------------------|---------------------------------|------------------------|------------------------------|------------------------|
| C. Equipment Description                                     |                                 |                        |                              |                        |
| List items and dollar amount for                             | or each item exceeding \$5,000  |                        |                              |                        |
|                                                              | Equipm                          | ent Item               |                              | * Funds Requested (\$) |
| Total funds requested for all e                              | quipment listed in the attached | file                   |                              |                        |
|                                                              |                                 |                        | Total Equipmer               | ıt                     |
| Additional Equipment:                                        | File Name:                      |                        | Mime Type:                   |                        |
| <b></b>                                                      |                                 |                        |                              |                        |
| D. Travel                                                    |                                 |                        |                              | Funds Requested (\$)   |
| 1. Domestic Travel Costs (Incl. 0<br>2. Foreign Travel Costs | Canada, Mexico, and U.S. Posses | ssions)                |                              | 4,500.00               |
|                                                              |                                 |                        | Total Travel Cos             | st 4,500.00            |
| E. Participant/Trainee Support                               | Costs                           |                        |                              | Funds Requested (\$)   |
| 1. Tuition/Fees/Health Insurance<br>2. Stipends              |                                 |                        |                              |                        |
| 3. Travel                                                    |                                 |                        |                              |                        |
| 4. Subsistence                                               |                                 |                        |                              |                        |
| 5. Other:                                                    |                                 |                        |                              |                        |
| Number of Participants/Train                                 | iees                            | Total Partie           | cipant/Trainee Support Costs | 0.00                   |
| RESEARCH & RELATED Budge                                     | t {C-E} (Funds Requested)       |                        |                              |                        |

\* ORGANIZATIONAL DUNS: 608195277

\* Budget Type: 

Project O Subaward/Consortium

Enter name of Organization: The University of North Carolina at Chapel Hill

| * Sta                                                                                                                                                                            | art Date: 12-01-2022 | * End Date: 11-30-2023 B         | Budget Period: 3                   |                        |
|----------------------------------------------------------------------------------------------------------------------------------------------------------------------------------|----------------------|----------------------------------|------------------------------------|------------------------|
| F. Other Direct Costs                                                                                                                                                            |                      |                                  |                                    | Funds Requested (\$)   |
| <ol> <li>Materials and Supplies</li> <li>Publication Costs</li> <li>Consultant Services</li> <li>ADP/Computer Services</li> </ol>                                                |                      |                                  |                                    | 79,168.00              |
| <ol> <li>ADF/Computer Services</li> <li>Subawards/Consortium/Contractual Consortium/Contractual Consortium/Contractual/User Fees</li> <li>Alterations and Renovations</li> </ol> |                      |                                  |                                    | 379,750.00             |
|                                                                                                                                                                                  |                      |                                  | Total Other Direct Costs           | 458,918.00             |
| G. Direct Costs                                                                                                                                                                  |                      |                                  |                                    | Funds Requested (\$)   |
|                                                                                                                                                                                  |                      |                                  | Total Direct Costs (A thru F)      | 616,619.00             |
| H. Indirect Costs                                                                                                                                                                |                      |                                  |                                    |                        |
| Indirect Cost Ty                                                                                                                                                                 | /pe                  | Indirect Cost Rate (%)           | Indirect Cost Base (\$)            | * Funds Requested (\$) |
| 1. Organized Research_On Campus                                                                                                                                                  |                      | 55.5                             | 236,869.00<br>Total Indirect Costs | 131,462.00             |
| Cognizant Federal Agency                                                                                                                                                         | DF                   | HS, Darryl Mayes, 202-401-2808   |                                    |                        |
| (Agency Name, POC Name, and POC Pho                                                                                                                                              | one Number)          |                                  |                                    |                        |
| I. Total Direct and Indirect Costs                                                                                                                                               |                      |                                  |                                    | Funds Requested (\$)   |
|                                                                                                                                                                                  |                      | Total Direct and Indirec         | ct Institutional Costs (G + H)     | 748,081.00             |
| J. Fee                                                                                                                                                                           |                      |                                  |                                    | Funds Requested (\$)   |
|                                                                                                                                                                                  |                      |                                  |                                    |                        |
| K. Total Costs and Fee                                                                                                                                                           |                      |                                  |                                    | Funds Requested (\$)   |
|                                                                                                                                                                                  |                      |                                  | Total Costs and Fee (I + J)        | 748,081.00             |
| L. * Budget Justification                                                                                                                                                        | File Name:           |                                  | Mime Type: application/pdf         |                        |
|                                                                                                                                                                                  | UNC_Budgef           | t_Justification_RV1043823702.pdf |                                    |                        |
|                                                                                                                                                                                  | (Only attach o       | one file.)                       |                                    |                        |

\* ORGANIZATIONAL DUNS: 608195277

\* Budget Type: 

Project O Subaward/Consortium

Enter name of Organization: The University of North Carolina at Chapel Hill

|                                         |                                                                                                        |                                                 | * Start Date             | e: 12-01-2023 | * End Date: 11  | -30-2024    | Budget F         | Period: 4       |        |                                                    |                                              |                                                    |
|-----------------------------------------|--------------------------------------------------------------------------------------------------------|-------------------------------------------------|--------------------------|---------------|-----------------|-------------|------------------|-----------------|--------|----------------------------------------------------|----------------------------------------------|----------------------------------------------------|
| A. Senior/Key                           | Person                                                                                                 |                                                 |                          |               |                 |             |                  |                 |        |                                                    |                                              |                                                    |
| Prefix                                  | * First Name                                                                                           | Middle Name                                     | * Last Name              | Suffix        | * Project Role  | Base Salary | Cal.             | Acad.           | Sum.   | * Requested                                        | * Fringe                                     | * Funds Requested (\$)                             |
|                                         |                                                                                                        |                                                 |                          |               |                 | (\$)        | Months           | Months          | Months | Salary (\$)                                        | Benefits (\$)                                |                                                    |
| 1.                                      | Ralph                                                                                                  | S                                               | Baric                    |               | PD/PI           | 197,300.00  | 1.2              |                 |        | 19,730.00                                          | 5,536.00                                     | 25,266.00                                          |
| 2.                                      | Lisa                                                                                                   | E                                               | Gralinski                |               | Co-Investigator | 88,404.00   | 1.8              |                 |        | 13,261.00                                          | 4,243.00                                     | 17,504.00                                          |
| 3.                                      | Timothy                                                                                                | Patrick                                         | Sheahan                  |               | Co-Investigator | 93,989.00   | 1.8              |                 |        | 14,098.00                                          | 4,451.00                                     | 18,549.00                                          |
| Total Funds F                           | Requested for a                                                                                        | all Senior Key Perso                            | ons in the attached file |               |                 |             |                  |                 |        |                                                    |                                              |                                                    |
| Additional Se                           | enior Key Perso                                                                                        | ons:                                            | File Name:               |               | 1               | Mime Type:  |                  |                 |        | Total Senio                                        | or/Key Person                                | 61,319.00                                          |
| B. Other Pers                           | onnel                                                                                                  |                                                 |                          |               |                 |             |                  |                 |        |                                                    |                                              |                                                    |
| B. Other Pers<br>* Number of            |                                                                                                        |                                                 | * Project R              | ole           |                 |             | Cal.             | Acad.           | Sum.   | * Requested                                        | * Fringe                                     | * Funds Requested                                  |
|                                         |                                                                                                        |                                                 | * Project R              | ole           |                 |             |                  | Acad.<br>Months |        | -                                                  | * Fringe<br>Benefits                         | * Funds Requested<br>(\$)                          |
| * Number of                             |                                                                                                        | Associates                                      | * Project R              | ole           |                 |             |                  |                 |        | -                                                  | -                                            | (\$)                                               |
| * Number of                             | Post Doctoral A<br>Graduate Stud                                                                       | ents                                            | * Project R              | ole           |                 |             | Months           |                 |        | Salary (\$)                                        | Benefits                                     | (\$)                                               |
| * Number of                             | Post Doctoral A<br>Graduate Stud<br>Undergraduate                                                      | ents<br>Students                                | * Project R              | ole           |                 |             | Months           |                 |        | Salary (\$)                                        | Benefits                                     | (\$)                                               |
| * Number of                             | Post Doctoral A<br>Graduate Stud<br>Undergraduate<br>Secretarial/Cle                                   | ents<br>e Students<br>rical                     | * Project R              | ole           |                 |             | Months<br>6      |                 |        | Salary (\$)<br>26,502.00                           | Benefits<br>4,683.00                         | <b>(\$)</b><br>31,185.00                           |
| * Number of                             | Post Doctoral A<br>Graduate Stud<br>Undergraduate<br>Secretarial/Cle<br>Research Spec                  | ents<br>e Students<br>rical<br>cialist          | * Project R              | ole           |                 |             | Months<br>6<br>3 |                 |        | Salary (\$)<br>26,502.00<br>21,503.00              | Benefits<br>4,683.00<br>6,923.00             | <b>(\$)</b><br>31,185.00<br>28,426.00              |
| * Number of<br>Personnel<br>1<br>1<br>1 | Post Doctoral A<br>Graduate Stud<br>Undergraduate<br>Secretarial/Cle<br>Research Spec<br>Research Tech | ents<br>Students<br>rical<br>cialist<br>nnician | * Project R              | ole           |                 |             | Months<br>6      |                 |        | Salary (\$)<br>26,502.00<br>21,503.00<br>23,320.00 | Benefits<br>4,683.00<br>6,923.00<br>8,951.00 | <b>(\$)</b><br>31,185.00<br>28,426.00<br>32,271.00 |
| * Number of                             | Post Doctoral A<br>Graduate Stud<br>Undergraduate<br>Secretarial/Cle<br>Research Spec<br>Research Tech | ents<br>e Students<br>rical<br>cialist          | * Project R              | ole           |                 |             | Months<br>6<br>3 |                 |        | Salary (\$)<br>26,502.00<br>21,503.00<br>23,320.00 | Benefits<br>4,683.00<br>6,923.00             | <b>(\$)</b><br>31,185.00<br>28,426.00<br>32,271.00 |

\* ORGANIZATIONAL DUNS: 608195277

\* Budget Type: 
• Project 
• Subaward/Consortium

Enter name of Organization: The University of North Carolina at Chapel Hill

|                                                              | * Start Date: 12-01-2023        | * End Date: 11-30-2024 | Budget Period: 4            |                        |
|--------------------------------------------------------------|---------------------------------|------------------------|-----------------------------|------------------------|
| C. Equipment Description                                     |                                 |                        |                             |                        |
| List items and dollar amount for                             | or each item exceeding \$5,000  |                        |                             |                        |
|                                                              | Equipme                         | ent Item               |                             | * Funds Requested (\$) |
| Total funds requested for all e                              | quipment listed in the attached | file                   |                             |                        |
|                                                              |                                 |                        | Total Equipmer              | nt                     |
| Additional Equipment:                                        | File Name:                      |                        | Mime Type:                  |                        |
| r                                                            |                                 |                        |                             |                        |
| D. Travel                                                    |                                 |                        |                             | Funds Requested (\$)   |
| 1. Domestic Travel Costs (Incl. 0<br>2. Foreign Travel Costs | Canada, Mexico, and U.S. Posses | ssions)                |                             | 4,500.00               |
| Ĵ                                                            |                                 |                        | Total Travel Cos            | st 4,500.00            |
| E. Participant/Trainee Support                               | Costs                           |                        |                             | Funds Requested (\$)   |
| 1. Tuition/Fees/Health Insurance                             |                                 |                        |                             |                        |
| 2. Stipends                                                  |                                 |                        |                             |                        |
| <ol> <li>Travel</li> <li>Subsistence</li> </ol>              |                                 |                        |                             |                        |
| 5. Other:                                                    |                                 |                        |                             |                        |
| Number of Participants/Train                                 | lees                            | Total Partic           | ipant/Trainee Support Costs | 0.00                   |
| RESEARCH & RELATED Budge                                     | t {C-E} (Funds Requested)       |                        |                             |                        |

\* ORGANIZATIONAL DUNS: 608195277

\* Budget Type: 

Project O Subaward/Consortium

Enter name of Organization: The University of North Carolina at Chapel Hill

| * Start D                                                                                                                                                                      | Date: 12-01-2023             | * End Date: 11-30-2024 B                        | Budget Period: 4                   |                                         |
|--------------------------------------------------------------------------------------------------------------------------------------------------------------------------------|------------------------------|-------------------------------------------------|------------------------------------|-----------------------------------------|
| F. Other Direct Costs                                                                                                                                                          |                              |                                                 |                                    | Funds Requested (\$)                    |
| Materials and Supplies     Publication Costs     Consultant Services     ADDC/Computer Services                                                                                |                              |                                                 |                                    | 79,168.00                               |
| <ol> <li>ADP/Computer Services</li> <li>Subawards/Consortium/Contractual Costs</li> <li>Equipment or Facility Rental/User Fees</li> <li>Alterations and Renovations</li> </ol> |                              |                                                 |                                    | 379,750.00                              |
|                                                                                                                                                                                |                              |                                                 | Total Other Direct Costs           | 458,918.00                              |
| G. Direct Costs                                                                                                                                                                |                              |                                                 |                                    | Funds Requested (\$)                    |
|                                                                                                                                                                                |                              |                                                 | Total Direct Costs (A thru F)      |                                         |
| H. Indirect Costs                                                                                                                                                              |                              |                                                 |                                    |                                         |
| Indirect Cost Type                                                                                                                                                             |                              | Indirect Cost Rate (%)                          | Indirect Cost Base (\$)            | * Funds Requested (\$)                  |
| 1. Organized Research_On Campus                                                                                                                                                |                              | 55.5                                            | 236,869.00<br>Total Indirect Costs | 131,462.00                              |
| Cognizant Federal Agency                                                                                                                                                       | Dł                           | HHS, Darryl Mayes, 202-401-2808                 |                                    |                                         |
| (Agency Name, POC Name, and POC Phone                                                                                                                                          | Number)                      |                                                 |                                    |                                         |
| I. Total Direct and Indirect Costs                                                                                                                                             |                              |                                                 |                                    | Funds Requested (\$)                    |
|                                                                                                                                                                                |                              | Total Direct and Indirec                        | ct Institutional Costs (G + H)     | 748,081.00                              |
| J. Fee                                                                                                                                                                         |                              |                                                 |                                    | Funds Requested (\$)                    |
| K. Total Costs and Fee                                                                                                                                                         |                              |                                                 |                                    | Funds Requested (\$)                    |
|                                                                                                                                                                                |                              |                                                 | Total Costs and Fee (I + J)        | • • • • • • • • • • • • • • • • • • • • |
| L. * Budget Justification                                                                                                                                                      | File Name:                   |                                                 | Mime Type: application/pdf         |                                         |
|                                                                                                                                                                                | UNC_Budget<br>(Only attach o | et_Justification_RV1043823702.pdf<br>one file.) |                                    |                                         |

\* ORGANIZATIONAL DUNS: 608195277

\* Budget Type: 

Project O Subaward/Consortium

Enter name of Organization: The University of North Carolina at Chapel Hill

|                              |                                                                                                        |                                                    | * Start Date             | <b>:</b> 12-01-2024 | * End Date: 11  | -30-2025    | Budget F         | Period: 5 |        |                                                           |                                              |                                             |
|------------------------------|--------------------------------------------------------------------------------------------------------|----------------------------------------------------|--------------------------|---------------------|-----------------|-------------|------------------|-----------|--------|-----------------------------------------------------------|----------------------------------------------|---------------------------------------------|
| A. Senior/Key                | y Person                                                                                               |                                                    |                          |                     |                 |             |                  |           |        |                                                           |                                              |                                             |
| Prefix                       | * First Name                                                                                           | Middle Name                                        | * Last Name              | Suffix              | * Project Role  | Base Salary | Cal.             | Acad.     | Sum.   | * Requested                                               | * Fringe                                     | * Funds Requested (\$)                      |
|                              |                                                                                                        |                                                    |                          |                     |                 | (\$)        | Months           | Months    | Months | Salary (\$)                                               | Benefits (\$)                                |                                             |
| 1.                           | Ralph                                                                                                  | S                                                  | Baric                    |                     | PD/PI           | 197,300.00  | 1.2              |           |        | 19,730.00                                                 | 5,536.00                                     | 25,266.00                                   |
| 2.                           | Lisa                                                                                                   | E                                                  | Gralinski                |                     | Co-Investigator | 88,404.00   | 1.8              |           |        | 13,261.00                                                 | 4,243.00                                     | 17,504.00                                   |
| 3.                           | Timothy                                                                                                | Patrick                                            | Sheahan                  |                     | Co-Investigator | 93,989.00   | 1.8              |           |        | 14,098.00                                                 | 4,451.00                                     | 18,549.00                                   |
| Total Funds F                | Requested for a                                                                                        | all Senior Key Pers                                | ons in the attached file |                     |                 |             |                  |           |        |                                                           |                                              |                                             |
|                              |                                                                                                        |                                                    | File Name:               |                     |                 | Mime Type:  |                  |           |        | Total Senio                                               | or/Key Person                                | 61,319.00                                   |
| Additional Se                | enior Key Perso<br>sonnel                                                                              | nis.                                               | File Nallie.             |                     |                 |             |                  |           |        |                                                           |                                              |                                             |
|                              | sonnel                                                                                                 | JIIS.                                              | * Project Re             | ole                 |                 |             | Cal.             | Acad.     | Sum.   | * Requested                                               | * Fringe                                     | * Funds Requested                           |
| B. Other Pers                | sonnel                                                                                                 |                                                    |                          | ole                 |                 |             |                  | Acad.     |        |                                                           | * Fringe<br>Benefits                         | * Funds Requested<br>(\$)                   |
| B. Other Pers<br>* Number of | sonnel                                                                                                 |                                                    |                          | ole                 |                 |             |                  |           |        |                                                           | -                                            | (\$)                                        |
| B. Other Pers<br>* Number of | sonnel                                                                                                 | Associates                                         |                          | ble                 |                 |             | Months           |           |        | Salary (\$)                                               | Benefits                                     | (\$)                                        |
| B. Other Pers<br>* Number of | Post Doctoral /<br>Graduate Stud<br>Undergraduate                                                      | Associates<br>ents<br>• Students                   |                          | ole                 |                 |             | Months           |           |        | Salary (\$)                                               | Benefits                                     | (\$)                                        |
| B. Other Pers<br>* Number of | Post Doctoral /<br>Graduate Stud<br>Undergraduate<br>Secretarial/Cle                                   | Associates<br>ents<br>Students<br>rical            |                          | ole                 |                 |             | Months<br>6      |           |        | <b>Salary (\$)</b><br>26,502.00                           | Benefits<br>4,683.00                         | <b>(\$)</b><br>31,185.00                    |
| B. Other Pers<br>* Number of | Post Doctoral /<br>Graduate Stud<br>Undergraduate<br>Secretarial/Cle<br>Research Spec                  | Associates<br>ents<br>Students<br>rical<br>cialist |                          | ole                 |                 |             | Months<br>6<br>3 |           |        | <b>Salary (\$)</b><br>26,502.00<br>21,503.00              | Benefits<br>4,683.00<br>6,923.00             | <b>(\$)</b><br>31,185.00<br>28,426.00       |
| B. Other Pers<br>* Number of | Post Doctoral /<br>Graduate Stud<br>Undergraduate<br>Secretarial/Cle                                   | Associates<br>ents<br>Students<br>rical<br>cialist |                          | ole                 |                 |             | Months<br>6      |           |        | <b>Salary (\$)</b><br>26,502.00<br>21,503.00<br>23,320.00 | Benefits<br>4,683.00<br>6,923.00<br>8,951.00 | (\$)<br>31,185.00<br>28,426.00<br>32,271.00 |
| B. Other Pers<br>* Number of | Post Doctoral /<br>Graduate Stud<br>Undergraduate<br>Secretarial/Cle<br>Research Spec<br>Research Tech | Associates<br>ents<br>Students<br>rical<br>cialist |                          | ole                 |                 |             | Months<br>6<br>3 |           |        | <b>Salary (\$)</b><br>26,502.00<br>21,503.00<br>23,320.00 | Benefits<br>4,683.00<br>6,923.00             | (\$)<br>31,185.00<br>28,426.00<br>32,271.00 |

\* ORGANIZATIONAL DUNS: 608195277

\* Budget Type: 
• Project O Subaward/Consortium

Enter name of Organization: The University of North Carolina at Chapel Hill

|                                                                                             | * Start Date: 12-01-2024         | * End Date: 11-30-2025 | Budget Period: 5            |                        |
|---------------------------------------------------------------------------------------------|----------------------------------|------------------------|-----------------------------|------------------------|
| C. Equipment Description                                                                    |                                  |                        |                             |                        |
| List items and dollar amount f                                                              | or each item exceeding \$5,000   |                        |                             |                        |
|                                                                                             | Equipme                          | ent Item               |                             | * Funds Requested (\$) |
| Total funds requested for all e                                                             | equipment listed in the attached | file                   |                             |                        |
|                                                                                             |                                  |                        | Total Equipmen              | t                      |
| Additional Equipment:                                                                       | File Name:                       |                        | Mime Type:                  |                        |
| <b></b>                                                                                     |                                  |                        |                             |                        |
| D. Travel                                                                                   |                                  |                        |                             | Funds Requested (\$)   |
| 1. Domestic Travel Costs (Incl.<br>2. Foreign Travel Costs                                  | Canada, Mexico, and U.S. Posses  | ssions)                |                             | 4,500.00               |
|                                                                                             |                                  |                        | Total Travel Cos            | t 4,500.00             |
| E. Participant/Trainee Support                                                              | Costs                            |                        |                             | Funds Requested (\$)   |
| 1. Tuition/Fees/Health Insurance<br>2. Stipends<br>3. Travel<br>4. Subsistence<br>5. Other: |                                  |                        |                             |                        |
| Number of Participants/Trair                                                                | nees                             | Total Partic           | ipant/Trainee Support Costs | 0.00                   |
| RESEARCH & RELATED Budge                                                                    | et {C-E} (Funds Requested)       |                        |                             |                        |

\* ORGANIZATIONAL DUNS: 608195277

\* Budget Type: 

Project O Subaward/Consortium

Enter name of Organization: The University of North Carolina at Chapel Hill

| * Start                                                                | t Date: 12-01-2024 | * End Date: 11-30-2025 E          | Budget Period: 5               |                                       |
|------------------------------------------------------------------------|--------------------|-----------------------------------|--------------------------------|---------------------------------------|
| F. Other Direct Costs                                                  |                    |                                   |                                | Funds Requested (\$)                  |
| 1. Materials and Supplies<br>2. Publication Costs                      |                    |                                   |                                | 79,168.00                             |
| <ol> <li>Consultant Services</li> <li>ADP/Computer Services</li> </ol> |                    |                                   |                                |                                       |
| 5. Subawards/Consortium/Contractual Costs                              | 3                  |                                   |                                | 379,750.00                            |
| 6. Equipment or Facility Rental/User Fees                              |                    |                                   |                                |                                       |
| 7. Alterations and Renovations                                         |                    |                                   | Total Other Direct Costs       | 458,918.00                            |
|                                                                        |                    |                                   |                                |                                       |
| G. Direct Costs                                                        |                    |                                   |                                | Funds Requested (\$)                  |
|                                                                        |                    |                                   | Total Direct Costs (A thru F)  | 616,619.00                            |
| H. Indirect Costs                                                      |                    |                                   |                                |                                       |
| Indirect Cost Type                                                     | 3                  | Indirect Cost Rate (%)            | Indirect Cost Base (\$)        | * Funds Requested (\$)                |
| 1. Organized Research_On Campus                                        |                    | 55.5                              | 236,869.00                     |                                       |
|                                                                        |                    |                                   | Total Indirect Costs           |                                       |
| Cognizant Federal Agency                                               | Dł                 | HHS, Darryl Mayes, 202-401-2808   |                                |                                       |
| (Agency Name, POC Name, and POC Phone                                  | e Number)          |                                   |                                |                                       |
| I. Total Direct and Indirect Costs                                     |                    |                                   |                                | Funds Requested (\$)                  |
|                                                                        |                    | Total Direct and Indirec          | ct Institutional Costs (G + H) | 748,081.00                            |
| J. Fee                                                                 |                    |                                   |                                | Funds Requested (\$)                  |
|                                                                        |                    |                                   |                                | · · · · · · · · · · · · · · · · · · · |
| K. Total Costs and Fee                                                 |                    |                                   |                                | Funds Requested (\$)                  |
|                                                                        |                    |                                   | Total Costs and Fee (I + J)    |                                       |
| L. * Budget Justification                                              | File Name:         |                                   | Mime Type: application/pdf     |                                       |
|                                                                        |                    | et_Justification_RV1043823702.pdf |                                |                                       |
|                                                                        | (Only attach o     |                                   |                                |                                       |
|                                                                        | ( - <i>)</i>       | ,                                 |                                |                                       |

### **RESEARCH & RELATED BUDGET - Cumulative Budget**

|                                                    | Totals (\$)  |              |
|----------------------------------------------------|--------------|--------------|
| Section A, Senior/Key Person                       |              | 306,595.00   |
| Section B, Other Personnel                         |              | 459,410.00   |
| Total Number Other Personnel                       | 15           |              |
| Total Salary, Wages and Fringe Benefits (A+B)      |              | 766,005.00   |
| Section C, Equipment                               |              | 6,500.00     |
| Section D, Travel                                  |              | 22,500.00    |
| 1. Domestic                                        | 22,500.00    |              |
| 2. Foreign                                         |              |              |
| Section E, Participant/Trainee Support Costs       |              |              |
| 1. Tuition/Fees/Health Insurance                   |              |              |
| 2. Stipends                                        |              |              |
| 3. Travel                                          |              |              |
| 4. Subsistence                                     |              |              |
| 5. Other                                           |              |              |
| 6. Number of Participants/Trainees                 |              |              |
| Section F, Other Direct Costs                      |              | 2,293,167.00 |
| 1. Materials and Supplies                          | 395,840.00   |              |
| 2. Publication Costs                               |              |              |
| 3. Consultant Services                             |              |              |
| 4. ADP/Computer Services                           |              |              |
| 5. Subawards/Consortium/Contractual Costs          | 1,897,327.00 |              |
| 6. Equipment or Facility Rental/User Fees          |              |              |
| 7. Alterations and Renovations                     |              |              |
| 8. Other 1                                         |              |              |
| 9. Other 2                                         |              |              |
| 10. Other 3                                        |              |              |
| Section G, Direct Costs (A thru F)                 |              | 3,088,172.00 |
| Section H, Indirect Costs                          |              | 671,185.00   |
| Section I, Total Direct and Indirect Costs (G + H) |              | 3,759,357.00 |
| Section J, Fee                                     |              |              |
| Section K, Total Costs and Fee (I + J)             |              | 3,759,357.00 |

### **Budget Justification**

#### Title

Cell entry, cross-species transmission and pathogenesis of novel coronavirus from Wuhan

#### <u>Personnel</u>

**Ralph S. Baric, PhD, Principal Investigator** (1.2 calendar months, 10% effort). Dr. Baric will supervise the overall direction of the animal, reverse genetic and experimental evolution research agendas of this highly interactive RO1 proposal. His group is well positioned to conduct these studies, having developed several important animal models for SARS-CoV pathogenesis and tested immunologic reagents for the prevention of serious clinical disease and death in young and aged animals. Importantly, his group has developed all of the acute and chronic infection models studied in the context of this grant, including hACE2 transgenic mice, which are susceptible to multiple group 2b SARS-like coronaviruses. He will interact closely with Drs. Sims and Gralinski and Mrs. Edwards to ensure steady progress during the course of the proposal, evaluate results and propose alternative experiments. Dr. Baric will be also be responsible for interacting closely with all research staff, holding regular laboratory meetings, communicating research findings with the Li laboratory, writing progress reports and managing fiscal matters associated with the proposal. Dr. Baric will communicate his findings with Dr. Li and on a regular basis via both conference calls and meetings between the two laboratories.

**Dr. Timothy Sheahan, Research Associate** (1.8 calendar months, 15% effort) Dr. Sheahan has published several papers demonstrating his ability to use mouse models to study emerging coronavirus pathogenesis, including the evaluation of live virus vaccines in vivo. A tremendous amount of animal studies will be conducted in the proposal and Dr. Sheahan will assist with studies examining virus pathogenesis outcomes and studies evaluating vaccine performance, including virus tittering, clinical disease measures, and evaluating tissue for evidence of immune pathology. Dr. Sheahan has over 12 years of experience in the BSL3 environment, working with select agents and has published over 20 manuscripts on emerging coronavirus pathogenesis. He has worked extensively with the mouse models of human disease, and is expert at viral pathogenesis and viral immune studies

**Dr. Lisa Gralinski, Research Associate** (1.8 calendar months, 15% effort). Dr. Gralinski has worked extensively with coronavirus animal models of human diseases and has over 15 years of experience in a BSL3 setting. She has evaluated SARS-CoV and MERS-CoV replication and pathogenesis in a variety of mouse species. She has extensive expertise in measuring innate and inflammatory cell changes following infection of wildtype, knockout or CC RIX mice, and studies the role of entry factors in in vivo pathogenesis. She pioneered the use of the Buxco Plethysmography in assessing the impact of high and low path respiratory virus infection on lung function and the role of various innate immune and entry genes on viral pathogenesis. She will generate and evaluate data, write reports and papers, and work closely the Li laboratory to understand the pathogenesis of SARS-CoV2. Dr. Gralinski will conduct many of the in vivo animal experiments proposed in the application. She is well versed in all BSL3 experimental protocols, is certified to work with select agents and is an expert at conducting SARS-CoV2 pathogenesis experiments. She will oversee Mrs. Edwards in conducting in vivo pathogenesis experiments during the duration of the grant. She will report her results to Drs. Baric and Li at regular intervals, prepare reports and present the research at national and international meetings.

**Mr. Boyd Yount, Research Specialist** (3 calendar months, 25% effort). Mr Yount will recover recombinant viruses, as he has extensive experience at recovering genetically modified coronaviruses from molecular clones. He will obtain and maintain stocks of various viruses, assist in infecting animals, assist in the analysis and preparation of biological samples for determining virus titers, and assist with the safety testing of materials for inactivation. He is expert at using proteases to culture "unculturable" zoonotic coronaviruses. Mr Yount has published >72 papers on SARS-CoV, MERS-CoV and other emerging viruses and is well versed in working with safety tested SARS-CoV and SARS-CoV2 samples in a BSL3 setting. He developed the first reverse genetic systems for SARS-CoV, the mouse adapted MA15 variant and several other highly pathogenic strains that will be used during the course of these studies. He participated in the development of the SARS-CoV2 molecular clones. He has worked with SARS-CoV under BSL3 conditions since 2004 and he is approved to work with select agents.

**Dr. Jacob Hou, Postdoctoral Fellow** (6 calendar months, 50% effort). Dr. Hou has significant experience working with coronaviruses, coronavirus reverse genetics, animal model development and biochemistry and will collaborate with Dr. Gralinski to perform experiments. He will work closely with Drs. Baric, Sheahan and Gralinski to plan, execute, and troubleshoot the proposed studies. He developed the molecular clones for SARS-CoV2 that are used in the proposal as well as engineered mouse adaptive changes into the SARS-CoV2 receptor-binding domain. He also produced recombinant SARS-CoV2 viruses encoding GFP and nLUC, which will be valuable reagents that are used during the course of these studies. He is trained for independent work in the select agent BSL3 facility as well.

**Mrs. Caitlyn Edwards, Research Technician** (6 calendar months, 50% effort). Mrs. Edwards has extensive BSL3 experience and is well trained to conduct detailed virologic, immunologic and physiologic testing of SARS infected mice. She is well versed in performing routine plaque assays, inflammatory cell measurements by flow cytometry, and physiologic measures by plethysmography and is experienced at virus reverse genetics and neutralization assays. She is expert at a variety of molecular virology approaches and developed the MERS-CoV and SARS-CoV2 molecular clones. She has worked extensively with primary cells and will also be responsible for purchasing supplies, maintaining stocks in the BSL3, and supporting Drs. Gralinski's research efforts. She will report her results to Drs. Baric and Li at regular intervals, prepare reports and present the research at national and international meetings. She has independent access to the BSL3 facility and is certified to work with select agents.

**Fringe Benefits**: Faculty/Staff: 24.863% Social Security and Retirement; \$6,306/FTE Health Insurance. Postdoctoral fellow benefits are calculated at 8.99% of salary and \$4600/FTE for postdoctoral health insurance.

#### Equipment (\$6500 in year 1):

We will use these funds to purchase a thermocycler and -20oC freezer for work associated with the research proposal.

### Supplies:

**Personnel Protective Gear (PPE), BSL3 disinfectants, Decontamination Procedures. (\$11,000/year).** Personnel wear powered air purifying HEPA filtered breathing apparatuses, wear tyvek suits, tyvek aprons, hoods, booties and are double gloved when entering the BSL3 facility. These materials are expensive as the HEPA, organic chemical filters and even batteries must be replaced every ~6-12 months, and the tyvek suits are disposable. Moreover, the PAPR (powered air breathing apparatus) are expensive and must be replaced every ~2 years from normal wear and tear, and daily contact with EPA disinfectants. Personnel use high quantities of disinfectants like ethanol alcohol, Clorox and other EPA approved disinfectants in maintaining a safe working environment in the BSL3. Personnel spray down tyvek suits, etc. with alcohol or related disinfectants in the process of decontamination and leaving the BSL3 facility. All materials that leave the BSL3 must be disinfected, packaged in disinfected, sealed containers, which are disinfected prior to removal from the BSL3 facility. In addition, these costs will help defray costs associated with the decontamination of the BSL3 laboratory each year.

**Enzymes, Extraction Kits and Reagents (\$7,000/year)**. Assembling recombinant virus requires large amounts of highly expensive restriction enzymes and large amounts of DNA ligase. DNA markers are needed for identifying appropriately sized bands and assembly intermediates and full length DNA products in gels; a critical step during the assembly of full length cDNA clones. In addition, high quality T7 RNA polymerase is needed for driving full length RNA transcripts for electroporation into susceptible cells and for the subsequent recovery of recombinant viruses. Protein markers will be used for preliminary analysis of viral protein samples to demonstrate sample quality (e.g., presence of uniform levels of viral proteins, host house keeping proteins) before shipment to the proteomic cores

Serum and Media (\$6,500/year). A large amount of cell culture work is associated with the project, requiring media, serum and culturing flasks. Consequently, funds are requested for media, serum and related cell culture supplies to maintain Vero cells in culture, measuring virus growth kinetics, virus titers in the lungs, serum, titer virus stocks, and to isolate recombinant viruses for in vitro and in vivo characterization, etc. These monies support cell culture in BSL2 and BSL3 facilities.

**Cell Culture Supplies and Plasticware (\$6,500/year).** Monies are requested to purchase tissue culture flasks, dishes, pipettes, etc. used in day to day virologic and cell culture procedures as well as in growing, titering and characterizing virus growth in vitro.

**Animals (\$10,200/year).** We anticipate purchasing ~300 young BALB/C mice (\$28 each) and 100 aged mice from NIA (\$18 each) per year. Transgenic hACE2 expressing mouse lines (~25 breeders) will be maintained in house. We will purchase young animals from commercial vendors and aged animals from the Institute of Aging, NIH, a cost for service facility that provides high quality aged animals or from retired breeders from Harlan.

**Reagents (\$6000).** Monies are requested for chemicals, reagents, buffers, and disinfectants used during the course of this proposal.

**Animals per diem for housing costs (\$3,780/yr).** We anticipate housing the ~450 mice with 5 mice per cage for an estimated 60 days. 90 cages x 60 days x \$0.70 charge per day=\$3,780

**Establish a transgenic mouse line (\$15,000/year).** We will use the UNC Transgenic Mouse Facility to maintain inbred transgenic mouse lines for us as well as to distribute these animals to the community.

**DNA Sequencing (\$9,000/year).** Funds are requested to sequence modified genomic fragments. Sequence confirmation is critical prior to assembly of full length genomic cDNA.

**Miscellaneous (\$4,188/year).** Funds are requested to purchase chemicals, reagents, paper products, gloves, micropipetors, autoclave supplies, plastic tips, waterbaths, and other small equipment items that typically have short half lives in laboratory settings. These dollars will also be used to purchase synthetic DNAs for various MERS-CoV S glycoprotein genes.

#### **Travel**

**Travel to Scientific Meetings (\$4,500).** Funds are requested for the PI and two staff members to attend the ASV meeting each year during the course of the proposal. This allows program faculty and lab members to communicate results, develop collaborations and share research interests.

#### **Consortium Arrangement: University of Minnesota**

Dr. Fang Li, Subcontract PI and Associate Professor at the University of Minnesota, is a structural and molecular biologist. He studies how coronaviruses infect host cells and transmit among host species. His research has been one of the major driving forces in shaping up what we now know about receptor recognition and cell entry of coronaviruses. He has also developed structure-based strategies for viral vaccine designs and antibody developments. His research provides foundational knowledge for the field of coronaviruses and will be utilized in the proposed aims of this grant. (See University of Minnesota's administrative documents attached)

**Indirect Costs (Facilities and Administration):** In accordance with the University's F&A Cost Rate Agreement dated November 23, 2016, the University's predetermined F&A rate is 55.50%. This rate remains in effect through June 30, 2020. The base for calculating Facilities and Administrative cost (indirect cost) is modified total direct costs (MTDC), consisting of all salaries and wages, fringe benefits, materials and supplies, and services.

# **R&R SUBAWARD BUDGET ATTACHMENT(S) FORM**

|                  |                       |                         |                | Subaward IDC Ceiling: 25,000 |
|------------------|-----------------------|-------------------------|----------------|------------------------------|
| Period           | Subaward Direct Costs | Subaward Indirect Costs | Subaward Costs | Allocated To IDC Base        |
| 1. University of | Minnesota             |                         |                |                              |
| 1                | 245,000               | 133,329                 | 378,329        | 25,000                       |
| 2                | 245,000               | 134,750                 | 379,750        |                              |
| 3                | 245,000               | 132,300                 | 377,300        |                              |
| 4                | 245,000               | 134,750                 | 379,750        |                              |
| 5                | 245,000               | 134,750                 | 379,750        |                              |
| All              | 1,225,000             | 669,879                 | 1,894,879      | 25,000                       |
| All Subawards    |                       |                         |                |                              |
| 1                | 245,000               | 133,329                 | 378,329        | 25,000                       |
| 2                | 245,000               | 134,750                 | 379,750        | 0                            |
| 3                | 245,000               | 132,300                 | 377,300        | 0                            |
| 4                | 245,000               | 134,750                 | 379,750        | 0                            |
| 5                | 245,000               | 134,750                 | 379,750        | 0                            |
| All              | 1,225,000             | 669,879                 | 1,894,879      | 25,000                       |

\* ORGANIZATIONAL DUNS: 5559179960000

\* Budget Type: O Project • Subaward/Consortium

|                |                                                                                                 | * Start Date: 12         | 2-01-2020 | * End Date: 17 | 1-30-2021   | Budget F     | Period: 1 |        |             |               |                           |
|----------------|-------------------------------------------------------------------------------------------------|--------------------------|-----------|----------------|-------------|--------------|-----------|--------|-------------|---------------|---------------------------|
| A. Senior/Ke   | ey Person                                                                                       |                          |           |                |             |              |           |        |             |               |                           |
| Prefix         | * First Name Middle Name                                                                        | * Last Name              | Suffix    | * Project Role | Base Salary | Cal.         | Acad.     | Sum.   | * Requested | * Fringe      | * Funds Requested (\$     |
|                |                                                                                                 |                          |           |                | (\$)        | Months       | Months    | Months | Salary (\$) | Benefits (\$) |                           |
| 1.             | Fang                                                                                            | Li                       |           | PD/PI          | 139,846.00  | 2.4          |           |        | 27,969.00   | 10,069.00     | 38,038.00                 |
| Total Funds    | Requested for all Senior Key Perso                                                              | ons in the attached file |           |                |             |              |           |        |             |               |                           |
| Additional S   | enior Key Persons:                                                                              | File Name:               |           |                | Mime Type:  |              |           |        | Total Senio | or/Key Person | 38,038.00                 |
|                |                                                                                                 |                          |           |                |             |              |           |        |             |               |                           |
| B. Other Pers  | sonnel                                                                                          |                          |           |                |             |              |           |        |             |               |                           |
| * Number of    | f                                                                                               | * Project Role           |           |                |             | Cal.         | Acad.     | Sum.   | * Requested | * Fringe      | * Funds Requested         |
|                |                                                                                                 |                          |           |                |             | M            | Mantha    | Mantha | Salary (\$) | Demetite      | (*)                       |
| Personnel      |                                                                                                 |                          |           |                |             | Months       | Months    | wonths | Salary (y)  | Benefits      | (\$)                      |
| Personnel<br>2 | Post Doctoral Associates<br>Graduate Students<br>Undergraduate Students<br>Secretarial/Clerical |                          |           |                |             | Months<br>24 | Months    | wonths | 100,000.00  |               | <b>(\$)</b><br>124,300.00 |
|                | Post Doctoral Associates<br>Graduate Students<br>Undergraduate Students                         |                          |           |                |             |              | Months    | Months | 100,000.00  |               | 124,300.00                |

\* ORGANIZATIONAL DUNS: 5559179960000

\* Budget Type: O Project • Subaward/Consortium

Enter name of Organization: Regents of the University of Minnesota

|                                                              | * Start Date: 12-01-2020       | * End Date: 11-30-202 | 21 Budget Period: 1            |                        |
|--------------------------------------------------------------|--------------------------------|-----------------------|--------------------------------|------------------------|
| C. Equipment Description                                     |                                |                       |                                |                        |
| List items and dollar amount fo                              | r each item exceeding \$5,000  |                       |                                |                        |
|                                                              | Equipme                        | ent Item              |                                | * Funds Requested (\$) |
| Total funds requested for all eq                             | uipment listed in the attached | file                  |                                |                        |
|                                                              |                                |                       | Total Equipmen                 | t                      |
| Additional Equipment:                                        | File Name:                     |                       | Mime Type:                     |                        |
|                                                              |                                |                       |                                |                        |
| D. Travel                                                    |                                |                       |                                | Funds Requested (\$)   |
| 1. Domestic Travel Costs (Incl. C<br>2. Foreign Travel Costs | anada, Mexico, and U.S. Posses | ssions)               |                                | 3,000.00               |
|                                                              |                                |                       | Total Travel Cos               | t 3,000.00             |
|                                                              |                                |                       |                                |                        |
| E. Participant/Trainee Support (                             | Costs                          |                       |                                | Funds Requested (\$)   |
| 1. Tuition/Fees/Health Insurance                             |                                |                       |                                |                        |
| 2. Stipends                                                  |                                |                       |                                |                        |
| 3. Travel                                                    |                                |                       |                                |                        |
| 4. Subsistence<br>5. Other:                                  |                                |                       |                                |                        |
| Number of Participants/Traine                                | ees                            | Total Par             | ticipant/Trainee Support Costs |                        |

\* ORGANIZATIONAL DUNS: 5559179960000

\* Budget Type: O Project • Subaward/Consortium

Enter name of Organization: Regents of the University of Minnesota

| * Start D                                                                   | ate: 12-01-2020 |                                   | Budget Period: 1               |                        |
|-----------------------------------------------------------------------------|-----------------|-----------------------------------|--------------------------------|------------------------|
| F. Other Direct Costs                                                       |                 |                                   |                                | Funds Requested (\$)   |
| 1. Materials and Supplies                                                   |                 |                                   |                                | 58,662.00              |
| 2. Publication Costs<br>3. Consultant Services                              |                 |                                   |                                | 3,000.00               |
| 4. ADP/Computer Services                                                    |                 |                                   |                                |                        |
| 5. Subawards/Consortium/Contractual Costs                                   |                 |                                   |                                | 44,000,00              |
| 6. Equipment or Facility Rental/User Fees<br>7. Alterations and Renovations |                 |                                   |                                | 14,000.00              |
| 8. Equipment Maitenance                                                     |                 |                                   |                                | 4,000.00               |
|                                                                             |                 |                                   | Total Other Direct Costs       | 79,662.00              |
| G. Direct Costs                                                             |                 |                                   |                                | Funds Requested (\$)   |
| G. Direct Costs                                                             |                 |                                   | T. ( .) D'                     |                        |
|                                                                             |                 |                                   | Total Direct Costs (A thru F)  | 245,000.00             |
| H. Indirect Costs                                                           |                 |                                   |                                |                        |
| Indirect Cost Type                                                          |                 | Indirect Cost Rate (%)            | Indirect Cost Base (\$)        | * Funds Requested (\$) |
| 1. MTDC                                                                     |                 | 54                                | 142,100.00                     | 76,734.00              |
| 2. MTDC                                                                     |                 | 55                                | 102,900.00                     | 56,595.00              |
|                                                                             |                 |                                   | Total Indirect Costs           | 133,329.00             |
| Cognizant Federal Agency                                                    |                 |                                   |                                |                        |
| (Agency Name, POC Name, and POC Phone                                       | Number)         |                                   |                                |                        |
| I. Total Direct and Indirect Costs                                          |                 |                                   |                                | Funds Requested (\$)   |
|                                                                             |                 | Total Direct and Indired          | ct Institutional Costs (G + H) | 378,329.00             |
|                                                                             |                 |                                   |                                |                        |
| J. Fee                                                                      |                 |                                   |                                | Funds Requested (\$)   |
|                                                                             |                 |                                   |                                |                        |
| K. Total Costs and Fee                                                      |                 |                                   |                                | Funds Requested (\$)   |
|                                                                             |                 |                                   | Total Costs and Fee (I + J)    | 378,329.00             |
| L. * Budget Justification                                                   | File Name: B    | udget_Justification1043823523.pdf | Mime Type: application/pdf     |                        |
|                                                                             |                 | -                                 | mine Type. application/put     |                        |
|                                                                             | (Only attach o  | me me.)                           |                                |                        |

\* ORGANIZATIONAL DUNS: 5559179960000

\* Budget Type: O Project • Subaward/Consortium

|               |                                                                                                 | * Start Date: 12         | 2-01-2021 | * End Date: 17 | 1-30-2022   | Budget F     | Period: 2 |        |                                  |               |                       |
|---------------|-------------------------------------------------------------------------------------------------|--------------------------|-----------|----------------|-------------|--------------|-----------|--------|----------------------------------|---------------|-----------------------|
| A. Senior/Ke  | ey Person                                                                                       |                          |           |                |             |              |           |        |                                  |               |                       |
| Prefix        | * First Name Middle Name                                                                        | * Last Name              | Suffix    | * Project Role | Base Salary | Cal.         | Acad.     | Sum.   | * Requested                      | * Fringe      | * Funds Requested (\$ |
|               |                                                                                                 |                          |           |                | (\$)        | Months       | Months    | Months | Salary (\$)                      | Benefits (\$) |                       |
| 1.            | Fang                                                                                            | Li                       |           | PD/PI          | 139,846.00  | 2.4          |           |        | 27,969.00                        | 10,069.00     | 38,038.00             |
| Total Funds   | Requested for all Senior Key Perso                                                              | ons in the attached file |           |                |             |              |           |        |                                  |               |                       |
| Additional S  | Senior Key Persons:                                                                             | File Name:               |           |                | Mime Type:  |              |           |        | Total Senio                      | or/Key Person | 38,038.00             |
|               |                                                                                                 |                          |           |                |             |              |           |        |                                  |               |                       |
| B. Other Pers | sonnel                                                                                          |                          |           |                |             |              |           |        |                                  |               |                       |
| * Number of   | f                                                                                               | * Project Role           |           |                |             | Cal.         | Acad.     | Sum.   | * Requested                      | * Fringe      | * Funds Requested     |
|               |                                                                                                 |                          |           |                |             |              |           |        |                                  |               |                       |
| Personnel     |                                                                                                 |                          |           |                |             | Months       | Months    | Months | Salary (\$)                      | Benefits      | (\$)                  |
|               | Post Doctoral Associates<br>Graduate Students<br>Undergraduate Students<br>Secretarial/Clerical |                          |           |                |             | Months<br>24 | Months    | Months | <b>Salary (\$)</b><br>100,000.00 |               |                       |
| Personnel     | Post Doctoral Associates<br>Graduate Students<br>Undergraduate Students                         |                          |           |                |             |              | Months    | Months | 100,000.00                       |               | 124,300.00            |

\* ORGANIZATIONAL DUNS: 5559179960000

\* Budget Type: O Project • Subaward/Consortium

|                                                                                            | * Start Date: 12-01-2021         | * End Date: 11-30-2022 | Budget Period: 2             |                        |
|--------------------------------------------------------------------------------------------|----------------------------------|------------------------|------------------------------|------------------------|
| C. Equipment Description                                                                   |                                  |                        |                              |                        |
| List items and dollar amount                                                               | for each item exceeding \$5,000  |                        |                              |                        |
|                                                                                            | Equipm                           | ent Item               |                              | * Funds Requested (\$) |
| Total funds requested for all                                                              | equipment listed in the attached | file                   |                              |                        |
|                                                                                            |                                  |                        | Total Equipme                | nt                     |
| Additional Equipment:                                                                      | File Name:                       |                        | Mime Type:                   |                        |
| D. Travel                                                                                  |                                  |                        |                              | Funds Requested (\$)   |
|                                                                                            | Canada, Mexico, and U.S. Posses  | ssions)                |                              | 3,000.00               |
|                                                                                            |                                  |                        | Total Travel Co              | ost 3,000.00           |
| E. Participant/Trainee Suppor                                                              | t Costs                          |                        |                              | Funds Requested (\$)   |
| 1. Tuition/Fees/Health Insuranc<br>2. Stipends<br>3. Travel<br>4. Subsistence<br>5. Other: | e                                |                        |                              |                        |
| Number of Participants/Trai                                                                | nees                             | Total Partic           | cipant/Trainee Support Costs |                        |
| RESEARCH & RELATED Budge                                                                   | et {C-E} (Funds Requested)       |                        |                              |                        |

\* ORGANIZATIONAL DUNS: 5559179960000

\* Budget Type: O Project Subaward/Consortium

Enter name of Organization: Regents of the University of Minnesota

|                                                                                                                                   | * Start Date: 12-01-2021 | * End Date: 11-30-2022 B          | Budget Period: 2               |                        |
|-----------------------------------------------------------------------------------------------------------------------------------|--------------------------|-----------------------------------|--------------------------------|------------------------|
| F. Other Direct Costs                                                                                                             |                          |                                   |                                | Funds Requested (\$)   |
| <ol> <li>Materials and Supplies</li> <li>Publication Costs</li> <li>Consultant Services</li> <li>ADP/Computer Services</li> </ol> |                          |                                   |                                | 58,662.00<br>3,000.00  |
| 5. Subawards/Consortium/Contra<br>6. Equipment or Facility Rental/Us                                                              | ctual Costs<br>ser Fees  |                                   |                                | 14,000.00              |
| <ol> <li>Alterations and Renovations</li> <li>Equipment Maitenance</li> </ol>                                                     |                          |                                   |                                | 4,000.00               |
|                                                                                                                                   |                          |                                   | Total Other Direct Costs       |                        |
| G. Direct Costs                                                                                                                   |                          |                                   |                                | Funds Requested (\$)   |
|                                                                                                                                   |                          |                                   | Total Direct Costs (A thru F)  | 245,000.00             |
| H. Indirect Costs                                                                                                                 |                          |                                   |                                |                        |
|                                                                                                                                   | Cost Type                | Indirect Cost Rate (%)            | Indirect Cost Base (\$)        | * Funds Requested (\$) |
| 1. MTDC                                                                                                                           |                          | 55                                | 245,000.00                     |                        |
|                                                                                                                                   |                          |                                   | Total Indirect Costs           | 134,750.00             |
| Cognizant Federal Agency                                                                                                          |                          |                                   |                                |                        |
| (Agency Name, POC Name, and                                                                                                       | POC Phone Number)        |                                   |                                |                        |
| I. Total Direct and Indirect Cost                                                                                                 |                          |                                   |                                | Funds Requested (\$)   |
|                                                                                                                                   |                          | Total Direct and Indirec          | ct Institutional Costs (G + H) | 379,750.00             |
| J. Fee                                                                                                                            |                          |                                   |                                | Funds Requested (\$)   |
|                                                                                                                                   |                          |                                   |                                |                        |
| K. Total Costs and Fee                                                                                                            |                          |                                   |                                | Funds Requested (\$)   |
|                                                                                                                                   |                          |                                   | Total Costs and Fee (I + J)    | 379,750.00             |
| L. * Budget Justification                                                                                                         | File Name: B             | udget_Justification1043823523.pdf | Mime Type: application/pdf     |                        |
|                                                                                                                                   | (Only attach o           | one file.)                        |                                |                        |

\* ORGANIZATIONAL DUNS: 5559179960000

\* Budget Type: O Project • Subaward/Consortium

|                |                                                                                                 | * Start Date: 12         | 2-01-2022 | * End Date: 11 | 1-30-2023   | Budget F     | Period: 3 |        |                                  |               |                           |
|----------------|-------------------------------------------------------------------------------------------------|--------------------------|-----------|----------------|-------------|--------------|-----------|--------|----------------------------------|---------------|---------------------------|
| A. Senior/Ke   | ey Person                                                                                       |                          |           |                |             |              |           |        |                                  |               |                           |
| Prefix         | * First Name Middle Name                                                                        | * Last Name              | Suffix    | * Project Role | Base Salary | Cal.         | Acad.     | Sum.   | * Requested                      | * Fringe      | * Funds Requested (\$     |
|                |                                                                                                 |                          |           |                | (\$)        | Months       | Months    | Months | Salary (\$)                      | Benefits (\$) |                           |
| 1.             | Fang                                                                                            | Li                       |           | PD/PI          | 139,846.00  | 2.4          |           |        | 27,969.00                        | 10,069.00     | 38,038.00                 |
| Total Funds    | Requested for all Senior Key Perso                                                              | ons in the attached file |           |                |             |              |           |        |                                  |               |                           |
| Additional S   | Senior Key Persons:                                                                             | File Name:               |           |                | Mime Type:  |              |           |        | Total Senio                      | or/Key Person | 38,038.00                 |
|                |                                                                                                 |                          |           |                |             |              |           |        |                                  |               |                           |
| B. Other Pers  | sonnel                                                                                          |                          |           |                |             |              |           |        |                                  |               |                           |
| * Number of    | f                                                                                               | * Project Role           |           |                |             | Cal.         | Acad.     | Sum.   | * Requested                      | * Fringe      | * Funds Requested         |
|                |                                                                                                 |                          |           |                |             |              |           |        |                                  |               |                           |
| Personnel      |                                                                                                 |                          |           |                |             | Months       | Months    | Months | Salary (\$)                      | Benefits      | (\$)                      |
| Personnel<br>2 | Post Doctoral Associates<br>Graduate Students<br>Undergraduate Students<br>Secretarial/Clerical |                          |           |                |             | Months<br>24 | Months    | Months | <b>Salary (\$)</b><br>100,000.00 |               | <b>(\$)</b><br>124,300.00 |
|                | Post Doctoral Associates<br>Graduate Students<br>Undergraduate Students                         |                          |           |                |             |              | Months    | Months | 100,000.00                       |               | 124,300.00                |

\* ORGANIZATIONAL DUNS: 5559179960000

\* Budget Type: O Project • Subaward/Consortium

|                                                                                             | * Start Date: 12-01-2022         | * End Date: 11-30-2023 | Budget Period: 3            |                        |
|---------------------------------------------------------------------------------------------|----------------------------------|------------------------|-----------------------------|------------------------|
| C. Equipment Description                                                                    |                                  |                        |                             |                        |
| List items and dollar amount                                                                | for each item exceeding \$5,000  |                        |                             |                        |
|                                                                                             | Equipme                          | ent Item               |                             | * Funds Requested (\$) |
| Total funds requested for all                                                               | equipment listed in the attached | file                   |                             |                        |
|                                                                                             |                                  |                        | Total Equipme               | nt                     |
| Additional Equipment:                                                                       | File Name:                       |                        | Mime Type:                  |                        |
| D. Travel                                                                                   |                                  |                        |                             | Funds Requested (\$)   |
|                                                                                             | Canada, Mexico, and U.S. Posses  | ssions)                |                             | 3,000.00               |
| -                                                                                           |                                  |                        | Total Travel Co             | ost 3,000.00           |
| E. Participant/Trainee Suppor                                                               | t Costs                          |                        |                             | Funds Requested (\$)   |
| 1. Tuition/Fees/Health Insurance<br>2. Stipends<br>3. Travel<br>4. Subsistence<br>5. Other: | e                                |                        |                             |                        |
| Number of Participants/Trai                                                                 | nees                             | Total Partic           | ipant/Trainee Support Costs |                        |
| RESEARCH & RELATED Budge                                                                    | et {C-E} (Funds Requested)       |                        |                             |                        |

\* ORGANIZATIONAL DUNS: 5559179960000

\* Budget Type: O Project Subaward/Consortium

Enter name of Organization: Regents of the University of Minnesota

|                                                                                                                                 | * Start Date: 12-01-2022        | * End Date: 11-30-2023 B                        | Budget Period: 3                      |                                      |
|---------------------------------------------------------------------------------------------------------------------------------|---------------------------------|-------------------------------------------------|---------------------------------------|--------------------------------------|
| F. Other Direct Costs                                                                                                           |                                 |                                                 |                                       | Funds Requested (\$)                 |
| <ol> <li>Materials and Supplies</li> <li>Publication Costs</li> <li>Consultant Services</li> </ol>                              |                                 |                                                 |                                       | 58,662.00<br>3,000.00                |
| <ol> <li>ADP/Computer Services</li> <li>Subawards/Consortium/Contractua</li> <li>Equipment or Facility Rental/User I</li> </ol> |                                 |                                                 |                                       | 14,000.00                            |
| 7. Alterations and Renovations                                                                                                  |                                 |                                                 |                                       |                                      |
| 8. Equipment Maitenance                                                                                                         |                                 |                                                 | Total Other Direct Costs              | 4,000.00<br><b>79,662.00</b>         |
| G. Direct Costs                                                                                                                 |                                 |                                                 |                                       | Funds Requested (\$)                 |
| G. Direct Costs                                                                                                                 |                                 |                                                 | Total Direct Costs (A thru F)         | •                                    |
|                                                                                                                                 |                                 |                                                 |                                       |                                      |
| H. Indirect Costs                                                                                                               |                                 |                                                 |                                       | * = _ L D                            |
| Indirect Cos                                                                                                                    | st Type                         | Indirect Cost Rate (%)<br>54                    | Indirect Cost Base (\$)<br>245,000.00 | * Funds Requested (\$)<br>132,300.00 |
| I. MIDC                                                                                                                         |                                 |                                                 | Total Indirect Costs                  |                                      |
| Cognizant Federal Agency                                                                                                        |                                 |                                                 |                                       |                                      |
| (Agency Name, POC Name, and POC                                                                                                 | C Phone Number)                 |                                                 |                                       |                                      |
| I. Total Direct and Indirect Costs                                                                                              |                                 |                                                 |                                       | Funds Requested (\$)                 |
|                                                                                                                                 |                                 | Total Direct and Indirec                        | ct Institutional Costs (G + H)        | 377,300.00                           |
| J. Fee                                                                                                                          |                                 |                                                 |                                       | Funds Requested (\$)                 |
|                                                                                                                                 |                                 |                                                 |                                       |                                      |
|                                                                                                                                 |                                 |                                                 |                                       |                                      |
| K. Total Costs and Fee                                                                                                          |                                 |                                                 | Total Coate and Eas (I + I)           | Funds Requested (\$)                 |
|                                                                                                                                 |                                 |                                                 | Total Costs and Fee (I + J)           | 377,300.00                           |
| L. * Budget Justification                                                                                                       | File Name: Bi<br>(Only attach o | udget_Justification1043823523.pdf<br>one file.) | Mime Type: application/pdf            |                                      |

\* ORGANIZATIONAL DUNS: 5559179960000

\* Budget Type: O Project • Subaward/Consortium

|                                |                                                | * Start Date: 12         | 2-01-2023 | * End Date: 17 | 1-30-2024   | Budget F | Period: 4 |        |             |               |                        |
|--------------------------------|------------------------------------------------|--------------------------|-----------|----------------|-------------|----------|-----------|--------|-------------|---------------|------------------------|
| A. Senior/Ke                   | ey Person                                      |                          |           |                |             |          |           |        |             |               |                        |
| Prefix                         | * First Name Middle Name                       | * Last Name              | Suffix    | * Project Role | Base Salary | Cal.     | Acad.     | Sum.   | * Requested | * Fringe      | * Funds Requested (\$) |
|                                |                                                |                          |           |                | (\$)        | Months   | Months    | Months | Salary (\$) | Benefits (\$) |                        |
| 1.                             | Fang                                           | Li                       |           | PD/PI          | 139,846.00  | 2.4      |           |        | 27,969.00   | 10,069.00     | 38,038.00              |
| Total Funds                    | Requested for all Senior Key Perso             | ons in the attached file |           |                |             |          |           |        |             |               |                        |
| Additional Senior Key Persons: |                                                | File Name:               |           |                | Mime Type:  |          |           |        | Total Senio | or/Key Person | 38,038.00              |
|                                |                                                |                          |           |                |             |          |           |        |             |               |                        |
| B. Other Per                   | sonnel                                         |                          |           |                |             |          |           |        |             |               |                        |
| * Number o                     | f                                              | * Project Role           |           |                |             | Cal.     | Acad.     | Sum.   | * Requested | * Fringe      | * Funds Requested      |
| Personnel                      |                                                |                          |           |                |             | Months   | Months    | Months | Salary (\$) | Benefits      | (\$)                   |
| 2                              | Post Doctoral Associates<br>Graduate Students  |                          |           |                |             | 24       |           |        | 100,000.00  | 24,300.00     | 124,300.00             |
|                                | Undergraduate Students                         |                          |           |                |             |          |           |        |             |               |                        |
|                                | Undergraduate Students<br>Secretarial/Clerical |                          |           |                |             |          |           |        |             |               |                        |
| 2                              | 0                                              |                          |           |                |             |          |           |        | Total Ot    | her Personnel | 124,300.00             |

\* ORGANIZATIONAL DUNS: 5559179960000

\* Budget Type: O Project • Subaward/Consortium

|                                                                                                                          | * Start Date: 12-01-2023         | * End Date: 11-30-2024 | Budget Period: 4             |                        |
|--------------------------------------------------------------------------------------------------------------------------|----------------------------------|------------------------|------------------------------|------------------------|
| C. Equipment Description                                                                                                 |                                  |                        |                              |                        |
| List items and dollar amount f                                                                                           | for each item exceeding \$5,000  |                        |                              |                        |
|                                                                                                                          | Equipme                          | ent Item               |                              | * Funds Requested (\$) |
| Total funds requested for all e                                                                                          | equipment listed in the attached | file                   |                              |                        |
|                                                                                                                          |                                  |                        | Total Equipme                | ent                    |
| Additional Equipment:                                                                                                    | File Name:                       |                        | Mime Type:                   |                        |
| D. Travel                                                                                                                |                                  |                        |                              | Funds Requested (\$)   |
| 1. Domestic Travel Costs (Incl.<br>2. Foreign Travel Costs                                                               | Canada, Mexico, and U.S. Posses  | ssions)                |                              | 3,000.00               |
|                                                                                                                          |                                  |                        | Total Travel Co              | ost 3,000.00           |
| E. Participant/Trainee Support                                                                                           | t Costs                          |                        |                              | Funds Requested (\$)   |
| <ol> <li>Tuition/Fees/Health Insurance</li> <li>Stipends</li> <li>Travel</li> <li>Subsistence</li> <li>Other:</li> </ol> | 9                                |                        |                              |                        |
| Number of Participants/Train                                                                                             | nees                             | Total Partie           | cipant/Trainee Support Costs |                        |
| RESEARCH & RELATED Budge                                                                                                 | et {C-E} (Funds Requested)       |                        |                              |                        |

\* ORGANIZATIONAL DUNS: 5559179960000

\* Budget Type: O Project Subaward/Consortium

Enter name of Organization: Regents of the University of Minnesota

| * Start                                                                                                                                         | Date: 12-01-2023                | * End Date: 11-30-2024 B                      | udget Period: 4                |                        |
|-------------------------------------------------------------------------------------------------------------------------------------------------|---------------------------------|-----------------------------------------------|--------------------------------|------------------------|
| F. Other Direct Costs                                                                                                                           |                                 |                                               |                                | Funds Requested (\$)   |
| <ol> <li>Materials and Supplies</li> <li>Publication Costs</li> <li>Consultant Services</li> <li>ADP/Computer Services</li> </ol>               |                                 |                                               |                                | 58,662.00<br>3,000.00  |
| <ol> <li>Subawards/Consortium/Contractual Costs</li> <li>Equipment or Facility Rental/User Fees</li> <li>Alterations and Renovations</li> </ol> |                                 |                                               |                                | 14,000.00              |
| <ol> <li>Alterations and Renovations</li> <li>Equipment Maitenance</li> </ol>                                                                   |                                 |                                               |                                | 4,000.00               |
|                                                                                                                                                 |                                 |                                               | Total Other Direct Costs       | 79,662.00              |
| G. Direct Costs                                                                                                                                 |                                 |                                               |                                | Funds Requested (\$)   |
|                                                                                                                                                 |                                 | <u>ر</u>                                      | Total Direct Costs (A thru F)  |                        |
| H. Indirect Costs                                                                                                                               |                                 |                                               |                                |                        |
| Indirect Costs                                                                                                                                  |                                 | Indirect Cost Rate (%)                        | Indirect Cost Base (\$)        | * Funds Requested (\$) |
| 1. MTDC                                                                                                                                         |                                 | 55                                            | 245,000.00                     |                        |
|                                                                                                                                                 |                                 |                                               | Total Indirect Costs           |                        |
| Cognizant Federal Agency                                                                                                                        |                                 |                                               |                                |                        |
| (Agency Name, POC Name, and POC Phone                                                                                                           | e Number)                       |                                               |                                |                        |
| I. Total Direct and Indirect Costs                                                                                                              |                                 |                                               |                                | Funds Requested (\$)   |
|                                                                                                                                                 |                                 | Total Direct and Indirec                      | ct Institutional Costs (G + H) |                        |
| J. Fee                                                                                                                                          |                                 |                                               |                                | Funds Requested (\$)   |
|                                                                                                                                                 |                                 |                                               |                                |                        |
|                                                                                                                                                 |                                 |                                               |                                | En la Danua da d (ft)  |
| K. Total Costs and Fee                                                                                                                          |                                 |                                               | Total Constantial Fac (L. 1)   | Funds Requested (\$)   |
|                                                                                                                                                 |                                 |                                               | Total Costs and Fee (I + J)    | 379,750.00             |
| L. * Budget Justification                                                                                                                       | File Name: Bi<br>(Only attach c | Budget_Justification1043823523.pdf one file.) | Mime Type: application/pdf     | :                      |

\* ORGANIZATIONAL DUNS: 5559179960000

\* Budget Type: O Project • Subaward/Consortium

|                                |                                             | * Start Date: 12         | 2-01-2024 | * End Date: 11 | 1-30-2025   | Budget F | Period: 5 |        |             |               |                       |
|--------------------------------|---------------------------------------------|--------------------------|-----------|----------------|-------------|----------|-----------|--------|-------------|---------------|-----------------------|
| A. Senior/Ke                   | ey Person                                   |                          |           |                |             |          |           |        |             |               |                       |
| Prefix                         | * First Name Middle Name                    | * Last Name              | Suffix    | * Project Role | Base Salary | Cal.     | Acad.     | Sum.   | * Requested | * Fringe      | * Funds Requested (\$ |
|                                |                                             |                          |           |                | (\$)        | Months   | Months    | Months | Salary (\$) | Benefits (\$) |                       |
| 1.                             | Fang                                        | Li                       |           | PD/PI          | 139,846.00  | 2.4      |           |        | 27,969.00   | 10,069.00     | 38,038.00             |
| Total Funds                    | Requested for all Senior Key Perso          | ons in the attached file |           |                |             |          |           |        |             |               |                       |
| Additional Senior Key Persons: |                                             | File Name:               |           |                | Mime Type:  |          |           |        | Total Senio | or/Key Person | 38,038.00             |
|                                |                                             |                          |           |                |             |          |           |        |             |               |                       |
| B. Other Per                   | sonnel                                      |                          |           |                |             |          |           |        |             |               |                       |
| * Number o                     | f                                           | * Project Role           |           |                |             | Cal.     | Acad.     | Sum.   | * Requested | * Fringe      | * Funds Requested     |
| Personnel                      |                                             |                          |           |                |             | Months   | Months    | Months | Salary (\$) | Benefits      | (\$)                  |
| 2                              | Post Doctoral Associates                    |                          |           |                |             | 24       |           |        | 100,000.00  | 24,300.00     | 124,300.00            |
| 2                              | Graduate Students<br>Undergraduate Students |                          |           |                |             |          |           |        |             |               |                       |
| Z                              |                                             |                          |           |                |             |          |           |        |             |               |                       |
| 2                              | Undergraduate Students                      |                          |           |                |             |          |           |        | Total Ot    | her Personnel | 124,300.00            |

\* ORGANIZATIONAL DUNS: 5559179960000

\* Budget Type: O Project • Subaward/Consortium

Enter name of Organization: Regents of the University of Minnesota

|                                                               | * Start Date: 12-01-2024       | * End Date: 11-30- | -2025 Budget Period: 5            |                        |
|---------------------------------------------------------------|--------------------------------|--------------------|-----------------------------------|------------------------|
| C. Equipment Description                                      |                                |                    |                                   |                        |
| List items and dollar amount for                              | r each item exceeding \$5,000  |                    |                                   |                        |
|                                                               | Equipme                        | ent Item           |                                   | * Funds Requested (\$) |
| Total funds requested for all eq                              | uipment listed in the attached | file               |                                   |                        |
|                                                               |                                |                    | Total Equi                        | ipment                 |
| Additional Equipment:                                         | File Name:                     |                    | Mime Type:                        |                        |
|                                                               |                                |                    |                                   |                        |
| D. Travel                                                     |                                |                    |                                   | Funds Requested (\$)   |
| 1. Domestic Travel Costs (Incl. Ca<br>2. Foreign Travel Costs | anada, Mexico, and U.S. Posses | ssions)            |                                   | 3,000.00               |
|                                                               |                                |                    | Total Trav                        | el Cost 3,000.00       |
|                                                               |                                |                    |                                   |                        |
| E. Participant/Trainee Support C                              | Costs                          |                    |                                   | Funds Requested (\$)   |
| 1. Tuition/Fees/Health Insurance                              |                                |                    |                                   |                        |
| 2. Stipends                                                   |                                |                    |                                   |                        |
| 3. Travel<br>4. Subsistence                                   |                                |                    |                                   |                        |
| 5. Other:                                                     |                                |                    |                                   |                        |
| Number of Participants/Traine                                 | es                             | Total              | Participant/Trainee Support Costs | 5                      |

\* ORGANIZATIONAL DUNS: 5559179960000

\* Budget Type: O Project Subaward/Consortium

Enter name of Organization: Regents of the University of Minnesota

|                                                                                     | * Start Date: 12-01-2024 | * End Date: 11-30-2025 B          | Budget Period: 5               |                        |
|-------------------------------------------------------------------------------------|--------------------------|-----------------------------------|--------------------------------|------------------------|
| F. Other Direct Costs                                                               |                          |                                   |                                | Funds Requested (\$)   |
| 1. Materials and Supplies                                                           |                          |                                   |                                | 58,662.00              |
| 2. Publication Costs<br>3. Consultant Services                                      |                          |                                   |                                | 3,000.00               |
| 4. ADP/Computer Services                                                            |                          |                                   |                                |                        |
| 5. Subawards/Consortium/Contract                                                    |                          |                                   |                                |                        |
| 6. Equipment or Facility Rental/Use                                                 | er Fees                  |                                   |                                | 14,000.00              |
| <ol> <li>7. Alterations and Renovations</li> <li>8. Equipment Maitenance</li> </ol> |                          |                                   |                                | 4,000.00               |
|                                                                                     |                          |                                   | Total Other Direct Costs       |                        |
|                                                                                     |                          |                                   |                                | En la Demosteri (*)    |
| G. Direct Costs                                                                     |                          |                                   |                                | Funds Requested (\$)   |
|                                                                                     |                          |                                   | Total Direct Costs (A thru F)  | 245,000.00             |
| H. Indirect Costs                                                                   |                          |                                   |                                |                        |
| Indirect C                                                                          | Cost Type                | Indirect Cost Rate (%)            | Indirect Cost Base (\$)        | * Funds Requested (\$) |
| 1. MTDC                                                                             |                          | 55                                | 245,000.00                     |                        |
|                                                                                     |                          |                                   | Total Indirect Costs           |                        |
| Cognizant Federal Agency                                                            |                          |                                   |                                |                        |
| (Agency Name, POC Name, and P                                                       |                          |                                   |                                |                        |
| (Agonoy Hamo, Foor Hamo, and F                                                      |                          |                                   |                                |                        |
| I. Total Direct and Indirect Costs                                                  |                          |                                   |                                | Funds Requested (\$)   |
|                                                                                     |                          | Total Direct and Indirec          | ct Institutional Costs (G + H) | 379,750.00             |
| J. Fee                                                                              |                          |                                   |                                | Funds Requested (\$)   |
| J. Fee                                                                              |                          |                                   |                                | Γάπας Νέφαεστεά (ψ)    |
|                                                                                     |                          |                                   |                                |                        |
| K. Total Costs and Fee                                                              |                          |                                   |                                | Funds Requested (\$)   |
|                                                                                     |                          |                                   | Total Costs and Fee (I + J)    | 379,750.00             |
| L. * Budget Justification                                                           | File Name: B             | udget_Justification1043823523.pdf | Mime Type: application/pdf     |                        |
| L. Buuget Justineation                                                              | (Only attach o           |                                   | Millie Type. application/put   |                        |

### **RESEARCH & RELATED BUDGET - Cumulative Budget**

|                                                    | Totals (\$) |              |
|----------------------------------------------------|-------------|--------------|
| Section A, Senior/Key Person                       |             | 190,190.00   |
| Section B, Other Personnel                         |             | 621,500.00   |
| Total Number Other Personnel                       | 10          |              |
| Total Salary, Wages and Fringe Benefits (A+B)      |             | 811,690.00   |
| Section C, Equipment                               |             |              |
| Section D, Travel                                  |             | 15,000.00    |
| 1. Domestic                                        | 15,000.00   |              |
| 2. Foreign                                         |             |              |
| Section E, Participant/Trainee Support Costs       |             |              |
| 1. Tuition/Fees/Health Insurance                   |             |              |
| 2. Stipends                                        |             |              |
| 3. Travel                                          |             |              |
| 4. Subsistence                                     |             |              |
| 5. Other                                           |             |              |
| 6. Number of Participants/Trainees                 |             |              |
| Section F, Other Direct Costs                      |             | 398,310.00   |
| 1. Materials and Supplies                          | 293,310.00  |              |
| 2. Publication Costs                               | 15,000.00   |              |
| 3. Consultant Services                             |             |              |
| 4. ADP/Computer Services                           |             |              |
| 5. Subawards/Consortium/Contractual Costs          |             |              |
| 6. Equipment or Facility Rental/User Fees          | 70,000.00   |              |
| 7. Alterations and Renovations                     |             |              |
| 8. Other 1                                         | 20,000.00   |              |
| 9. Other 2                                         |             |              |
| 10. Other 3                                        |             |              |
| Section G, Direct Costs (A thru F)                 |             | 1,225,000.00 |
| Section H, Indirect Costs                          |             | 669,879.00   |
| Section I, Total Direct and Indirect Costs (G + H) |             | 1,894,879.00 |
| Section J, Fee                                     |             |              |
| Section K, Total Costs and Fee (I + J)             |             | 1,894,879.00 |

### **Budget Justification**

#### **Personnel Justification**

Fang Li, PhD, Principal Investigator (2.4 calendar months), 20% effort, will be responsible for laboratory management and supervision of the projects, including experimental design, execution, data analysis, and write-up.

One Postdoctoral Scientist (To be named) (12.00 calendar months), 100% effort, will be responsible for conducting experiments on (i) biochemical analysis of the interactions between 2019-nCoV RBD and human ACE2 (aim 1); (ii) biochemical analysis of the interactions between 2019-nCoV RBD and ACE2 from other species (aim 1); (iii) biochemical analysis of the roles of proteases in 2019-nCoV entry (aim 1); (iv) 2019-nCoV evolution through phage or mammalian cell display of its RBD targeting ACE2 from different host species (aim 2).

One Postdoctoral Scientist (To be named) (12.00 calendar months), 100% effort, will be responsible for conducting experiments on (1) crystal structure of 2019-nCoV RBD complexed with human ACE2 (aim 1); (ii) crystal structures of 2019-nCoV RBD complexed with ACE2 from different animal species (aim 1); (iii) cryo-EM structures of 2019-nCoV spike trimer in the pre-fusion and post-fusion states (aim 1); (iv) 2019-nCoV evolution through structure-based design 2019-nCoV spike RBD mutations (aim 2).

#### **Research Supplies Justification**

Research supplies will include reagents for molecular biology, cell culture, protein purification, protein biochemistry, protein crystallization, and electron microscopy. More specifically, research supplies will include cloning enzymes, restriction enzymes, plasmid purification kits, DNA retraction kits, insect cells, insect cell culture media, mammalian cells, mammalian cell culture media, protein purification columns, crystallization kits and plates, crystal freezing tools, electron microscopic grids and tools, Biacore chips, AlphaScreen beads and plates, and pseudovirus assay reagents.

Year 1 = \$58,662 Year 2 = \$58,662 Year 3 = \$58,662 Year 4 = \$58,662 Year 5 = \$58,662

#### **Equipment of Facility Rental/User Fees**

Cryo-electron microscopy data collections: Three data collections are expected each year on the cryo-electron microscopy structures of 2019-nCoV spike trimer (alone or in complex with receptor; prefusion conformation or postfusion conformation). Data collections will be done at Arizona State University where we have collected data previously. The data collection costs ~\$2000 per day, and each data collection takes ~2 days. \$12,000/year

Use of services from several on-campus labs, such as robot crystallization lab, mass spectrometry lab, and protein sequencing lab. \$2,000/year

#### Travel

For the PI and the postdoctoral researchers, on average two trips to National synchrotron laboratories for X-ray data collection, and one trip to a national conference. \$3,000/year

#### Publication

On average three publications will be expected per year. \$3,000/year

#### **Equipment Maintenance**

Purchase of service contracts for equipments such as AKTA purification system, centrifuges, ultracentrifuges, and insect cell shaker/incubators. \$4,000/year

#### **Indirect Costs**

The University of Minnesota has a negotiated rate of 54% MTDC through 7/2021 and 55% MTDC effective thereafter. Indirect costs requested equal \$672,327.

## PHS 398 Cover Page Supplement

| 1. Vertebrate Animals Section                                                                                                                                                                                                                                                                                                                         |  |  |  |  |
|-------------------------------------------------------------------------------------------------------------------------------------------------------------------------------------------------------------------------------------------------------------------------------------------------------------------------------------------------------|--|--|--|--|
| Are vertebrate animals euthanized?                                                                                                                                                                                                                                                                                                                    |  |  |  |  |
| If "Yes" to euthanasia                                                                                                                                                                                                                                                                                                                                |  |  |  |  |
| Is method consistent with American Veterinary                                                                                                                                                                                                                                                                                                         |  |  |  |  |
| Medical Association (AVMA) guidelines?         If "No" to AVMA guidelines, describe method and         provide scientific justification                                                                                                                                                                                                               |  |  |  |  |
| 2. *Program Income Section                                                                                                                                                                                                                                                                                                                            |  |  |  |  |
| *Is program income anticipated during the periods for which the grant support is requested?                                                                                                                                                                                                                                                           |  |  |  |  |
| Yes X No<br>If you checked "yes" above (indicating that program income is anticipated), then use the format below to reflect the amount and<br>source(s). Otherwise, leave this section blank.                                                                                                                                                        |  |  |  |  |
| *Budget Period *Anticipated Amount (\$) *Source(s)                                                                                                                                                                                                                                                                                                    |  |  |  |  |
| 3. Human Embryonic Stem Cells Section                                                                                                                                                                                                                                                                                                                 |  |  |  |  |
| *Does the proposed project involve human embryonic stem cells?                                                                                                                                                                                                                                                                                        |  |  |  |  |
| If the proposed project involves human embryonic stem cells, list below the registration number of the specific cell line(s) from the following list:<br>http://stemcells.nih.gov/research/registry/. Or, if a specific stem cell line cannot be referenced at this time, please check the box indicating that<br>one from the registry will be used: |  |  |  |  |
| <b>Cell Line(s):</b> Specific stem cell line cannot be referenced at this time. One from the registry will be used.                                                                                                                                                                                                                                   |  |  |  |  |

## PHS 398 Cover Page Supplement

| 4. Inventions and Patents Section (RENEWAL)               |
|-----------------------------------------------------------|
| *Inventions and Patents: Yes X No                         |
| If the answer is "Yes" then please answer the following:  |
| *Previously reported: Yes No                              |
| 5. Change of Investigator / Change of Institution Section |
| Change of Project Director / Principal Investigator       |
| Name of former Project Director/Principal Investigator    |
| Prefix:                                                   |
| *First Name:                                              |
| Middle Name:                                              |
| *Last Name:                                               |
| Suffix:                                                   |
| Change of Grantee Institution                             |
| *Name of former institution:                              |
|                                                           |

| Introduction                                                                  |                                              |
|-------------------------------------------------------------------------------|----------------------------------------------|
| 1. Introduction to Application<br>(or Resubmission and Revision applications) |                                              |
| Research Plan Section                                                         |                                              |
| 2. Specific Aims                                                              | Baric_Specific_Aims_Final1043902868.pdf      |
| 3. Research Strategy*                                                         | Baric_Research_Plan_Final1043902867.pdf      |
| 4. Progress Report Publication List                                           | Publication_List1043823701.pdf               |
| Other Research Plan Section                                                   |                                              |
| 5. Vertebrate Animals                                                         | Vertebrate_Animals1043823673.pdf             |
| 6. Select Agent Research                                                      | Biohazard_Documents1043823674.pdf            |
| 7. Multiple PD/PI Leadership Plan                                             | Multiple_PD_Plan_Final1043902872.pdf         |
| 8. Consortium/Contractual Arrangements                                        | UMN_Letter_of_Intent_Updated1043823675.pdf   |
| 9. Letters of Support                                                         |                                              |
| 10. Resource Sharing Plan(s)                                                  | Reagent_and_Data_Sharing_final1043902870.pdf |
| 11. Authentication of Key Biological and/or Chemical Resources                | authenticationkeybio1043902871.pdf           |
| Appendix                                                                      |                                              |
| 12. Appendix                                                                  |                                              |

**A. Specific Aims.** The 21<sup>st</sup> century has recorded the emergence of three highly pathogenic respiratory coronaviruses, including Severe Acute Respiratory Coronavirus (SARS-CoV) in 2003, the ongoing Middle East Respiratory Coronavirus (MERS-CoV) in 2012 and a recent SARS-like coronaviruses (SARS2) in Wuhan, China in Dec 2019. The scope of the current SARS2 pandemic is enormous, resulting in >200,000 cases in >100 countries and a ~3.4% mortality rate. Our renewal focus exclusively on

We will reveal the evolutionary pathways that regulate clade1 SARS2 virus emergence and growth in human primary cells and in mice, which is critical for countermeasure development.

To accomplish these goals, two highly experienced senior researchers apply an array of state of the art techniques which include a



Specific Aim 1: Receptor Recognition and cross-species transmission of SARS2 How does receptor usage contribute to cell infection and cross-species transmission of the clade 1 SARS2 like CoV? We hypothesize that receptor usage . Our pioneering structural and molecular studies on the receptor recognition and cross-species transmission of SARS-CoV laid

the foundation for novel research on SARS2. Recently we also determined

Specific Aim 2: Cell entry and cross-species transmission of SARS2. SARS2 has a unique collection of predicted protease cleave sites in the S glycoprotein,

Our previous research in SARS-CoV and MERS-CoV, which proved that host specific protease activities regulate cross species transmission, uniquely position us

Specific Aim 3: Pathogenesis of SARS2 in Mouse Models of Human Disease. SARS2 can use the human (hACE2), but not mouse (mACE2) receptor for entry. The overall goal is to

Our underlying


hypothesis is that

In part 1, we will identify the

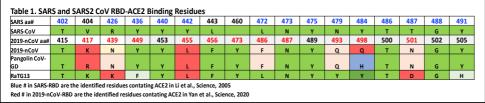
In part 2, we evaluate

. In part 3, we evaluate the outcomes

**Implication beyond SARS-CoV-2.** How should we prevent a disaster like the current SARS2 outbreak from occurring again? The implication of this proposed research goes beyond SARS2 because it aims to understand the



**B.1. Overview of SARS2, SARS-CoV and related bat CoVs:** Coronaviruses (CoV) have a long history of host shifting and most human CoVs likely originated from bats over the past ~600 years. Emerging respiratory viruses represent a huge threat to global health and the stability of global economies. SARS-CoV emerged in 2003 to cause ~8,000 infections and ~800 deaths (*10-13*). A number of closely related SARS-like bat viruses, identified between 2013-2016, were shown to use human ACE2 (hACE2) receptors in vitro and in vivo, predicting future emergence events in human populations (**Fig 1**)(*14, 15*). In 2019, a novel clade I SARS-like group 2b CoV, designated SARS-CoV2 (SARS2) emerged in Wuhan, China in Dec 2019, resulting in >205,000 infections and >8,000 deaths in >100 countries; a global pandemic. The SARS2 mortality rate is ~3.5%, and the elderly experience mortality rates of ~14% (*16-20*). Over 7,000 cases have been reported in all US states. Many of the symptoms caused by SARS2, such as acute respiratory syndrome (ARDS), are similar to those caused by the 2003 SARS-CoV. SARS2 and SARS-CoV are also genetically related, but differ by ~22% (**Fig 1**). Alarmingly, SARS2-related CoVs also exist in bats and pangolins (*21*). Bat virus RaTG13, shares 96% genomic identity with



SARS2, implicating RaTG13 as a potential threat (31). Although pangolins do not appear to be a reservoir to SARS2, pangolin virus is ~10% different and encode an S glycoprotein-receptor binding domain (RBD)

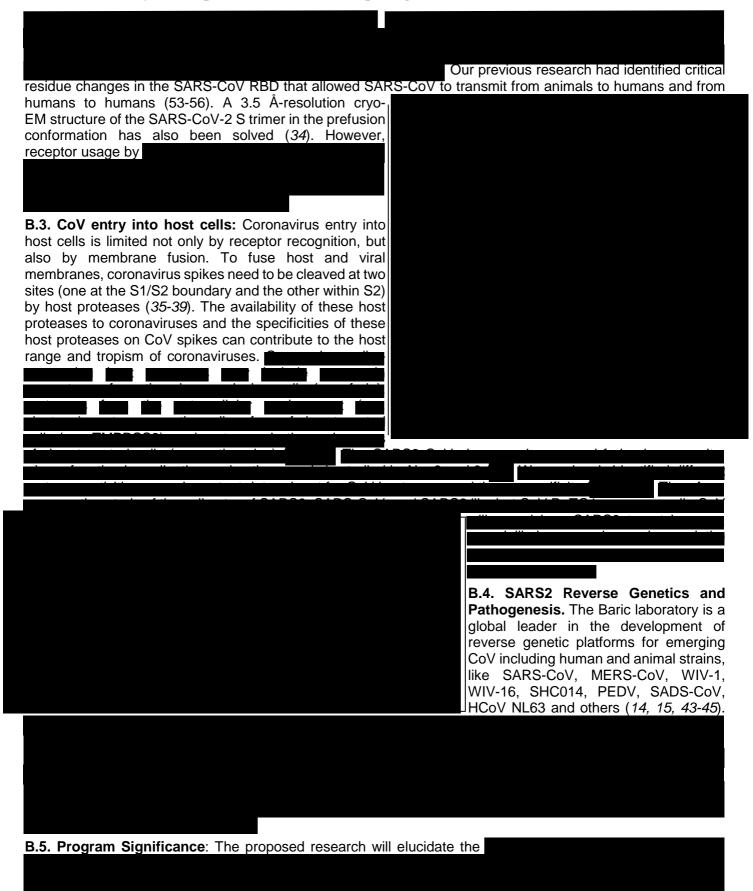
This

that is primed to infect primate cells as well (**Table 1**). Consequently, the animal reservoirs, evolution and long-term threat potential of the epidemic and SARS2-like CoV remains unclear. We investigate the

research is critical for understanding the bio-threat level of these viruses, for developing robust mouse models of human disease, and for preventing and controlling future spread of SARS2 and SARS2-like CoVs in humans.

#### **B.2. CoV-receptor interactions:**

ased on our previous structural studies of SARS-CoV RBD/ACE2 interactions, we have predicted that



It will also provide valuable insights on the emerging

disease potentials of new SARS2-like CoVs. For example, the SARS2-like CoV animal reservoirs remain unknown and may change, as the virus samples new wildlife species regionally as it spreads across the globe.

#### C. Innovation

The primary innovation of the program stems from the proposed

Although bats are the likely natural reservoir of all or most of human CoVs, the cell entry mechanisms and pathogenesis of bat CoVs are poorly understood. Thus, we propose to

Therefore, the proposed research will go beyond the direct implications for preventing and controlling the spread of SARS2 infections in humans, and will establish the fundamental virologic principles that govern cell entry, pathogenesis, and cross-species transmission potential of the 3 group 2b SARS like CoV.


The second program innovation is reflected in the combination of

#### We hypothesize that these

They will be critical reagents for determining the breadth of SARS2 vaccines

and therapeutic antibodies. Moreover, they will encode unique adaptive mutations following recombinant virus experimental evolution in vitro, either using cells that ectopically overexpress different mammalian ACE2 receptors or in mice in vivo, revealing new molecular interaction networks that can govern cross species movement between mammals.

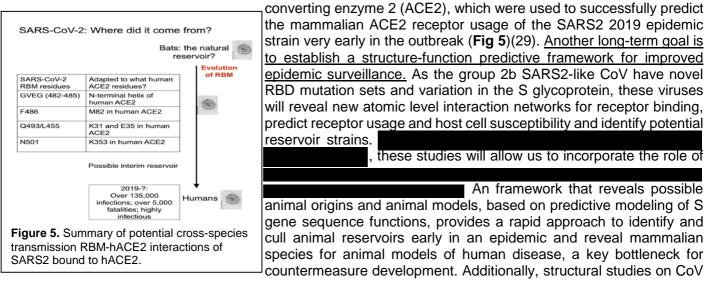
Dr. Li (see CV) has been working on the structural and molecular basis for the receptor recognition and cell entry mechanisms of SARS-CoV and MERS-CoV. He is recognized for pioneering discoveries on the animal origins and cross-species transmissions of SARS and MERS coronaviruses. He has determined many other structures of coronavirus spike proteins using either X-ray crystallography or cryo-EM (**Fig. 4**), and discovered many



molecular mechanisms of coronavirus entry using protein biochemistry and molecular biology tools. His research has been one of the major driving forces in solving the atomic-level interactions that regulate receptor recognition and cell entry of coronaviruses. Previous research on CoVs has firmly demonstrated that it is critical to understand CoV entry and pathogenesis using both in vitro and in vivo approaches. Therefore, the close collaboration between the Baric and Li groups will be key to the success of the proposed research.

The third innovation of the program is the iterative framework of virus-host interaction research that has characterized our collaborations, which aim to identify high threat viruses, facilitate epidemic surveillance and

preparedness, predict species-specific receptor usage, and identify potential animal reservoir hosts and animal models of viruses. More specifically, our decade-long structural studies on the receptor recognition by SARS-CoV have identified key interactions between SARS-CoV spike protein and its host receptor angiotensin-



spikes may reveal important neutralizing epitopes in the RBD, which guide the design of CoV type specific and broad based vaccines.

#### E. Experimental Approach.

#### E.1. Aim 1: Receptor recognition and cross-species transmission of SARS2.

Overview: We will investigate how SARS2 and RaTG13 interact with ACE2 from different host species, and how they have evolved to engage human ACE2. Although SARS2 was isolated from humans and RaTG13 from bats, the close sequence similarity between them suggests that SARS-CoV-2 likely originated from RaTG13 or a more closely related bat coronavirus. In this aim, we will identify the structural and molecular basis for ACE2 recognition by SARS2 and RaTG13, aiming to understand the critical structural determinants for SARS-2 to bind human ACE2 and for bat CoVs to transmit from bats to humans. We will also analyze how SARS2 adapts to ACE2 from other species, revealing potential host range and intermediate hosts. Overall, these studies were crafted to provide key data for understanding the emergence potential of the SARS2-like CoVs and for facilitating epidemic monitoring and the development of broadly cross-protective intervention control strategies. We will use a combination of molecular, biochemical and structural methods. Our previous research has demonstrated the importance of these approaches in understanding disease severity, animal origins and cross-species transmissions of viruses. Our expertise places us in a unique position to carry out these studies. <u>Overall hypothesis of Aim 1: Receptor recognition by SARS2 is an important determinant of the cell infectivity and cross-species transmission (e.g., bat-to-human transmission, either directly or through intermediate hosts) of SARS2.</u>

#### Preliminary data supporting Aim 1

Complementary approaches have shown that SARS-CoV species specificity is primarily determined by the affinity between the viral RBD and host ACE2 in the initial viral attachment step (*48-52*). In a span of about 10 years, we determined a series of crystal structures of SARS-CoV RBD complexed with ACE2. These studies included S glycoprotein RBDs derived from different species specific SARS-CoV-related strains bound to the ACE2 receptor orthologues from different animal species (*53-56*). These structures showed that SARS-CoV RBD contains a core structure and a receptor-binding motif (RBM), and that the RBM binds to the outer surface of the claw-like structure of ACE2 (*54*). Importantly, we identified two virus-binding hotspots on human ACE2 (*53, 55*). A number of naturally selected RBM mutations occurred near these two virus-binding hotspot and these residues largely determined the host range of SARS-CoV. Because of the sequence similarity between 2003 SARS-CoV and 2019 SARS2 spikes, we recently predicted that SARS2 also uses human ACE2 as its receptor (*29*), which has been validated by us 9 (see below) and in other studies (*30-33*).

In a preliminary study, we determined the

#### E.1.1 Subaim 1 - Molecular and structural basis for bat ACE2 recognition by SARS2

<u>Hypothesis</u>: SARS2 RBD can recognize bat ACE2; differences between human ACE2 (hACE2) and bat ACE2 (bACE2) in their SARS2-interacting residues form a critical cross-species barrier for bat to human or human to bat transmission events, which may seed new reservoir species as this virus circumvents the globe. Rationale: Because SARS2 likely originated from bats, we test the hypothesis that it still uses bat ACE2 as

for SARS2, and characterize the binding affinity between

Experimental designs and expected results: (i) We will investigate whether

Potential pitfalls and alternative approaches: We have extensive experience with all of these experimental approaches and hence we do not expect any major technical obstacles. For the alternative hypothesis (i.e., we will analyze the sequences

E.1.2 Subaim 2 - Molecular and structural basis for human and bat ACE2 recognition by RaTG13 Hypotheses:


Rationale: In preliminary studies, we already showed that

| Experimental designs and expected results:                                                                                                                                                                                                                                                                 |  |                                                                                                                                                                                                                                                                                                                                                      |
|------------------------------------------------------------------------------------------------------------------------------------------------------------------------------------------------------------------------------------------------------------------------------------------------------------|--|------------------------------------------------------------------------------------------------------------------------------------------------------------------------------------------------------------------------------------------------------------------------------------------------------------------------------------------------------|
|                                                                                                                                                                                                                                                                                                            |  |                                                                                                                                                                                                                                                                                                                                                      |
|                                                                                                                                                                                                                                                                                                            |  |                                                                                                                                                                                                                                                                                                                                                      |
|                                                                                                                                                                                                                                                                                                            |  |                                                                                                                                                                                                                                                                                                                                                      |
|                                                                                                                                                                                                                                                                                                            |  | المناقد المناطقة الم<br>المناطقة المناطقة الم<br>المناطقة المناطقة الم |
|                                                                                                                                                                                                                                                                                                            |  |                                                                                                                                                                                                                                                                                                                                                      |
|                                                                                                                                                                                                                                                                                                            |  |                                                                                                                                                                                                                                                                                                                                                      |
|                                                                                                                                                                                                                                                                                                            |  |                                                                                                                                                                                                                                                                                                                                                      |
| معادل الشاعة بمعادمة معادمة معادمة المعادلة المعادلة التي المعاد<br>المحمد المعادلة المحمد المعادلة المعاد المعادلة المعاد المعاد المعاد المعاد المعاد المعاد المعاد المعاد المعاد المع<br>المحمد المعاد |  |                                                                                                                                                                                                                                                                                                                                                      |
|                                                                                                                                                                                                                                                                                                            |  |                                                                                                                                                                                                                                                                                                                                                      |
|                                                                                                                                                                                                                                                                                                            |  |                                                                                                                                                                                                                                                                                                                                                      |
| Potential pitfalls and alternative approaches:                                                                                                                                                                                                                                                             |  |                                                                                                                                                                                                                                                                                                                                                      |


#### E.1.3 Subaim 3 – Recognition of ACE2 from different host species (other than bats) by SARS-CoV-2.

<u>Hypothesis</u>: SARS2 RBD can recognize ACE2 from a diversity of animal species, except mice and rats; the binding affinities between SARS2 RBD and ACE2 from different animal species can shed light on the animal origins and potential reservoir species of SARS2.

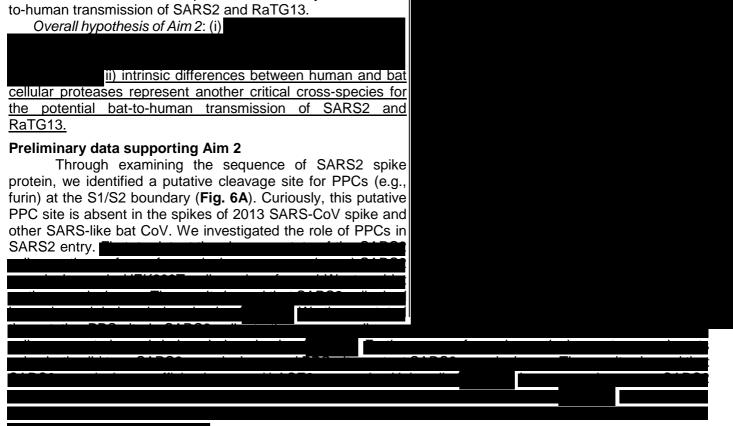
<u>Rationale</u>: Based on the sequence alignment of ACE2 from different species at critical virus-binding residues, we predicted that SARS2 RBD can recognize ACE2 from a diversity of animal species, except mice and rats (29). Consequently, we will experimentally test these predictions using biochemical and structural approaches.



Potential pitfalls and alternative approaches:



Importantly, the role of bat cellular proteases in the cell entry of SARS2 and RaTG13 is unknown. Our previous research on the cross-species transmissions of MERS-CoV and the closely related bat coronavirus HKU4 showed that there exist intrinsic differences between human and bat cellular proteases that contribute to the differential processing of the HKU4 spike in human and bat cells. We will investigate whether the intrinsic difference in human and bat proteases are a key factor in bat-



E.2.1 Subaim 1 – Physiological Triggers that Reprogram SARS2 and RaTG13 Spike Conformations required for Entry into Human Cells. <u>Hypothesis</u>: Both host protease activators and receptor binding play critical roles in the structural changes of SARS2 and RaTG13 spikes and in cell entry of SARS2 and RaTG13.

Rationale:

| Experimental designs and expected results: (i) |  |
|------------------------------------------------|--|
|                                                |  |
|                                                |  |
|                                                |  |
|                                                |  |
|                                                |  |
|                                                |  |
|                                                |  |
|                                                |  |
|                                                |  |
|                                                |  |
|                                                |  |
|                                                |  |
|                                                |  |
|                                                |  |
|                                                |  |
|                                                |  |
|                                                |  |
|                                                |  |

<u>Potential pitfalls and alternative approaches</u>: We have had extensive experience with all of the above assays on coronavirus spike proteins, including in-depth protease sensitivity assay and negative-stain EM assay (*60*). Therefore, we do not expect any major technical problems. As an alternative,

#### E.2.2 Subaim 2 – EM studies of the Conformational Changes of SARS2 and RaTG13 spikes

<u>Hypothesis</u>: (i) In the presence of the triggers identified in subaim 1, SARS2, RaTG13 and 2003 SARS-CoV spikes transition from pre-fusion to post-fusion structures; (ii) comparison of the tertiary structures of these prefusion and postfusion structures will inform cell entry mechanisms and identify potential targets for antivirals. Rationale:

| Europeins antisk des inner and europeited measulter |
|-----------------------------------------------------|
| Experimental designs and expected results:          |
| (i) We aim to                                       |
|                                                     |
|                                                     |
|                                                     |
|                                                     |
|                                                     |
|                                                     |
|                                                     |
|                                                     |
|                                                     |
|                                                     |
|                                                     |
|                                                     |
|                                                     |
|                                                     |
|                                                     |
|                                                     |
|                                                     |
|                                                     |

Potential pitfalls and alternative approaches: As we have determined the cryo-EM structures of several CoV spike proteins either alone or in complex with receptor (7, 60, 66), we do not expect any major technical problems.

**E.2.3 Subaim 3 – Differential processing of SARS2 and RaTG13 spikes by human and bat proteases.** <u>Hypothesis</u>: In addition to receptor binding, intrinsic differences between human and bat cellular proteases function as a critical cross-species barrier for the potential bat-to-human transmission of SARS2.

<u>Rationale</u>: In previous studies (*6*, *42*), we showed that MERS-CoV spike, but not HKU4 spike, can be processed by human PPCs and human lysosomal proteases. However, HKU4 spike can be processed by the corresponding bat cellular proteases and proteases are key for virus recovery (*5*). Thus, intrinsic differences between human and bat cellular proteases form a critical cross-species barrier for group 2C MERS-like CoV transmission from bats to humans. We further showed that different lysosomal proteases are a critical determinant of coronavirus tropism (*4*). In this subaim, we will examine the functional differences between the bat and human cellular proteases that lead to potential differential processing of SARS2 and RaTG13 spikes.



<u>Expected results, potential pitfalls and alternative approaches</u>: Our focus is the cellular proteases that are main players in processing CoV spikes and enhance CoV entry (e.g. furin, cathepsin L, cathepsin B). However, if they do not process the SARS2 spike, we will focus on other PPCs and lysosomal proteases (4).

E3. Aim 3. Pathogenesis of SARS2 and SARS2-like CoV in Mouse Models of Human Disease. *Rationale*: The overall goal is to identify key interaction networks that regulate

E3a. Identifying Mutation Sets that Promote Clade I Group 2b SARS2 Entry in vitro and in vivo. i) Introduction of Human Residues in mACE2 Receptors. Our modeling has predicted key interaction residues in the mACE2 that impede SARS2 binding (29). Using our previously described approach to map key species specific interaction residues that govern mouse and human MERS dipeptidyl peptidase receptor usage (67, 68), we will systematically

**E3b.** Developing CRISPR-Gene Edited Chimeric mACE2 Transgenic Mice. *i)* CRISPR Gene Edited Transgenic Mice. We have previously used CRISPR-CAS9 gene editing to produce a robust mouse model for MERS-CoV pathogenesis in vivo (1). Using established approaches, we will initially use the CRISPR-CAS9 system to program




CoV replicates but does not produce clinical disease in standard laboratory mice (69). In contrast, SARS2 does not replicate in standard laboratory mice. Given its similar S-RBD, it seems likely that **Contrast and and laboratory** mice.

We will collect lungs, brain and liver and RNA at each designated time point, and evaluate virus titers by plaque assay. Tissues will be scored for pathologic changes and viral antigen in the lung using immunohistochemistry and an American Thoracic Society Lung Injury Scoring

system, as described by our group (70). Virus tropism will be determined by immunohistochemistry using antisera targeting the SARS2 nucleocapsid protein as previously described by our group (71). If serious disease is noted in transgenic animals (e.g., acute lung injury, significant weight loss (>20%) or death), flow cytometry will evaluate changes in leukocyte populations on days 4 and 7 post-infection as described previously (72). ■

**E3c. Impact of in vitro evolved and structure-guided mutations on viral pathogenesis.** *Rational*: A goal is to make a mouse adapted version of SARS2. We recognize the possibility of two distinct animal models being available for our downstream studies, allowing us to evaluate targeted mutations in the background either of a mouse-adapted strain or in humanized knockin mice. If mouse adapted viruses are available, we will prioritize GOF experiments in these genetic backbones, as these viruses will likely poorly recognize hACE2 receptors and hence minimize P3C0 concerns. In contrast, LOF mutants will be constructed in wildtype SARS2 and RaTG13 genetic backgrounds, as these will also minimize P3C0 concerns and be tested in chimeric h/mACE2 mice.

i) SARS2 Mouse adapted Mutations. Guided by studies by the Li laboratory in Aim 1, we will introduce mutations that are predicted to



| ii) In vivo Mouse Stud | dies. |  |  |
|------------------------|-------|--|--|
|                        |       |  |  |
|                        |       |  |  |
|                        |       |  |  |
|                        |       |  |  |
|                        |       |  |  |
|                        |       |  |  |
|                        |       |  |  |
|                        |       |  |  |
|                        |       |  |  |
|                        |       |  |  |
|                        |       |  |  |

**E3d.** Expected Outcomes/Alternative Approaches. Given our previous success (1), we do not anticipate problems with isolating gene edited chimeric h/mACE2 receptors that program efficient replication and pathogenesis of SARS2 and RaTG13 infection in vivo. However,

If necessary, virus will be serially

passaged at

| Figure 8. Timeline of Program Research Aims and Subaims | Year 1 | Year 2 | Year 3 | Year 4 | Year 5 |
|---------------------------------------------------------|--------|--------|--------|--------|--------|
| Aim 1a.                                                 |        |        |        |        |        |
| Aim 1b.                                                 |        |        |        |        |        |
| Aim 1c.                                                 |        |        |        |        |        |
| Aim 1d. I                                               |        |        |        |        |        |
| Aim 2a. :                                               |        |        |        |        |        |
| Aim 2b.                                                 |        |        |        |        |        |
| Aim 2c.                                                 |        |        |        |        |        |
| Aim 2d.                                                 |        |        |        |        |        |
| Aim 3a. I                                               |        |        |        |        |        |
| Aim 3b.                                                 |        |        |        |        |        |
| Aim 3c.                                                 |        |        |        |        |        |
| Aim 3d.                                                 |        |        |        |        |        |

**E4. Summary and Timeline**. We will initiate all aims simultaneously (**Fig 8**). However, biochemical and atomic structures will influence the start periods for downstream subaims in Aims 1-3. We note that the research program will provide an array of animal models of human disease, molecular clones, and recombinant viruses encoding indicator genes, atomic level structures and detailed insights into the molecular and structural basis for SARS2-like bat coronavirus receptor usage and cross species transmission mechanisms. Consequently, the program bridges basic science investigations and translates these discoveries into key resource opportunities that support countermeasure development, which is critical for global health preparedness and response to the COVID-19 pandemic.

## **Publications Reported for this Reporting Period**

| NIH Public Access<br>Compliance | Citation                                                                                                                                                                                                                                                                                                                                                                                                                                                                                                                                                |
|---------------------------------|---------------------------------------------------------------------------------------------------------------------------------------------------------------------------------------------------------------------------------------------------------------------------------------------------------------------------------------------------------------------------------------------------------------------------------------------------------------------------------------------------------------------------------------------------------|
| Complete                        | Wan Y, Shang J, Sun S, Tai W, Chen J, Geng Q, He L, Chen Y, Wu<br>J, Shi Z, Zhou Y, Du L, Li F. <u>Molecular Mechanism for Antibody-</u><br><u>Dependent Enhancement of Coronavirus Entry.</u> J Virol. 2020 Feb<br>14;94(5). doi: 10.1128/JVI.02015-19. Print 2020 Feb 14. PubMed<br>PMID: 31826992; PubMed Central PMCID: PMC7022351.                                                                                                                                                                                                                 |
| Complete                        | Wahl A, De C, Abad Fernandez M, Lenarcic EM, Xu Y, Cockrell AS,<br>Cleary RA, Johnson CE, Schramm NJ, Rank LM, Newsome IG,<br>Vincent HA, Sanders W, Aguilera-Sandoval CR, Boone A,<br>Hildebrand WH, Dayton PA, Baric RS, Pickles RJ, Braunstein M,<br>Moorman NJ, Goonetilleke N, Victor Garcia J. <u>Precision mouse</u><br><u>models with expanded tropism for human pathogens.</u> Nat<br>Biotechnol. 2019 Oct;37(10):1163-1173. doi: 10.1038/s41587-019-<br>0225-9. Epub 2019 Aug 26. PubMed PMID: 31451733; PubMed<br>Central PMCID: PMC6776695. |
| Complete                        | Li F, Du L. <u>MERS Coronavirus: An Emerging Zoonotic Virus.</u><br>Viruses. 2019 Jul 19;11(7). doi: 10.3390/v11070663. PubMed<br>PMID: 31331035; PubMed Central PMCID: PMC6669680.                                                                                                                                                                                                                                                                                                                                                                     |
| Complete                        | Comar CE, Goldstein SA, Li Y, Yount B, Baric RS, Weiss SR.<br>Antagonism of dsRNA-Induced Innate Immune Pathways by NS4a<br>and NS4b Accessory Proteins during MERS Coronavirus Infection.<br>mBio. 2019 Mar 26;10(2). doi: 10.1128/mBio.00319-19. PubMed<br>PMID: 30914508; PubMed Central PMCID: PMC6437052.                                                                                                                                                                                                                                          |
| Non-compliant                   | Cui J, Li F, Shi ZL. <u>Origin and evolution of pathogenic</u><br><u>coronaviruses.</u> Nat Rev Microbiol. 2019 Mar;17(3):181-192. doi:<br>10.1038/s41579-018-0118-9. Review. PubMed PMID: 30531947.                                                                                                                                                                                                                                                                                                                                                    |
| Complete                        | Algaissi A, Agrawal AS, Han S, Peng BH, Luo C, Li F, Chan TS,<br>Couch RB, Tseng CK. <u>Elevated Human Dipeptidyl Peptidase 4</u><br><u>Expression Reduces the Susceptibility of hDPP4 Transgenic Mice</u><br>to Middle East Respiratory Syndrome Coronavirus Infection and<br><u>Disease.</u> J Infect Dis. 2019 Feb 15;219(5):829-835. doi:<br>10.1093/infdis/jiy574. PubMed PMID: 30256968; PubMed Central<br>PMCID: PMC6376904.                                                                                                                     |
| Complete                        | van Doremalen N, Schäfer A, Menachery VD, Letko M, Bushmaker<br>T, Fischer RJ, Figueroa DM, Hanley PW, Saturday G, Baric RS,<br>Munster VJ. <u>SARS-Like Coronavirus WIV1-CoV Does Not</u><br><u>Replicate in Egyptian Fruit Bats (<i>Rousettus aegyptiacus</i>).</u> Viruses.<br>2018 Dec 19;10(12). doi: 10.3390/v10120727. PubMed PMID:<br>30572566; PubMed Central PMCID: PMC6316779.                                                                                                                                                               |
| Complete                        | Zheng Y, Shang J, Yang Y, Liu C, Wan Y, Geng Q, Wang M, Baric R,<br>Li F. <u>Lysosomal Proteases Are a Determinant of Coronavirus</u><br><u>Tropism.</u> J Virol. 2018 Dec 15;92(24). doi: 10.1128/JVI.01504-18.<br>Print 2018 Dec 15. PubMed PMID: 30258004; PubMed Central<br>PMCID: PMC6258935.                                                                                                                                                                                                                                                      |

| Complete | Chefer S, Seidel J, Cockrell AS, Yount B, Solomon J, Hagen KR,<br>Liu DX, Huzella LM, Kumar MR, Postnikova E, Bohannon JK,<br>Lackemeyer MG, Cooper K, Endlich-Frazier A, Sharma H,<br>Thomasson D, Bartos C, Sayre PJ, Sims A, Dyall J, Holbrook MR,<br>Jahrling PB, Baric RS, Johnson RF. <u>The Human Sodium Iodide</u><br>Symporter as a Reporter Gene for Studying Middle East<br><u>Respiratory Syndrome Coronavirus Pathogenesis.</u> mSphere. 2018<br>Dec 12;3(6). doi: 10.1128/mSphere.00540-18. PubMed PMID:<br>30541777; PubMed Central PMCID: PMC6291621. |
|----------|-----------------------------------------------------------------------------------------------------------------------------------------------------------------------------------------------------------------------------------------------------------------------------------------------------------------------------------------------------------------------------------------------------------------------------------------------------------------------------------------------------------------------------------------------------------------------|
| Complete | Nakagawa K, Narayanan K, Wada M, Popov VL, Cajimat M, Baric<br>RS, Makino S. <u>The Endonucleolytic RNA Cleavage Function of nsp1</u><br>of Middle East Respiratory Syndrome Coronavirus Promotes the<br>Production of Infectious Virus Particles in Specific Human Cell<br>Lines. J Virol. 2018 Nov 1;92(21). doi: 10.1128/JVI.01157-18. Print<br>2018 Nov 1. PubMed PMID: 30111568; PubMed Central PMCID:<br>PMC6189501.                                                                                                                                            |
| Complete | Gunaratne GS, Yang Y, Li F, Walseth TF, Marchant JS. <u>NAADP-dependent Ca<sup>2+</sup> signaling regulates Middle East respiratory syndrome-coronavirus pseudovirus translocation through the endolysosomal system.</u> Cell Calcium. 2018 Nov;75:30-41. doi: 10.1016/j.ceca.2018.08.003. Epub 2018 Aug 9. PubMed PMID: 30121440; PubMed Central PMCID: PMC6251489.                                                                                                                                                                                                  |
| Complete | Zhao G, He L, Sun S, Qiu H, Tai W, Chen J, Li J, Chen Y, Guo Y,<br>Wang Y, Shang J, Ji K, Fan R, Du E, Jiang S, Li F, Du L, Zhou Y. <u>A</u><br><u>Novel Nanobody Targeting Middle East Respiratory Syndrome</u><br><u>Coronavirus (MERS-CoV) Receptor-Binding Domain Has Potent</u><br><u>Cross-Neutralizing Activity and Protective Efficacy against MERS-</u><br><u>CoV.</u> J Virol. 2018 Sep 15;92(18). doi: 10.1128/JVI.00837-18. Print<br>2018 Sep 15. PubMed PMID: 29950421; PubMed Central PMCID:<br>PMC6146697.                                             |
| Complete | Cockrell AS, Leist SR, Douglas MG, Baric RS. Modeling<br>pathogenesis of emergent and pre-emergent human coronaviruses<br>in mice. Mamm Genome. 2018 Aug;29(7-8):367-383. doi:<br>10.1007/s00335-018-9760-9. Epub 2018 Jul 24. Review. PubMed<br>PMID: 30043100; PubMed Central PMCID: PMC6132729.                                                                                                                                                                                                                                                                    |
| Complete | Luo CM, Wang N, Yang XL, Liu HZ, Zhang W, Li B, Hu B, Peng C,<br>Geng QB, Zhu GJ, Li F, Shi ZL. <u>Discovery of Novel Bat</u><br><u>Coronaviruses in South China That Use the Same Receptor as</u><br><u>Middle East Respiratory Syndrome Coronavirus.</u> J Virol. 2018 Jul<br>1;92(13). doi: 10.1128/JVI.00116-18. Print 2018 Jul 1. PubMed<br>PMID: 29669833; PubMed Central PMCID: PMC6002729.                                                                                                                                                                    |
| Complete | Shang J, Zheng Y, Yang Y, Liu C, Geng Q, Luo C, Zhang W, Li F.<br><u>Cryo-EM structure of infectious bronchitis coronavirus spike protein</u><br><u>reveals structural and functional evolution of coronavirus spike</u><br><u>proteins.</u> PLoS Pathog. 2018 Apr;14(4):e1007009. doi:<br>10.1371/journal.ppat.1007009. eCollection 2018 Apr. PubMed<br>PMID: 29684066; PubMed Central PMCID: PMC5933801.                                                                                                                                                            |

| Complete | Douglas MG, Kocher JF, Scobey T, Baric RS, Cockrell AS.<br><u>Adaptive evolution influences the infectious dose of MERS-CoV</u><br><u>necessary to achieve severe respiratory disease.</u> Virology. 2018                                                                                                                                                                                                                                                                                                     |
|----------|---------------------------------------------------------------------------------------------------------------------------------------------------------------------------------------------------------------------------------------------------------------------------------------------------------------------------------------------------------------------------------------------------------------------------------------------------------------------------------------------------------------|
|          | Apr;517:98-107. doi: 10.1016/j.virol.2017.12.006. Epub 2017 Dec<br>23. PubMed PMID: 29277291; PubMed Central PMCID:<br>PMC5869108.                                                                                                                                                                                                                                                                                                                                                                            |
| Complete | Peck KM, Scobey T, Swanstrom J, Jensen KL, Burch CL, Baric RS,<br>Heise MT. <u>Permissivity of Dipeptidyl Peptidase 4 Orthologs to</u><br><u>Middle East Respiratory Syndrome Coronavirus Is Governed by</u><br><u>Glycosylation and Other Complex Determinants.</u> J Virol. 2017 Oct<br>1;91(19). doi: 10.1128/JVI.00534-17. Print 2017 Oct 1. PubMed<br>PMID: 28747502; PubMed Central PMCID: PMC5599747.                                                                                                  |
| Complete | Anthony SJ, Gilardi K, Menachery VD, Goldstein T, Ssebide B,<br>Mbabazi R, Navarrete-Macias I, Liang E, Wells H, Hicks A,<br>Petrosov A, Byarugaba DK, Debbink K, Dinnon KH, Scobey T,<br>Randell SH, Yount BL, Cranfield M, Johnson CK, Baric RS, Lipkin<br>WI, Mazet JA. <u>Further Evidence for Bats as the Evolutionary Source<br/>of Middle East Respiratory Syndrome Coronavirus.</u> mBio. 2017 Apr<br>4;8(2). doi: 10.1128/mBio.00373-17. PubMed PMID: 28377531;<br>PubMed Central PMCID: PMC5380844. |
| Complete | Menachery VD, Graham RL, Baric RS. <u>Jumping species-a</u><br><u>mechanism for coronavirus persistence and survival.</u> Curr Opin<br>Virol. 2017 Apr;23:1-7. doi: 10.1016/j.coviro.2017.01.002. Epub<br>2017 Mar 31. Review. PubMed PMID: 28214731; PubMed Central<br>PMCID: PMC5474123.                                                                                                                                                                                                                    |
| Complete | Du L, Yang Y, Zhou Y, Lu L, Li F, Jiang S. <u>MERS-CoV spike protein:</u><br><u>a key target for antivirals.</u> Expert Opin Ther Targets. 2017<br>Feb;21(2):131-143. doi: 10.1080/14728222.2017.1271415. Epub<br>2016 Dec 21. Review. PubMed PMID: 27936982; PubMed Central<br>PMCID: PMC5457961.                                                                                                                                                                                                            |
| Complete | Tai W, Wang Y, Fett CA, Zhao G, Li F, Perlman S, Jiang S, Zhou Y,<br>Du L. <u>Recombinant Receptor-Binding Domains of Multiple Middle</u><br><u>East Respiratory Syndrome Coronaviruses (MERS-CoVs) Induce</u><br><u>Cross-Neutralizing Antibodies against Divergent Human and Camel</u><br><u>MERS-CoVs and Antibody Escape Mutants.</u> J Virol. 2017 Jan<br>1;91(1). doi: 10.1128/JVI.01651-16. Print 2017 Jan 1. PubMed<br>PMID: 27795425; PubMed Central PMCID: PMC5165220.                              |
| Complete | Cockrell AS, Baric RS. <u>An effective DNA vaccine platform for</u><br><u>Middle East respiratory syndrome coronavirus.</u> Ann Transl Med.<br>2016 Dec;4(24):499. doi: 10.21037/atm.2016.11.40. PubMed<br>PMID: 28149861; PubMed Central PMCID: PMC5233508.                                                                                                                                                                                                                                                  |
| Complete | Cockrell AS, Yount BL, Scobey T, Jensen K, Douglas M, Beall A,<br>Tang XC, Marasco WA, Heise MT, Baric RS. <u>A mouse model for</u><br><u>MERS coronavirus-induced acute respiratory distress syndrome.</u><br>Nat Microbiol. 2016 Nov 28;2:16226. doi:<br>10.1038/nmicrobiol.2016.226. PubMed PMID: 27892925; PubMed<br>Central PMCID: PMC5578707.                                                                                                                                                           |

| Complete | Du L, Tai W, Yang Y, Zhao G, Zhu Q, Sun S, Liu C, Tao X, Tseng<br>CK, Perlman S, Jiang S, Zhou Y, Li F. <u>Introduction of neutralizing</u><br><u>immunogenicity index to the rational design of MERS coronavirus</u><br><u>subunit vaccines.</u> Nat Commun. 2016 Nov 22;7:13473. doi:<br>10.1038/ncomms13473. PubMed PMID: 27874853; PubMed<br>Central PMCID: PMC5121417. |
|----------|-----------------------------------------------------------------------------------------------------------------------------------------------------------------------------------------------------------------------------------------------------------------------------------------------------------------------------------------------------------------------------|
| Complete | Li F. <u>Structure, Function, and Evolution of Coronavirus Spike</u><br><u>Proteins.</u> Annu Rev Virol. 2016 Sep 29;3(1):237-261. doi:<br>10.1146/annurev-virology-110615-042301. Epub 2016 Aug 25.<br>Review. PubMed PMID: 27578435; PubMed Central PMCID:<br>PMC5457962.                                                                                                 |
| Complete | Yang Y, Liu C, Du L, Jiang S, Shi Z, Baric RS, Li F. <u>Two Mutations</u><br>Were Critical for Bat-to-Human Transmission of Middle East<br><u>Respiratory Syndrome Coronavirus.</u> J Virol. 2015 Sep;89(17):9119-<br>23. doi: 10.1128/JVI.01279-15. Epub 2015 Jun 10. PubMed PMID:<br>26063432; PubMed Central PMCID: PMC4524054.                                          |

#### E. Vertebrate Animals.

**Description**. The goal of these studies is to identify an improved animal model for SARS 2 pathogenesis and to identify genetic determinants associated with adverse outcomes in vivo. Animal research plays a key role in the development of vaccines and therapeutics by providing performance metrics and insight into the mechanism of action, safety and potential adverse events. Animals models that capture the disease severity and pathogenic outcomes of human infections provide the most robust models for evaluating countermeasure performance in vivo and this proposal seeks to develop CRISPR gene edited knockin transgenic mouse models of human disease, as well as using structure-guided design to build improved mouse adapted strains. This information is essential for the progression of drugs and vaccines to human clinical trial. Animal experiments with mice will be performed at the University of North Carolina (UNC) in dedicated BSL3 facilities under the direction of the research PI. Prior to infection studies, the animals will be maintained in Sealsafe<sup>™</sup> HEPA-filtered air in/out unit or compatible system for at least one week prior to virus challenge. In addition, our laboratory personnel inspect animals daily and any animal in distress is immediately euthanized (moribund, unresponsive, loss of more than approved percentage of starting weight). Animal care and housing at UNC follows IACUC recommendations and all personnel have attended mandatory IACUC training courses. A trained veterinarian is on call to assist in animal care and husbandry. Below we summarize the description of procedures for each specific Aim, justifications, minimization and pain and distress and methods for euthanasia.

- Species: Mus musculus; BALB/c, C57BL/6mouse lines and transgenic hACE2 mice;
- **Ages**: Adults 8-10 weeks of age, as noted Sex: Females and an assortment of males used in validation studies.

#### 2. Justifications

This proposal aims to develop an improved mouse model for SARS-CoV 2 replication and pathogenesis in mice. The work described above will provide key proof of principle data. These studies cannot be done without vertebrate animals. There is no *in vitro* system that accurately mimics virulence of either SARS2 or its closely related SARS2-like strains like RaTG13 or pandolin virus infection in animals or humans or that would accurately predict the outcome of infection. At this time, there is no substitute for in vivo efficacy studies. Our studies are designed with the fewest number of animals while retaining statistical significance. The numbers of animals proposed in this study will provide robust statistical confidence of our results. Importantly, the goal is to identify models is that not only drive high titer replication limited to the lung, severe end stage lung disease consistent with acute respiratory disease syndrome (ARDS), and measureable decreases in pulmonary function, but to also develop less serious disease models that capture the range of phenotypes seen in human populations. Thus, these models are designed to accurately recapitulate many aspects of the human disease phenotypes and will provide essential information for the development of vaccines that are efficacious for both epidemic and emerging CoV strains.

#### 3. Minimization of Pain and Distress.

Gene edited mice that encode functional mACE2 receptors for SARS2 infection will likely develop serious lung disease, which may or may not progress to death. Mouse adapted strains of SARS2 are anticipated to replicate efficiently in the lungs of mice and should produce significant disease in young and aged animals, including acute onset respiratory distress syndrome, a clinically devastating end stage lung disease with 50% mortality rates. Mice will be closely monitored daily for signs of clinical disease. Since analgesics may affect the outcome of infections, analgesics will not be used and we will rely on close monitoring and euthanasia of sick animals to prevent undue pain and suffering. In general, animals will be euthanized if they approach losing 30% of their starting weight; we recognize that this is a significant weight loss, but it is acceptable in these studies as some animals can recover from >25% weight loss after highly pathogenic coronavirus infection. Moreover, we are establishing a critical disease model, requiring significant morbidity and mortality outcomes. After establishing the model, we likely can alter our weight loss euthanasia requirements to 20% reductions in overall weight loss endpoints, as outcomes are known. We will euthanize moribund animals, regardless of weight loss criteria. For rodents, euthanasia will be performed by overdose with isoflurane. This will immediately be followed by organ harvest/exsanguinations, as prior treatment with these agents ensure that the animals will not suffer during this procedure due to operator error. This approach was chosen because unconsciousness and death occur quickly and the method is consistent with the recommendations of the Panel on Euthanasia of the American Veterinary Medical Association.

Animals will be monitored twice a day during the course of the infection between 20-30% weight loss. With each health check, room conditions (temperature and humidity) will be recorded and specific illness symptoms will be

noted (e.g., rapid body weight loss, lethargy, hunched posture, ruffled fur). Monitoring will also be performed by staff and/or veterinarians or researchers. Researchers will communicate with veterinarians and staff if any question or need arises. The illness experienced by the animals exposed to SAR2 infections cannot be treated because any treatment would interfere with the outcome of the study, thus making the data uninterpretable. That is, treatment will interfere with the course of disease and the identification of potential correlates of immunity. Nonsteroidal anti-inflammatory drugs cannot be used because these drugs produce profound effects on the immune system, such as inhibition of prostaglandin and leukotriene synthesis, stabilization of lysosomal membranes that may reduce the release of cytokines. Opiates are not indicated since the pain resulting from influenza virus infection is a non-specific malaise which would likely not be affected by opioids. Many opioids could also increase mortality due to effects on the cardiovascular or respiratory systems.

#### 4. Method of Euthanasia

<u>Criteria for euthanasia</u>: Animals will be euthanized (isoflurane overdose followed by organ harvest) at the point at which they become moribund, lose over 20 percent of their starting weight (or up to 30 percent of their starting weight if the animals are being maintained under the weight loss exception), reach a clinical score of 4 or higher or reach pre-determined endpoints (ranging from 1 to 7 days post infection), whichever comes first.

- 0. No clinical signs
- 1. Ruffled fur.
- 2. Ruffled fur with hunched posture (only slight or no signs of dehydration)

3. As above with more severe signs of dehydration and some loss of body strength, some loss of spontaneous morbidity

4. Marked loss of spontaneous morbidity and pronounced dehydration

5. Moribund: unresponsive to stimuli and pronounced eye squint

-All scores except 5 can be qualified with a 0.5 for severity

-Any animal that reaches a clinical score of 4 or more will be euthanized immediately

#### Biohazards.

The proposal will use SARS-CoV, SARS2, RaTG13 and PaDCoV in the BSL3 facilities at UNC. Although SARS-CoV and SARS2 are highly pathogenic in humans, causing mortality rates of 10% and 3.4% respectively, RaTG13 and PaDCoV are zoonotic viruses which have not been shown to infect humans, while noting that their receptor binding domains appear compatible with using the human ACE2 receptor for docking and entry into cells. It is not clear whether these zoonotic strains encode protease sites that are permissive for human cell proteases.

#### Select Agent Research.

**Select Agent(s) to be used in the proposed research.** We propose using severe acute respiratory syndrome coronavirus (SARS-CoV) and SARS-CoV genome RNA (isolated using TRIzol) in this proposal. We note that the wildtype SARS-CoV strain will be fleetingly used within this new protocol, mostly focused on evaluating pathogenesis in chimeric h/mACE2 transgenic mice. *While it is not a select agent,* we will also study the SARS-CoV2 (SARS2), which is responsible for COVID-19 as well as derivatives of this virus using reverse genetics. The majority of the research program (>95%) focuses on the non-select agent SARS2. We will also study two non-select zoonotic group 2b SARS2-like CoV, RaTG13 (a bat SARS2-like CoV) and Pandolin coronavirus (PaDCoV), which will be resurrected using synthetic genomics based approaches during the course of the program. All virus stocks and live virus experiments will be conducted in the BSL3.

**Registration status of all entities where select agent(s) will be used.** UNC-Chapel Hill is currently registered with the CDC for select agent use, including SARS-CoV, as required by select agent regulations (42 CFR 73).

Facilities where the select agent(s) will be used. SARS-CoV will be manipulated in research activities including establishment of viral replication curves, infection of rodent animal models and performance of plaque assays in laboratory spaces that meet operational and procedural criteria for BSL-3 activities as outlined in the CDC/NIH "Biosafety in Microbiological and Biomedical Laboratories", 5<sup>th</sup> edition, as well as BSL-3 criteria outlined in the NIH Guidelines for Research Involving Recombinant or Synthetic Nucleic Acid Molecules (April 2016). In addition, all mouse studies at UNC-Chapel Hill will be performed in an approved and registered BSL-3/ABSL-3 laboratory equipped with Techniplast Sealsafe™ HEPA-filtered animal housing for rodents. All animal protocols will be approved by the UNC-Chapel Hill IACUC.

UNC BSL-3/ABSL-3/select agent laboratories are equipped with biosafety cabinets, incubators, centrifuges with containment features, cold storage units, an autoclave, sink, eyewash and life safety equipment, and mechanical system monitors and alarms to support effective isolation and containment of operations involving SARS-CoV. The anterooms to the BSL-3 laboratories house PAPR charging stations, laboratory and safety supplies, and a changing area. For both the BSL-2 and BSL-3 select agent spaces, access to select agents is restricted by the door between the hallway and anteroom and the door between the anteroom and BSL-3 space, requiring a combination of swipe card and punch code for entry. All select agent materials are stored in locked freezers and incubators. SARS2 and derivative viruses will also be studied in these facilities.

**Procedures for monitoring possession, use and transfer of select agents.** All personnel who will have access to select agent-regulated materials have been added to the Select Agent registration following security risk assessments prescribed by the CDC Select Agent Program. Personnel have completed training in all aspects of select agent compliance requirements and have adopted changes to standard operating procedures as applicable to assure that these requirements are met. Personnel will follow all procedures prescribed for accessing and securing the laboratory, documenting laboratory activities and materials used, and responding to incidents that could result in theft, loss, or release of select agent-regulated materials. Transfers of select agent-regulated materials will be coordinated by the laboratory managers and Responsible Official in accordance with standard operating procedures, including obtaining appropriate permits for shipping select agent materials and observing all regulations for shipping, both under dangerous goods and select agent regulations. Transfer of select agent RNA in TRIzol from registered BSL-3 to registered BSL-2 space and cDNA from registered BSL-2 space is conducted according to current select agent rules, regulations, and guidelines, including the new inactivation policies released in 2017.

**Biosafety, biocontainment, and security of the select agent(s).** The Baric laboratories have been operational with BSL-3 core policies and procedures for more than a decade. Standard operating procedures at BSL-3 have

been reviewed and approved by the UNC Chapel Hill Institutional Biosafety Committee and undergo both annual review and approval as well as updates as laboratory processes change or biosafety procedures evolve. The content of these documents has been formatted to conform to select agent regulations for the biosafety, security, and incident response plans. Additionally, lab-specific security risk assessments have been completed and recommendations implemented to ensure that security measures and procedures are sufficient to effectively minimize the possibility of unauthorized access to select agent-regulated materials. The UNC Chapel Hill facilities have undergone multiple CDC inspections and are currently in compliance with CDC requirements relating to SARS-CoV and select agent status. Our three-year renewal inspection is scheduled for June 2018 and we anticipate remaining compliant for another three years. All procedures involving SARS-CoV, SARS2, and SARS2-like CoV use safety tested protocols and samples to demonstrate virus inactivation prior to removal from our BSL3 facilities.

**Biocontainment resources.** All BSL-3 laboratories are under negative pressure, with redundant systems to ensure that negative pressure is maintained. All BSL-3 facilities have autoclaves to decontaminate waste materials as well as approved protocols for treatment or inactivation of any materials leaving the laboratory. All personnel are extensively trained in basic virology and safety protocols before being approved for select agent work and undergo additional extensive training to work with SARS-CoV as a BSL-3 pathogen. In both laboratories, annual testing is performed to verify that biosafety cabinets, laboratory supply/exhaust systems (including alarms), and other laboratory equipment are functioning as designed. The laboratories are secured at all times, and only personnel who have successfully completed Select Agent clearance and laboratory specific training requirements are permitted to enter without an escort. Procedures for SARS2 research are virtually identical to that of SARS-CoV.

**P3CO Research**. Recognizing the implementation of new gain of function research guidelines under P3CO, SARS-CoV and MERS-CoV are subject to these guidelines, and as such, reverse genetic studies are subject to review. Our group has considerable expertise in interfacing with the appropriate NIH P3CO institutional review boards to review, revise and finalize research designs that have the potential to modify pathogenesis or transmissibility in mammals. We are not proposing to genetically manipulate SARS-CoV or MERS-CoV over the course of this proposal.

The classification of the SARS2 virus for P3CO research Is uncertain as the WHO nor the NIH has not declared SARS2 as a pandemic pathogen. We will Introduce targeted changes that could change virus pathogenic outcomes In mice and/or remove protease cleavage sites, which could alter tissue tropism, pathogenesis or transmission. However, In both cases we are Introducing changes that: I) remove protease cleavage sites (Loss of function), or 2) alter mouse ACE2 receptor usage, which Is predicted to attenuate SARS2 usage of human ACE2 receptors; thereby, both approaches will likely attenuate virus replication and/or pathogenesis In human cells or hACE2 transgenic mouse models of human disease. We will test these hypotheses using reagents and tools available in the laboratory.

Naturally, we will also follow NIH and our local IBC recommendations including the submission of appropriate paperwork requests, regarding whether the experiments included In the proposal represent P3CO research.

Multiple PD/PI Leadership Plan. We are proposing a Multiple Principle Director/PI leadership plan to lead this multi-investigator RO1 renewal application. Drs. Baric and Li have overlapping and complementary skill sets providing the depth and breadth of knowledge that is necessary to administrate efficiently this multi-investigator RO1 proposal. They have worked closely to develop the preliminary data for this application jointly leading the first 5 year cycle of this application. Both groups have independent budgets and direct overlapping circles of research. Dr. Li will oversee biochemistry and structural biology studies, set priorities in this area and work closely with Dr. Baric to maximize productivity and collaboration. Dr. Baric will oversee the reverse genetics, BSL3 virologic studies in cell culture and in animals, setting priorities in this area and working closely with the Li laboratory to maximize productivity and collaboration. Drs. Baric and Li will jointly set priorities for collaborative interaction, assigning members from each laboratory to work together to promote research productivity. One driving justification for use of co-directors for this project is the shared development of key preliminary findings and reagents that support the development of this proposal. A second driving justification is that overlapping skill sets provide greater coverage and understanding of the complex, interdisciplinary research that is being proposed in this application. Co-directors also allow us to leverage resources from both home universities. Dr. Li is the leading expert in understanding the structure-function relationships associated with coronavirus-receptor interactions, cross species transmission mechanisms and the biochemistry of entry. Dr. Baric is a leading expert in coronavirus reverse genetics, coronavirus pathogenesis, experimental evolution and the regulation of cross species transmission. Dr. Baric has directed large PO1 and multi-investigator R01's. The two investigators secure and regulate usage of over 1200 sq ft. of BSL3 space as well as associated BSL2 facilities (e.g., ~3,500 sq ft.) that are critical for ensuring program progress, continuity and productivity. Most importantly, the two investigators respect each other's knowledge and managerial space, are amenable to compromise, enjoy working together and have an amiable relationship for several years. We are in 100% agreement that this organizational strategy is appropriate for maximal productivity and scientific vigor.

The proposed Research Program involves two laboratories housed at two different locations in the US. Should one Co-director be traveling, quarantined (SARS2 safety protocols include the possibility of quarantine) or ill, the other co-director will assume full management responsibilities until the situation returns to normal. The Co-directors will discuss progress (alternating group discussions/month), discuss results at a year-end meeting, assist in problem solving and prioritizing future studies, and promote interaction to achieve timely results. Dr. Baric and Li will manage the financial operations of the RO1, although Dr. Baric will serve as contact PI who is responsible for submitting final reports and progress to the NIH. Should the two co-directors disagree on a fiscal or scientific policy with respect to solving a particular problem, they will first work to achieve an amiable solution. In the absence of consensus, we will discuss the situation by democratic purposes (1 vote/director and 1 vote/outside consultant=3 total votes). In the past 5 years of research, Dr. Baric and Dr. Li have always reached an amiable compromise on difficult scientific or fiscal topics.

### UNIVERSITY OF MINNESOTA

Twin Cities Campus

Office of Sponsored Projects Administration

450 McNamara Alumni Center 200 Oak Street S.E. Minneapolis, MN 55455 Office: 612-624-5599 Fax: 612-624-4843

February 6, 2020

Terry Magnuson Vice Chancellor for Research UNC Office of Sponsored Research (OSR) 104 Airport Drive, Suite 2200, CB 1350 Chapel Hill, NC 27599-1350

Reference: Response to NIH PA-19-056, entitled "Cell entry, cross-species transmission and pathogenesis of novel coronavirus from Wuhan", dated February 6<sup>th</sup>, 2020.

Dear Sir or Madam:

This letter confirms that the appropriate program and administrative personnel at the University of Minnesota have reviewed the above referenced Solicitation/RFP/RFA and are committed to enter into a subcontract with The University of North Carolina at Chapel Hill (UNC-CH) for the performance period of 12/1/2020 to 11/30/2025. The work to be performed by the University of Minnesota does not include animal or human research subjects. The UNC-CH Principal Investigator on this proposal is Dr. Fang Li. The University of Minnesota does maintain an active and enforced conflict of interest policy meeting the requirements of 42 CFR Part 50, Subpart F and 45 CFR Part 94. The organization's DUNS number is 555917996.

The Organization's budget, budget justification and scope of work are provided as separate enclosures to this letter. The estimated cost of the proposed subcontract will not exceed \$1,897,327 and includes appropriate direct and indirect costs.

Furthermore, by submission of this commitment letter Organization and its Principal Investigator (PI) certify (1) that the information submitted within the application is true, complete and accurate to the best of the Organization's and PI's knowledge; (2) that any false, fictitious, or fraudulent statements or claims may subject the Organization and PI to criminal, civil, or administrative penalties; and (3) that the PI agrees to accept responsibility for the scientific conduct of the project and to provide the required progress reports if an award is made as a result of UNC-CH's application.

Questions involving programmatic concerns should be directed to the Principal Investigator. If you have fiscal or contractual questions, please contact me at 612/626-7441.

Sincerely,

Brett Carlson Sr. Grant & Contract Administrator

Enclosure: Budget, Justification, Scope of Work

**Driven to Discover** 

**Reagent and Data Sharing**. To share resources with the academic research community, we will use the uniform Material Transfer Agreement (MTA), which acknowledges that the materials are proprietary to Institutions of the Cooperative Agreement and permitting their use in a manner that is consistent with the Bayh-Dole Act and NIH funding requirements. We will establish an MTA agreement between UNC and University of Minn, for sample sharing, although samples have already been shared between laboratories. Our individual NIH research grants require that research be made available to the scientific community and public. The primary method of data sharing is through peer-reviewed publications in scientific journals and by presentation at scientific meetings. In addition, data and results created from NIH supported research will be submitted to NIH in annual progress reports per the terms and conditions of this award.

We note that a SARS2, RaTG13 and PaDCoV molecular clones and a large panel of recombinant viruses, reagents and mouse models of human disease will be developed during the course of this Agreement, many of which will be requested by other research laboratories around the world. We will provide some of these strains through BEI. A portion of our monthly conference call between the Li and Baric laboratories will involve a discussion of requests for reagents/collaborations. Program members have established a consistent process for evaluating requests for samples and reagents from outside scientists. In order of priority, these include: 1) requests for reagents that have been published in peer-reviewed journals; 2) requests which enhance/promote a specific agenda of the program projects and faculty; 3) requests that promote scientifically valid collaborations between project faculty and outside scientists; and 4) overall emerging virus research and public health needs. The general format involves: a) establishing a working knowledge of the research agenda and credentials of the requestor; b) group discussion and agreement, 3) MTA agreement with the appropriate institution, or license agreement with a commercial entity, and 4) inventory checking and sending out of reagents. We will work with the appropriate institutional Technology Transfer Office and individuals involved in these transactions. The goal will be to provide reagents within a few months of receiving a request. Staff will also acquire appropriate letters from the recipient institutions environmental health and safety officers and help coordinate CDC and/or USDA and Department of Commerce permits, prior to shipping of live SARS2, RaTG13, PaDCoV and derivative viruses as appropriate. We have a trained and certified shipper for the Baric laboratory who has shipped and received samples from other groups. The program faculty will not send reagents to individuals or institutions that do not have appropriate documentation of appropriate BSL3 facilities (SARS2), or select agent permits (if appropriate) or that we believe might harbor ill-intentions or are conducting irresponsible research.

**Intellectual Property**. Intellectual property agreements, identified during the course of this project are accomplished by negotiation in good faith among the institutions and inventors.

#### AUTHENTICATION OF KEY BIOLOGICAL RESOURCES

We will ensure that the highest quality of science, public accountability, and social responsibility in the conduct of science is rigorously maintained throughout this proposal. The overall goal is to ensure that the underlying scientific foundation of the project from conception to completion is scientifically sound.

**Cell lines**. We will purchase cell lines from commercial vendors (e.g., ATCC), which confirm the authentication of the cells they supply. We will authenticate continuous and human cell lines by short tandem repeat (STR) profiling (ATCC). For all cell lines, we will create a low-passage (<5 passages) working stock for use across all experiments, and while in use, we will monitor morphology and growth kinetics continuously and perform mycoplasma tests monthly. If cultures exhibit unexpected changes in growth or morphology or test positive for mycoplasma, we will discard them immediately. CRISPR gene knockout cell lines and mice will be validated by PCR and direct sequencing of DNA and by expression analysis to verify that the targeted gene is not expressed. All genetically modified cell lines and mice embryos will be frozen at low passage and maintained in culture only for 10 passage cycles. Once thawed and placed in culture, each CRISPR cell line will be re-evaluated for maintenance of gene targeting. Mice will be deposited in the UNC MMRCC Mouse Resource https://www.med.unc.edu/mmrc/ (see below).

**Plasmids.** We will sequence all cloned genes after their generation, after each PCR amplification, and after other modifications (such as site-directed mutagenesis).

**Structures:** All crystal structures can be authenticated in multiple ways. (i) X-ray data statistics, including l/sigma ratio, R<sub>sym</sub>, resolution range, completeness and redundancy, will be used to authenticate X-ray data. (ii) Electron density maps, particularly unbiased composite omit maps and difference fourier maps, can help authenticate structural models. (iii) Structure refinement statistics, including Rwork, Rfree, B factors, deviations from database structures, will be used to further authenticate structural models.

Coordinates and structure factors will be deposited to the Protein Data Bank (PDB) for public sharing.

**Viruses.** We will sequence recombinant SARS2, RaTG13 and PaDCov wildtype and derivative mutant virus stocks to confirm the absence of unwanted mutations. If we re-amplify a virus stock, we will re-sequence it. Viruses will be grown in cells, tested for the absence of mycoplasma.

**Mice.** We will breed wild-type (WT) C57BL/6J and transgenic h/mACE2 knockin (KO) mice will be maintained at the University of North Carolina at Chapel Hill and will be cryopreserved in the UNC MMRRC. We obtained founder mice for the WT C57BL/6J colony from Jackson Laboratories, which confirms the authenticity of the animals they supply. Transgenic h/mACE2 mice will be backcrossed 2X to wildtype mice to remove spurious mutations introduced by CRISPR/Cas9 gene editing, backcrossed, recovered and the targeted mutations validated in founder lines, which will be genotyped as described below.

**Rodent Genotyping**. Mouse strain genetic validation. Inbred mouse strains are an invaluable tool for biomedical research, and represent a key aspect of this entire program. To ensure that the genetic background of all mice used within this program is known and when applicable they are part of a known inbred strains, we will genotype each mouse strain used within this program on the appropriate MUGA platform (Morgan, AP et.al., G3 2016, Dec 18). The most recent iteration of this state of the art genotyping array contains over 140,000 markers and can be used to precisely determine the genetic background at the substrain level and the precise location (at <1 megabase resolution) of genomic regions derived from different mouse inbred strains. In this way, the identity and genomic integrity of all mice used within these studies will be ensured. As new diagnostic assays become available, we will assess their utility and cost effectiveness the different MUGA arrays and implement them as appropriate.

- Furthermore, for each mutant mouse strain used within the project, positive diagnoses of the mutation will be assessed for each cohort of experimental animals with a diagnostic validated PCR assay or Sanger sequencing diagnostic to ensure proper results.
- Knockin mice will be deposited at the MMRRC housed at the University of North Carolina. The MMRRC is the nation's premier national public repository system for mutant mice. Funded by the NIH continuously since 1999, the MMRRC archives and distributes scientifically valuable spontaneous and induced mutant mouse strains and ES cell lines for use by the biomedical research community. The University of North Carolina is one of the 4 major academic MMRRC centers across the nation.

## PHS Assignment Request Form

|                                                                                                                                                         | PA-19-056                                                                                                         |                                                                                           |                                                               |
|---------------------------------------------------------------------------------------------------------------------------------------------------------|-------------------------------------------------------------------------------------------------------------------|-------------------------------------------------------------------------------------------|---------------------------------------------------------------|
| Funding Opportunity Number:                                                                                                                             |                                                                                                                   |                                                                                           |                                                               |
| Funding Opportunity Title:                                                                                                                              | Research Project Grant (Parent R01 Clinical Trial Not Allowed)                                                    |                                                                                           |                                                               |
| Awarding Component Assignm                                                                                                                              | ent Request (optiona                                                                                              | nl)                                                                                       |                                                               |
| If you have a preference for an award<br>identify the appropriate short abbrevi<br>requests cannot always be honored.                                   |                                                                                                                   |                                                                                           |                                                               |
| Awarding Components: <u>https://grants</u>                                                                                                              | s.nih.gov/grants/phs_assi                                                                                         | ignment information.htm#                                                                  | AwardingComponents                                            |
|                                                                                                                                                         | First Choice                                                                                                      | Second Choice                                                                             | Third Choice                                                  |
| Assign to Awarding Component:                                                                                                                           | NIAID                                                                                                             |                                                                                           |                                                               |
| Do Not Assign to Awarding<br>Component:                                                                                                                 |                                                                                                                   |                                                                                           |                                                               |
|                                                                                                                                                         |                                                                                                                   |                                                                                           |                                                               |
| <b>Study Section Assignment Req</b>                                                                                                                     | uest (optional)                                                                                                   |                                                                                           |                                                               |
| Study Section Assignment Req<br>If you have a preference for study se<br>(e.g., NIH Scientific Review Group or<br>and spaces. All requests will be cons | ction assignment, use the<br>Special Emphasis Pane                                                                | l) and enter it below. Rem                                                                | ove all hyphens, parenthe                                     |
| If you have a preference for study se<br>(e.g., NIH Scientific Review Group or                                                                          | ction assignment, use the<br>Special Emphasis Pane<br>sidered; however, assignr                                   | l) and enter it below. Rem<br>nent requests cannot alwa                                   | ove all hyphens, parenthe<br>lys be honored.                  |
| If you have a preference for study se<br>(e.g., NIH Scientific Review Group or<br>and spaces. All requests will be cons                                 | ction assignment, use the<br>Special Emphasis Pane<br>sidered; however, assignr                                   | l) and enter it below. Rem<br>nent requests cannot alwa                                   | ove all hyphens, parenthe<br>lys be honored.                  |
| If you have a preference for study se<br>(e.g., NIH Scientific Review Group or<br>and spaces. All requests will be cons                                 | ction assignment, use the<br>Special Emphasis Pane<br>sidered; however, assignr<br><u>v/grants/phs_assignment</u> | I) and enter it below. Rem<br>nent requests cannot alwa<br><u>information.htm#StudySe</u> | ove all hyphens, parenthe<br>lys be honored.<br><u>ection</u> |

## PHS Assignment Request Form

| List individuals                            | s who should not r  | eview your appli | cation and why <i>(</i> o | ptional) Only 1000 c   | haracters allowed |
|---------------------------------------------|---------------------|------------------|---------------------------|------------------------|-------------------|
| -                                           | fic areas of expert |                  | view your applicat        | ions <i>(optional)</i> |                   |
|                                             | 1                   | 2                | 3                         | 4                      | 5                 |
| Expertise:<br>Only 40 characters<br>allowed | Coronavirus         |                  |                           |                        |                   |

## PHS Human Subjects and Clinical Trials Information

| Are Human Subjects Involved                                    |        | OYes   |        | ●No    |        |        |        |        |
|----------------------------------------------------------------|--------|--------|--------|--------|--------|--------|--------|--------|
| Is the Project Exempt from Federal regulations?                | 0      | Yes    |        | 10     | lo     |        |        |        |
| Exemption Number                                               | □<br>1 | □<br>2 | □<br>3 | □<br>4 | □<br>5 | □<br>6 | □<br>7 | □<br>8 |
| Does the proposed research involve human specimens and/or data | 0      | Yes    |        |        | lo     |        |        |        |
| Other Requested information                                    |        |        |        |        |        |        |        |        |
|                                                                |        |        |        |        |        |        |        |        |

#### **Delayed Onset Studies**

|                                                  | Delayed Onset Study# | Study Title | Anticipated Clinical Trial? | Justification |
|--------------------------------------------------|----------------------|-------------|-----------------------------|---------------|
| The form does not have any delayed onset studies |                      |             |                             |               |

## Re: FW: experimental approach attached

From:Fang Li <lifang@umn.edu>To:Baric, Ralph S <rbaric@email.unc.edu>Sent:March 18, 2020 2:29:54 PM CDT

Awesome, thanks! I feel that this grant will have a very good chance to be funded.

Best, Fang

On Wed, Mar 18, 2020 at 1:54 PM Baric, Ralph S <<u>rbaric@email.unc.edu</u>> wrote:

Submitted. And were off and running.

From: Caldwell, Chandra <<u>ccaldwel@email.unc.edu</u>> Sent: Wednesday, March 18, 2020 11:57 AM To: Baric, Ralph S <<u>rbaric@email.unc.edu</u>> Subject: RE: experimental approach attached

Hi Ralph,

Attached is the grant for your review.

Thanks,

Chandra

From: Baric, Ralph S <<u>rbaric@email.unc.edu</u>> Sent: Wednesday, March 18, 2020 10:14 AM To: Caldwell, Chandra <<u>ccaldwel@email.unc.edu</u>>; McGlaughon, Ben <<u>benmcg@email.unc.edu</u>> Subject: experimental approach attached

Hi Chandra, Am I missing anything? Thanks, ralph

Fang Li, Ph.D. Associate Professor Department of Veterinary and Biomedical Sciences University of Minnesota Twin Cities 612-625-6149, <u>lifang@umn.edu</u> <u>http://www.msi.umn.edu/~lifang</u>

## **RE: FW: experimental approach attached**

| From:     | Baric, Ralph S <rbaric@email.unc.edu></rbaric@email.unc.edu> |
|-----------|--------------------------------------------------------------|
| To:       | Fang Li <lifang@umn.edu></lifang@umn.edu>                    |
| Sent:     | March 18, 2020 2:33:35 PM CDT                                |
| Received: | March 18, 2020 2:35:50 PM CDT                                |

Me to, nice mix of science, lots of cool stuff, lots of great productivity. Great work, stay safe. ralph

From: Fang Li lifang@umn.edu>
Sent: Wednesday, March 18, 2020 3:30 PM
To: Baric, Ralph S <rbaric@email.unc.edu>
Subject: Re: FW: experimental approach attached

Awesome, thanks! I feel that this grant will have a very good chance to be funded.

Best, Fang

On Wed, Mar 18, 2020 at 1:54 PM Baric, Ralph S <<u>rbaric@email.unc.edu</u>> wrote:

Submitted. And were off and running.

From: Caldwell, Chandra <<u>ccaldwel@email.unc.edu</u>> Sent: Wednesday, March 18, 2020 11:57 AM To: Baric, Ralph S <<u>rbaric@email.unc.edu</u>> Subject: RE: experimental approach attached

Hi Ralph,

Attached is the grant for your review.

Thanks, Chandra

From: Baric, Ralph S <<u>rbaric@email.unc.edu</u>> Sent: Wednesday, March 18, 2020 10:14 AM To: Caldwell, Chandra <<u>ccaldwel@email.unc.edu</u>>; McGlaughon, Ben <<u>benmcg@email.unc.edu</u>> Subject: experimental approach attached

Hi Chandra, Am I missing anything? Thanks, ralph

Fang Li, Ph.D. Associate Professor Department of Veterinary and Biomedical Sciences University of Minnesota Twin Cities 612-625-6149, <u>lifang@umn.edu</u> <u>http://www.msi.umn.edu/~lifang</u>

# GRANT13051230/Baric, Ralph: Check Assembled Application in eRA Commons - Warnings Only

| From:     | era-notify@mail.nih.gov                                                            |
|-----------|------------------------------------------------------------------------------------|
| To:       | rbaric@email.unc.edu, resadminosr@unc.edu, amina93@live.unc.edu,<br>lifang@umn.edu |
| Sent:     | March 18, 2020 3:35:37 PM CDT                                                      |
| Received: | March 18, 2020 3:35:41 PM CDT                                                      |

NIH has received the grant application titled Cell entry, cross-species transmission and pathogenesis of novel coronavirus from Wuhan for PI Baric, Ralph with Grants.gov Tracking # GRANT13051230 and has placed the assembled application in the eRA Commons for your review.

Our systems identified <u>warnings</u>. Verify your application complies with funding opportunity announcement and <u>application guide</u> requirements.

#### Next steps:

1. View your assembled application image in eRA Commons (Pl instructions, AOR/SO instructions).

You have a two business day <u>application viewing window</u> to check your application for assembly issues before it automatically moves forward to NIH staff for further processing and consideration. This window does not extend the submission deadline.

# Changed/corrected applications overwrite previous submissions and if submitted AFTER the submission deadline will be subject to the NIH Late Policy and may not be accepted.

2. Determine if changes are needed.

It is your responsibility to view the entire assembled application in eRA Commons and notify the <u>eRA Service</u> <u>Desk</u> within this window if the assembled application does not correctly reflect information submitted to Grants.gov (e.g., submitted information is missing in image, graph/chart appears upside-down). The SO and the PD/PI should check that the entries for Departments and Divisions on the SF424 cover page correspond to Departments and Divisions in your organization\u2019s hierarchy in eRA Commons.

- Everything looks good: No additional action needed.
- Changes needed/desired: If **before the due date and within the viewing window**, a signing official (SO) can <u>reject the application</u> and <u>submit a changed/corrected application</u>.

## Re: Missing Effort in Cal Months- Grant Number: 5R01Al139092 - 03 Pl Name: Du, Lanying

From: Du, Lanying <LDu@nybc.org> To: Greene, Barry <BGreene@nybc.org>, Han, Jeffrey <KHan@nybc.org>, Fang Li lifang@umn.edu> March 26, 2020 11:23:14 AM CDT Sent: March 26, 2020 11:23:18 AM CDT Received: Hi Fang, See below message. Can you update your other support and send it to us ASAP? Best regards, Lanying From: Greene, Barry <BGreene@nybc.org> Sent: Thursday, March 26, 2020 12:10 PM To: Han, Jeffrey <KHan@nybc.org> Cc: Du, Lanying <LDu@nybc.org> Subject: FW: Missing Effort in Cal Months- Grant Number: 5R01Al139092 - 03 PI Name: Du, Lanying

Hello Jeffery and Lanying,

Please work together so that we can get back to Ashley Ranellone as soon as possible.

Many Thanks Barry

Barry A. Greene MPA Vice President, Chief Administrative Officer Medical and Science New York Blood Center 310 East 67<sup>th</sup> Street New York, NY 10065 P (212) 570-3034

From: Ranellone, Ashley (NIH/NIAID) [E] <ranelloneac@niaid.nih.gov>
Sent: Thursday, March 26, 2020 11:59 AM
To: Greene, Barry <BGreene@nybc.org>
Cc: Du, Lanying <LDu@nybc.org>; Stemmy, Erik (NIH/NIAID) [E] <erik.stemmy@nih.gov>
Subject: Missing Effort in Cal Months- Grant Number: 5R01AI139092 - 03 PI Name: Du, Lanying

Hello Barry,

In the RPPR under other support the calendar months for Fang Li is missing. Please provide the effort in calendar months for each project listed for Fang Li. You can submit this via email.

Thanks,

#### Ashley Ranellone

Grants Management Specialist DHHS, NIH, NIAID, DEA, GMP 5601 Fishers Lane, Rm 4G55 Bethesda, MD 20892 (301) 594-8541



Disclaimer: The information in this email and any of its attachments is confidential and may contain sensitive information. It should not be used by anyone who is not the originally intended recipient. If you have received this email in error, please inform the sender and delete it from your mailbox or any other storage devices. The National Institute of Allergy and Infectious Diseases shall not accept liability for any statements made that are the sender's own and not expressly made on behalf of NIAID by one of its representatives.

## LIFESAVING INNOVATION SINCE 1964

#### Donate Blood | Volunteer | Support NYBC

This email transmission and any documents, files or previous email messages attached to it may contain information that is confidential or legally privileged. If you are not the intended recipient or a person responsible for delivering this transmission to the intended recipient, you are hereby notified that you must not read this transmission and that any disclosure, copying, printing, distribution or use of this transmission is strictly prohibited. If you have received this transmission in error, please immediately notify the sender by telephone or return email and delete the original transmission and its attachments without reading or saving in any manner.

# Re: FW: Missing Effort in Cal Months- Grant Number: 5R01AI139092 - 03 PI Name: Du, Lanying

| From:        | Anne Mockovak <a-mock@umn.edu></a-mock@umn.edu>                                                                                                        |
|--------------|--------------------------------------------------------------------------------------------------------------------------------------------------------|
| To:          | Fang Li <lifang@umn.edu></lifang@umn.edu>                                                                                                              |
| Cc:          | Han, Jeffrey <khan@nybc.org>, Lesley Schmidt Sindberg <schm1421@umn.edu>, Du, Lanying <ldu@nybc.org></ldu@nybc.org></schm1421@umn.edu></khan@nybc.org> |
| Sent:        | March 26, 2020 12:09:21 PM CDT                                                                                                                         |
| Received:    | March 26, 2020 12:09:38 PM CDT                                                                                                                         |
| Attachments: | Fang Li_Other Support 3-26-20.pdf                                                                                                                      |

Here is the updated OS with calendar months.

#### -Anne

Anne Mockovak Finance Manager Department of Veterinary and Biomedical Sciences 612.301.2143

On Thu, Mar 26, 2020 at 11:34 AM Fang Li <<u>lifang@umn.edu</u>> wrote: I am CC'ing my accountant Anne.

Anne, could you update my efforts in calendar months? Thanks.

On Thu, Mar 26, 2020 at 11:23 AM Han, Jeffrey <<u>KHan@nybc.org</u>> wrote:

Good afternoon Lesley,

NIH had came back with comments regarding our RPPR with Dr. Fang Li's Other Support page for Dr. Du's RPPR titled, "Structure-based design of coronavirus subunit vaccines".

I am attaching your Other Support, please add the calendar months.

Regards,

From: Ranellone, Ashley (NIH/NIAID) [E] <<u>ranelloneac@niaid.nih.gov</u>>
Sent: Thursday, March 26, 2020 11:59 AM
To: Greene, Barry <<u>BGreene@nybc.org</u>>
Cc: Du, Lanying <<u>LDu@nybc.org</u>>; Stemmy, Erik (NIH/NIAID) [E] <<u>erik.stemmy@nih.gov</u>>
Subject: Missing Effort in Cal Months- Grant Number: 5R01AI139092 - 03 PI Name: Du, Lanying

In the RPPR under other support the calendar months for Fang Li is missing. Please provide the effort in calendar months for each project listed for Fang Li. You can submit this via email.

Thanks,

#### **Ashley Ranellone**

Grants Management Specialist

DHHS, NIH, NIAID, DEA, GMP

5601 Fishers Lane, Rm 4G55

Bethesda, MD 20892

(301) 594-8541



Disclaimer: The information in this email and any of its attachments is confidential and may contain sensitive information. It should not be used by anyone who is not the originally intended recipient. If you have received this email in error, please inform the sender and delete it from your mailbox or any other storage devices. The National Institute of Allergy and Infectious Diseases shall not accept liability for any statements made that are the sender's own and not expressly made on behalf of NIAID by one of its representatives.

### LIFESAVING INNOVATION SINCE 1964

#### Donate Blood | Volunteer | Support NYBC

This email transmission and any documents, files or previous email messages attached to it may contain information that is confidential or legally privileged. If you are not the intended recipient or a person responsible for delivering this transmission to the intended recipient, you are hereby notified that you must not read this transmission and that any disclosure, copying, printing, distribution or use of this transmission is strictly prohibited. If you have received this transmission in error, please immediately notify the sender by telephone or return email and delete the original transmission and its attachments without reading or saving in any manner.

Fang Li, Ph.D. Associate Professor

### 1. Fang Li\_Other Support 3-26-20.pdf

Type:application/pdfSize:66 KB (68,133 bytes)

#### Fang Li Other Support

#### Active

#### Overlap: There is no scientific overlap among the following grants.

National Institutes of Health R01AI110700

Role: Co-Principal Investigator (Co-PI: Ralph Baric, Univ of North Carolina) 5.0 calendar months

Mechanisms of MERS-CoV Entry, Cross-species Transmission and Pathogenesis Goal: This research investigates genetic pathways regulating MERS coronavirus cross species transmission and receptor homolog usage, establishes robust animal models of human disease, and discovers critical reagents for therapeutic and vaccine testing.

National Institutes of Health 2R01AI089728 Role: Principal Investigator

#### **Receptor Recognition and Cell Entry of Coronaviruses**

Goal: This research investigates the molecular and structural mechanisms for the receptor recognition and cell entry of coronaviruses. It explores novel principles governing viral evolution, receptor recognition, cell entry, host ranges, cross-species infections, and tissue tropisms. These studies are critical for evaluating the emerging disease potentials of coronaviruses and for preventing, controlling and treating the spread of coronaviruses in humans or other animals.

National Institutes of Health R01AI139092

Role: Co-Investigator (PI: Lanying Du, New York Blood Center) Structure-based design of coronavirus subunit vaccines

Goal: This research establishes that artificially exposed unfavorable epitopes on viral subunit vaccines pose a severe intrinsic limitation to viral subunit vaccine designs. It further develops novel structure-based approaches to overcome this limitation in vaccine design. It produces highly effective subunit vaccines to combat the infections of highly pathogenic coronaviruses such as MERS and SARS coronaviruses, and also has implications for subunit vaccine design against other life-threatening viruses. 10% effort for Fang Li

National Institutes of Health R01CA245922

Role: Co-Investigator (Aaron LeBeau, University of Minnesota)

Cyclic Peptide Protease Inhibitors for the Treatment of Prostate Cancer

Goal: This research is to develop clinically relevant therapeutics by targeting a cell surface protease overexpressed in aggressive variant prostate carcinoma. This approach has significant clinical potential to result in an effective treatment modality for a form of prostate cancer that is currently incurable.

University of Minnesota

Academic Investment Research Program

Role: Co-Investigator (PI: Alon Herschhorn, University of Minnesota) **Bioengineering conformation-stabilized HIV-1 Env immunogens** 

Goal: This research builds a new collaborative platform for the development of a conformation-defined HIV Envelope protein vaccine.

06/7/2016 - 05/31/2021\$2,285,084

1.2 calendar months

05/21/2018 - 04/30/2023

\$923,000

01/01/2020 - 12/31/2024 \$110,880 (\$554,400-total) 0.9 calendar months

10/01/2019-9/30/2022

0.2 calendar months

\$125.000

04/1/2015 - 03/31/2020

\$1.862.000

3.0 calendar months

Pending

National Institutes of Health10/01/2020 – 09/30/2025Antibody-dependent enhancement of coronavirus entry: molecular mechanism and clinicalimplicationsRole: Principal Investigator1.2 calendar months\$3,996,113

National Institutes of Health **Cell entry, cross-species transmission and pathogenesis of novel coronavirus from Wuhan** Role: Co-Investigator (PI: Ralph Baric, University of North Carolina) 2.4 calendar months \$1,897,327 (Li subaward)

## Re: hACE2 expression plasmid request

| From<br>: | Fang Li <lifang@umn.edu></lifang@umn.edu>                                                                                                           |
|-----------|-----------------------------------------------------------------------------------------------------------------------------------------------------|
| То:       | Stanley Qi <stanley.qi@stanford.edu></stanley.qi@stanford.edu>                                                                                      |
| Cc:       | zlshi@wh.iov.cn, Angelica Castellanos <ancastel@stanford.edu>, Leiping Zeng<br/><lpzeng@stanford.edu></lpzeng@stanford.edu></ancastel@stanford.edu> |
| Sent:     | April 3, 2020 9:21:38 AM CDT                                                                                                                        |

## We are sharing the following three genes with the scientific community through <u>https://www.addgene.org/</u>: human ACE2, SARS-CoV-2 (COVID-19) spike protein, SARS-CoV spike protein

### Please contact the above website for the genes.

On Thu, Apr 2, 2020 at 9:38 PM Stanley Qi <<u>stanley.qi@stanford.edu</u>> wrote:

Dear Fang,

Thanks so much! Also thanks for the information. It is very competitive to find BSL3 facilities currently. Angelica will send the prepaid Fedex Label tomorrow.

Best Wishes, Stanley

Stanley Qi, PhD Assistant Professor Department of Bioengineering And of Chemical and Systems Biology Stanford University

On Apr 2, 2020, at 19:31, Fang Li <<u>lifang@umn.edu</u>> wrote:

Hi Stanley,

Yes, we can send you the hACE2 plasmid. Please provide your shipping address and FedEx account number.

Ralph Baric at University of North Carolina and Stanley Perlman at University of Iowa can work on live SARS-CoV-2 in BSL3 facility. But my understanding is that they are booked up.

Best regards, Fang

On Thu, Apr 2, 2020 at 12:52 PM Stanley Qi <<u>stanley.qi@stanford.edu</u>> wrote:

Dear Zhengli,

Thanks so much for your interest and introduction. We look forward to working together. Dear Fang,

It is great to meet you online. Would it be possible to obtain a hACE2 plasmid so we can test our CRISPR strategy in human cell lines? Also, another question is are you aware of any BSL3 facility available for SARS-CoV-2 collaboration?

For plasmid shipping, Angelica can provide our FedEx # with shipping address. Thanks so much!

Best Wishes, Stanley

Stanley Qi, PhD

On Apr 2, 2020, at 08:13, zlshi@wh.iov.cn wrote:

Dear Prof. Qi,

Thank you for your email and suggestion. It's nice to read your recent publication. I'm sure we have common interest and happy to

collaborate with you.

Regarding the human ACE2 plasmid, I've contacted Prof. Fang Li (<u>lifang@umn.edu</u>) who is working in USA and willing to send the plasmid to you. Please contact him directly.

Best regards,

Zhengli,

zlshi@wh.iov.cn

From: <u>Stanley Qi</u> Date: 2020-04-02 10:29 To: <u>zlshi@wh.iov.cn</u> CC: <u>Angelica Castellanos</u>; <u>Leiping Zeng</u> Subject: Re: hACE2 expression plasmid request Dear Prof. Shi,

It is a great honor to be able to connect with you. Leiping Zeng has been working as a postdoc in my lab and he has done a great job on developing new CRISPR tools to for immunooncology and recently on anti-virus.

Thanks to your heroic efforts in deciphering SARS-CoV-2 and leadership for saving millions of people's lives in the past several months. I've read so much about your work and contributions. We've been trying to follow your work, by developing a type of CRISPR, CRISPR-Cas13, as a preventive way to directly recognize SARS-CoV-2 RNA genomes for cutting. It would be great to get hACE2 plasmid from your lab so we can continue to test live SARS-CoV-2 in human cell lines.

I'd also like to ask if you are open to future collaborations for testing in BSL3 animal models, if the CRISPR anti-SARS-CoV-2 is working. I understand you must be extremely busy. I look forward to hearing back from you.

Best Wishes, Stanley

Stanley Qi, PhD

On Apr 1, 2020, at 13:21, Leiping Zeng

Hi Prof. Shi,

How are you? Hope you are healthy and stay in good mood!

We recently published a preprint biorxiv paper (attached) on using CRISPR to inhibit SARS-COV-2 replication. The paper was submitted and all reviewers want us to do some live virus test. Now we are in cooperation with a BSL3 lab in Berkeley and need the hACE2 expression plasmid to make our A549/CasRx cell line sensitive to SARS-COV-2 virus challenge. Could you share with us the plasmid? Angelica can provide a Fedex label using our account.

Prof. Qi also hopes to have some cooperation with you in some other projects on SARS-COV-2 in the future.

Best regards, Leiping

<2020.03.13.991307v1.full.pdf>

Fang Li, Ph.D. Associate Professor Department of Veterinary and Biomedical Sciences University of Minnesota Twin Cities 612-625-6149, <u>lifang@umn.edu</u> <u>http://www.msi.umn.edu/~lifang</u>

## Fwd: NIH Automated Email: Progress Report for Grant 5 R01 Al089728-10, Due by 04/15/2020

From: Fang Li <lifang@umn.edu>

To:Ralph Baric <rbaric@email.unc.edu>, Sims, Amy C <sims0018@email.unc.edu>Sent:April 4, 2020 1:32:07 AM CDT

Hi Ralph and Amy,

Please see the attached email. We will need to submit the progress report very soon. Could you email me your progress from last year and your research plan for next year at your earliest convenience?

Thanks and stay safe, Fang

----- Forwarded message ------From: <<u>era-notify@mail.nih.gov</u>> Date: Sun, Mar 15, 2020 at 5:02 AM Subject: NIH Automated Email: Progress Report for Grant 5 R01 AI089728-10, Due by 04/15/2020 To: <<u>lifang@umn.edu</u>>

\*\*\* This is an automated notification - Please do not reply to this message. \*\*\*

The progress report for NIH Grant Number is due by 04/15/2020.

The next budget period start date for the above-referenced award is 06/01/2020. The due date for Progress Reports for grants excluded from the Streamlined Non-Competing Award Process (SNAP) authorities grants is the 1st of the month preceding the month in which the current budget period ends (e.g., if the budget period ends 11/30, the due date is 10/1). If the 1st falls on a weekend or Federal holiday, the due date is automatically extended to the next business day. If you are unsure whether the award is excluded from SNAP authorities, check the Notice of Award (NoA) under Section III Terms and Conditions.

**NOTE: NIH POLICY REQUIRES ELECTRONIC SUBMISSION OF ALL ANNUAL PROGRESS REPORTS USING THE RPPR MODULE IN eRA COMMONS** (see <u>NOT-OD-15-014</u>). RPPR instructions and resoures can be found at <u>http://grants.nih.gov/grants/rppr/index.htm</u>.

Questions regarding the eRA Commons should be addressed to:

eRA Commons Help Desk

Web: <u>http://era.nih.gov/help/</u> (Preferred method of contact)

Toll-free: 1-866-504-9552

Phone:301-402-7469

Hours: Mon-Fri, 7 a.m. to 8 p.m. Eastern Time

Please submit the progress report by the due date noted above. If you have already submitted the progress report, disregard this notice.

Thank you.

# RE: NIH Automated Email: Progress Report for Grant 5 R01 Al089728-10, Due by 04/15/2020

| To:FangCc:BariSent:Apri                                                                                                                                                                                              | ric, Toni C <antoinette_baric@med.unc.edu><br/>ng Li <lifang@umn.edu>, Lesley Schmidt Sindberg <schm1421@umn.edu><br/>ric, Ralph S <rbaric@email.unc.edu><br/>ril 5, 2020 1:18:33 PM CDT<br/>ril 5, 2020 1:18:40 PM CDT</rbaric@email.unc.edu></schm1421@umn.edu></lifang@umn.edu></antoinette_baric@med.unc.edu> |
|----------------------------------------------------------------------------------------------------------------------------------------------------------------------------------------------------------------------|-------------------------------------------------------------------------------------------------------------------------------------------------------------------------------------------------------------------------------------------------------------------------------------------------------------------|
| Hi Fang,<br>I will be working with you<br>Toni                                                                                                                                                                       | ou on the UNC documents. Please note that Amy Sims no longer works at UNC.                                                                                                                                                                                                                                        |
| <sims0018@email.unc.e< td=""><td>2020 12:32 PM<br/>berg <schm1421@umn.edu>; Baric, Toni C <antoinette_baric@med.unc.edu>; Sims, Amy C</antoinette_baric@med.unc.edu></schm1421@umn.edu></td></sims0018@email.unc.e<> | 2020 12:32 PM<br>berg <schm1421@umn.edu>; Baric, Toni C <antoinette_baric@med.unc.edu>; Sims, Amy C</antoinette_baric@med.unc.edu></schm1421@umn.edu>                                                                                                                                                             |

I am CC'ing the contact people at University of North Carolina who will work with you on the progress report.

Thanks, Fang

------ Forwarded message ------From: <<u>era-notify@mail.nih.gov</u>> Date: Sun, Mar 15, 2020 at 5:02 AM Subject: NIH Automated Email: Progress Report for Grant 5 R01 AI089728-10, Due by 04/15/2020 To: <<u>lifang@umn.edu</u>>

\*\*\* This is an automated notification - Please do not reply to this message. \*\*\*

The progress report for NIH Grant Number is due by 04/15/2020.

The next budget period start date for the above-referenced award is 06/01/ 2020. The due date for Progress Reports for grants excluded from the Streamlined Non-Competing Award Process (SNAP) authorities grants is the 1st of the month preceding the month in which the current budget period ends (e.g., if the budget period ends 11/30, the due date is 10/1). If the 1st falls on a weekend or Federal holiday, the due date is automatically extended to the next business day. If you are unsure whether the award is excluded from SNAP authorities, check the Notice of Award (NoA) under Section III Terms and Conditions.

**NOTE: NIH POLICY REQUIRES ELECTRONIC SUBMISSION OF ALL ANNUAL PROGRESS REPORTS USING THE RPPR MODULE IN eRA COMMONS** (see <u>NOT-OD-15-014</u>). RPPR instructions and resoures can be found at <u>http://grants.nih.gov/grants/rppr/index.htm</u>.

Questions regarding the eRA Commons should be addressed to:

eRA Commons Help Desk

Web: <u>http://era.nih.gov/help/</u> (Preferred method of contact)

Toll-free: 1-866-504-9552

Phone:301-402-7469

Hours: Mon-Fri, 7 a.m. to 8 p.m. Eastern Time

Please submit the progress report by the due date noted above. If you have already submitted the progress report, disregard this notice.

Thank you.

## RPPR Materials for Grant 5 R01 Al089728-10 Needed by 4/9 (UNC PI: Baric)

| From:        | Lesley Schmidt Sindberg <schm1421@umn.edu></schm1421@umn.edu>                                           |
|--------------|---------------------------------------------------------------------------------------------------------|
| To:          | Baric, Toni C <antoinette_baric@med.unc.edu></antoinette_baric@med.unc.edu>                             |
| Cc:          | Fang Li <lifang@umn.edu>, Baric, Ralph S <rbaric@email.unc.edu></rbaric@email.unc.edu></lifang@umn.edu> |
| Sent:        | April 6, 2020 3:38:08 PM CDT                                                                            |
| Received:    | April 6, 2020 3:38:29 PM CDT                                                                            |
| Attachments: | RR_Budget_1_4-V1.4.pdf                                                                                  |
| п. т.        |                                                                                                         |

Hi Toni,

Thank you for your help getting the materials together for this RPPR. The Year 5 budget (Direct plus Indirect) for UNC is \$120,384.

Please submit the following materials to me by this Thursday morning, 4/9.

- 1. Detailed budget using the SF424 R&R budget form
- 2. Budget justification
- 3. Statement of work can be same as years 1-4 if there are no changes
- 4. All Personnel Report for Year 4
- 5. Other support for Key Personnel
- 6. If there are any Year 4 unspent funds, please indicate how much you anticipate being unspent.
- 7. If applicable, describe opportunities for training and professional development provided to anyone who worked on the project or anyone who was involved in the activities supported by the project.
- 8. Technical Report Content:

B.2 What was accomplished under these goals? For this reporting period describe: 1) major activities; 2) specific objectives; 3) significant results, including major findings, developments, or conclusions (both positive and negative); and 4) key outcomes or other achievements.

B.5. How have results been disseminated to communities of interest?

B.6. What do you plan to do for the next reporting period to accomplish the goals Describe briefly what you plan to do during the next reporting period to accomplish the goals and objectives.

Please don't hesitate to contact me if you have any questions.

Thanks, Lesley

Lesley Schmidt Sindberg, MPH Administrative Director | <u>Department of Veterinary & Biomedical Sciences</u> College of Veterinary Medicine | University of Minnesota <u>schm1421@umn.edu</u> | 612-301-1234

Preparing a research proposal? Please submit an Intent to Submit form.

On Sun, Apr 5, 2020 at 1:18 PM Baric, Toni C <a href="mailto:antoinette\_baric@med.unc.edu">antoinette\_baric@med.unc.edu</a>> wrote:

Hi Fang,

I will be working with you on the UNC documents. Please note that Amy Sims no longer works at UNC.

Toni

From: Fang Li <<u>lifang@umn.edu</u>> Sent: Saturday, April 4, 2020 12:32 PM To: Lesley Schmidt Sindberg <<u>schm1421@umn.edu</u>>; Baric, Toni C <<u>antoinette\_baric@med.unc.edu</u>>; Sims, Amy C <<u>sims0018@email.unc.edu</u>> Subject: Fwd: NIH Automated Email: Progress Report for Grant 5 R01 AI089728-10, Due by 04/15/2020

Hi Lesley,

I am CC'ing the contact people at University of North Carolina who will work with you on the progress report.

Thanks,

Fang

------ Forwarded message ------From: <<u>era-notify@mail.nih.gov</u>> Date: Sun, Mar 15, 2020 at 5:02 AM Subject: NIH Automated Email: Progress Report for Grant 5 R01 AI089728-10, Due by 04/15/2020 To: <<u>lifang@umn.edu</u>>

\*\*\* This is an automated notification - Please do not reply to this message. \*\*\*

The progress report for NIH Grant Number is due by 04/15/2020.

The next budget period start date for the above-referenced award is 06/01/2020. The due date for Progress Reports for grants excluded from the Streamlined Non-Competing Award Process (SNAP) authorities grants is the 1st of the month preceding the month in which the current budget period ends (e.g., if the budget period ends 11/30, the due date is 10/1). If the 1st falls on a weekend or Federal holiday, the due date is automatically extended to the next business day. If you are unsure whether the award is excluded from SNAP authorities, check the Notice of Award (NoA) under Section III Terms and Conditions.

**NOTE: NIH POLICY REQUIRES ELECTRONIC SUBMISSION OF ALL ANNUAL PROGRESS REPORTS USING THE RPPR MODULE IN eRA COMMONS** (see <u>NOT-OD-15-014</u>). RPPR instructions and resoures can be found at <u>http://grants.nih.gov/grants/rppr/index.htm</u>.

Questions regarding the eRA Commons should be addressed to:

eRA Commons Help Desk

Web: <u>http://era.nih.gov/help/</u> (Preferred method of contact)

Toll-free: 1-866-504-9552

Phone:301-402-7469

Hours: Mon-Fri, 7 a.m. to 8 p.m. Eastern Time

Please submit the progress report by the due date noted above. If you have already submitted the progress report, disregard this notice.

Thank you.

---

### 1. RR\_Budget\_1\_4-V1.4.pdf

Type:application/pdfSize:463 KB (474,948 bytes)

## other funding opportunities on COVID-19

| From: | Fang Li <lifang@umn.edu></lifang@umn.edu>                 |
|-------|-----------------------------------------------------------|
| То:   | Ralph Baric <rbaric@email.unc.edu></rbaric@email.unc.edu> |
| Sent: | April 10, 2020 2:58:46 PM CDT                             |

Hi Ralph,

Hope you are well. Have you thought about organizing a program grant on COVID-19 or the related coronaviruses? Would you like to discuss it?

## About your article in Journal of Virology

| From:     | Lise Barnéoud <lisebarneoud@gmail.com></lisebarneoud@gmail.com> |
|-----------|-----------------------------------------------------------------|
| То:       | lifang@umn.edu, LDu@nybc.org                                    |
| Sent:     | April 14, 2020 4:04:07 AM CDT                                   |
| Received: | April 14, 2020 4:04:22 AM CDT                                   |

Hi,

My name is Lise Barneoud. I'm a french freelance science journalist. I'm working for different media: Science et Vie, Le Monde, Heidi.news...

I'm working on the ADE hypothesis of covid-19. I've read with lot of interest your article: Molecular Mechanism for Antibody-Dependent Enhancement of Coronavirus Entry

I read also the article of Jason A.

Tetro: <u>https://www.sciencedirect.com/science/article/pii/S1286457920300344</u> and the answer from Anuj Sharma, saying that we can not tell from in vitro study what can be the real clinical answer.

Do you also think this ADE mechanism could explain why severe cases were more frequent in Hubei province, and also in every cluster compare to the mortality of non cluster area (because people get infected several times inside a cluster...)

Are you afraid that this mechanism heralds a second wave more severe?

Or do you agree with Anuj Sharma that this is only in vitro study which can not be translated in vivo yet?

Also, looking at this article: <u>https://www.ncbi.nlm.nih.gov/pubmed/27390007</u>, it looks like that ADE in SARS does not sustain productive viral replication in the infected cells. Just like an aborted infection. What about for Covid-19? This could be a good news if it was also the case for Covid-19 isn't it?

Do you think that the different teams who are working on a vaccine against covid-19 are sufficiently aware of the risk of ADE?

I worked on the Dengvaxia a few months ago: do you think it could be the same here: a vaccine safe for naive persons but not for the one already exposed?

Thank you very much for your cooperation, Sincerely, Lise Barneoud

### Re: talk on the phone?

From: To: Sent: Sure. You can call Fang Li <lifang@umn.edu> Baric, Ralph S <rbaric@email.unc.edu> April 18, 2020 10:24:26 AM CDT

On Sat, Apr 18, 2020 at 8:02 AM Baric, Ralph S <<u>rbaric@email.unc.edu</u>> wrote:

4PM? Number?

From: Fang Li <<u>lifang@umn.edu</u>>
Sent: Friday, April 17, 2020 4:36 PM
To: Baric, Ralph S <<u>rbaric@email.unc.edu</u>>
Subject: Re: talk on the phone?

I won't be available in the morning. Any time in the afternoon works for you?

On Fri, Apr 17, 2020 at 12:07 PM Baric, Ralph S <<u>rbaric@email.unc.edu</u>> wrote:

9:30AM?

From: Fang Li <<u>lifang@umn.edu</u>> Sent: Friday, April 17, 2020 12:03 PM To: Baric, Ralph S <<u>rbaric@email.unc.edu</u>> Subject: Re: talk on the phone?

Sure. What time on Saturday?

On Thu, Apr 16, 2020 at 6:22 PM Baric, Ralph S <<u>rbaric@email.unc.edu</u>> wrote:

Hi Fang, next two days are bad as I'm doing a video conference tomorrow. Any way we can talk on Saturday? ralph

From: Fang Li <<u>lifang@umn.edu</u>>
Sent: Thursday, April 16, 2020 9:59 AM
To: Baric, Ralph S <<u>rbaric@email.unc.edu</u>>
Subject: talk on the phone?

Hi Ralph,

Will you be available to talk on the phone today? I will need to discuss with you a few things related to SARS-CoV-2.

Thanks,

Fang

---

Fang Li, Ph.D. Associate Professor Department of Veterinary and Biomedical Sciences University of Minnesota Twin Cities 612-625-6149, <u>lifang@umn.edu</u> <u>http://www.msi.umn.edu/~lifang</u>

--

Fang Li, Ph.D. Associate Professor Department of Veterinary and Biomedical Sciences University of Minnesota Twin Cities 612-625-6149, <u>lifang@umn.edu</u> <u>http://www.msi.umn.edu/~lifang</u>

--

Fang Li, Ph.D. Associate Professor Department of Veterinary and Biomedical Sciences University of Minnesota Twin Cities

612-625-6149, <u>lifang@umn.edu</u>

http://www.msi.umn.edu/~lifang

Fang Li, Ph.D. Associate Professor

### RE: SARS-CoV-2 challenge experiments in mice

| From:     | Baric, Ralph S <rbaric@email.unc.edu></rbaric@email.unc.edu> |
|-----------|--------------------------------------------------------------|
| То:       | Fang Li <lifang@umn.edu></lifang@umn.edu>                    |
| Sent:     | April 19, 2020 5:34:50 PM CDT                                |
| Received: | April 19, 2020 5:34:53 PM CDT                                |

Crazy times, sorry we missed talking yesterday. Good in about 3-4 weeks when we have fully characterized our ma virus. ralph

From: Fang Li lifang@umn.edu>
Sent: Saturday, April 18, 2020 5:14 PM
To: Baric, Ralph S <rbaric@email.unc.edu>
Subject: SARS-CoV-2 challenge experiments in mice

#### Hi Ralph,

I guess we are both too busy to talk on the phone (understanbly!). Anyway, I have some vaccine and drug candidates now. I am looking for collaborators to test them out in animals. What is your lab's current capacity to do SARS-CoV-2 challenge experiments in mice?

Thanks,

Fang

# GRANT13077980/Du, Lanying: Check Assembled Application in eRA Commons - Warnings Only

From:era-notify@mail.nih.govTo:Idu@nybc.org, ResearchAdmin@nybc.org, lifang@umn.edu, stanley-<br/>perIman@uiowa.eduSent:April 21, 2020 2:59:41 PM CDTReceived:April 21, 2020 2:59:47 PM CDT

NIH has received the grant application titled Novel nanobodies to prevent and treat SARS-CoV-2 and other pathogenic human coronaviruses for PI Du, Lanying with Grants.gov Tracking # GRANT13077980 and has placed the assembled application in the eRA Commons for your review.

Our systems identified <u>warnings</u>. Verify your application complies with funding opportunity announcement and <u>application guide</u> requirements.

#### Next steps:

1. View your assembled application image in eRA Commons (Pl instructions, AOR/SO instructions).

You have a two business day <u>application viewing window</u> to check your application for assembly issues before it automatically moves forward to NIH staff for further processing and consideration. This window does not extend the submission deadline.

Changed/corrected applications overwrite previous submissions and if submitted AFTER the submission deadline will be subject to the NIH Late Policy and may not be accepted.

2. Determine if changes are needed.

It is your responsibility to view the entire assembled application in eRA Commons and notify the <u>eRA Service</u> <u>Desk</u> within this window if the assembled application does not correctly reflect information submitted to Grants.gov (e.g., submitted information is missing in image, graph/chart appears upside-down). The SO and the PD/PI should check that the entries for Departments and Divisions on the SF424 cover page correspond to Departments and Divisions in your organization\u2019s hierarchy in eRA Commons.

- Everything looks good: No additional action needed.
- Changes needed/desired: If **before the due date and within the viewing window**, a signing official (SO) can <u>reject the application</u> and <u>submit a changed/corrected application</u>.

# Re: Regarding to "Molecular Mechanism for Antibody-Dependent Enhancement of Coronavirus Entry"

| From:     | jianliang.li@acemab.com                                   |
|-----------|-----------------------------------------------------------|
| То:       | lifang <lifang@umn.edu>, zlshi@wh.iov.cn</lifang@umn.edu> |
| Sent:     | May 9, 2020 9:56:49 PM CDT                                |
| Received: | May 9, 2020 9:58:21 PM CDT                                |

Dear Professor Li and Professor Shi,

I am Jianliang Li who contacted you a while ago about this paper and thank you for your explanation.

From January we have set up a discovery project for finding strong neutralizing antibodies using our immunoglobulin humanized transgenic platform. Now we have identified nearly 1700 strong binders against S1 region and 315 against S2 region of the SARS-Cov-2 spike. We collaborated with GHDDI which is an institute sponsored by Bill & Melinda Gates Foundation for pseudo virus neutralizing assay. 390 antibodies from the 2000 clones showed neutralizing activity on pseudo virus and we selected 79 strong neutralizer for further tests. In these 79 antibodies, 62 are specific to S1 region and 17 are specific to S2. ADE is something we paid a lot attention on as that could significantly impact on the therapeutic potential for any neutralizing antibodies. Therefore we planned to test the antibody-antigen binding at lysosomal pH (4.8) and hope to ensure the antibodies can still strongly bind to viral spike in the lysosome to prevent it from escaping. You both are expert in this field and I am wondering whether you are interested in any potential collaboration or not?

With best regards,

Jianliang Li (李建良) Founder CEO of Acemab Ltd. Email: jianliang.li@acemab.com Tel: 0086-13807323309 Address: High Tech Incubator, No.9 Shuang Yong Road, Xiangtan, Hunan Province, P.R.China

## RE: SARS-CoV-2 challenge experiments in mice

| From:     | Baric, Ralph S <rbaric@email.unc.edu></rbaric@email.unc.edu> |
|-----------|--------------------------------------------------------------|
| То:       | Fang Li <lifang@umn.edu></lifang@umn.edu>                    |
| Sent:     | May 14, 2020 11:58:02 AM CDT                                 |
| Received: | May 14, 2020 11:58:05 AM CDT                                 |

Hi Fang, ~3 weeks. Does it work in primary human airway epithelial cells? What does it target? ralph

From: Fang Li lifang@umn.edu>
Sent: Thursday, May 14, 2020 12:33 PM
To: Baric, Ralph S <rbaric@email.unc.edu>
Subject: Re: SARS-CoV-2 challenge experiments in mice

Hi Ralph,

Thanks for the information. How soon do you think your model will be ready for testing? We have a nanobody drug that looks promising biochemically. And we are very eager to test it in animal challenge experiments.

Best, Fang

On Thu, May 14, 2020 at 11:22 AM Baric, Ralph S <<u>rbaric@email.unc.edu</u>> wrote:

Hi Fang, Yes, we have a lethal challenge model, but are working out details to get it out fast. In the future, yes. What is the drug? ralph

From: Fang Li <<u>lifang@umn.edu</u>>
Sent: Thursday, May 14, 2020 10:02 AM
To: Baric, Ralph S <<u>rbaric@email.unc.edu</u>>
Subject: Re: SARS-CoV-2 challenge experiments in mice

Hi Ralph,

Is your lab ready for mice challenge experiments? I have a drug candidate that looks promising. I wonder whether you have the capacity to help us test it in mice.

Thanks, Fang

On Sun, Apr 19, 2020 at 5:34 PM Baric, Ralph S <<u>rbaric@email.unc.edu</u>> wrote:

Crazy times, sorry we missed talking yesterday. Good in about 3-4 weeks when we have fully characterized our ma virus. ralph

From: Fang Li <<u>lifang@umn.edu</u>>
Sent: Saturday, April 18, 2020 5:14 PM
To: Baric, Ralph S <<u>rbaric@email.unc.edu</u>>
Subject: SARS-CoV-2 challenge experiments in mice

Hi Ralph,

I guess we are both too busy to talk on the phone (understanbly!). Anyway, I have some vaccine and drug candidates now. I am looking for collaborators to test them out in animals. What is your lab's current capacity to do SARS-CoV-2 challenge experiments in mice?

Thanks,

Fang

--Fang Li, Ph.D. Associate Professor Department of Veterinary and Biomedical Sciences University of Minnesota Twin Cities 612-625-6149, <u>lifang@umn.edu</u> <u>http://www.msi.umn.edu/~lifang</u>

Fang Li, Ph.D. Associate Professor Department of Veterinary and Biomedical Sciences University of Minnesota Twin Cities 612-625-6149, <u>lifang@umn.edu</u> <u>http://www.msi.umn.edu/~lifang</u>

# GRANT13110649/Du, Lanying: Check Assembled Application in eRA Commons - Warnings Only

| From:     | era-notify@mail.nih.gov                                                             |
|-----------|-------------------------------------------------------------------------------------|
| To:       | ldu@nybc.org, ResearchAdmin@nybc.org, lifang@umn.edu, stanley-<br>perlman@uiowa.edu |
| Sent:     | May 19, 2020 2:03:23 PM CDT                                                         |
| Received: | May 19, 2020 2:03:41 PM CDT                                                         |

NIH has received the grant application titled Novel nanobodies to prevent and treat SARS-CoV-2 and other pathogenic human coronaviruses for PI Du, Lanying with Grants.gov Tracking # GRANT13110649 and has placed the assembled application in the eRA Commons for your review.

Our systems identified <u>warnings</u>. Verify your application complies with funding opportunity announcement and <u>application guide</u> requirements.

#### Next steps:

1. View your assembled application image in eRA Commons (Pl instructions, AOR/SO instructions).

You have a two business day <u>application viewing window</u> to check your application for assembly issues before it automatically moves forward to NIH staff for further processing and consideration. This window does not extend the submission deadline.

## Changed/corrected applications overwrite previous submissions and if submitted AFTER the submission deadline will be subject to the NIH Late Policy and may not be accepted.

2. Determine if changes are needed.

It is your responsibility to view the entire assembled application in eRA Commons and notify the <u>eRA Service</u> <u>Desk</u> within this window if the assembled application does not correctly reflect information submitted to Grants.gov (e.g., submitted information is missing in image, graph/chart appears upside-down). The SO and the PD/PI should check that the entries for Departments and Divisions on the SF424 cover page correspond to Departments and Divisions in your organization\u2019s hierarchy in eRA Commons.

- Everything looks good: No additional action needed.
- Changes needed/desired: If **before the due date and within the viewing window**, a signing official (SO) can <u>reject the application</u> and <u>submit a changed/corrected application</u>.

## RE: SARS-CoV-2 challenge experiments in mice

| From:     | Baric, Ralph S <rbaric@email.unc.edu></rbaric@email.unc.edu>             |
|-----------|--------------------------------------------------------------------------|
| To:       | Fang Li <lifang@umn.edu></lifang@umn.edu>                                |
| Cc:       | Parsons, Kelly Sivertson <kelly.parsons@unc.edu></kelly.parsons@unc.edu> |
| Sent:     | May 20, 2020 4:28:21 PM CDT                                              |
| Received: | May 20, 2020 4:28:27 PM CDT                                              |
|           |                                                                          |

Hi Fang, I have attached Kelly's email address who can help with this discussion. Hope your doing well. Thanks, ralph

From: Fang Li lifang@umn.edu>
Sent: Wednesday, May 20, 2020 5:11 PM
To: Baric, Ralph S <rbaric@email.unc.edu>
Subject: Re: SARS-CoV-2 challenge experiments in mice

Hi Ralph,

Thanks for the information. My University's patent office would like to get in touch with your University's patent office. Do you know the contact information of your University's patent office?

Best, Fang

#### On Sun, May 17, 2020 at 12:21 PM Baric, Ralph S <<u>rbaric@email.unc.edu</u>> wrote:

Hi Fang, my impression is that your drug targets ACE2 so this shouldn't be a concern? YES?NO If so, likely need to use ACE2 transgenic mouse model. You could send us the drug and we can test using live recombinant viruses in vitro, give you an idea of breadth and potency against future high risk strains.

Patent office: I assume IP sharing. I leave it to you as the innovation and design are most of it and completely yours. I'd estimate 20% or less, but be glad to hear your thoughts on this. Hope you are doing well. Ralph

From: Fang Li <<u>lifang@umn.edu</u>>
Sent: Saturday, May 16, 2020 10:41 PM
To: Baric, Ralph S <<u>rbaric@email.unc.edu</u>>
Subject: Re: SARS-CoV-2 challenge experiments in mice

Hi Ralph,

Thanks for your response. Do you work on human ACE2 transgenic mice right now? Is it a lethal model for SARS-CoV-2?

My University's patent office is filing a patent on the drug candidate. Before I commit to animal testing with you (or with others), the patent office would like to know whether the animal testing will be fee-for-service, or whether it involves IP sharing. If it is the latter, they'd like to know the estimated percentage of the contribution from animal testing in the drug development process (prior to clinical trials). Please let me know.

Thanks, Fang

On Thu, May 14, 2020 at 1:15 PM Baric, Ralph S <rbaric@email.unc.edu> wrote:

Fang, 3 weeks from today—plus or minus a few days while I try to find someone to run the experiment. Ralph

From: Fang Li <<u>lifang@umn.edu</u>>
Sent: Thursday, May 14, 2020 2:10 PM
To: Baric, Ralph S <<u>rbaric@email.unc.edu</u>>
Subject: Re: SARS-CoV-2 challenge experiments in mice

Is it another 2-3 weeks on top of the 3 weeks?

I am contacting multiple places for the testing, and so a good estimate of timeline would be very helpful.

Thanks, Fang

On Thu, May 14, 2020 at 1:06 PM Baric, Ralph S <<u>rbaric@email.unc.edu</u>> wrote:

2-3 weeks.

From: Fang Li <<u>lifang@umn.edu</u>>
Sent: Thursday, May 14, 2020 1:51 PM
To: Baric, Ralph S <<u>rbaric@email.unc.edu</u>>
Subject: Re: SARS-CoV-2 challenge experiments in mice

There must be a long waiting list of things for you to test after your mouse model is ready? What is your estimated timeline for testing our drug?

Thanks, Fang

On Thu, May 14, 2020 at 12:49 PM Baric, Ralph S <<u>rbaric@email.unc.edu</u>> wrote:

Mouse model is ready, we are doing experiments to finish the description, then we are better positioned to test in vivo. ralph

From: Fang Li <<u>lifang@umn.edu</u>>
Sent: Thursday, May 14, 2020 1:42 PM
To: Baric, Ralph S <<u>rbaric@email.unc.edu</u>>
Subject: Re: SARS-CoV-2 challenge experiments in mice

Hi Ralph,

So your mouse model will be ready in 3 weeks, or your staff will be available to test our drug in 3 weeks?

Thanks, Fang

On Thu, May 14, 2020 at 11:58 AM Baric, Ralph S <<u>rbaric@email.unc.edu</u>> wrote:

Hi Fang, ~3 weeks. Does it work in primary human airway epithelial cells? What does it target? ralph

From: Fang Li <<u>lifang@umn.edu</u>>
Sent: Thursday, May 14, 2020 12:33 PM
To: Baric, Ralph S <<u>rbaric@email.unc.edu</u>>
Subject: Re: SARS-CoV-2 challenge experiments in mice

Hi Ralph,

Thanks for the information. How soon do you think your model will be ready for testing? We have a nanobody drug that looks promising biochemically. And we are very eager to test it in animal challenge experiments.

Best, Fang

On Thu, May 14, 2020 at 11:22 AM Baric, Ralph S <<u>rbaric@email.unc.edu</u>> wrote:

Hi Fang, Yes, we have a lethal challenge model, but are working out details to get it out fast. In the future, yes. What is the drug? ralph

From: Fang Li <<u>lifang@umn.edu</u>>
Sent: Thursday, May 14, 2020 10:02 AM
To: Baric, Ralph S <<u>rbaric@email.unc.edu</u>>
Subject: Re: SARS-CoV-2 challenge experiments in mice

Hi Ralph,

Is your lab ready for mice challenge experiments? I have a drug candidate that looks promising. I wonder whether you have the capacity to help us test it in mice.

Thanks, Fang

On Sun, Apr 19, 2020 at 5:34 PM Baric, Ralph S <<u>rbaric@email.unc.edu</u>> wrote:

Crazy times, sorry we missed talking yesterday. Good in about 3-4 weeks when we have fully characterized our ma virus. ralph

From: Fang Li <<u>lifang@umn.edu</u>>
Sent: Saturday, April 18, 2020 5:14 PM
To: Baric, Ralph S <<u>rbaric@email.unc.edu</u>>
Subject: SARS-CoV-2 challenge experiments in mice

Hi Ralph,

I guess we are both too busy to talk on the phone (understanbly!). Anyway, I have some vaccine and drug candidates now. I am looking for collaborators to test them out in animals. What is your lab's current capacity to do SARS-CoV-2 challenge experiments in mice?

Thanks,

Fang

## RE: SARS-CoV-2 challenge experiments in mice

| From:     | Bartholomew, Kyle <kbartho@email.unc.edu></kbartho@email.unc.edu>                                                                          |
|-----------|--------------------------------------------------------------------------------------------------------------------------------------------|
| То:       | lifang@umn.edu                                                                                                                             |
| Cc:       | Parsons, Kelly Sivertson <kelly.parsons@unc.edu>, Baric, Ralph S<br/><rbaric@email.unc.edu></rbaric@email.unc.edu></kelly.parsons@unc.edu> |
| Sent:     | May 21, 2020 8:35:14 AM CDT                                                                                                                |
| Received: | May 21, 2020 8:35:18 AM CDT                                                                                                                |
|           |                                                                                                                                            |

Hi Fang,

It is a pleasure to meet you electronically. My name is Kyle Bartholomew, and I work with Kelly Parsons to manage the IP coming out of Dr. Baric's lab. Please have your tech transfer office contact me to discuss the IP surrounding your potential collaboration with Ralph.

Best, Kyle

Kyle R. Bartholomew, Ph.D. Commercialization Manager

THE UNIVERSITY OF NORTH CAROLINA AT CHAPEL HILL INNOVATION, ENTREPRENEURSHIP AND ECONOMIC DEVELOPMENT – INNOVATE CAROLINA Office of Technology Commercialization (note new office name) Campus Box 4105 109 Church Street | Chapel Hill, NC 27516 T: 919.962.5921 | F: 919.962.0646 Email: kyle.bartholomew@unc.edu | Twitter: @innovateunc | Facebook: @InnovateUNC Web: otc.unc.edu | innovate.unc.edu

## Re: SARS-CoV-2 challenge experiments in mice

From Fang Li <lifang@umn.edu>

To:Bartholomew, Kyle <kbartho@email.unc.edu>,<br/>Kenneth Karanja <kara0108@umn.edu>Cc:Parsons, Kelly Sivertson <kelly.parsons@unc.edu>, Baric, Ralph S<br/><rbaric@email.unc.edu>Sent:May 21, 2020 10:03:44 AM CDT

Dear Kyle and Kelly,

Thanks for your email. I am copying and Kenny from my University's patent office who will get in touch with you.

Best regards, Fang

On Thu, May 21, 2020 at 8:35 AM Bartholomew, Kyle <<u>kbartho@email.unc.edu</u>> wrote:

Hi Fang,

It is a pleasure to meet you electronically. My name is Kyle Bartholomew, and I work with Kelly Parsons to manage the IP coming out of Dr. Baric's lab. Please have your tech transfer office contact me to discuss the IP surrounding your potential collaboration with Ralph.

Best,

Kyle

Kyle R. Bartholomew, Ph.D. Commercialization Manager

THE UNIVERSITY OF NORTH CAROLINA AT CHAPEL HILL INNOVATION, ENTREPRENEURSHIP AND ECONOMIC DEVELOPMENT – INNOVATE CAROLINA Office of Technology Commercialization (note new office name) Campus Box 4105 109 Church Street | Chapel Hill, NC 27516 T: 919.962.5921 | F: 919.962.0646 Email: kyle.bartholomew@unc.edu | Twitter: @innovateunc | Facebook: @InnovateUNC Web: otc.unc.edu | innovate.unc.edu

Fang Li, Ph.D. Associate Professor Department of Veterinary and Biomedical Sciences University of Minnesota Twin Cities 612-625-6149, <u>lifang@umn.edu</u> http://www.msi.umn.edu/~lifang

## Re: Grant Number: 5R01Al089728 - 10 Pl Name: Li, Fang

 From
 Fang Li <lifang@umn.edu>

 To:
 Waller, Caleb (NIH/NIAID) [C] <caleb.waller@nih.gov>, Ralph Baric<br/><rbaric@email.unc.edu>

 Cc:
 carls234@umn.edu, Stemmy, Erik (NIH/NIAID) [E] <erik.stemmy@nih.gov>

 Sent:
 May 21, 2020 2:29:50 PM CDT

Dear Ralph,

Please see the message below. Could you provide an updated Other Support document?

Thank you, Fang

On Thu, May 21, 2020 at 2:09 PM Waller, Caleb (NIH/NIAID) [C] <<u>caleb.waller@nih.gov</u>> wrote:

Good Afternoon,

Thank you for your RPPR submitted for Grant 5R01AI089728 - 10.

The Other Support document submitted for Dr. Baric totals greater than 12CM as Grant R01 AI148260 was awarded and is no longer counted as pending.

Please provide an updated OS document for Dr. Baric by COB 05/22/20.

Thank you,

• Caleb

Caleb Waller, MBA [C]

Grants Management Specialist

NIH/NIAID/DEA/GMP

5601 Fisher LN, RM 4G54

Rockville MD 20852

Ph: 301-761-6643

Email: Caleb.Waller@nih.gov

\*\*\*\*\*\*

# Grant Number: 5R01AI089728 - 10 --Revised Other Support for Dr. Baric Needed by tomorrow 5/21

| From:     | Lesley Schmidt Sindberg <schm1421@umn.edu></schm1421@umn.edu>                                                                             |
|-----------|-------------------------------------------------------------------------------------------------------------------------------------------|
| To:       | Baric, Ralph S <rbaric@email.unc.edu>, Baric, Toni C <antoinette_baric@med.unc.edu></antoinette_baric@med.unc.edu></rbaric@email.unc.edu> |
| Cc:       | Fang Li <lifang@umn.edu></lifang@umn.edu>                                                                                                 |
| Sent:     | May 21, 2020 3:31:31 PM CDT                                                                                                               |
| Received: | May 21, 2020 3:31:44 PM CDT                                                                                                               |

Dear Dr. Baric,

We received the email below from NIH regarding the Other Support document you submitted for the recent RPPR submitted for the above referenced award. They indicated that your total calendar month exceeded 12. Please provide a revised Other Support document as soon as possible but no later than noon tomorrow. It is due to NIH tomorrow.

Thanks, Lesley

Lesley Schmidt Sindberg, MPH Administrative Director | <u>Department of Veterinary & Biomedical Sciences</u> College of Veterinary Medicine | University of Minnesota <u>schm1421@umn.edu</u> | 612-301-1234 |

Preparing a research proposal? Please submit an Intent to Submit form.

------ Forwarded Message ------Subject:Grant Number: 5R01AI089728 - 10 PI Name: Li, Fang
Date:Thu, 21 May 2020 19:09:50 +0000
From:Waller, Caleb (NIH/NIAID) [C] <caleb.waller@nih.gov>
To:lifang@umn.edu <lifang@umn.edu>, carls234@umn.edu
CC:Stemmy, Erik (NIH/NIAID) [E] <erik.stemmy@nih.gov>

Good Afternoon,

Thank you for your RPPR submitted for Grant 5R01AI089728 - 10.

The Other Support document submitted for Dr. Baric totals greater than 12CM as Grant R01 AI148260 was awarded and is no longer counted as pending.

Please provide an updated OS document for Dr. Baric by COB 05/22/20.

Thank you,

• Caleb

Caleb Waller, MBA [C]

Grants Management Specialist

NIH/NIAID/DEA/GMP

5601 Fisher LN, RM 4G54

Rockville MD 20852

Ph: 301-761-6643

Email: <u>Caleb.Waller@nih.gov</u>

## RE: Grant Number: 5R01Al089728 - 10 --Revised Other Support for Dr. Baric Needed by tomorrow 5/21

| From:                                       | Baric, Toni C <antoinette_baric@med.unc.edu></antoinette_baric@med.unc.edu>                                                     |
|---------------------------------------------|---------------------------------------------------------------------------------------------------------------------------------|
| То:                                         | Lesley Schmidt Sindberg <schm1421@umn.edu>, Baric, Ralph S<br/><rbaric@email.unc.edu></rbaric@email.unc.edu></schm1421@umn.edu> |
| Cc:                                         | Fang Li <lifang@umn.edu></lifang@umn.edu>                                                                                       |
| Sent:                                       | May 22, 2020 11:40:03 AM CDT                                                                                                    |
| Received:                                   | May 22, 2020 11:40:06 AM CDT                                                                                                    |
| Attachments:                                | Baric Other Support_May 2020docx                                                                                                |
| Hi Lesley,<br>Attached is a revised<br>Toni | OS.                                                                                                                             |

From: Lesley Schmidt Sindberg <schm1421@umn.edu>
Sent: Thursday, May 21, 2020 4:32 PM
To: Baric, Ralph S <rbaric@email.unc.edu>; Baric, Toni C <antoinette\_baric@med.unc.edu>
Cc: Fang Li <lifang@umn.edu>
Subject: Grant Number: 5R01AI089728 - 10 --Revised Other Support for Dr. Baric Needed by tomorrow 5/21

Dear Dr. Baric,

We received the email below from NIH regarding the Other Support document you submitted for the recent RPPR submitted for the above referenced award. They indicated that your total calendar month exceeded 12. Please provide a revised Other Support document as soon as possible but no later than noon tomorrow. It is due to NIH tomorrow.

Thanks, Lesley

Lesley Schmidt Sindberg, MPH Administrative Director | <u>Department of Veterinary & Biomedical Sciences</u> College of Veterinary Medicine | University of Minnesota <u>schm1421@umn.edu</u> | 612-301-1234 |

Preparing a research proposal? Please submit an Intent to Submit form.

 ------ Forwarded Message ----- Subject:Grant Number: 5R01Al089728 - 10 Pl Name: Li, Fang Date:Thu, 21 May 2020 19:09:50 +0000
 From:Waller, Caleb (NIH/NIAID) [C] <caleb.waller@nih.gov> To:lifang@umn.edu <lifang@umn.edu>, carls234@umn.edu <carls234@umn.edu> CC:Stemmy, Erik (NIH/NIAID) [E] <crik.stemmy@nih.gov>

Good Afternoon,

Thank you for your RPPR submitted for Grant 5R01AI089728 - 10.

The Other Support document submitted for Dr. Baric totals greater than 12CM as Grant R01 Al148260 was awarded and is no longer counted as pending.

Please provide an updated OS document for Dr. Baric by COB 05/22/20.

Thank you,

• Caleb

Caleb Waller, MBA [C] Grants Management Specialist NIH/NIAID/DEA/GMP 5601 Fisher LN, RM 4G54 Rockville MD 20852 Ph: 301-761-6643 Email: <u>Caleb.Waller@nih.gov</u>

## 1. Baric Other Support\_May 2020...docx

Type:application/vnd.openxmlformats-officedocument.wordprocessingml.documentSize:28 KB (29,644 bytes)

### **OTHER SUPPORT**

#### BARIC, RALPH S.

#### Active Total: 11.88 cal months

#### **ACTIVE**

R01 AI110700 (PI: Baric) NIH/NIAID 04/20/15-03/31/21 \$601,878

08/05/12-08/31/22

1.08 cal mos

1.80 cal mos

\$601,87

## Mechanisms of MERS-CoV Entry, Cross-species Transmission and Pathogenesis

The overall goal is to build a comprehensive understanding of the molecular mechanisms guiding group 2c CoV receptor recognition, entry and pathogenesis.

Foreign component funded by grant: No

There are no Domestic/Foreign gifts, appointments, lab or office space, scientific materials, affiliations, and/or foreign faculty/scholars/scientists/post-docs for this grant.

| U19AI142759 CETR | (PI: Whitley) | 03/01/14-02/28/24 | 1.20 cal mos |
|------------------|---------------|-------------------|--------------|
| UAB/NIH/NIAID    |               | \$375,233         |              |

#### Antiviral Drug Discovery and Development Center (AD3C)

The specific aims of the proposal will identify small molecule inhibitors of CoV fidelity and RNA capping, define their mechanism of action, and determine their efficacy against SARS-CoV and across CoV families using in vivo mouse models of acute and persistent CoV disease.

Role: Investigator

Foreign component funded by grant: No

There are no Domestic/Foreign gifts, appointments, lab or office space, scientific materials, affiliations, and/or foreign faculty/scholars/scientists/post-docs for this grant.

U19-AI100625 (PI: Baric/Heise-MPI) NIH/NIAID

NIH/NIAID \$2,160,886 Systems Immunogenetics of Biodefense and Emerging Pathogens in the Collaborative Cross

Specific Aims: In this proposal, we are utilizing the Collaborative Cross (CC), a novel panel of reproducible, recombinant inbred (RI) mouse lines to identify genes and gene interactions which regulate the induction, kinetics, and magnitude of the innate, inflammatory and adaptive arms of the immune response following virus infection. Specifically, we will develop novel modeling algorithms to predict and validate the causal relationships between natural genetic variation and host signaling networks, immune cell recruitment, and immune function.

Foreign component funded by grant: No

There are no Domestic/Foreign gifts, appointments, lab or office space, scientific materials, affiliations, and/or foreign faculty/scholars/scientists/post-docs for this grant.

R01AI108197(MPI: Denison/Baric)03/01/18-02/28/230.60 cal mosVanderbilt Univ/NIH\$189,141Determinants of Coronavirus Fidelity in Replication and Pathogenesis

To identify common and unique determinants of CoV nsp14-ExoN functions CoV replication, fidelity and IFN sensitivity across CoVs; To determine pathways of adaptation to loss of nsp14-ExoN activity in vitro and in vivo; and To define mechanisms of ExoN-regulated CoV sensitivity to the innate antiviral immune response. Foreign component funded by grant: No

There are no Domestic/Foreign gifts, appointments, lab or office space, scientific materials, affiliations, and/or foreign faculty/scholars/scientists/post-docs for this grant.

P01 AI 106695 UCB/NIH 07/29/15-06/30/20 \$186,002 0.36 cal mos

Protective immunity following dengue virus natural infections and vaccination

We will perform studies to characterize the B-cell/ antibody (responses in people who receive dengue live attenuated virus vaccines (DLAV).

Role: Investigator

Foreign component funded by grant: No

(PI: Harris)

There are no Domestic/Foreign gifts, appointments, lab or office space, scientific materials, affiliations, and/or foreign faculty/scholars/scientists/post-docs for this grant.

| Toreign faculty/scholars                                                                                                                                                      | /scientists/post-docs for this g                                                                                                                        | ranı.                                                                                                                                                                            |                                                                 |
|-------------------------------------------------------------------------------------------------------------------------------------------------------------------------------|---------------------------------------------------------------------------------------------------------------------------------------------------------|----------------------------------------------------------------------------------------------------------------------------------------------------------------------------------|-----------------------------------------------------------------|
| R01AI107731<br>NIH/NIAID                                                                                                                                                      | (Desilva)                                                                                                                                               | 08/05/13-08/31/23<br>\$416,379                                                                                                                                                   | 0.72 cal mos                                                    |
| Molecular Basis of De<br>To determine the origin<br>properties of antibodies<br>Role: Investigator<br>Foreign co<br>There are no Domestic                                     | that neutralize Zika viruses.                                                                                                                           | <b>y Human Antibodies</b><br>Il cross protective antibodies. W<br>ab or office space, scientific mat                                                                             | ,                                                               |
| K24AI141744<br>NIH/NIAID                                                                                                                                                      | (Becker-Dreps)                                                                                                                                          | 12/06/18-11/30/23<br>\$157,100                                                                                                                                                   | 0.12 cal mos                                                    |
| The Development of N<br>To acquire new research<br>pediatric norovirus vacco<br>Role: Investigator<br>Foreign compone<br>Foreign investigat<br>In Kind Lab: Unive<br>Research | ch skills and carry out a resear<br>cines.<br>nt funded by grant: Yes<br>cors: Dr. Samuel Vilchez (Univ<br>Dr. Filemon Bucardo (Un                      | Childhood and Implications for<br>rch plan that will allow guidance<br>ersidad Nacional Autonoma de<br>iversidad Nacional Autonoma de<br>e Nicaragua, LeonCenter for Info        | of the development of<br>Nicaragua, Leon)<br>e Nicaragua, Leon) |
| This project takes adva<br>proposes to use adva<br>genes/gene networks th<br>Foreign co<br>There are no Domestic.                                                             | ccine and Adjuvant Exploration<br>antage of expertise in adjuvan<br>anced Systems Vaccinology<br>nat regulate the immune respondent funded by grant: No | t development, vaccinology, an<br>and Genetics approaches to<br>onse to select respiratory virus a<br>ab or office space, scientific mat                                         | define the polymorphic djuvanted immunogens.                    |
| R01AI089728<br>Univ Minn/NIH                                                                                                                                                  | (PI: Li)                                                                                                                                                | 06/07/16-05/31/20<br>\$120,384                                                                                                                                                   | 0.36 cal mos                                                    |
| To investigate how Cov<br>species transmission, ti<br>Role: Subcontract PI<br>Foreign co<br>There are no Domestic.                                                            | issue tropism, and pathogenes                                                                                                                           | host proteases for regulation o<br>sis.<br>ab or office space, scientific mat                                                                                                    |                                                                 |
| To characterize the nat of immunity to sapoviru                                                                                                                               | ural history and risk factors for<br>s in early childhood and the p                                                                                     | 09/27/16-08/31/21<br>\$498,959<br>erns of sapovirus in a Nicarage<br>r sapovirus gastroenteritis, eluci<br>otential protective effect of mate<br>patterns of sapovirus transmiss | date the development<br>rnal immunity, and                      |

Role: Investigator

Foreign component funded by grant: Yes

Foreign investigators: Dr. Samuel Vilchez (Universidad Nacional Autonoma de Nicaragua, Leon) Dr. Filemon Bucardo (Universidad Nacional Autonoma de Nicaragua, Leon) In Kind Lab: Universidad Nacional Autonoma de Nicaragua, LeonCenter for Infectious Disease Research (CEI) Lab

Technology transfer to foreign site: No

| R01-AI125198 | (PI: DeSilva) | 05/04/16-04/30/21 | 0.60 cal mos |
|--------------|---------------|-------------------|--------------|
| NIH/NIAID    |               | \$755,289         |              |

### Preclinical Assays To Predict Tetravalent Dengue Vaccine Efficacy

Dengue is the most significant mosquito transmitted viral infection of humans. Vaccination is a feasible solution to prevent and control dengue. Although dengue vaccines are under development, we do not know the specific properties of antibodies induced by vaccines that are likely to protect from infection. In this project investigators from the University of North Carolina and Sanofi Pasture, a leading dengue vaccine developer, will collaborate to define properties of antibodies induced by the Sanofi vaccine that correlate with protection. The main goal of the project is to develop new assays to support the current global effort to develop dengue virus vaccines. Role: Investigator

Foreign component funded by grant: No

There are no Domestic/Foreign gifts, appointments, lab or office space, scientific materials, affiliations, and/or foreign faculty/scholars/scientists/post-docs for this grant.

| R01AI132178 | (PI: Baric/Sheahan) | 08/09/17-07/31/22 | 0.60 cal mos |
|-------------|---------------------|-------------------|--------------|
| NIH         |                     | \$919,427         |              |

### Broad-spectrum antiviral GS-5734 to treat MERS-CoV and related emerging CoV

To focus on two areas: novel second generation compounds or compounds not previously provided by Gilead Sciences; and selecting and evaluating drug resistance profiles for SARS-CoV and MERS-CoV mutants in primary human lung cells.

Foreign component funded by grant: No

There are no Domestic/Foreign gifts, appointments, lab or office space, scientific materials, affiliations, and/or foreign faculty/scholars/scientists/post-docs for this grant.

| D43 TW010923 | (PI: Becker-Dreps/Meshnick) | 05/10/18-02/28/23 | 0.24 cal mos. |
|--------------|-----------------------------|-------------------|---------------|
| NIH          |                             | \$230,000         |               |

#### Nicaraguan Emerging and Endemic Diseases (NEED)

The goals of this program are to 1) train young Nicaraguan scientists in Infectious Disease Epidemiology at the UNC, 2) create a sustainable supply of scientists in the region by establishing an accredited PhD program in Biomedical Sciences at the Universidad Nacional Autonoma de Nicaragua Leon and 3) foster professional growth and development among trainees and local faculty to ensure academic and research success.

Role: Investigator

Foreign component funded by grant: Yes

Foreign investigators: Dr. Samuel Vilchez (Universidad Nacional Autonoma de Nicaragua, Leon) Dr. Filemon Bucardo (Universidad Nacional Autonoma de Nicaragua, Leon)

In Kind Lab: Universidad Nacional Autonoma de Nicaragua, LeonCenter for Infectious Disease Research (CEI) Lab

Technology transfer to foreign site: Training in epidemiologic research methods, basic molecular and immunological laboratory methods

| U01 AI141997 (PI: Kirkpatrick) | 02/01/19-01/31/24 | 0.24 cal mos |
|--------------------------------|-------------------|--------------|
| Univ Vermont/NIH               | \$64,128          |              |

### Mechanisms of Protection and Durability for a Live Attenuated Tetravalent Dengue Vaccine

Tetravalent dengue vaccination must offer safe and durable protection against all four serotypes of dengue viruses. We leverage four vaccine trials and viral challenges evaluating the NIH dengue vaccine to explore and confirm immune mechanisms associated with protection.

Role: Investigator

Foreign component funded by grant: No

There are no Domestic/Foreign gifts, appointments, lab or office space, scientific materials, affiliations, and/or foreign faculty/scholars/scientists/post-docs for this grant.

02/05/18-01/31/21 R21 AI137887 (MPI: Moorman/Heise) 0.12 cal mos NIH/NIAID \$125,000 Molecular Characterization of Functional RNA Structures in the ZikV genome Zika virus is an emerging pathogen that is associated with severe congenital neurologic defects, such as microcephaly. The proposed studies will identify new viral virulence determinants that can be targeted to generate safer and more effective Zika virus vaccines and therapeutics. Role: Investigator Foreign component funded by grant: No There are no Domestic/Foreign gifts, appointments, lab or office space, scientific materials, affiliations, and/or foreign faculty/scholars/scientists/post-docs for this grant. HHSN272201700036I 07/15/19-07/14/24 0.60 cal mos (PI: Baric) NIH/NIAID \$442,129 Task Order A24 - Establishment of Chronic Bacterial Infection Models in Mouse Models of Cystic Fibrosis with Pseudomonas aeruginosa and Staphylococcus aureus To test and refine currently available mouse models of cystic fibrosis (CF) chronic lung infections. Key determinants for this refinement include the ability to screen existing clinical isolate collections (both P. aeruginosa and S. aureus) to identify bacterial strains with increased likelihood of establishing chronic lung infections in wild-type (WT) mice using an established protocol for embedding bacteria in agar beads and the availability of Cftr-deficient mice to test the outcome of chronic infection with novel bacterial strains. Foreign component funded by grant: No There are no Domestic/Foreign gifts, appointments, lab or office space, scientific materials, affiliations, and/or foreign faculty/scholars/scientists/post-docs for this grant. HHSN272201700036I (PI: Baric) 09/15/19-03/14/21 0.60 cal mos NIH/NIAID \$271,640 Task Order A36 - Efficacy of Coronavirus Vaccines and Monoclonal Antibodies in Mouse Models To use our novel panel of recombinant virus challenge strains to assess the efficacy of candidate vaccine and therapeutic monoclonal antibodies in murine coronavirus challenge models and to understand the immunological mechanisms and correlates of protection. Foreign component funded by grant: No There are no Domestic/Foreign gifts, appointments, lab or office space, scientific materials, affiliations, and/or foreign faculty/scholars/scientists/post-docs for this grant. R21AI151231 (PI: Koller) 03/03/20-02/28/22 0.12 cal mos NIH/NIAID \$150.000 Genetically humanized mice for modeling human Fc-receptor interaction during influenza infection The goal of this proposal is to develop and refine tools for the study of human antibody receptor interactions in vivo. Role: Investigator Foreign component funded by grant: No There are no Domestic/Foreign gifts, appointments, lab or office space, scientific materials, affiliations, and/or foreign faculty/scholars/scientists/post-docs for this grant. R01AI148260 (PI: Baric) 03/05/20-02/28/25 1.2 cal mos NIH/NIAID \$622,759 Antibody Landscape following Human Norovirus Infection and Vaccination These studies will reveal important new insights into the virus epitopes that elicit type specific and broadly neutralizing antibody (bnAB), reveal mechanisms of cross protection, antibody neutralization and escape, and provide an atomic level understanding of HuNoV neutralization and pandemic strain emergence mechanisms, leading to improved 2<sup>nd</sup> generation vaccines for in vivo testing.

Foreign component funded by grant: No

There are no Domestic/Foreign gifts, appointments, lab or office space, scientific materials, affiliations, and/or foreign faculty/scholars/scientists/post-docs for this grant.

| U19AI116484 (PI: Kuo and Amieva)<br>Stanford Univ/NIH<br>Human lung and intestinal organoid models of SA<br>This project will contribute a new and unique tool to p<br>clinical translation pathway and can be used as a sta<br>therapies.<br>Foreign component funded by grant: N<br>There are no Domestic/Foreign gifts, appointments<br>foreign faculty/scholars/scientists/post-docs for this | revent SARS-CoV2 infection th<br>ndalone vaccine or in combinat<br>Role: Subcontrac<br><i>lo</i><br>, lab or office space, scientific n | at has an established<br>ion with other vaccines or<br>t Pl |
|---------------------------------------------------------------------------------------------------------------------------------------------------------------------------------------------------------------------------------------------------------------------------------------------------------------------------------------------------------------------------------------------------|-----------------------------------------------------------------------------------------------------------------------------------------|-------------------------------------------------------------|
| <b>P01AI129859</b> (PI: Permar)<br>Duke Univ/NIH                                                                                                                                                                                                                                                                                                                                                  | 07/01/20-06/30/22<br>\$78,243                                                                                                           | 0.12 cal mos                                                |
| Immunologic and virologic determinants of congernesus monkeys – Admin Supplement                                                                                                                                                                                                                                                                                                                  | enital Cytomegalovirus transı                                                                                                           | mission and disease in                                      |
| This project will contribute a new and unique tool to p<br>clinical translation pathway and can be used as a sta<br>therapies.                                                                                                                                                                                                                                                                    | ndalone vaccine or in combinat<br>Role: Subcontrac                                                                                      | ion with other vaccines or                                  |
| Foreign component funded by grant: N<br>There are no Domestic/Foreign gifts, appointments<br>foreign faculty/scholars/scientists/post-docs for this                                                                                                                                                                                                                                               | , lab or office space, scientific n                                                                                                     | naterials, affiliations, and/or                             |
| <b>D01</b> (Division and Davis)                                                                                                                                                                                                                                                                                                                                                                   | 10/04/00 11/00/05                                                                                                                       |                                                             |

**R01** (PI: Heise and Baric)

NIH

PENDING:

12/01/20-11/30/25 \$499,242 0.60 cal mos

**Genetic Analysis of COVID-19 Susceptibility and Resistance Determinants in the Collaborative Cross** This work will accomplish two critical research objectives by: 1) developing critically needed mouse models of nCoV2-induced disease, and 2) identifying polymorphic host genes/pathways that regulate resistance or susceptibility to nCoV2-disease.

Foreign component funded by grant: No

There are no Domestic/Foreign gifts, appointments, lab or office space, scientific materials, affiliations, and/or foreign faculty/scholars/scientists/post-docs for this grant.

**OVERLAP:** None

# Re: Grant Number: 5R01Al089728 - 10 --Revised Other Support for Dr. Baric Needed by tomorrow 5/21

| From:      | Lesley Schmidt Sindberg <schm1421@umn.edu></schm1421@umn.edu>                                           |
|------------|---------------------------------------------------------------------------------------------------------|
| To:        | Baric, Toni C <antoinette_baric@med.unc.edu></antoinette_baric@med.unc.edu>                             |
| Cc:        | Baric, Ralph S <rbaric@email.unc.edu>, Fang Li <lifang@umn.edu></lifang@umn.edu></rbaric@email.unc.edu> |
| Sent:      | May 22, 2020 12:14:41 PM CDT                                                                            |
| Received:  | May 22, 2020 12:14:54 PM CDT                                                                            |
| Thank you! |                                                                                                         |

-Lesley

On Fri, May 22, 2020 at 11:40 AM Baric, Toni C <a href="mailto:antoinette\_baric@med.unc.edu">antoinette\_baric@med.unc.edu</a>> wrote:

Hi Lesley,

Attached is a revised OS. Toni

From: Lesley Schmidt Sindberg <<u>schm1421@umn.edu</u>> Sent: Thursday, May 21, 2020 4:32 PM To: Baric, Ralph S <<u>rbaric@email.unc.edu</u>>; Baric, Toni C <<u>antoinette\_baric@med.unc.edu</u>> Cc: Fang Li <<u>lifang@umn.edu</u>> Subject: Grant Number: 5R01AI089728 - 10 --Revised Other Support for Dr. Baric Needed by tomorrow 5/21

Dear Dr. Baric,

We received the email below from NIH regarding the Other Support document you submitted for the recent RPPR submitted for the above referenced award. They indicated that your total calendar month exceeded 12. Please provide a revised Other Support document as soon as possible but no later than noon tomorrow. It is due to NIH tomorrow.

Thanks,

Lesley

Lesley Schmidt Sindberg, MPH Administrative Director | <u>Department of Veterinary & Biomedical Sciences</u> College of Veterinary Medicine | University of Minnesota <u>schm1421@umn.edu</u> | 612-301-1234 |

Preparing a research proposal? Please submit an Intent to Submit form.

----- Forwarded Message ------

Subject:Grant Number: 5R01AI089728 - 10 PI Name: Li, Fang Date:Thu, 21 May 2020 19:09:50 +0000 From:Waller, Caleb (NIH/NIAID) [C] <caleb.waller@nih.gov> To:lifang@umn.edu <lifang@umn.edu>, carls234@umn.edu <carls234@umn.edu> CC:Stemmy, Erik (NIH/NIAID) [E] <erik.stemmy@nih.gov>

Good Afternoon,

Thank you for your RPPR submitted for Grant 5R01AI089728 - 10.

The Other Support document submitted for Dr. Baric totals greater than 12CM as Grant R01 AI148260 was awarded and is no longer counted as pending.

Please provide an updated OS document for Dr. Baric by COB 05/22/20.

Thank you,

• Caleb

Caleb Waller, MBA [C] Grants Management Specialist NIH/NIAID/DEA/GMP 5601 Fisher LN, RM 4G54 Rockville MD 20852 Ph: 301-761-6643 Email: <u>Caleb.Waller@nih.gov</u> From:Fang Li <lifang@umn.edu>To:Baric, Ralph S <rbaric@email.unc.edu>Sent:May 24, 2020 3:38:49 PM CDT

Hi Ralph,

While the two universities are working on the agreement, we can keep planning for the experiments. We also have a VLP vaccine almost ready for animal testing. Do you have the capacity to test for both drugs and vaccines?

By the way, human ACE2 transgenic mice may work better than the wild type mice. But if the number of transgenic mice is a limiting factor, wild type mice should also work (since the mutant virus only contains one mutation in the RBD).

Best, Fang

On Wed, May 20, 2020 at 4:28 PM Baric, Ralph S <<u>rbaric@email.unc.edu</u>> wrote:

Hi Fang, I have attached Kelly's email address who can help with this discussion. Hope your doing well. Thanks, ralph

From: Fang Li <<u>lifang@umn.edu</u>> Sent: Wednesday, May 20, 2020 5:11 PM To: Baric, Ralph S <<u>rbaric@email.unc.edu</u>> Subject: Re: SARS-CoV-2 challenge experiments in mice

Hi Ralph,

Thanks for the information. My University's patent office would like to get in touch with your University's patent office. Do you know the contact information of your University's patent office?

Best,

Fang

On Sun, May 17, 2020 at 12:21 PM Baric, Ralph S <<u>rbaric@email.unc.edu</u>> wrote:

| Hi Fang,                                                                                           |
|----------------------------------------------------------------------------------------------------|
| so this shouldn't be a concern? YES?NO If so, likely need to                                       |
| use ACE2 transgenic mouse model. You could send us the drug and we can test using live recombinant |
| , give you an idea of breadth and potency against                                                  |
| future high risk strains.                                                                          |

=

Patent office: I assume IP sharing. I leave it to you as the innovation and design are most of it and completely yours. I'd estimate 20% or less, but be glad to hear your thoughts on this. Hope you are doing well.

Ralph

From: Fang Li <<u>lifang@umn.edu</u>> Sent: Saturday, May 16, 2020 10:41 PM To: Baric, Ralph S <<u>rbaric@email.unc.edu</u>> Subject: Re: SARS-CoV-2 challenge experiments in mice

Hi Ralph,

Thanks for your response. Do you work on human ACE2 transgenic mice right now? Is it a lethal model for SARS-CoV-2?

My University's patent office is filing a patent on the drug candidate. Before I commit to animal testing with you (or with others), the patent office would like to know whether the animal testing will be feefor-service, or whether it involves IP sharing. If it is the latter, they'd like to know the estimated percentage of the contribution from animal testing in the drug development process (prior to clinical trials). Please let me know.

Thanks,

Fang

On Thu, May 14, 2020 at 1:15 PM Baric, Ralph S <<u>rbaric@email.unc.edu</u>> wrote:

Fang, 3 weeks from today—plus or minus a few days while I try to find someone to run the experiment. Ralph

From: Fang Li <<u>lifang@umn.edu</u>> Sent: Thursday, May 14, 2020 2:10 PM To: Baric, Ralph S <<u>rbaric@email.unc.edu</u>> Subject: Re: SARS-CoV-2 challenge experiments in mice

Is it another 2-3 weeks on top of the 3 weeks?

I am contacting multiple places for the testing, and so a good estimate of timeline would be very helpful.

Thanks,

Fang

On Thu, May 14, 2020 at 1:06 PM Baric, Ralph S <<u>rbaric@email.unc.edu</u>> wrote:

2-3 weeks.

From: Fang Li <<u>lifang@umn.edu</u>> Sent: Thursday, May 14, 2020 1:51 PM To: Baric, Ralph S <<u>rbaric@email.unc.edu</u>> Subject: Re: SARS-CoV-2 challenge experiments in mice

There must be a long waiting list of things for you to test after your mouse model is ready? What is your estimated timeline for testing our drug?

Thanks,

Fang

On Thu, May 14, 2020 at 12:49 PM Baric, Ralph S <<u>rbaric@email.unc.edu</u>> wrote:

Mouse model is ready, we are doing experiments to finish the description, then we are better positioned to test in vivo. ralph

From: Fang Li <<u>lifang@umn.edu</u>> Sent: Thursday, May 14, 2020 1:42 PM To: Baric, Ralph S <<u>rbaric@email.unc.edu</u>> Subject: Re: SARS-CoV-2 challenge experiments in mice

Hi Ralph,

It binds to the

So your mouse model will be ready in 3 weeks, or your staff will be available to test our drug in 3 weeks?

Thanks,

Fang

On Thu, May 14, 2020 at 11:58 AM Baric, Ralph S <<u>rbaric@email.unc.edu</u>> wrote:

Hi Fang, ~3 weeks. Does it work in target? ralph ? What does it

From: Fang Li <<u>lifang@umn.edu</u>> Sent: Thursday, May 14, 2020 12:33 PM To: Baric, Ralph S <<u>rbaric@email.unc.edu</u>> Subject: Re: SARS-CoV-2 challenge experiments in mice

Hi Ralph,

Thanks for the information. How soon do you think your model will be ready for testing? We have a nanobody drug that looks promising biochemically. And we are very eager to test it in animal challenge experiments.

Best,

Fang

On Thu, May 14, 2020 at 11:22 AM Baric, Ralph S <<u>rbaric@email.unc.edu</u>> wrote:

Hi Fang, Yes, we have a lethal challenge model, but are working out details to get it out fast. In the future, yes. What is the drug? ralph

From: Fang Li <<u>lifang@umn.edu</u>> Sent: Thursday, May 14, 2020 10:02 AM To: Baric, Ralph S <<u>rbaric@email.unc.edu</u>> Subject: Re: SARS-CoV-2 challenge experiments in mice

Hi Ralph,

Is your lab ready for mice challenge experiments? I have a drug candidate that looks promising. I wonder whether you have the capacity to help us test it in mice.

Thanks,

Fang

On Sun, Apr 19, 2020 at 5:34 PM Baric, Ralph S <<u>rbaric@email.unc.edu</u>> wrote:

Crazy times, sorry we missed talking yesterday. Good in about 3-4 weeks when we have fully characterized our ma virus. ralph

From: Fang Li <<u>lifang@umn.edu</u>> Sent: Saturday, April 18, 2020 5:14 PM To: Baric, Ralph S <<u>rbaric@email.unc.edu</u>> Subject: SARS-CoV-2 challenge experiments in mice

Hi Ralph,

I guess we are both too busy to talk on the phone (understanbly!). Anyway, I have some vaccine and drug candidates now. I am looking for collaborators to test them out in animals. What is your lab's current capacity to do SARS-CoV-2 challenge experiments in mice?

Thanks,

Fang

--

Fang Li, Ph.D. Associate Professor Department of Veterinary and Biomedical Sciences University of Minnesota Twin Cities 612-625-6149, <u>lifang@umn.edu</u> <u>http://www.msi.umn.edu/~lifang</u>

\*\*\*\*\*

Fang Li, Ph.D. Associate Professor Department of Veterinary and Biomedical Sciences University of Minnesota Twin Cities 612-625-6149, <u>lifang@umn.edu</u> <u>http://www.msi.umn.edu/~lifang</u>

--

Fang Li, Ph.D. Associate Professor Department of Veterinary and Biomedical Sciences University of Minnesota Twin Cities 612-625-6149, <u>lifang@umn.edu</u> <u>http://www.msi.umn.edu/~lifang</u>

--

\*\*\*\*\*\*\*\*\*\*

Fang Li, Ph.D. Associate Professor Department of Veterinary and Biomedical Sciences University of Minnesota Twin Cities 612-625-6149, <u>lifang@umn.edu</u> <u>http://www.msi.umn.edu/~lifang</u>

--

\*\*\*\*\*\*

## immunized mice ready for challenge experiment

| From: | Fang Li <lifang@umn.edu></lifang@umn.edu>                 |
|-------|-----------------------------------------------------------|
| То:   | Ralph Baric <rbaric@email.unc.edu></rbaric@email.unc.edu> |
| Sent: | May 26, 2020 10:25:42 PM CDT                              |

Hi Ralph,

We now have B6 mice close to 40 days post immunization. Strong neutralization antibody responses have been detected. Is it ok if we send the mice to you for virus challenge experiment? If this is doable, we can ship the mice to you immediately. Please let me know at your earliest convenience.

## vaccine and drug projects

From:Fang Li <lifang@umn.edu>To:Ralph Baric <rbaric@email.unc.edu>Sent:May 27, 2020 6:11:41 PM CDT

Hi Ralph,

Thanks for agreeing to help us with our vaccine and drug projects. I appreciate it.

With regard to the vaccine project, we would like to immunize BALB/c mice from the beginning and send the immunized BALB/c mice to you. Could you send us the contact info of UNC's animal facilities?

Also, we can send you the drug for testing first. Please let me know when would be a good time for us to ship the drug to you and also your contact info for shipping.

## protein shipping

From: Fang Li <lifang@umn.edu>

To:Ralph Baric <rbaric@email.unc.edu>, gang ye <yegang1130@gmail.com>Sent:June 4, 2020 7:12:03 PM CDT

Dear Ralph,

It is too late to ship the protein today. We will have to send the protein to you on Monday, and you will receive it on Tuesday. Should we use the following shipping address?

Lisa Lindesmith

University of North Carolina

3109 MHRC

135 Dauer Dr.

Chapel Hill, NC 27599

Ph: 919-966-4689

Thanks,

Fang

## drug testing in mice

| From: | Fang Li <lifang@umn.edu></lifang@umn.edu>                 |
|-------|-----------------------------------------------------------|
| То:   | Ralph Baric <rbaric@email.unc.edu></rbaric@email.unc.edu> |
| Sent: | June 7, 2020 9:50:21 PM CDT                               |
|       |                                                           |

Hi Ralph,

We will ship the protein to you tomorrow. Could you let me know who in your lab will do the cell and animal experiments for us and also connect us to that person? We would like to discuss with him/her the experimental approaches so that we can decide how much protein we will send to you tomorrow.

Thanks!

Fang

## Re: drug testing in mice

| From: | Fang Li <lifang@umn.edu></lifang@umn.edu>                 |
|-------|-----------------------------------------------------------|
| То:   | Ralph Baric <rbaric@email.unc.edu></rbaric@email.unc.edu> |
| Sent: | June 14, 2020 9:11:57 PM CDT                              |

Hi Ralph,

My student said that your lab already received the protein on Tuesday. Has the cell culture experiment been scheduled? When?

Thanks, Fang

On Sun, Jun 7, 2020 at 9:50 PM Fang Li <<u>lifang@umn.edu</u>> wrote: Hi Ralph,

We will ship the protein to you tomorrow. Could you let me know who in your lab will do the cell and animal experiments for us and also connect us to that person? We would like to discuss with him/her the experimental approaches so that we can decide how much protein we will send to you tomorrow.

Thanks!

Fang

Fang Li, Ph.D. Professor Department of Veterinary and Biomedical Sciences University of Minnesota 612-625-6149, <u>lifang@umn.edu</u> <u>http://www.msi.umn.edu/~lifang</u>

--

## Figure 7 legend in Molecular Mechanism for Antibody-Dependent Enhancement of Coronavirus Entry

| From:     | Oscar Conchillo-Solé <oscar.conchillo@uab.cat></oscar.conchillo@uab.cat> |
|-----------|--------------------------------------------------------------------------|
| То:       | LDu@nybc.org, lifang@umn.edu                                             |
| Sent:     | June 15, 2020 4:31:11 AM CDT                                             |
| Received: | June 15, 2020 4:31:21 AM CDT                                             |

Dear professors Du and Li.

First of all I would like to congratulate you for your article titled "Molecular Mechanism for Antibody-Dependent Enhancement of Coronavirus Entry" published in Journal of Virology It's one of the best I read recently. I truly believe it is a great job and one of the most important published papers regarding the Protein S.

However I'm puzzled for something that maybe I misunderstood.

#### In the Figure 7A legend this text can be read:

SARS-CoV S-e complexed with S230 MAb (PDB code 6NB7). The antibody binds to the side of the RBD, away from the viral-receptor-binding site, stabilizes the RBD in the lyingdown state, and hence does not trigger conformational changes of SARS-CoV S-e.

#### Regarding this, in the discussion section it is written:

newly published study demonstrated that a SARS-CoV RBD-specific MAb (named S230) bound to the ACE2- binding region in SARS-CoV RBD, stabilized the RBD in the standing-up position, and triggered conformational changes of SARS-CoV spike (Fig. 7A)

I read it several times and it looks to me that the opposite is stated in the Figure Legend (lying-down state) than in the body of the discussion (standing-up position).

#### This is also happening for the other part of the Figure. In the Figure 7B legend:

MERS-CoV S-e complexed with LCA60 MAb (PDB code 6NB4). The antibody binds to the viralreceptor-binding site in the RBD, stabilizes the RBD in the **standing-up state**, and hence triggers conformational changes of MERS-CoV S-e.

#### Discussion section:

In contrast, a MERS-CoV RBD-specific MAb (named LCA60) bound to the side of MERS-CoV RBD, away from the DPP4-binding region, stabilized the RBD in the **lying-down position**, and did not trigger conformational changes of MERS-CoV spike (Fig. 7B).

To me It seems that the same is happening. The figure legend states the opposite that is beeing said in the body of the discussion section.

This is why I would like too ask you if I am misunderstanding something in the figure legend or there has been some kind of confusion when generating the figure 7 legend which has brought some kind of misplacement of the figure elements.

Again, I would like to congratulate for your fantastic job and thank you in advance for your answer.

Looking forward to hearing from you.

Oscar Conchillo Solé

Oscar Conchillo Solé Computational Biology Group Data Center Manager, Sysadmin and Bioinformatics Institut de Biotecnologia i Biomedicina (UAB) mail: ocs@bioinf.uab.es telf:0034 93586 8939; 0034 93581 4431

## **Re: Animal testing agreement**

From:Fang Li <lifang@umn.edu>To:Ralph Baric <rbaric@email.unc.edu>Sent:June 15, 2020 4:29:17 PM CDT

Hi Ralph,

I called multiple times today but you seemed to be unavailable for the whole day.

I am sorry that an agreement cannot be reached between the two universities. Since the project is extremely time sensitive, I must look at other options for animal testing. Could you ship the protein back to us? I will ask my student to provide our FedEx account and shipping address.

Regarding the vaccine project, I am still hopeful that there will be enough time for the two universities to reach an agreement.

Thanks, Fang

On Mon, Jun 15, 2020 at 11:14 AM Fang Li <<u>lifang@umn.edu</u>> wrote: Hi Ralph,

It appears that the two Universities are having difficulty reaching an agreement on animal testing conditions. Please do not start any experiments in case that complicates the agreement. I'll call again today to discuss how to proceed from here.

Thanks.

Fang

Fang Li, Ph.D. Professor Department of Veterinary and Biomedical Sciences University of Minnesota 612-625-6149, <u>lifang@umn.edu</u> <u>http://www.msi.umn.edu/~lifang</u>

## Re: shipping protein back to Minnesota

| From:                                                                   |                                                                                                                         |
|-------------------------------------------------------------------------|-------------------------------------------------------------------------------------------------------------------------|
| То:                                                                     | Fang Li <lifang@umn.edu></lifang@umn.edu>                                                                               |
| Cc:                                                                     | Lindesmith, Lisa C <lisal@unc.edu>, Ralph Baric <rbaric@email.unc.edu></rbaric@email.unc.edu></lisal@unc.edu>           |
| Sent:                                                                   | June 15, 2020 4:46:43 PM CDT                                                                                            |
| Received:                                                               | June 15, 2020 4:46:56 PM CDT                                                                                            |
| Hi Lisa                                                                 |                                                                                                                         |
| Our FedEx accoun                                                        | ts:                                                                                                                     |
| shipping address:<br>1988 Fitch Ave, <b>Roc</b><br>Saint Paul, MN, 5510 |                                                                                                                         |
| Thanks                                                                  |                                                                                                                         |
| On Mon, Jun 15, 2<br>Hi                                                 | 020 at 4:36 PM Fang Li < <u>lifang@umn.edu</u> > wrote:                                                                 |
| Could you pleas                                                         | e give our FedEx account and shipping address to Lisa?                                                                  |
| Hi Lisa,                                                                |                                                                                                                         |
| My student<br>Room temperatu                                            | said that you received the protein from him last Tuesday. Could you ship it back to us?<br>Ire shipping should be fine. |
| Thanks,                                                                 |                                                                                                                         |
| Fang                                                                    |                                                                                                                         |
| <br>***********************************                                 | ****                                                                                                                    |
| Fang Li, Ph.D.                                                          |                                                                                                                         |
| Professor                                                               |                                                                                                                         |
|                                                                         | Veterinary and Biomedical Sciences                                                                                      |
| University of M                                                         |                                                                                                                         |
| 612-625-6149, <u>1</u>                                                  |                                                                                                                         |
| **************************************                                  | <u>umn.edu/~lifang</u>                                                                                                  |
|                                                                         |                                                                                                                         |

## **RE: Animal testing agreement**

| From:     | Baric, Ralph S <rbaric@email.unc.edu></rbaric@email.unc.edu> |
|-----------|--------------------------------------------------------------|
| То:       | Fang Li <lifang@umn.edu></lifang@umn.edu>                    |
| Sent:     | June 15, 2020 5:59:22 PM CDT                                 |
| Received: | June 15, 2020 5:59:29 PM CDT                                 |

Hi Fang, I called back around 3, then got caught up with grandkids. Sorry it didn't work out. We will send the protein back. Ralph

From: Fang Li <lifang@umn.edu> Sent: Monday, June 15, 2020 5:29 PM To: Baric, Ralph S <rbaric@email.unc.edu> Subject: Re: Animal testing agreement

Hi Ralph,

I called multiple times today but you seemed to be unavailable for the whole day.

I am sorry that an agreement cannot be reached between the two universities. Since the project is extremely time sensitive, I must look at other options for animal testing. Could you ship the protein back to us? I will ask my student to provide our FedEx account and shipping address.

Regarding the vaccine project, I am still hopeful that there will be enough time for the two universities to reach an agreement.

Thanks, Fang

On Mon, Jun 15, 2020 at 11:14 AM Fang Li <<u>lifang@umn.edu</u>> wrote:

Hi Ralph,

It appears that the two Universities are having difficulty reaching an agreement on animal testing conditions. Please do not start any experiments in case that complicates the agreement. I'll call again today to discuss how to proceed from here.

Thanks. Fang --Fang Li, Ph.D. Professor Department of Veterinary and Biomedical Sciences University of Minnesota 612-625-6149, <u>lifang@umn.edu</u> <u>http://www.msi.umn.edu/~lifang</u>

Fang Li, Ph.D. Professor Department of Veterinary and Biomedical Sciences University of Minnesota 612-625-6149, <u>lifang@umn.edu</u> <u>http://www.msi.umn.edu/~lifang</u>

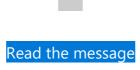
## Re: shipping protein back to Minnesota

| From:     |                                                                                                         |
|-----------|---------------------------------------------------------------------------------------------------------|
| To:       | Lindesmith, Lisa C <lisal@unc.edu></lisal@unc.edu>                                                      |
| Cc:       | Fang Li <lifang@umn.edu>, Baric, Ralph S <rbaric@email.unc.edu></rbaric@email.unc.edu></lifang@umn.edu> |
| Sent:     | June 18, 2020 8:58:05 AM CDT                                                                            |
| Received: | June 18, 2020 8:58:16 AM CDT                                                                            |
| Hi Lisa   |                                                                                                         |

I have received the protein you send back. Thanks

On Tue, Jun 16, 2020 at 8:32 AM Lindesmith, Lisa C <<u>lisal@unc.edu</u>> wrote:

Lindesmith, Lisa C (<u>lisal@unc.edu</u>) has sent you a protected message.



Learn about messages protected by Office 365 Message Encryption.

Privacy Statement

Email encryption powered by Office 365. <u>Learn More</u> Microsoft Corporation, One Microsoft Way, Redmond, WA 98052

## Re: JIT Request for Grant R01AI157975

| From:     | Lesley Schmidt Sindberg <schm1421@umn.edu></schm1421@umn.edu>                                                                                                                                                                                                              |
|-----------|----------------------------------------------------------------------------------------------------------------------------------------------------------------------------------------------------------------------------------------------------------------------------|
| То:       | Ng, Crystal <cng@nybc.org></cng@nybc.org>                                                                                                                                                                                                                                  |
| Cc:       | lifang@umn.edu, Han, Jeffrey <khan@nybc.org>, Mathis, Kenneth<br/><kmathis@nybc.org>, Ross, Deborah <dross2@nybc.org>, Du, Lanying<br/><ldu@nybc.org>, Anne Mockovak <a-mock@umn.edu></a-mock@umn.edu></ldu@nybc.org></dross2@nybc.org></kmathis@nybc.org></khan@nybc.org> |
| Sent:     | June 29, 2020 5:53:23 PM CDT                                                                                                                                                                                                                                               |
| Received: | June 29, 2020 5:53:37 PM CDT                                                                                                                                                                                                                                               |

Here is our current F&A agreement. We will send the other support documents later this week.

-Lesley

On Mon, Jun 29, 2020 at 4:41 PM Ng, Crystal <<u>CNg@nybc.org</u>> wrote:

Good evening Lesley,

We're currently gathering documents for JIT for grant R01AI157975, titled, "Novel nanobodies to prevent and treat SARS-CoV-2 and other pathogenic human coronaviruses." Please submit the following documents by **Thursday**, **July 2<sup>nd</sup>**:

- Other Support Documents for all Senior Key Personnel
  - o Dr. Fang Li
  - $\,\circ\,$  Dr. Aaron LeBeau
- F&A Agreement

Please let me know if you have any further questions

Thank you

Best,

Crystal Ng

Financial Grants Analyst | New York Blood Center

Phone: 212.570.3150

Website: www.nybloodcenter.org

#### Donate Blood | Volunteer | Support NYBC

This email transmission and any documents, files or previous email messages attached to it may contain information that is confidential or legally privileged. If you are not the intended recipient or a person responsible for delivering this transmission to the intended recipient, you are hereby notified that you must not read this transmission and that any disclosure, copying, printing, distribution or use of this transmission is strictly prohibited. If you have received this transmission in error, please immediately notify the sender by telephone or return email and delete the original transmission and its attachments without reading or saving in any manner.

## Re: nih grant impact score

From: To: Sent: Fang Li <lifang@umn.edu> Baric, Ralph S <rbaric@email.unc.edu> June 29, 2020 9:57:57 PM CDT

Hi Ralph,

Thanks for the great news! Congratulations to you as well.

Best, Fang

On Mon, Jun 29, 2020 at 7:25 PM Baric, Ralph S <<u>rbaric@email.unc.edu</u>> wrote:

Hi Fang, Hope you are well. The NIH grant got a 5% impact score. Congrats on a job nicely done and I look forward to working together for another 5 years. Ralph

From: Fang Li <<u>lifang@umn.edu</u>>
Sent: Monday, June 15, 2020 5:36 PM
To: Lindesmith, Lisa C <<u>lisal@unc.edu</u>>; Baric, Ralph S <<u>rbaric@email.unc.edu</u>>;

Subject: shipping protein back to Minnesota

Hi

Could you please give our FedEx account and shipping address to Lisa?

Hi Lisa,

My student said that you received the protein from him last Tuesday. Could you ship it back to us? Room temperature shipping should be fine.

Thanks,

Fang

--

Fang Li, Ph.D. Professor Department of Veterinary and Biomedical Sciences University of Minnesota 

## Re: JIT Request for Grant R01AI157975

| From:        | Lesley Schmidt Sindberg <schm1421@umn.edu></schm1421@umn.edu>                                                                                                                                                                                                              |
|--------------|----------------------------------------------------------------------------------------------------------------------------------------------------------------------------------------------------------------------------------------------------------------------------|
| То:          | Ng, Crystal <cng@nybc.org></cng@nybc.org>                                                                                                                                                                                                                                  |
| Cc:          | lifang@umn.edu, Han, Jeffrey <khan@nybc.org>, Mathis, Kenneth<br/><kmathis@nybc.org>, Ross, Deborah <dross2@nybc.org>, Du, Lanying<br/><ldu@nybc.org>, Anne Mockovak <a-mock@umn.edu></a-mock@umn.edu></ldu@nybc.org></dross2@nybc.org></kmathis@nybc.org></khan@nybc.org> |
| Sent:        | June 30, 2020 4:02:00 PM CDT                                                                                                                                                                                                                                               |
| Received:    | June 30, 2020 4:02:18 PM CDT                                                                                                                                                                                                                                               |
| Attachments: | Fang Li_Other Support 6-30-2020.docx, LeBeau_Other Support_6-30-20.docx                                                                                                                                                                                                    |
| Hi Crystal,  |                                                                                                                                                                                                                                                                            |

Please see attached for the Other SUpport documents for Drs. Li and LeBeau.

Thanks, Lesley

Lesley Schmidt Sindberg, MPH Administrative Director | <u>Department of Veterinary & Biomedical Sciences</u> College of Veterinary Medicine | University of Minnesota <u>schm1421@umn.edu</u> |

Preparing a research proposal? Please submit an Intent to Submit form.

On Mon, Jun 29, 2020 at 5:53 PM Lesley Schmidt Sindberg <<u>schm1421@umn.edu</u>> wrote: Here is our current <u>F&A agreement</u>. We will send the other support documents later this week.

-Lesley

On Mon, Jun 29, 2020 at 4:41 PM Ng, Crystal <<u>CNg@nybc.org</u>> wrote:

Good evening Lesley,

We're currently gathering documents for JIT for grant R01AI157975, titled, "Novel nanobodies to prevent and treat SARS-CoV-2 and other pathogenic human coronaviruses." Please submit the following documents by **Thursday**, **July 2<sup>nd</sup>**:

- Other Support Documents for all Senior Key Personnel
  - o Dr. Fang Li
  - o Dr. Aaron LeBeau
- F&A Agreement

Please let me know if you have any further questions

Best,

Crystal Ng

Financial Grants Analyst | New York Blood Center

Phone: 212.570.3150

Website: www.nybloodcenter.org

# LIFESAVING INNOVATION SINCE 1964

Donate Blood | Volunteer | Support NYBC

This email transmission and any documents, files or previous email messages attached to it may contain information that is confidential or legally privileged. If you are not the intended recipient or a person responsible for delivering this transmission to the intended recipient, you are hereby notified that you must not read this transmission and that any disclosure, copying, printing, distribution or use of this transmission is strictly prohibited. If you have received this transmission in error, please immediately notify the sender by telephone or return email and delete the original transmission and its attachments without reading or saving in any manner.

# 1. Fang Li\_Other Support 6-30-2020.docx

Type:application/vnd.openxmlformats-officedocument.wordprocessingml.documentSize:17 KB (17,523 bytes)

## 2. LeBeau\_Other Support\_6-30-20.docx

Type:application/vnd.openxmlformats-officedocument.wordprocessingml.documentSize:30 KB (30,747 bytes)

## Active

# Overlap: There is no scientific overlap among the following grants.

National Institutes of Health 2R01AI089728 Role: Principal Investigator

**Receptor Recognition and Cell Entry of Coronaviruses** 

Goal: This research investigates the molecular and structural mechanisms for the receptor recognition and cell entry of coronaviruses. It explores novel principles governing viral evolution, receptor recognition, cell entry, host ranges, cross-species infections, and tissue tropisms. These studies are critical for evaluating the emerging disease potentials of coronaviruses and for preventing, controlling and treating the spread of coronaviruses in humans or other animals.

National Institutes of Health

R01AI139092 Role: Co-Investigator (PI: Lanying Du, New York Blood Center)

Structure-based design of coronavirus subunit vaccines

Goal: This research establishes that artificially exposed unfavorable epitopes on viral subunit vaccines pose a severe intrinsic limitation to viral subunit vaccine designs. It further develops novel structure-based approaches to overcome this limitation in vaccine design. It produces highly effective subunit vaccines to combat the infections of highly pathogenic coronaviruses such as MERS and SARS coronaviruses, and also has implications for subunit vaccine design against other life-threatening viruses. 10% effort for Fang Li

National Institutes of Health R01CA245922

Role: Co-Investigator (PI: Aaron LeBeau, University of Minnesota)

Cyclic Peptide Protease Inhibitors for the Treatment of Prostate Cancer

Goal: This research is to develop clinically relevant therapeutics by targeting a cell surface protease overexpressed in aggressive variant prostate carcinoma. This approach has significant clinical potential to result in an effective treatment modality for a form of prostate cancer that is currently incurable.

University of Minnesota Academic Investment Research Program Role: Co-Investigator (PI: Alon Herschhorn, University of Minnesota) **Bioengineering conformation-stabilized HIV-1 Env immunogens** Goal: This research builds a new collaborative platform for the development of a conformation-defined HIV

0.2 calendar months

National Institutes of Health 12/01/2020 - 11/30/2025 Cell entry, cross-species transmission and pathogenesis of novel coronavirus from Wuhan Role: Co-Investigator (PI: Ralph Baric, University of North Carolina) 2.4 calendar months \$1,897,327 (Li subaward)

National Institutes of Health

Envelope protein vaccine.

Pending

9/01/2020 - 8/31/2025

0.9 calendar months

01/01/2020 - 12/31/2024 \$110,880 (\$554,400-total)

05/21/2018 - 04/30/2023

1.2 calendar months

\$923,000

10/01/2019-9/30/2022

\$125.000

06/7/2016 - 05/31/2021\$2,285,084 3.0 calendar months

Novel nanobodies to prevent and treat SARS-CoV-2 and other pathogenic human coronaviruses Role: Co-Investigator (PI: Lanying Du, New York Blood Center) .72 calendar months \$ 1,424,340 (Li subaward)

# For New and Renewal Applications (PHS 398) – DO NOT SUBMIT UNLESS REQUESTED PHS 398 OTHER SUPPORT

# LEBEAU, AARON M.

<u>ACTIVE</u>

**18CHAL12** LeBeau/Moriarity
 (MPI)
 12/31/2018 – 12/31/2020
 1.2 cal.

 Prostate Cancer Foundation (Challenge Award)
 CD123
 Terrated Nature Killer Call Therapy for Aggregative Variant Broatete Cancer

CD133-Targeted Natural Killer Cell Therapy for Aggressive Variant Prostate Cancer

The purpose of this multi-PI grant is to investigate the distribution of natural killer cells during the different stages of prostate cancer disease progression, develop nuclear imaging methods to imaging natural killer cells in vivo and test the therapeutic applicability of chimeric antigen receptor natural killer cells in models of aggressive variant prostate cancer.

| 1R01 CA233563-01 | LeBeau (PI) | 07/01/2019 - 06/30/2024 | 1.8 cal. |
|------------------|-------------|-------------------------|----------|
| NIH / NCI        |             |                         |          |

Novel Radioimmunotherapy Strategies for Prostate Cancer

The goal of this project is to evaluate different antibody constructs as radioimmunotherapy agents, increase their efficacy in vivo by combination therapy with radiosensitizing agents and discover novel antigens for non-androgen receptor driven prostate cancer.

 W89XAH-19-9-029
 Vander Griend (PI)
 04/01/2019 - 03/31/2022
 0.6 cal.

 University of Illinois at Chicago - Prime: DOD
 Vander Griend (VI)
 Vand

Function and Clinical Utility of the HOXB13 Co-Factors MEIS1 and MEIS2 in Prostate Cancer Progression For this grant, we are responsible for making recombinant antibodies for MEIS1 and MEIS2 by human antibody phage display. To be funded

Role: Consortium PI (Year 2 only)

W81XWH-19-1-0243LeBeau (PI)08/01/2019 - 07/31/20221.8 cal.Department of Defense Prostate Cancer Research ProgramNature / Killer Only Theorem for Assessing Prostate Cancer

Natural Killer Cell Therapy for Aggressive Prostate Cancer

The goal of this proposal is to optimize chimeric antigen natural killer cell therapies for prostate cancer and evaluate their therapeutic efficacy in animal models.

| 1R01 CA237272-01 | LeBeau (PI) | 07/01/2019 - 06/30/2024 | 1.8 cal. |
|------------------|-------------|-------------------------|----------|
| NIH / NCI        |             |                         |          |

Targeting CD133 for imaging and therapy in prostate cancer

The goal of this project is to evaluate minibody, immunoglobulin and novel non-human single-domain constructs as imaging agents for CD133 in vivo and determine the therapeutic efficacy of the immunoglobulin when administered as fractionated doses in vivo.

| 1R01 CA245922 | LeBeau (PI) | 12/01/2019 – 11/30/2024 | 2.4 cal. |
|---------------|-------------|-------------------------|----------|
|               |             |                         |          |

NIH / NCI

Cyclic Peptide Protease Inhibitors for the Treatment of Prostate Cancer

The purpose of this award is to develop optimized multivalent cyclic peptide inhibitors for aminopeptidase N and evaluate their therapeutic efficacy in vitro and in vivo in addition to performing crystallization studies.

# <u>COMPLETED</u>

**MNP IF #16.05** LeBeau (PI) Minnesota Partnership for Biotechnology and Medical Genomics *The Development of the Minnesota Antibody Network*  10/01/2016 - 11/31/2019

The purpose of this infrastructure award is to create a resource that can make antibodies for hard to target proteins using antibody phage display.

## 13YIA10

LeBeau (PI) 07/13 – 06/17

Prostate Cancer Foundation Young Investigator Award

Targeting active urokinase plasminogen activator for therapy using an internalizing human antibody

The goal of this project is to discover and characterize inhibitory antibodies for urokinase plasminogen activator (uPA) and perform preliminary in vitro monotherapy studies.

# American Cancer Society Institutional Research GrantLeBeau (PI)12/15 - 11/16

AMACR promoter driven reporter genes for prostate cancer imaging

The goal of this project is to use the prostate cancer-specific AMACR promoter to drive the expression of infrared fluorescent proteins for in vivo optical imaging.

#### PENDING

None

# **RE: JIT Request for Grant R01AI157975**

| From:        | Ng, Crystal <cng@nybc.org></cng@nybc.org>                                                                                                                                                                                                                                  |
|--------------|----------------------------------------------------------------------------------------------------------------------------------------------------------------------------------------------------------------------------------------------------------------------------|
| То:          | Lesley Schmidt Sindberg <schm1421@umn.edu></schm1421@umn.edu>                                                                                                                                                                                                              |
| Cc:          | lifang@umn.edu, Han, Jeffrey <khan@nybc.org>, Mathis, Kenneth<br/><kmathis@nybc.org>, Ross, Deborah <dross2@nybc.org>, Du, Lanying<br/><ldu@nybc.org>, Anne Mockovak <a-mock@umn.edu></a-mock@umn.edu></ldu@nybc.org></dross2@nybc.org></kmathis@nybc.org></khan@nybc.org> |
| Sent:        | July 1, 2020 8:35:50 AM CDT                                                                                                                                                                                                                                                |
| Received:    | July 1, 2020 8:35:54 AM CDT                                                                                                                                                                                                                                                |
| Attachments: | LeBeau_Other Support_6-30-20.docx                                                                                                                                                                                                                                          |

Good morning Lesley,

Thank you for getting back to us so quickly with Dr. Fang Li and Dr. Aaron LeBeau's Other Support

Please see Dr. Dr. Aaron LeBeau's attached Other Support document with the addition of Grant R01AI157975, for your references

Thank you ! Have a great Fourth of July weekend !

Best, Crystal Ng Financial Grants Analyst | New York Blood Center Phone: 212.570.3150 Website: <u>www.nybloodcenter.org</u>

From: Lesley Schmidt Sindberg <schm1421@umn.edu>
Sent: Tuesday, June 30, 2020 5:02 PM
To: Ng, Crystal <CNg@nybc.org>
Cc: lifang@umn.edu; Han, Jeffrey <KHan@nybc.org>; Mathis, Kenneth <KMathis@nybc.org>; Ross, Deborah
<DRoss2@nybc.org>; Du, Lanying <LDu@nybc.org>; Anne Mockovak <a-mock@umn.edu>
Subject: Re: JIT Request for Grant R01Al157975

Hi Crystal,

Please see attached for the Other SUpport documents for Drs. Li and LeBeau.

Thanks,

Lesley

Lesley Schmidt Sindberg, MPH Administrative Director | <u>Department of Veterinary & Biomedical Sciences</u> College of Veterinary Medicine | University of Minnesota <u>schm1421@umn.edu</u> |

Preparing a research proposal? Please submit an Intent to Submit form.

On Mon, Jun 29, 2020 at 5:53 PM Lesley Schmidt Sindberg <<u>schm1421@umn.edu</u>> wrote:

Here is our current <u>F&A agreement</u>. We will send the other support documents later this week.

-Lesley

On Mon, Jun 29, 2020 at 4:41 PM Ng, Crystal <<u>CNg@nybc.org</u>> wrote:

Good evening Lesley,

We're currently gathering documents for JIT for grant R01Al157975, titled, "Novel nanobodies to prevent and treat SARS-CoV-2 and other pathogenic human coronaviruses." Please submit the following documents by **Thursday, July 2<sup>nd</sup>**:

- Other Support Documents for all Senior Key Personnel
  - Dr. Fang Li
  - $\circ~$  Dr. Aaron LeBeau
- F&A Agreement

Please let me know if you have any further questions

Thank you

Best, Crystal Ng Financial Grants Analyst | New York Blood Center Phone: 212.570.3150 Website: <u>www.nybloodcenter.org</u>

# LIFESAVING INNOVATION SINCE 1964

Donate Blood | Volunteer | Support NYBC

This email transmission and any documents, files or previous email messages attached to it may contain information that is confidential or legally privileged. If you are not the intended recipient or a person responsible for delivering this transmission to the intended recipient, you are hereby notified that you must not read this transmission and that any disclosure, copying, printing, distribution or use of this transmission is strictly prohibited. If you have received this transmission in error, please immediately notify the sender by telephone or return email and delete the original transmission and its attachments without reading or saving in any manner.

# 1. LeBeau\_Other Support\_6-30-20.docx

Type:application/vnd.openxmlformats-officedocument.wordprocessingml.documentSize:31 KB (32,128 bytes)

# For New and Renewal Applications (PHS 398) – DO NOT SUBMIT UNLESS REQUESTED PHS 398 OTHER SUPPORT

# LEBEAU, AARON M.

<u>ACTIVE</u>

**18CHAL12** LeBeau/Moriarity
 (MPI)
 12/31/2018 – 12/31/2020
 1.2 cal.

 Prostate Cancer Foundation (Challenge Award)
 CD123
 Terrated Nature Killer Call Therapy for Aggregative Variant Broatete Cancer

CD133-Targeted Natural Killer Cell Therapy for Aggressive Variant Prostate Cancer

The purpose of this multi-PI grant is to investigate the distribution of natural killer cells during the different stages of prostate cancer disease progression, develop nuclear imaging methods to imaging natural killer cells in vivo and test the therapeutic applicability of chimeric antigen receptor natural killer cells in models of aggressive variant prostate cancer.

| 1R01 CA233563-01 | LeBeau (PI) | 07/01/2019 - 06/30/2024 | 1.8 cal. |
|------------------|-------------|-------------------------|----------|
| NIH / NCI        |             |                         |          |

Novel Radioimmunotherapy Strategies for Prostate Cancer

The goal of this project is to evaluate different antibody constructs as radioimmunotherapy agents, increase their efficacy in vivo by combination therapy with radiosensitizing agents and discover novel antigens for non-androgen receptor driven prostate cancer.

 W89XAH-19-9-029
 Vander Griend (PI)
 04/01/2019 - 03/31/2022
 0.6 cal.

 University of Illinois at Chicago - Prime: DOD
 Vander Griend (VI)
 Vand

Function and Clinical Utility of the HOXB13 Co-Factors MEIS1 and MEIS2 in Prostate Cancer Progression For this grant, we are responsible for making recombinant antibodies for MEIS1 and MEIS2 by human antibody phage display. To be funded

Role: Consortium PI (Year 2 only)

W81XWH-19-1-0243LeBeau (PI)08/01/2019 - 07/31/20221.8 cal.Department of Defense Prostate Cancer Research ProgramNature / Killer Only Theorem for Assessing Prostate Cancer

Natural Killer Cell Therapy for Aggressive Prostate Cancer

The goal of this proposal is to optimize chimeric antigen natural killer cell therapies for prostate cancer and evaluate their therapeutic efficacy in animal models.

| 1R01 CA237272-01 | LeBeau (PI) | 07/01/2019 - 06/30/2024 | 1.8 cal. |
|------------------|-------------|-------------------------|----------|
| NIH / NCI        |             |                         |          |

Targeting CD133 for imaging and therapy in prostate cancer

The goal of this project is to evaluate minibody, immunoglobulin and novel non-human single-domain constructs as imaging agents for CD133 in vivo and determine the therapeutic efficacy of the immunoglobulin when administered as fractionated doses in vivo.

| 1R01 CA245922 | LeBeau (PI) | 12/01/2019 – 11/30/2024 | 2.4 cal. |
|---------------|-------------|-------------------------|----------|
|               |             |                         |          |

NIH / NCI

Cyclic Peptide Protease Inhibitors for the Treatment of Prostate Cancer

The purpose of this award is to develop optimized multivalent cyclic peptide inhibitors for aminopeptidase N and evaluate their therapeutic efficacy in vitro and in vivo in addition to performing crystallization studies.

# <u>COMPLETED</u>

**MNP IF #16.05** LeBeau (PI) Minnesota Partnership for Biotechnology and Medical Genomics *The Development of the Minnesota Antibody Network*  10/01/2016 - 11/31/2019

The purpose of this infrastructure award is to create a resource that can make antibodies for hard to target proteins using antibody phage display.

### 13YIA10

LeBeau (PI) 07/13 – 06/17

Prostate Cancer Foundation Young Investigator Award

Targeting active urokinase plasminogen activator for therapy using an internalizing human antibody

The goal of this project is to discover and characterize inhibitory antibodies for urokinase plasminogen activator (uPA) and perform preliminary in vitro monotherapy studies.

# American Cancer Society Institutional Research GrantLeBeau (PI)12/15 - 11/16

AMACR promoter driven reporter genes for prostate cancer imaging

The goal of this project is to use the prostate cancer-specific AMACR promoter to drive the expression of infrared fluorescent proteins for in vivo optical imaging.

## PENDING

**R01Al157975**Du (PI), LeBeau (Co-Investigator)09/01/2020 - 08/31/20250.24 cal.

NIH

Novel nanobodies to prevent and treat SARS-CoV-2 and other pathogenic human coronaviruses

This proposal will develop highly effective neutralizing nanobodies (Nbs) specific to the SARS-CoV-2 surface spike protein in order to stop the current coronavirus disease 2019 (COVID-19) pandemic.

# RE: JIT Request for Grant R01AI157975

| From:        | Ng, Crystal <cng@nybc.org></cng@nybc.org>                                                                                                                                                                                                                                  |
|--------------|----------------------------------------------------------------------------------------------------------------------------------------------------------------------------------------------------------------------------------------------------------------------------|
| То:          | Lesley Schmidt Sindberg <schm1421@umn.edu></schm1421@umn.edu>                                                                                                                                                                                                              |
| Cc:          | lifang@umn.edu, Han, Jeffrey <khan@nybc.org>, Mathis, Kenneth<br/><kmathis@nybc.org>, Ross, Deborah <dross2@nybc.org>, Du, Lanying<br/><ldu@nybc.org>, Anne Mockovak <a-mock@umn.edu></a-mock@umn.edu></ldu@nybc.org></dross2@nybc.org></kmathis@nybc.org></khan@nybc.org> |
| Sent:        | July 1, 2020 11:16:30 AM CDT                                                                                                                                                                                                                                               |
| Received:    | July 1, 2020 11:16:34 AM CDT                                                                                                                                                                                                                                               |
| Attachments: | Fang Li_Other Support 6-30-2020.docx, Fang NYBC Prime NIH Budget_3-26-<br>20.xlsx                                                                                                                                                                                          |

## Good morning Lesley,

After reviewing Dr. Fang Li's Other Support, for Grant R01Al157975, it states ".72 Calendar Months" and we just want to clarify his effort. The budget that was sent to us states "0.63 Academic Calendar Months" and "0.60 Summer Calendar Months."

Thank you

Best,

From: Ng, Crystal
Sent: Wednesday, July 1, 2020 9:36 AM
To: Lesley Schmidt Sindberg <schm1421@umn.edu>
Cc: lifang@umn.edu; Han, Jeffrey <KHan@nybc.org>; Mathis, Kenneth <KMathis@nybc.org>; Ross, Deborah
<DRoss2@nybc.org>; Du, Lanying <LDu@nybc.org>; Anne Mockovak <a-mock@umn.edu>
Subject: RE: JIT Request for Grant R01AI157975

Good morning Lesley,

Thank you for getting back to us so quickly with Dr. Fang Li and Dr. Aaron LeBeau's Other Support

Please see Dr. Dr. Aaron LeBeau's attached Other Support document with the addition of Grant R01AI157975, for your references

Thank you ! Have a great Fourth of July weekend !

Best, Crystal Ng Financial Grants Analyst | New York Blood Center Phone: 212.570.3150 Website: <u>www.nybloodcenter.org</u>

From: Lesley Schmidt Sindberg <<u>schm1421@umn.edu</u>>
Sent: Tuesday, June 30, 2020 5:02 PM
To: Ng, Crystal <<u>CNg@nybc.org</u>>
Cc: lifang@umn.edu; Han, Jeffrey <<u>KHan@nybc.org</u>>; Mathis, Kenneth <<u>KMathis@nybc.org</u>>; Ross, Deborah
<<u>DRoss2@nybc.org</u>>; Du, Lanying <<u>LDu@nybc.org</u>>; Anne Mockovak <<u>a-mock@umn.edu</u>>
Subject: Re: JIT Request for Grant R01Al157975

Hi Crystal,

Please see attached for the Other SUpport documents for Drs. Li and LeBeau.

Thanks,

Lesley

Lesley Schmidt Sindberg, MPH Administrative Director | <u>Department of Veterinary & Biomedical Sciences</u> College of Veterinary Medicine | University of Minnesota <u>schm1421@umn.edu</u> |

Preparing a research proposal? Please submit an Intent to Submit form.

On Mon, Jun 29, 2020 at 5:53 PM Lesley Schmidt Sindberg <<u>schm1421@umn.edu</u>> wrote:

Here is our current <u>F&A agreement</u>. We will send the other support documents later this week.

-Lesley

On Mon, Jun 29, 2020 at 4:41 PM Ng, Crystal <<u>CNg@nybc.org</u>> wrote:

Good evening Lesley,

We're currently gathering documents for JIT for grant R01Al157975, titled, "Novel nanobodies to prevent and treat SARS-CoV-2 and other pathogenic human coronaviruses." Please submit the following documents by **Thursday, July 2<sup>nd</sup>**:

- Other Support Documents for all Senior Key Personnel
  - o Dr. Fang Li
  - o Dr. Aaron LeBeau
- F&A Agreement

Please let me know if you have any further questions

Thank you

Best, Crystal Ng Financial Grants Analyst | New York Blood Center Phone: 212.570.3150 Website: <u>www.nybloodcenter.org</u>

# LIFESAVING INNOVATION SINCE 1964

# Donate Blood | Volunteer | Support NYBC

This email transmission and any documents, files or previous email messages attached to it may contain information that is confidential or legally privileged. If you are not the intended recipient or a person responsible for delivering this transmission to the intended recipient, you are hereby notified that you must not read this transmission and that any disclosure, copying, printing, distribution or use of this transmission is strictly prohibited. If you have received this transmission in error, please immediately notify the sender by telephone or return email and delete the original transmission and its attachments without reading or saving in any manner.

# 1. Fang Li\_Other Support 6-30-2020.docx

Type:application/vnd.openxmlformats-officedocument.wordprocessingml.documentSize:17 KB (17,663 bytes)

# 2. Fang NYBC Prime NIH Budget\_3-26-20.xlsx

Type:application/vnd.openxmlformats-officedocument.spreadsheetml.sheetSize:104 KB (107,496 bytes)

# Fang Li Other Support

## Active

# Overlap: There is no scientific overlap among the following grants.

National Institutes of Health 2R01AI089728 Role: Principal Investigator

**Receptor Recognition and Cell Entry of Coronaviruses** 

Goal: This research investigates the molecular and structural mechanisms for the receptor recognition and cell entry of coronaviruses. It explores novel principles governing viral evolution, receptor recognition, cell entry, host ranges, cross-species infections, and tissue tropisms. These studies are critical for evaluating the emerging disease potentials of coronaviruses and for preventing, controlling and treating the spread of coronaviruses in humans or other animals.

National Institutes of Health R01AI139092

Role: Co-Investigator (PI: Lanying Du, New York Blood Center)

Structure-based design of coronavirus subunit vaccines

Goal: This research establishes that artificially exposed unfavorable epitopes on viral subunit vaccines pose a severe intrinsic limitation to viral subunit vaccine designs. It further develops novel structure-based approaches to overcome this limitation in vaccine design. It produces highly effective subunit vaccines to combat the infections of highly pathogenic coronaviruses such as MERS and SARS coronaviruses, and also has implications for subunit vaccine design against other life-threatening viruses. 10% effort for Fang Li

National Institutes of Health R01CA245922

Role: Co-Investigator (PI: Aaron LeBeau, University of Minnesota)

Cyclic Peptide Protease Inhibitors for the Treatment of Prostate Cancer

Goal: This research is to develop clinically relevant therapeutics by targeting a cell surface protease overexpressed in aggressive variant prostate carcinoma. This approach has significant clinical potential to result in an effective treatment modality for a form of prostate cancer that is currently incurable.

University of Minnesota Academic Investment Research Program Role: Co-Investigator (PI: Alon Herschhorn, University of Minnesota) **Bioengineering conformation-stabilized HIV-1 Env immunogens** Goal: This research builds a new collaborative platform for the development of a conformation-defined HIV Envelope protein vaccine.

### Pending

12/01/2020 - 11/30/2025 National Institutes of Health Cell entry, cross-species transmission and pathogenesis of novel coronavirus from Wuhan Role: Co-Investigator (PI: Ralph Baric, University of North Carolina) 2.4 calendar months \$1,897,327 (Li subaward)

National Institutes of Health 9/01/2020 - 8/31/2025 Novel nanobodies to prevent and treat SARS-CoV-2 and other pathogenic human coronaviruses Role: Co-Investigator (PI: Lanying Du, New York Blood Center) .72 calendar months \$ 1,424,340 (Li subaward)

06/7/2016 - 05/31/2021\$2,285,084 3.0 calendar months

05/21/2018 - 04/30/2023 \$923,000 1.2 calendar months

01/01/2020 - 12/31/2024

10/01/2019-9/30/2022 \$125.000 0.2 calendar months

\$110,880 (\$554,400-total) 0.9 calendar months

#### FOR NIH DETAILED BUDGET

#### Does not include 2% increase

| Start: 9/01/2020<br>End: 8/31/2025                         |        |           | Li 120<br>LeBeau 80<br>200<br>AR 1<br>D-8/31/21 |                        | [               | Li 120<br>LeBeau 80<br>200<br>YEAR 2<br>1/21-8/30/22 |                                              |               | Li 120<br>LeBeau 80<br>200<br>YEAR 3<br>1/22-8/31/23 |                            | 9/0             | Li 120<br>LeBeau 40<br>160<br>YEAR 4<br>1/23-8/31/24 |                                              | 9/0             | Li 120<br>LeBeau 40<br>160<br>YEAR 5<br>L/24-8/31/25 | ]                          | TOTAL                       |
|------------------------------------------------------------|--------|-----------|-------------------------------------------------|------------------------|-----------------|------------------------------------------------------|----------------------------------------------|---------------|------------------------------------------------------|----------------------------|-----------------|------------------------------------------------------|----------------------------------------------|-----------------|------------------------------------------------------|----------------------------|-----------------------------|
| A. KEY/SR PERSON                                           | Effort | Cal Mo    | Base Sal                                        | Amount                 | Effort Cal Mo   | Base Sal                                             | Amount                                       | Effort Cal Mo | Base Sal                                             | Amount                     | Effort Cal Mo   | Base Sal                                             | Amount                                       | Effort Cal Mo   | Base Sal                                             | Amount                     |                             |
| Dr. Fang Li, Co-PI Academic                                | 7%     | 0.63      | \$138,690                                       | \$9,708                | 7% 0.63         | \$138,690                                            | \$9,708                                      | 7% 0.63       | \$138,690                                            | \$9,708                    | 7% 0.63         | \$138,690                                            | \$9,708                                      | 7% 0.63         | \$138,690                                            | \$9,708                    | \$48,540                    |
| Dr. Fang Li, Co-PI Summer                                  | 20%    | 0.60      | \$46,230                                        | \$9,246                | 20% 0.60        | \$46,230                                             | \$9,246                                      | 20% 0.60      | \$46,230                                             | \$9,246                    | 20% 0.60        | \$46,230                                             | \$9,246                                      | 20% 0.60        | \$46,230                                             | \$9,246                    | \$46,230                    |
| Dr. Aaron LeBeau, Co-I                                     | 2%     | 0.24 0.00 | \$117,513                                       | \$2,350                | 2% 0.24<br>0.00 | \$117,513                                            | \$2,350                                      | 2% 0.24       | \$117,513                                            | \$2,350<br>\$0             | 2% 0.24<br>0.00 | \$117,513                                            | \$2,350                                      | 2% 0.24<br>0.00 | \$117,513                                            | \$2,350                    | \$11,750                    |
| Total Salary                                               |        | 0.00      |                                                 | \$0<br><b>\$21,304</b> | 0.00            |                                                      | \$0<br><b>\$21,304</b>                       | 0.00          |                                                      | \$0<br>\$21,304            | 0.00            |                                                      | \$0<br><b>\$21,304</b>                       | 0.00            |                                                      | \$0<br><b>\$21,304</b>     | \$0<br>\$106,520            |
| ,                                                          |        |           |                                                 | +,                     |                 |                                                      | +,                                           |               |                                                      | +,                         |                 |                                                      |                                              |                 |                                                      | +,                         | +,                          |
| FRINGE                                                     |        |           | Rate                                            |                        |                 | Rate                                                 |                                              |               | Rate                                                 |                            |                 | Rate                                                 |                                              |                 | Rate                                                 |                            |                             |
| Dr. Fang Li, Co-PI Academic                                |        |           | 36.00%                                          | \$3,495                |                 | 36.00%                                               | \$3,495                                      |               | 36.00%                                               | \$3,495                    |                 | 36.00%                                               | \$3,495                                      |                 | 36.00%                                               | \$3,495                    | \$17,475                    |
| Dr. Fang Li, Co-PI Summer                                  |        |           | 36.00%                                          | \$3,329                |                 | 36.00%                                               | \$3,329                                      |               | 36.00%                                               | \$3,329                    |                 | 36.00%                                               | \$3,329                                      |                 | 36.00%                                               | \$3,329                    | \$16,645                    |
| Dr. Aaron LeBeau, Co-I                                     |        |           | 36.00%                                          | \$846                  |                 | 36.00%                                               | \$846                                        |               | 36.00%                                               | \$846                      |                 | 36.00%                                               | \$846                                        |                 | 36.00%                                               | \$846                      | \$4,230                     |
| Total Fringe                                               |        |           |                                                 | \$7,670                |                 |                                                      | \$7,670                                      |               |                                                      | \$7,670                    |                 |                                                      | \$7,670                                      |                 |                                                      | \$7,670                    | \$0<br>\$38,350             |
| lotal linge                                                |        |           |                                                 | <i>\$1,010</i>         |                 |                                                      | <i>\$1,610</i>                               |               |                                                      | <i>\$1,610</i>             |                 |                                                      | <i>\$1,610</i>                               |                 |                                                      | <i>\$1,610</i>             | \$30,550                    |
| TOTAL KEY/SR PERSONNEL                                     |        |           |                                                 | \$28,974               |                 |                                                      | \$28,974                                     |               |                                                      | \$28,974                   |                 |                                                      | \$28,974                                     |                 |                                                      | \$28,974                   | \$144,870                   |
| B. OTHER PERSONNEL                                         | Effort | Cal Mo    | Base Sal                                        | Amount                 | Effort Cal Mo   | Base Sal                                             | Amount                                       | Effort Cal Mo | Base Sal                                             | Amount                     | Effort Cal Mo   | Base Sal                                             | Amount                                       | Effort Cal Mo   | Base Sal                                             | Amount                     |                             |
| TBN, Post Doc                                              | 75%    | 9.00      | \$50,000                                        | \$37,500               | 75% 9.00        | \$50,000                                             | \$37,500                                     | 75% 9.00      | \$50,000                                             | \$37,500                   | 75% 9.00        | \$50,000                                             | \$37,500                                     | 75% 9.00        | \$50,000                                             | \$37,500                   | \$187,500                   |
| TBN, Technician - Researcher 2                             | 50%    | 6.00      | \$43,054                                        | \$21,527               | 50% 6.00        | \$43,054                                             | \$21,527                                     | 50% 6.00      | \$43,054                                             | \$21,527                   | 50% 6.00        | \$43,054                                             | \$21,527                                     | 50% 6.00        | \$43,054                                             | \$21,527                   | \$107,635                   |
| Total Salary                                               |        |           |                                                 | \$59,027               |                 |                                                      | \$59,027                                     |               |                                                      | \$59,027                   |                 |                                                      | \$59,027                                     |                 |                                                      | \$59,027                   | \$295,135                   |
|                                                            |        |           |                                                 |                        |                 |                                                      |                                              |               |                                                      |                            |                 |                                                      |                                              |                 |                                                      |                            |                             |
| FRINGE                                                     |        |           | Rate                                            |                        |                 | Rate                                                 |                                              |               | Rate                                                 |                            |                 | Rate                                                 |                                              |                 | Rate                                                 |                            |                             |
| TBN, Post Doc                                              |        |           | 24.30%                                          | \$9,113                |                 | 24.30%                                               | \$9,113                                      |               | 24.30%                                               | \$9,113                    |                 | 24.30%                                               | \$9,113                                      |                 | 24.30%                                               | \$9,113                    | \$45,565                    |
| TBN, Technician - Researcher 2<br>Total Fringe             |        |           | 29.50%                                          | \$6,350                |                 | 29.50%                                               | \$6,350<br><b>\$15,463</b>                   |               | 29.50%                                               | \$6,350<br><b>\$15,463</b> |                 | 29.50%                                               | \$6,350<br><b>\$15,463</b>                   |                 | 29.50%                                               | \$6,350<br><b>\$15,463</b> | \$31,750<br><b>\$77,315</b> |
| TOTAL OTHER PERSONNEL                                      |        |           |                                                 | \$15,463<br>\$74,490   |                 |                                                      | \$15,463<br>\$74,490                         |               |                                                      | \$15,463<br>\$74,490       |                 |                                                      | \$15,463<br>\$74,490                         |                 |                                                      | \$15,463<br>\$74,490       | \$77,315<br>\$372,450       |
| TO THE OTHER PERSONNEL                                     |        |           |                                                 | \$74,450               |                 |                                                      | <i>,,,,,,</i> ,,,,,,,,,,,,,,,,,,,,,,,,,,,,,, |               |                                                      | <i>\$14,450</i>            |                 |                                                      | <i>,,,,,</i> ,,,,,,,,,,,,,,,,,,,,,,,,,,,,,,, |                 |                                                      | <i>,450</i>                | \$372,450                   |
| C. EQUIPMENT (Exceeding \$5,000)                           |        |           |                                                 |                        |                 |                                                      |                                              |               |                                                      |                            |                 |                                                      |                                              |                 |                                                      |                            |                             |
| Equipment Item #1                                          |        |           |                                                 | \$0                    |                 |                                                      | \$0                                          |               |                                                      | \$0                        |                 |                                                      | \$0                                          |                 |                                                      | \$0                        | \$0                         |
| Equipment Item #2                                          |        |           |                                                 | \$0                    |                 |                                                      | \$0                                          |               |                                                      | \$0                        |                 |                                                      | \$0                                          |                 |                                                      | \$0                        | \$0                         |
| Total Equipment                                            |        |           |                                                 | \$0                    |                 |                                                      | \$0                                          |               |                                                      | \$0                        |                 |                                                      | \$0                                          |                 |                                                      | \$0                        | \$0                         |
| D. TRAVEL                                                  |        |           |                                                 |                        |                 |                                                      |                                              |               |                                                      |                            |                 |                                                      |                                              |                 |                                                      |                            |                             |
| Domestic Travel Costs                                      |        |           |                                                 | \$2,000                |                 |                                                      | \$2,000                                      |               |                                                      | \$2,000                    |                 |                                                      | \$2,000                                      |                 |                                                      | \$2,000                    | \$10,000                    |
| International Travel Costs                                 |        |           |                                                 | \$0                    |                 |                                                      | \$0                                          |               |                                                      | \$0                        |                 |                                                      | \$0                                          |                 |                                                      | \$0                        | \$0                         |
| Total Travel                                               |        |           |                                                 | \$2,000                |                 |                                                      | \$2,000                                      |               |                                                      | \$2,000                    |                 |                                                      | \$2,000                                      |                 |                                                      | \$2,000                    | \$10,000                    |
|                                                            |        |           |                                                 |                        |                 |                                                      |                                              |               |                                                      |                            |                 |                                                      |                                              |                 |                                                      |                            |                             |
| E. PARTICIPANTS/TRAINEE SUPPORT COSTS                      |        |           |                                                 | \$0                    |                 |                                                      | \$0                                          |               |                                                      | \$0                        |                 |                                                      | \$0                                          |                 |                                                      | \$0                        | \$0                         |
| 1. Tuition/Fees/Health Insurance<br>2. Stipends            |        |           |                                                 | \$0<br>\$0             |                 |                                                      | \$0<br>\$0                                   |               |                                                      | \$0<br>\$0                 |                 |                                                      | \$0<br>\$0                                   |                 |                                                      | \$0<br>\$0                 | \$0<br>\$0                  |
| 3. Travel                                                  |        |           |                                                 | \$0                    |                 |                                                      | \$0<br>\$0                                   |               |                                                      | \$0                        |                 |                                                      | \$0                                          |                 |                                                      | \$0                        | \$0                         |
| 4. Subsistence                                             |        |           |                                                 | \$0                    |                 |                                                      | \$0                                          |               |                                                      | \$0                        |                 |                                                      | \$0                                          |                 |                                                      | \$0                        | \$0                         |
| 5. Other: (List here)                                      |        |           |                                                 | \$0                    |                 |                                                      | \$0                                          |               |                                                      | \$0                        |                 |                                                      | \$0                                          |                 |                                                      | \$0                        | \$0                         |
| # of Participants/Trainees                                 | 0      |           |                                                 | \$0                    |                 |                                                      | \$0                                          |               |                                                      | \$0                        |                 |                                                      | \$0                                          |                 |                                                      | \$0                        | \$0                         |
| Total Participants/Trainee Costs                           |        |           |                                                 | \$0                    |                 |                                                      | \$0                                          |               |                                                      | \$0                        |                 |                                                      | \$0                                          |                 |                                                      | \$0                        | \$0                         |
| F. OTHER DIRECT COSTS                                      |        |           |                                                 |                        |                 |                                                      |                                              |               |                                                      |                            |                 |                                                      |                                              |                 |                                                      |                            |                             |
| 1. Materials and Supplies                                  |        |           |                                                 | \$91,536               |                 |                                                      | \$91,536                                     |               |                                                      | \$91,536                   |                 |                                                      | \$51,536                                     |                 |                                                      | \$51,536                   | \$377,680                   |
| 2. Publication Costs                                       |        |           |                                                 | \$2,000                |                 |                                                      | \$2,000                                      |               |                                                      | \$2,000                    |                 |                                                      | \$2,000                                      |                 |                                                      | \$2,000                    | \$10,000                    |
| 3. Consultant Services                                     |        |           |                                                 | \$0                    |                 |                                                      | \$0                                          |               |                                                      | \$0                        |                 |                                                      | \$0                                          |                 |                                                      | \$0                        | \$0                         |
| 4. ADP/Computer Services                                   |        |           |                                                 | \$0                    |                 |                                                      | \$0                                          |               |                                                      | \$0                        |                 |                                                      | \$0                                          |                 |                                                      | \$0                        | \$0                         |
| 5. Subawards/Consortium/Contractual                        |        |           |                                                 | \$0                    |                 |                                                      | \$0                                          |               |                                                      | \$0                        |                 |                                                      | \$0                                          |                 |                                                      | \$0                        | \$0                         |
| 6. Equipment or Facility Rental/User Fees                  |        |           |                                                 | \$0<br>¢0              |                 |                                                      | \$0<br>\$0                                   |               |                                                      | \$0<br>\$0                 |                 |                                                      | \$0<br>\$0                                   |                 |                                                      | \$0<br>\$0                 | \$0<br>\$0                  |
| 7. Alterations and Renovations<br>8. Equipment Maintenance |        |           |                                                 | \$0<br>\$1,000         |                 |                                                      | \$0<br>\$1,000                               |               |                                                      | \$0<br>\$1,000             |                 |                                                      | \$0<br>\$1,000                               |                 |                                                      | \$0<br>\$1,000             | \$0<br>\$5,000              |
| 9. (List)                                                  |        |           |                                                 | \$0                    |                 |                                                      | \$0                                          |               |                                                      | \$0                        |                 |                                                      | \$1,000<br>\$0                               |                 |                                                      | \$0                        | \$0                         |
| Total Other Direct Costs                                   |        |           |                                                 | \$94,536               |                 |                                                      | \$94,536                                     |               |                                                      | \$94,536                   |                 |                                                      | \$54,536                                     |                 |                                                      | \$54,536                   | \$392,680                   |
|                                                            |        |           |                                                 |                        |                 |                                                      |                                              |               |                                                      |                            |                 |                                                      |                                              |                 |                                                      |                            |                             |
| TOTAL DIRECT COSTS                                         |        |           |                                                 | \$200,000              |                 |                                                      | \$200,000                                    |               |                                                      | \$200,000                  |                 |                                                      | \$160,000                                    |                 |                                                      | \$160,000                  | \$920,000                   |
| INDIRECT COSTS BASE*                                       |        |           | E 40/ /E E0/                                    | \$200,000              |                 | 55%                                                  | \$200,000                                    |               | 55%                                                  | \$200,000                  |                 | 55%                                                  | \$160,000                                    |                 | 55%                                                  | \$160,000                  | 6504 340                    |
| INDIRECT COSTS (TDC)<br>INDIRECT COST CHANGES!             |        |           | 54%/55% split                                   | \$108,340              |                 | 55%                                                  | \$110,000                                    |               | 55%                                                  | \$110,000                  |                 | 55%                                                  | \$88,000                                     |                 | 55%                                                  | \$88,000                   | \$504,340                   |
| TOTAL                                                      |        |           |                                                 | \$308,340              |                 |                                                      | \$310,000                                    |               |                                                      | \$310,000                  |                 |                                                      | \$248,000                                    |                 |                                                      | \$248,000                  | \$1,424,340                 |
|                                                            |        |           |                                                 |                        |                 |                                                      |                                              |               |                                                      |                            |                 |                                                      |                                              |                 |                                                      |                            |                             |

| *=Standard exclusions:                                                             | Yr           | 1 IDC Calculations |            |             |
|------------------------------------------------------------------------------------|--------------|--------------------|------------|-------------|
| Capital equipment<br>Capital expenditures                                          | Days at Rate | Rate               | F&A Amount | MTDC Amount |
| Participant support costs                                                          |              |                    |            |             |
| Patient care charges                                                               | 303          | 54.00              | \$89,655   | \$166,027   |
| Rental of space                                                                    | 62           | 55.00              | \$18,685   | \$33,973    |
| Scholarships and fellowships<br>The portion of a subcontract in excess of \$25,000 |              |                    | \$108,340  | \$200,000   |

Tuition remission

|                      | Year | 1         |          |                      | Year 2 | 2 |          |          |                      | Year 3 |
|----------------------|------|-----------|----------|----------------------|--------|---|----------|----------|----------------------|--------|
| Item                 | QTY  | Cost      | Total    | Item                 | QTY    | ( | Cost     | Total    | ltem                 | QTY    |
| Lab Supplies for     |      |           |          | Lab Supplies for     |        |   |          |          | Lab Supplies for     |        |
| Aaron LeBeau         | 1    | \$75,206  | \$75,206 | Aaron LeBeau         | 1      | - | \$75,206 | \$75,206 | Aaron LeBeau         | 1      |
| Supplies for Fang Li | 1    | \$ 16,330 | \$16,330 | Supplies for Fang Li | 1      | - | \$16,33  | \$16,330 | Supplies for Fang Li | 1      |
|                      |      |           | \$0      |                      |        |   |          | \$0      |                      |        |
|                      |      |           | \$0      |                      |        |   |          | \$0      |                      |        |
|                      |      |           | \$0      |                      |        |   |          | \$0      |                      |        |
|                      |      |           | \$0      |                      |        |   |          | \$0      |                      |        |
|                      |      |           | \$0      |                      |        |   |          | \$0      |                      |        |
|                      |      |           | \$0      |                      |        |   |          | \$0      |                      |        |
|                      |      | Total     | \$91,536 |                      |        | 1 | Total    | \$91,536 |                      |        |

|          |          |                      | Year 4 |          |          | Year 5               |     |           |            |  |  |
|----------|----------|----------------------|--------|----------|----------|----------------------|-----|-----------|------------|--|--|
| Cost     | Total    | Item                 | QTY    | Cost     | Total    | Item                 | QTY | Cost      | Total      |  |  |
|          |          | Lab Supplies for     |        |          |          | Lab Supplies for     |     |           |            |  |  |
| \$75,206 | \$75,206 | Aaron LeBeau         | 1      | \$35,206 | \$35,206 | Aaron LeBeau         | 1   | \$35,206  | 5 \$35,206 |  |  |
| \$16,33  | \$16,330 | Supplies for Fang Li | 1      | \$16,33  | \$16,330 | Supplies for Fang Li | 1   | \$ 16,330 | \$16,330   |  |  |
|          | \$0      |                      |        |          | \$0      |                      |     |           | \$0        |  |  |
|          | \$0      |                      |        |          | \$0      |                      |     |           | \$0        |  |  |
|          | \$0      |                      |        |          | \$0      |                      |     |           | \$0        |  |  |
|          | \$0      |                      |        |          | \$0      |                      |     |           | \$0        |  |  |
|          | \$0      |                      |        |          | \$0      |                      |     |           | \$0        |  |  |
|          | \$0      |                      |        |          | \$0      |                      |     |           | \$0        |  |  |
| Total    | \$91,536 |                      |        | Total    | \$51,536 |                      |     | Total     | \$51,536   |  |  |

# Re: JIT Request for Grant R01AI157975

| From:        | Lesley Schmidt Sindberg <schm1421@umn.edu></schm1421@umn.edu>                                                                                                                                                                                                              |
|--------------|----------------------------------------------------------------------------------------------------------------------------------------------------------------------------------------------------------------------------------------------------------------------------|
| То:          | Ng, Crystal <cng@nybc.org></cng@nybc.org>                                                                                                                                                                                                                                  |
| Cc:          | lifang@umn.edu, Han, Jeffrey <khan@nybc.org>, Mathis, Kenneth<br/><kmathis@nybc.org>, Ross, Deborah <dross2@nybc.org>, Du, Lanying<br/><ldu@nybc.org>, Anne Mockovak <a-mock@umn.edu></a-mock@umn.edu></ldu@nybc.org></dross2@nybc.org></kmathis@nybc.org></khan@nybc.org> |
| Sent:        | July 1, 2020 12:02:04 PM CDT                                                                                                                                                                                                                                               |
| Received:    | July 1, 2020 12:02:20 PM CDT                                                                                                                                                                                                                                               |
| Attachments: | Fang Li_Other Support 7-1-20.docx                                                                                                                                                                                                                                          |

See attached for an updated version.

-Lesley

On Wed, Jul 1, 2020 at 11:16 AM Ng, Crystal <<u>CNg@nybc.org</u>> wrote:

Good morning Lesley,

After reviewing Dr. Fang Li's Other Support, for Grant R01AI157975, it states ".72 Calendar Months" and we just want to clarify his effort. The budget that was sent to us states "0.63 Academic Calendar Months" and "0.60 Summer Calendar Months."

Thank you

Best,

From: Ng, Crystal Sent: Wednesday, July 1, 2020 9:36 AM To: Lesley Schmidt Sindberg <<u>schm1421@umn.edu</u>> Cc: <u>lifang@umn.edu</u>; Han, Jeffrey <<u>KHan@nybc.org</u>>; Mathis, Kenneth <<u>KMathis@nybc.org</u>>; Ross, Deborah <<u>DRoss2@nybc.org</u>>; Du, Lanying <<u>LDu@nybc.org</u>>; Anne Mockovak <<u>a-mock@umn.edu</u>> Subject: RE: JIT Request for Grant R01AI157975

Good morning Lesley,

Thank you for getting back to us so quickly with Dr. Fang Li and Dr. Aaron LeBeau's Other Support

Please see Dr. Dr. Aaron LeBeau's attached Other Support document with the addition of Grant R01AI157975, for your references

Thank you ! Have a great Fourth of July weekend !

# Best,

Crystal Ng

Financial Grants Analyst | New York Blood Center

Phone: 212.570.3150

Website: www.nybloodcenter.org

From: Lesley Schmidt Sindberg <<u>schm1421@umn.edu</u>> Sent: Tuesday, June 30, 2020 5:02 PM To: Ng, Crystal <<u>CNg@nybc.org</u>> Cc: <u>lifang@umn.edu</u>; Han, Jeffrey <<u>KHan@nybc.org</u>>; Mathis, Kenneth <<u>KMathis@nybc.org</u>>; Ross, Deborah <<u>DRoss2@nybc.org</u>>; Du, Lanying <<u>LDu@nybc.org</u>>; Anne Mockovak <<u>a-mock@umn.edu</u>> Subject: Re: JIT Request for Grant R01AI157975

Hi Crystal,

Please see attached for the Other SUpport documents for Drs. Li and LeBeau.

Thanks,

Lesley

Lesley Schmidt Sindberg, MPH Administrative Director | <u>Department of Veterinary & Biomedical Sciences</u> College of Veterinary Medicine | University of Minnesota <u>schm1421@umn.edu</u> |

Preparing a research proposal? Please submit an **Intent to Submit** form.

Here is our current <u>F&A agreement</u>. We will send the other support documents later this week.

-Lesley

On Mon, Jun 29, 2020 at 4:41 PM Ng, Crystal <<u>CNg@nybc.org</u>> wrote:

Good evening Lesley,

We're currently gathering documents for JIT for grant R01AI157975, titled, "Novel nanobodies to prevent and treat SARS-CoV-2 and other pathogenic human coronaviruses." Please submit the following documents by **Thursday**, **July 2<sup>nd</sup>**:

- Other Support Documents for all Senior Key Personnel
  - o Dr. Fang Li
  - o Dr. Aaron LeBeau
- F&A Agreement

Please let me know if you have any further questions

Thank you

Best,

Crystal Ng

Financial Grants Analyst | New York Blood Center

Phone: 212.570.3150

Website: <u>www.nybloodcenter.org</u>

LIFESAVING INNOVATION SINCE 1964



#### Donate Blood | Volunteer | Support NYBC

This email transmission and any documents, files or previous email messages attached to it may contain information that is confidential or legally privileged. If you are not the intended recipient or a person responsible for delivering this transmission to the intended recipient, you are hereby notified that you must not read this transmission and that any disclosure, copying, printing, distribution or use of this transmission is strictly prohibited. If you have received this transmission in error, please immediately notify the sender by telephone or return email and delete the original transmission and its attachments without reading or saving in any manner.

# 1. Fang Li\_Other Support 7-1-20.docx

Type:application/vnd.openxmlformats-officedocument.wordprocessingml.documentSize:17 KB (17,527 bytes)

## Active

# Overlap: There is no scientific overlap among the following grants.

National Institutes of Health 2R01AI089728 Role: Principal Investigator

**Receptor Recognition and Cell Entry of Coronaviruses** 

Goal: This research investigates the molecular and structural mechanisms for the receptor recognition and cell entry of coronaviruses. It explores novel principles governing viral evolution, receptor recognition, cell entry, host ranges, cross-species infections, and tissue tropisms. These studies are critical for evaluating the emerging disease potentials of coronaviruses and for preventing, controlling and treating the spread of coronaviruses in humans or other animals.

National Institutes of Health

R01AI139092 Role: Co-Investigator (PI: Lanying Du, New York Blood Center)

Structure-based design of coronavirus subunit vaccines

Goal: This research establishes that artificially exposed unfavorable epitopes on viral subunit vaccines pose a severe intrinsic limitation to viral subunit vaccine designs. It further develops novel structure-based approaches to overcome this limitation in vaccine design. It produces highly effective subunit vaccines to combat the infections of highly pathogenic coronaviruses such as MERS and SARS coronaviruses, and also has implications for subunit vaccine design against other life-threatening viruses. 10% effort for Fang Li

National Institutes of Health R01CA245922

Role: Co-Investigator (PI: Aaron LeBeau, University of Minnesota)

Cyclic Peptide Protease Inhibitors for the Treatment of Prostate Cancer

Goal: This research is to develop clinically relevant therapeutics by targeting a cell surface protease overexpressed in aggressive variant prostate carcinoma. This approach has significant clinical potential to result in an effective treatment modality for a form of prostate cancer that is currently incurable.

University of Minnesota Academic Investment Research Program Role: Co-Investigator (PI: Alon Herschhorn, University of Minnesota) **Bioengineering conformation-stabilized HIV-1 Env immunogens** Goal: This research builds a new collaborative platform for the development of a conformation-defined HIV

0.2 calendar months

National Institutes of Health 12/01/2020 - 11/30/2025 Cell entry, cross-species transmission and pathogenesis of novel coronavirus from Wuhan Role: Co-Investigator (PI: Ralph Baric, University of North Carolina) 2.4 calendar months \$1,897,327 (Li subaward)

National Institutes of Health

Envelope protein vaccine.

Pending

9/01/2020 - 8/31/2025

0.9 calendar months

01/01/2020 - 12/31/2024 \$110,880 (\$554,400-total)

05/21/2018 - 04/30/2023

1.2 calendar months

\$923,000

10/01/2019-9/30/2022

\$125.000

06/7/2016 - 05/31/2021\$2,285,084 3.0 calendar months

Novel nanobodies to prevent and treat SARS-CoV-2 and other pathogenic human coronaviruses Role: Co-Investigator (PI: Lanying Du, New York Blood Center) 1.2 calendar months \$1,424,340 (Li subaward)

# Shipping mice to UTMB

| From:     | Du, Lanying <ldu@nybc.org></ldu@nybc.org>                                        |
|-----------|----------------------------------------------------------------------------------|
| To:       | Tang, Kathy <ktang@nybc.org>, peshi@utmb.edu, vimenach@utmb.edu</ktang@nybc.org> |
| Cc:       | Fang Li <lifang@umn.edu></lifang@umn.edu>                                        |
| Sent:     | July 3, 2020 11:42:48 AM CDT                                                     |
| Received: | July 3, 2020 11:42:51 AM CDT                                                     |

Hi Kathy,

We will ship 30 mice to Dr. Vineet Menachery and Dr. Pei-Yong Shi at the UTMB. Vineet will give you the contact of his animal facilities.

Hi Vineet and Pei-Yong,

Kathy Tang (cc'ed) is the head of our animal facilities, who will work with your animal facilities to transfer the mice and answer related questions.

Best regards,

Lanying

# LIFESAVING INNOVATION SINCE 1964

## Donate Blood | Volunteer | Support NYBC

This email transmission and any documents, files or previous email messages attached to it may contain information that is confidential or legally privileged. If you are not the intended recipient or a person responsible for delivering this transmission to the intended recipient, you are hereby notified that you must not read this transmission and that any disclosure, copying, printing, distribution or use of this transmission is strictly prohibited. If you have received this transmission in error, please immediately notify the sender by telephone or return email and delete the original transmission and its attachments without reading or saving in any manner.

# Re: UNC/ NY Blood Center/UMN Collaboration Vaccine Collaboration

| From:     |                                                                                                                                                                                                                                                                                                                                                                                                          |
|-----------|----------------------------------------------------------------------------------------------------------------------------------------------------------------------------------------------------------------------------------------------------------------------------------------------------------------------------------------------------------------------------------------------------------|
| То:       | Bartholomew, Kyle <kbartho@email.unc.edu></kbartho@email.unc.edu>                                                                                                                                                                                                                                                                                                                                        |
| Cc:       | Kenneth Karanja <kara0108@umn.edu>, UNC Office of Tech Dev MTA<br/><mta@unc.edu>, Baric, Ralph S <rbaric@email.unc.edu>, Fang Li<br/><lifang@umn.edu>, Du, Lanying <ldu@nybc.org>, KTang@nybc.org, Glasky<br/>Bergman, Ph.D., Michelle <michelle.glaskybergman@klgates.com></michelle.glaskybergman@klgates.com></ldu@nybc.org></lifang@umn.edu></rbaric@email.unc.edu></mta@unc.edu></kara0108@umn.edu> |
| Sent:     | July 6, 2020 3:04:57 PM CDT                                                                                                                                                                                                                                                                                                                                                                              |
| Received: | July 6, 2020 3:05:36 PM CDT                                                                                                                                                                                                                                                                                                                                                                              |
| Hi Kyle,  |                                                                                                                                                                                                                                                                                                                                                                                                          |

Thanks for the update. The immunized mice are at New York Blood Center now. I think the appropriate MTA can be arranged between UNC and NYBC. Kathy at NYBC copied here will facilitate the process.

Best,

On Mon, Jul 6, 2020 at 10:57 AM Bartholomew, Kyle <<u>kbartho@email.unc.edu</u>> wrote:

Hi

I spoke with my investigators earlier today, and they are willing to participate in this project, and they will cover the cost of the challenge studies.

Given this, we should be able to get this project moving with a simple MTA. If the mice are coming from NY Blood Center, please have let them know to send UNC an MTA to review.

Best,

Kyle

Kyle R. Bartholomew, Ph.D. Commercialization Manager

THE UNIVERSITY OF NORTH CAROLINA AT CHAPEL HILL INNOVATION, ENTREPRENEURSHIP AND ECONOMIC DEVELOPMENT – INNOVATE CAROLINA Office of Technology Commercialization Campus Box 4105 109 Church Street | Chapel Hill, NC 27516 T: 919.962.5921 | F: 919.962.0646 Email: kyle.bartholomew@unc.edu

Follow and Connect: <u>Twitter | Facebook | Instagram | LinkedIn | YouTube | Podcast</u> Web: <u>otc.unc.edu | innovate.unc.edu</u>



# Re: Happy Thanksgiving and meeting next year, June 12-13, 2020

| From:          | Tang, Qiyi <qiyi.tang@howard.edu></qiyi.tang@howard.edu>                                                                                                                                                                                                                                                                                                                                                                                                                                                                                                                                                                                                                                                                                                                                                                                                                                                                                                                                                                                                                                                                                                                                                                                                                                                                                                                                                                                                                                                                                                                                                                                                                                                                                                                                                                                                                                                                                                                                                                                                                                                                                                                                                                                                                                                                                                                                                      |
|----------------|---------------------------------------------------------------------------------------------------------------------------------------------------------------------------------------------------------------------------------------------------------------------------------------------------------------------------------------------------------------------------------------------------------------------------------------------------------------------------------------------------------------------------------------------------------------------------------------------------------------------------------------------------------------------------------------------------------------------------------------------------------------------------------------------------------------------------------------------------------------------------------------------------------------------------------------------------------------------------------------------------------------------------------------------------------------------------------------------------------------------------------------------------------------------------------------------------------------------------------------------------------------------------------------------------------------------------------------------------------------------------------------------------------------------------------------------------------------------------------------------------------------------------------------------------------------------------------------------------------------------------------------------------------------------------------------------------------------------------------------------------------------------------------------------------------------------------------------------------------------------------------------------------------------------------------------------------------------------------------------------------------------------------------------------------------------------------------------------------------------------------------------------------------------------------------------------------------------------------------------------------------------------------------------------------------------------------------------------------------------------------------------------------------------|
| From:<br>To:   | Tang, Qiyi <qiyi.tang@howard.edu><br/>Liu, Shan-Lu <liu.6244@osu.edu>, zhengzhiming4@gmail.com,<br/>haitguo@iupui.edu, tzhou@mail.nin.gov, GCheng@mednet.ucla.edu,<br/>liangy@umn.edu, fi@vcu.edu, wjma@ksu.edu, zhangyj@umd.edu,<br/>zzhu1@umd.edu, jqiu@kumc.edu, ljun@uic.edu, fengwei.bai@usm.edu,<br/>andyu@iupui.edu, reachxw@vt.edu, gluo@uab.edu, ldu@nybc.org,<br/>hxu@tulane.edu, liu_fy@berkeley.edu, shitao.li@okstate.edu,<br/>Shan.lu@umassmed.edu, haihu@UTMB.edu, wenzheho@temple.edu,<br/>Qfeng4@central.uh.edu, tang@bio.fsu.edu, feng.li@sdstate.edu, ruilu@isu.edu,<br/>sxiang2@unl.edu, dingsw@ucr.edu, guohua@missouri.edu, bling@tulane.edu,<br/>junwang@pharmacy.arizona.edu, lifang@umn.edu, wang518@umd.edu,<br/>gaos8@upmc.edu, pewang@uchc.edu, xiangy@uthscsa.edu, fzhu@bio.fsu.edu,<br/>chen.liang@mcgill.ca; lyuan@vt.edu, fgao@duke.edu, wangjw28@163.com,<br/>xfyu1@ziu.edu.cn, bzhao@partners.org, jinnw@musc.edu, zyang@ksu.edu,<br/>yu.cong@nih.gov, weiming.yuan@usc.edu,<br/>Zongdi.feng@nationwidechildrens.org, juh13@psu.edu, ntshuo@uic.edu,<br/>shibojiang@fudan.edu.cn, sjiang@nybc.org, pinwang@usc.edu,<br/>rzhao@som.umaryland.edu, shuylong@mail.sysu.edu.cn,<br/>xuefeng.liu@georgetown.edu, yuxingl@som.umaryland.edu,<br/>shixa.wang@umassmed.edu, yhe@jbbcams.ac.cn, Pinghui.feng@usc.edu, ju-<br/>tao.guo@bblumberg.org, jianzhu1012@gmail.com, ronghai@ucr.edu,<br/>jun.zhu@nih.gov, jiut4@uams.edu, xiangpemg.kong@med.nyu.edu,<br/>haoquanwu@outlook.com, Wenjun.liu@defence.gov.au, Liang.shan@wustl.edu,<br/>hila@duke.edu, yuan2@upenn.edu, zxing@umn.edu,<br/>hongmin.li@health.ny.gov, pzheng@ihv.umaryland.edu,<br/>yaliu@ihv.umaryland.edu, jw103@case.edu, xiangguo.qiu@canada.ca, Feng<br/>Shao <shaofeng@nibs.ac.cn>, zishi@wh.iov.cn, klan@whu.edu.cn,<br/>zengmsh@mail.sysu.edu.cn, Nan Yan <nan.yan@utsouthwestern.edu>,<br/>Zhang, Rong <rongzhang@wustl.edu>, lili@wag@upenn.edu,<br/>hongmin.li@health.ny.gov, pzheng@ihv.umaryland.edu,<br/>yaliu@ihv.umaryland.edu, jw103@case.edu, suangguo.qiu@canada.ca, Feng<br/>Shao <shaofeng@nibs.ac.cn>, zishi@wh.iov.cn, klan@whu.edu.cn,<br/>zengmsh@mail.sysu.edu.cn, Nan Yan <nan.yang@utsouthwestern.ed< td=""></nan.yang@utsouthwestern.ed<></shaofeng@nibs.ac.cn></rongzhang@wustl.edu></nan.yan@utsouthwestern.edu></shaofeng@nibs.ac.cn></liu.6244@osu.edu></qiyi.tang@howard.edu> |
|                | shuping_tong_md@brown.edu, pinghuif@usc.edu, gaof@im.ac.cn                                                                                                                                                                                                                                                                                                                                                                                                                                                                                                                                                                                                                                                                                                                                                                                                                                                                                                                                                                                                                                                                                                                                                                                                                                                                                                                                                                                                                                                                                                                                                                                                                                                                                                                                                                                                                                                                                                                                                                                                                                                                                                                                                                                                                                                                                                                                                    |
| Sent:          | July 7, 2020 10:47:05 PM CDT                                                                                                                                                                                                                                                                                                                                                                                                                                                                                                                                                                                                                                                                                                                                                                                                                                                                                                                                                                                                                                                                                                                                                                                                                                                                                                                                                                                                                                                                                                                                                                                                                                                                                                                                                                                                                                                                                                                                                                                                                                                                                                                                                                                                                                                                                                                                                                                  |
| Received:      | July 7, 2020 10:47:37 PM CDT                                                                                                                                                                                                                                                                                                                                                                                                                                                                                                                                                                                                                                                                                                                                                                                                                                                                                                                                                                                                                                                                                                                                                                                                                                                                                                                                                                                                                                                                                                                                                                                                                                                                                                                                                                                                                                                                                                                                                                                                                                                                                                                                                                                                                                                                                                                                                                                  |
| Hi professors, |                                                                                                                                                                                                                                                                                                                                                                                                                                                                                                                                                                                                                                                                                                                                                                                                                                                                                                                                                                                                                                                                                                                                                                                                                                                                                                                                                                                                                                                                                                                                                                                                                                                                                                                                                                                                                                                                                                                                                                                                                                                                                                                                                                                                                                                                                                                                                                                                               |

I apologize if you are bothered by this email. I am helping my friend, Ed Seto to advertise his recruiting post-doc:

# **Postdoctoral Position**

Applications are invited for a postdoctoral fellowship to study the structures, functions, and mechanisms of histone deacetylases. Candidates with experiences in biochemical, molecular, and cell biological approaches are preferred.

Recent selected articles from our lab: PMID: 32540961 PMID: 32457045 PMID: 31162605 PMID: 30517871 PMID: 30456376 PMID: 29958910

Please send a CV and names of three references to:

Ed Seto, Ph.D. Email: <u>seto@gwu.edu</u>

# 1R01AI157975-01 - Year 1 Subaward

| From:        | Ng, Crystal <cng@nybc.org></cng@nybc.org>                                                                                                                                                             |
|--------------|-------------------------------------------------------------------------------------------------------------------------------------------------------------------------------------------------------|
| То:          | schm1421@umn.edu, lifang@umn.edu                                                                                                                                                                      |
| Cc:          | Han, Jeffrey <khan@nybc.org>, Du, Lanying <ldu@nybc.org>, Mathis,<br/>Kenneth <kmathis@nybc.org>, Ross, Deborah <dross2@nybc.org></dross2@nybc.org></kmathis@nybc.org></ldu@nybc.org></khan@nybc.org> |
| Sent:        | July 13, 2020 4:04:41 PM CDT                                                                                                                                                                          |
| Received:    | July 13, 2020 4:04:52 PM CDT                                                                                                                                                                          |
| Attachments: | Fang NYBC Prime NIH Budget_3-26-20.xlsx, R01-nanobody-budget-<br>justification 3-26-20-FL.doc,<br>R01_nanobody_Statement_of_work_Minnesota_Final.docx, Attachment<br>3B.pdf                           |

# Good evening all,

University of Minnesota's budget for Year 1 of Grant #: 1R01AI157975, titled, "Novel nanobodies to prevent and treat SARS-CoV-2 and other pathogenic human coronaviruses" is **\$308,000 Total Cost.** 

Please send back the following documents by **Friday, July 17<sup>th</sup>**, I've attached the original budget and budget justification for your reference:

- Budget
- Budget Justification
- Attachment 3B

Please also see the attached Statement of Work and confirm whether there are any further changes

Thank you, please let me know if you have any further questions

Best, Crystal Ng Financial Grants Analyst | New York Blood Center Phone: 212.570.3150 Website: <u>www.nybloodcenter.org</u>

# LIFESAVING INNOVATION SINCE 1964

### Donate Blood | Volunteer | Support NYBC

This email transmission and any documents, files or previous email messages attached to it may contain information that is confidential or legally privileged. If you are not the intended recipient or a person responsible for delivering this transmission to the intended recipient, you are hereby notified that you must not read this transmission and that any disclosure, copying, printing, distribution or use of this transmission is strictly prohibited. If you have received this transmission in error, please immediately notify the sender by telephone or return email and delete the original transmission and its attachments without reading or saving in any manner.

## 1. Fang NYBC Prime NIH Budget\_3-26-20.xlsx

Type:application/vnd.openxmlformats-officedocument.spreadsheetml.sheetSize:104 KB (107,496 bytes)

# 2. R01-nanobody-budget-justification 3-26-20-FL.doc

| Туре: | application/vnd.ms-word |
|-------|-------------------------|
| Size: | 32 KB (32,768 bytes)    |

# 3. R01\_nanobody\_Statement\_of\_work\_Minnesota\_Final.docx

Type:application/vnd.openxmlformats-officedocument.wordprocessingml.documentSize:17 KB (17,412 bytes)

#### 4. Attachment 3B.pdf

| Туре: | application/pdf        |
|-------|------------------------|
| Size: | 728 KB (745,555 bytes) |

#### FOR NIH DETAILED BUDGET

#### Does not include 2% increase

| Start: 9/01/2020<br>End: 8/31/2025                  |        |           | Li 120<br>LeBeau 80<br>200<br>AR 1<br>D-8/31/21 |                        | ] [             | Li 120<br>LeBeau 80<br>200<br>YEAR 2<br>1/21-8/30/22 |                        |               | Li 120<br>LeBeau 80<br>200<br>YEAR 3<br>1/22-8/31/23 |                        | 9/0             | Li 120<br>LeBeau 40<br>160<br>YEAR 4<br>1/23-8/31/24 |                        | 9/0             | Li 120<br>LeBeau 40<br>160<br>YEAR 5<br>1/24-8/31/25 | ]                      | TOTAL            |
|-----------------------------------------------------|--------|-----------|-------------------------------------------------|------------------------|-----------------|------------------------------------------------------|------------------------|---------------|------------------------------------------------------|------------------------|-----------------|------------------------------------------------------|------------------------|-----------------|------------------------------------------------------|------------------------|------------------|
| A. KEY/SR PERSON                                    | Effort | Cal Mo    | Base Sal                                        | Amount                 | Effort Cal Mo   | Base Sal                                             | Amount                 | Effort Cal Mo | Base Sal                                             | Amount                 | Effort Cal Mo   | Base Sal                                             | Amount                 | Effort Cal Mo   | Base Sal                                             | Amount                 |                  |
| Dr. Fang Li, Co-PI Academic                         | 7%     | 0.63      | \$138,690                                       | \$9,708                | 7% 0.63         | \$138,690                                            | \$9,708                | 7% 0.63       | \$138,690                                            | \$9,708                | 7% 0.63         | \$138,690                                            | \$9,708                | 7% 0.63         | \$138,690                                            | \$9,708                | \$48,540         |
| Dr. Fang Li, Co-PI Summer                           | 20%    | 0.60      | \$46,230                                        | \$9,246                |                 | \$46,230                                             | \$9,246                | 20% 0.60      | \$46,230                                             | \$9,246                | 20% 0.60        | \$46,230                                             | \$9,246                | 20% 0.60        | \$46,230                                             | \$9,246                | \$46,230         |
| Dr. Aaron LeBeau, Co-I                              | 2%     | 0.24 0.00 | \$117,513                                       | \$2,350                |                 | \$117,513                                            | \$2,350                | 2% 0.24       | \$117,513                                            | \$2,350<br>\$0         | 2% 0.24<br>0.00 | \$117,513                                            | \$2,350                | 2% 0.24<br>0.00 | \$117,513                                            | \$2,350                | \$11,750         |
| Total Salary                                        |        | 0.00      |                                                 | \$0<br><b>\$21,304</b> | 0.00            |                                                      | \$0<br><b>\$21,304</b> | 0.00          |                                                      | \$0<br>\$21,304        | 0.00            |                                                      | \$0<br><b>\$21,304</b> | 0.00            |                                                      | \$0<br><b>\$21,304</b> | \$0<br>\$106,520 |
| ,                                                   |        |           |                                                 | +,                     |                 |                                                      | +,                     |               |                                                      |                        |                 |                                                      |                        |                 |                                                      | +,                     | +,               |
| FRINGE                                              |        |           | Rate                                            |                        |                 | Rate                                                 |                        |               | Rate                                                 |                        |                 | Rate                                                 |                        |                 | Rate                                                 |                        |                  |
| Dr. Fang Li, Co-PI Academic                         |        |           | 36.00%                                          | \$3,495                |                 | 36.00%                                               | \$3,495                |               | 36.00%                                               | \$3,495                |                 | 36.00%                                               | \$3,495                |                 | 36.00%                                               | \$3,495                | \$17,475         |
| Dr. Fang Li, Co-PI Summer                           |        |           | 36.00%                                          | \$3,329                |                 | 36.00%                                               | \$3,329                |               | 36.00%                                               | \$3,329                |                 | 36.00%                                               | \$3,329                |                 | 36.00%                                               | \$3,329                | \$16,645         |
| Dr. Aaron LeBeau, Co-I                              |        |           | 36.00%                                          | \$846                  |                 | 36.00%                                               | \$846                  |               | 36.00%                                               | \$846                  |                 | 36.00%                                               | \$846                  |                 | 36.00%                                               | \$846                  | \$4,230<br>\$0   |
| Total Fringe                                        |        |           |                                                 | \$7,670                |                 |                                                      | \$7,670                |               |                                                      | \$7,670                |                 |                                                      | \$7,670                |                 |                                                      | \$7,670                | \$38,350         |
|                                                     |        |           |                                                 |                        |                 |                                                      |                        |               |                                                      |                        |                 |                                                      |                        |                 |                                                      |                        |                  |
| TOTAL KEY/SR PERSONNEL                              |        |           |                                                 | \$28,974               |                 |                                                      | \$28,974               |               |                                                      | \$28,974               |                 |                                                      | \$28,974               |                 |                                                      | \$28,974               | \$144,870        |
| B. OTHER PERSONNEL                                  | Effort | Cal Mo    | Base Sal                                        | Amount                 | Effort Cal Mo   | Base Sal                                             | Amount                 | Effort Cal Mo | Base Sal                                             | Amount                 | Effort Cal Mo   | Base Sal                                             | Amount                 | Effort Cal Mo   | Base Sal                                             | Amount                 |                  |
| TBN, Post Doc                                       | 75%    | 9.00      | \$50,000                                        | \$37,500               | 75% 9.00        | \$50,000                                             | \$37,500               | 75% 9.00      | \$50,000                                             | \$37,500               | 75% 9.00        | \$50,000                                             | \$37,500               | 75% 9.00        | \$50,000                                             | \$37,500               | \$187,500        |
| TBN, Technician - Researcher 2                      | 50%    | 6.00      | \$43,054                                        | \$21,527               | <b>50%</b> 6.00 | \$43,054                                             | \$21,527               | 50% 6.00      | \$43,054                                             | \$21,527               | <b>50%</b> 6.00 | \$43,054                                             | \$21,527               | 50% 6.00        | \$43,054                                             | \$21,527               | \$107,635        |
| Total Salary                                        |        |           |                                                 | \$59,027               |                 |                                                      | \$59,027               |               |                                                      | \$59,027               |                 |                                                      | \$59,027               |                 |                                                      | \$59,027               | \$295,135        |
|                                                     |        |           |                                                 |                        |                 |                                                      |                        |               |                                                      |                        |                 |                                                      |                        |                 |                                                      |                        |                  |
| FRINGE<br>TBN, Post Doc                             |        |           | Rate<br>24.30%                                  | \$9,113                |                 | Rate<br>24.30%                                       | \$9,113                |               | Rate<br>24.30%                                       | \$9,113                |                 | Rate<br>24.30%                                       | \$9,113                |                 | Rate<br>24.30%                                       | \$9,113                | \$45,565         |
| TBN, Technician - Researcher 2                      |        |           | 29.50%                                          | \$6,350                |                 | 29.50%                                               | \$6,350                |               | 29.50%                                               | \$6,350                |                 | 29.50%                                               | \$6,350                |                 | 29.50%                                               | \$6,350                | \$31,750         |
| Total Fringe                                        |        |           | 23.30%                                          | \$15,463               |                 | 25.50%                                               | \$15,463               |               | 25.50%                                               | \$15,463               |                 | 25.50%                                               | \$15,463               |                 | 25.50%                                               | \$15,463               | \$77,315         |
| TOTAL OTHER PERSONNEL                               |        |           |                                                 | \$74,490               |                 |                                                      | \$74,490               |               |                                                      | \$74,490               |                 |                                                      | \$74,490               |                 |                                                      | \$74,490               | \$372,450        |
|                                                     |        |           |                                                 |                        |                 |                                                      |                        |               |                                                      |                        |                 |                                                      |                        |                 |                                                      |                        |                  |
| C. EQUIPMENT (Exceeding \$5,000)                    |        |           |                                                 |                        |                 |                                                      |                        |               |                                                      |                        |                 |                                                      |                        |                 |                                                      |                        |                  |
| Equipment Item #1                                   |        |           |                                                 | \$0                    |                 |                                                      | \$0<br>\$0             |               |                                                      | \$0<br>\$0             |                 |                                                      | \$0<br>\$0             |                 |                                                      | \$0<br>\$0             | \$0<br>\$0       |
| Equipment Item #2<br>Total Equipment                |        |           |                                                 | \$0<br><b>\$0</b>      |                 |                                                      | \$0<br><b>\$0</b>      |               |                                                      | \$0<br>\$0             |                 |                                                      | \$0<br>\$0             |                 |                                                      | \$0<br>\$0             | \$0<br>\$0       |
| Total Equipment                                     |        |           |                                                 | ψų                     |                 |                                                      | ŲŲ                     |               |                                                      | ŲŲ                     |                 |                                                      | ΰ¢                     |                 |                                                      | ĴŪ                     | ĢŪ               |
| D. TRAVEL                                           |        |           |                                                 |                        |                 |                                                      |                        |               |                                                      |                        |                 |                                                      |                        |                 |                                                      |                        |                  |
| Domestic Travel Costs                               |        |           |                                                 | \$2,000                |                 |                                                      | \$2,000                |               |                                                      | \$2,000                |                 |                                                      | \$2,000                |                 |                                                      | \$2,000                | \$10,000         |
| International Travel Costs                          |        |           |                                                 | \$0                    |                 |                                                      | \$0                    |               |                                                      | \$0                    |                 |                                                      | \$0                    |                 |                                                      | \$0                    | \$0              |
| Total Travel                                        |        |           |                                                 | \$2,000                |                 |                                                      | \$2,000                |               |                                                      | \$2,000                |                 |                                                      | \$2,000                |                 |                                                      | \$2,000                | \$10,000         |
| E. PARTICIPANTS/TRAINEE SUPPORT COSTS               |        |           |                                                 |                        |                 |                                                      |                        |               |                                                      |                        |                 |                                                      |                        |                 |                                                      |                        |                  |
| 1. Tuition/Fees/Health Insurance                    |        |           |                                                 | \$0                    |                 |                                                      | \$0                    |               |                                                      | \$0                    |                 |                                                      | \$0                    |                 |                                                      | \$0                    | \$0              |
| 2. Stipends                                         |        |           |                                                 | \$0                    |                 |                                                      | \$0                    |               |                                                      | \$0                    |                 |                                                      | \$0                    |                 |                                                      | \$0                    | \$0              |
| 3. Travel                                           |        |           |                                                 | \$0                    |                 |                                                      | \$0                    |               |                                                      | \$0                    |                 |                                                      | \$0                    |                 |                                                      | \$0                    | \$0              |
| 4. Subsistence                                      |        |           |                                                 | \$0<br>\$0             |                 |                                                      | \$0<br>\$0             |               |                                                      | \$0<br>\$0             |                 |                                                      | \$0<br>\$0             |                 |                                                      | \$0<br>\$0             | \$0<br>\$0       |
| 5. Other: (List here)<br># of Participants/Trainees | 0      |           |                                                 | \$0<br>\$0             |                 |                                                      | \$0<br>\$0             |               |                                                      | \$0<br>\$0             |                 |                                                      | \$0<br>\$0             |                 |                                                      | \$0<br>\$0             | \$0<br>\$0       |
| Total Participants/Trainee Costs                    |        |           |                                                 | \$0                    |                 |                                                      | \$0                    |               |                                                      | \$0                    |                 |                                                      | \$0                    |                 |                                                      | \$0                    | \$0              |
|                                                     |        |           |                                                 |                        |                 |                                                      |                        |               |                                                      |                        |                 |                                                      |                        |                 |                                                      |                        |                  |
| F. OTHER DIRECT COSTS                               |        |           |                                                 |                        |                 |                                                      |                        |               |                                                      |                        |                 |                                                      |                        |                 |                                                      |                        |                  |
| 1. Materials and Supplies                           |        |           |                                                 | \$91,536               |                 |                                                      | \$91,536               |               |                                                      | \$91,536               |                 |                                                      | \$51,536               |                 |                                                      | \$51,536               | \$377,680        |
| 2. Publication Costs                                |        |           |                                                 | \$2,000<br>\$0         |                 |                                                      | \$2,000<br>\$0         |               |                                                      | \$2,000<br>\$0         |                 |                                                      | \$2,000<br>\$0         |                 |                                                      | \$2,000<br>\$0         | \$10,000         |
| 3. Consultant Services<br>4. ADP/Computer Services  |        |           |                                                 | \$0<br>\$0             |                 |                                                      | \$0<br>\$0             |               |                                                      | \$0<br>\$0             |                 |                                                      | \$0<br>\$0             |                 |                                                      | \$0<br>\$0             | \$0<br>\$0       |
| 5. Subawards/Consortium/Contractual                 |        |           |                                                 | \$0                    |                 |                                                      | \$0<br>\$0             |               |                                                      | \$0<br>\$0             |                 |                                                      | \$0<br>\$0             |                 |                                                      | \$0<br>\$0             | \$0              |
| 6. Equipment or Facility Rental/User Fees           |        |           |                                                 | \$0                    |                 |                                                      | \$0                    |               |                                                      | \$0                    |                 |                                                      | \$0                    |                 |                                                      | \$0                    | \$0              |
| 7. Alterations and Renovations                      |        |           |                                                 | \$0                    |                 |                                                      | \$0                    |               |                                                      | \$0                    |                 |                                                      | \$0                    |                 |                                                      | \$0                    | \$0              |
| 8. Equipment Maintenance                            |        |           |                                                 | \$1,000                |                 |                                                      | \$1,000                |               |                                                      | \$1,000                |                 |                                                      | \$1,000                |                 |                                                      | \$1,000                | \$5,000          |
| 9. (List)<br>Total Other Direct Costs               |        |           |                                                 | \$0<br><b>\$94,536</b> |                 |                                                      | \$0<br><b>\$94,536</b> |               |                                                      | \$0<br><b>\$94,536</b> |                 |                                                      | \$0<br>\$54,536        |                 |                                                      | \$0<br><b>\$54,536</b> | \$0<br>\$392,680 |
| Total Other Direct Costs                            |        |           |                                                 | <b>\$</b> 94,536       |                 |                                                      | <b>394,53</b> 6        |               |                                                      | <b>\$94,53</b> 6       |                 |                                                      | <b>\$54,53</b> 6       |                 |                                                      | <b>\$54,53</b> 6       | <b>\$392,080</b> |
| TOTAL DIRECT COSTS                                  |        |           |                                                 | \$200,000              |                 |                                                      | \$200,000              |               |                                                      | \$200,000              |                 |                                                      | \$160,000              |                 |                                                      | \$160,000              | \$920,000        |
| INDIRECT COSTS BASE*                                |        |           |                                                 | \$200,000              |                 |                                                      | \$200,000              |               |                                                      | \$200,000              |                 |                                                      | \$160,000              |                 |                                                      | \$160,000              |                  |
| INDIRECT COSTS (TDC)                                |        |           | 54%/55% split                                   | \$108,340              |                 | 55%                                                  | \$110,000              |               | 55%                                                  | \$110,000              |                 | 55%                                                  | \$88,000               |                 | 55%                                                  | \$88,000               | \$504,340        |
| INDIRECT COST CHANGES!                              |        |           |                                                 | 40                     |                 |                                                      | 4944                   |               |                                                      | 444                    |                 |                                                      | 4446                   |                 |                                                      | 49.45                  |                  |
| TOTAL                                               |        |           |                                                 | \$308,340              |                 |                                                      | \$310,000              |               |                                                      | \$310,000              |                 |                                                      | \$248,000              |                 |                                                      | \$248,000              | \$1,424,340      |
|                                                     |        |           |                                                 |                        |                 |                                                      |                        |               |                                                      |                        |                 |                                                      |                        |                 |                                                      |                        |                  |

| *=Standard exclusions:                                                             | Yr           | r 1 IDC Calculations |            |             |
|------------------------------------------------------------------------------------|--------------|----------------------|------------|-------------|
| Capital equipment<br>Capital expenditures                                          | Days at Rate | Rate                 | F&A Amount | MTDC Amount |
| Participant support costs                                                          |              |                      |            |             |
| Patient care charges                                                               | 303          | 54.00                | \$89,655   | \$166,027   |
| Rental of space                                                                    | 62           | 55.00                | \$18,685   | \$33,973    |
| Scholarships and fellowships<br>The portion of a subcontract in excess of \$25,000 |              |                      | \$108,340  | \$200,000   |

Tuition remission

|                      | Year | 1         |          |                      | Year 2 | 2 |          |          |                      | Year 3 |
|----------------------|------|-----------|----------|----------------------|--------|---|----------|----------|----------------------|--------|
| Item                 | QTY  | Cost      | Total    | Item                 | QTY    | ( | Cost     | Total    | ltem                 | QTY    |
| Lab Supplies for     |      |           |          | Lab Supplies for     |        |   |          |          | Lab Supplies for     |        |
| Aaron LeBeau         | 1    | \$75,206  | \$75,206 | Aaron LeBeau         | 1      | - | \$75,206 | \$75,206 | Aaron LeBeau         | 1      |
| Supplies for Fang Li | 1    | \$ 16,330 | \$16,330 | Supplies for Fang Li | 1      | - | \$16,33  | \$16,330 | Supplies for Fang Li | 1      |
|                      |      |           | \$0      |                      |        |   |          | \$0      |                      |        |
|                      |      |           | \$0      |                      |        |   |          | \$0      |                      |        |
|                      |      |           | \$0      |                      |        |   |          | \$0      |                      |        |
|                      |      |           | \$0      |                      |        |   |          | \$0      |                      |        |
|                      |      |           | \$0      |                      |        |   |          | \$0      |                      |        |
|                      |      |           | \$0      |                      |        |   |          | \$0      |                      |        |
|                      |      | Total     | \$91,536 |                      |        | 1 | Total    | \$91,536 |                      |        |

|          |          | Year 4               |     |          | Year 5   |                      |     |           |          |  |  |
|----------|----------|----------------------|-----|----------|----------|----------------------|-----|-----------|----------|--|--|
| Cost     | Total    | Item                 | QTY | Cost     | Total    | Item                 | QTY | Cost      | Total    |  |  |
|          |          | Lab Supplies for     |     |          |          | Lab Supplies for     |     |           |          |  |  |
| \$75,206 | \$75,206 | Aaron LeBeau         | 1   | \$35,206 | \$35,206 | Aaron LeBeau         | 1   | \$35,206  | \$35,206 |  |  |
| \$16,33  | \$16,330 | Supplies for Fang Li | 1   | \$16,33  | \$16,330 | Supplies for Fang Li | 1   | \$ 16,330 | \$16,330 |  |  |
|          | \$0      |                      |     |          | \$0      |                      |     |           | \$0      |  |  |
|          | \$0      |                      |     |          | \$0      |                      |     |           | \$0      |  |  |
|          | \$0      |                      |     |          | \$0      |                      |     |           | \$0      |  |  |
|          | \$0      |                      |     |          | \$0      |                      |     |           | \$0      |  |  |
|          | \$0      |                      |     |          | \$0      |                      |     |           | \$0      |  |  |
|          | \$0      |                      |     |          | \$0      |                      |     |           | \$0      |  |  |
| Total    | \$91,536 |                      |     | Total    | \$51,536 |                      |     | Total     | \$51,536 |  |  |

# **University of Minnesota Budget Justification**

# **Personnel Justification**

Fang Li, PhD, Co-Principal Investigator (1.2 calendar months), 10% effort, will be responsible for laboratory management and supervision of the projects, including experimental design, execution, data analysis, and write-up.

Aaron LeBeau, PhD, Co-Investigator (0.24 calendar months), 2% effort, will facilitate laboratory management and supervision of the projects, including experimental design, execution, data analysis, and write-up.

One Postdoctoral Scientist (To be named) (9.00 calendar months), 75% effort, will be responsible for conducting experiments on (1) construction and preparation of coronavirus spike proteins (from SARS-CoV-2, SARS-CoV, and MERS-CoV), (2) screening of camelid phage nanobody libraries targeting coronavirus spike proteins, (3) optimization of selected nanobodies using phage display to increase nanobody/antigen binding affinity, (4) characterization and purification of the selected nanobodies, and (5) determination of the structures of coronavirus spike proteins complexed with nanobodies.

Research assistant (To be named) (6.00 calendar months), 50% effort, will facilitate experiments on (1) construction and preparation of coronavirus spike proteins (from SARS-CoV-2, SARS-CoV, and MERS-CoV), (2) screening of camelid phage nanobody libraries targeting coronavirus spike proteins, (3) optimization of selected nanobodies using phage display to increase nanobody/antigen binding affinity, (4) characterization and purification of the selected nanobodies, and (5) determination of the structures of coronavirus spike proteins complexed with nanobodies.

## **Research Supplies Justification**

Research supplies will include reagents for molecular biology, cell culture, protein purification, protein biochemistry, protein crystallization, and electron microscopy. More specifically, research supplies will include cloning enzymes, restriction enzymes, plasmid purification kits, DNA retraction kits, insect cells, insect cell culture media, mammalian cells, mammalian cell culture media, protein purification columns, crystallization kits and plates, crystal freezing tools, electron microscopic grids and tools, Biacore chips, AlphaScreen beads and plates, and pseudovirus assay reagents.

Year 1 = \$91,536 Year 2 = \$91,536 Year 3 = \$91,536 Year 4 = \$51,536 Year 5 = \$51,536

# Publication

On average two publications will be expected per year. \$2,000/year

### **Equipment maintenance**

Purchase of service contracts for equipments such as AKTA purification system, centrifuges, ultracentrifuges, and insect cell shaker/incubators. \$1000/year

### **Indirect Costs**

The University of Minnesota has a negotiated rate of 54% MTDC through 7/2021 and 55% MTDC effective thereafter. Indirect costs requested equal \$504,340.

### Statement of work – University of Minnesota

Dr. Fang Li, associate professor at the University of Minnesota, is a structural and molecular biologist. He studies how coronaviruses infect host cells and transmit among host species. His research has been one of the major driving forces in shaping up what we now know about receptor recognition and cell entry of coronaviruses. He has also developed structure-based strategies for viral vaccine designs and antibody developments. His research provides foundational knowledge for the field of coronaviruses.

Dr. Aaron LeBeau, assistant professor at the University of Minnesota, is an expert on developing novel antibody-based molecular imaging agents and targeted therapeutics for metastatic prostate cancer. His laboratory specializes in antibody phage display. This technique allows him to rapidly identify antibody fragments against cancer-associated antigens using his in-house human antibody libraries. He has also developed non-human single-domain antibody libraries from naïve camelids and nurse sharks.

In this R01 application, the University of Minnesota team will work on the following experiments related to the proposed studies:

(1) construction and preparation of coronavirus spike proteins (from SARS-CoV-2, SARS-CoV, and MERS-CoV), (2) screening of camelid phage nanobody libraries targeting coronavirus spike proteins, (3) optimization of selected nanobodies using phage display to increase nanobody/antigen binding affinity, (4) characterization and purification of the selected nanobodies, and (5) determination of the structures of coronavirus spike proteins complexed with nanobodies.

|                          | Subaward Number: |                            |          |                              |                            |
|--------------------------|------------------|----------------------------|----------|------------------------------|----------------------------|
|                          |                  |                            |          |                              |                            |
| Subrecipient Informatio  | on for FFATA     | Subrecipient C             | ontacts  |                              | ]                          |
| reporting Entity's UEI/D |                  |                            |          |                              |                            |
| EIN No.:                 |                  | Institution Type:          |          |                              |                            |
|                          |                  | Currently registered in SA | $\cup$   | Yes O No<br>pensation: O Yes | NO (if no, complete 3Bpg2) |
| Parent UEI / DUNS:       |                  | This section for U.S. En   |          | Zip Code Look-u              | 0                          |
| Place of Performance A   | Address          | Congressional District:    |          | Zip Code+4:                  |                            |
|                          |                  |                            |          |                              |                            |
| Subrecipient Contact     | s                |                            |          |                              |                            |
| Central Ema              | il:              |                            |          |                              |                            |
| Website:                 |                  |                            |          |                              |                            |
| Principal Investigator N | lame:            |                            |          |                              |                            |
| Email:                   |                  |                            |          |                              |                            |
| Administrative Contact   | Name:            |                            |          |                              |                            |
| Email:                   |                  |                            | Telepho  | one Number:                  |                            |
| Financial Contact Nam    | e:               |                            |          |                              |                            |
| Email:                   |                  |                            | Telepho  | one Number:                  |                            |
| Invoice Ema              | iil:             |                            |          |                              |                            |
| Authorized Official Nan  | ne:              |                            |          |                              |                            |
| Email:                   |                  |                            | Telephon | ne Number:                   |                            |
| Legal Address:           |                  |                            |          |                              |                            |
| Administrative Addres    | 5S:              |                            |          |                              |                            |
| Payment Address:         |                  |                            |          |                              |                            |
|                          |                  |                            |          |                              |                            |

# Re: 1R01AI157975-01 - Year 1 Subaward

| From:        | Lesley Schmidt Sindberg <schm1421@umn.edu></schm1421@umn.edu>                                                                                                                                                                                                              |
|--------------|----------------------------------------------------------------------------------------------------------------------------------------------------------------------------------------------------------------------------------------------------------------------------|
| То:          | Ng, Crystal <cng@nybc.org></cng@nybc.org>                                                                                                                                                                                                                                  |
| Cc:          | lifang@umn.edu, Han, Jeffrey <khan@nybc.org>, Du, Lanying<br/><ldu@nybc.org>, Mathis, Kenneth <kmathis@nybc.org>, Ross, Deborah<br/><dross2@nybc.org>, Anne Mockovak <a-mock@umn.edu></a-mock@umn.edu></dross2@nybc.org></kmathis@nybc.org></ldu@nybc.org></khan@nybc.org> |
| Sent:        | July 13, 2020 4:43:52 PM CDT                                                                                                                                                                                                                                               |
| Received:    | July 13, 2020 4:44:10 PM CDT                                                                                                                                                                                                                                               |
| Attachments: | Attachment 3B - completed Fang Li.pdf                                                                                                                                                                                                                                      |
| Hi Crystal,  |                                                                                                                                                                                                                                                                            |

Here is the attachment 3B. We will work on the budget and be in touch. Can you please send the NOA?

Thanks, Lesley

Lesley Schmidt Sindberg, MPH Administrative Director | <u>Department of Veterinary & Biomedical Sciences</u> College of Veterinary Medicine | University of Minnesota <u>schm1421@umn.edu</u>

Preparing a research proposal? Please submit an Intent to Submit form.

On Mon, Jul 13, 2020 at 4:04 PM Ng, Crystal <<u>CNg@nybc.org</u>> wrote:

Good evening all,

University of Minnesota's budget for Year 1 of Grant #: 1R01AI157975, titled, "Novel nanobodies to prevent and treat SARS-CoV-2 and other pathogenic human coronaviruses" is **\$308,000 Total Cost.** 

Please send back the following documents by **Friday**, **July 17<sup>th</sup>**, I've attached the original budget and budget justification for your reference:

- Budget
- Budget Justification
- Attachment 3B

Please also see the attached Statement of Work and confirm whether there are any further changes

Thank you, please let me know if you have any further questions

Crystal Ng

Financial Grants Analyst | New York Blood Center

Phone: 212.570.3150

Website: www.nybloodcenter.org

# LIFESAVING INNOVATION SINCE 1964

### Donate Blood | Volunteer | Support NYBC

This email transmission and any documents, files or previous email messages attached to it may contain information that is confidential or legally privileged. If you are not the intended recipient or a person responsible for delivering this transmission to the intended recipient, you are hereby notified that you must not read this transmission and that any disclosure, copying, printing, distribution or use of this transmission is strictly prohibited. If you have received this transmission in error, please immediately notify the sender by telephone or return email and delete the original transmission and its attachments without reading or saving in any manner.

### 1. Attachment 3B - completed Fang Li.pdf

Type:application/pdfSize:641 KB (656,572 bytes)

|                                                                                                                                                       |                                             |            | Attachme                                                 | ent 3B                                           | <u> </u>   | Subaward Number:           |  |  |  |  |  |
|-------------------------------------------------------------------------------------------------------------------------------------------------------|---------------------------------------------|------------|----------------------------------------------------------|--------------------------------------------------|------------|----------------------------|--|--|--|--|--|
|                                                                                                                                                       | Research Subaward Agreement                 |            |                                                          |                                                  |            |                            |  |  |  |  |  |
| Subrecipient l                                                                                                                                        | nformation fo                               | r FFATA    | Subrecipient Co                                          | ntacts                                           |            |                            |  |  |  |  |  |
| •                                                                                                                                                     |                                             |            | egents of the University of I                            | Minnesota                                        |            |                            |  |  |  |  |  |
| EIN No.:                                                                                                                                              | 416007513                                   |            | Institution Type: Public/S                               |                                                  |            |                            |  |  |  |  |  |
| UEI / DUNS:                                                                                                                                           | 555917996                                   |            | Currently registered in SAN<br>Exempt from reporting exe |                                                  | $\sim$     | No (if no, complete 3Bpg2) |  |  |  |  |  |
| Parent UEI / D                                                                                                                                        | UNS:                                        |            | This section for U.S. Entit                              | This section for U.S. Entities: Zip Code Look-up |            |                            |  |  |  |  |  |
| Place of Perfo                                                                                                                                        | rmance Addre                                | ess        | Congressional District:                                  | IN-04 Zip Code                                   | e+4: 5     | 5108-6009                  |  |  |  |  |  |
|                                                                                                                                                       | A                                           |            | Med Bldg.<br>55108-6009                                  |                                                  |            |                            |  |  |  |  |  |
| Subrecipient                                                                                                                                          | Contacts                                    |            |                                                          |                                                  |            |                            |  |  |  |  |  |
| Cer                                                                                                                                                   | ntral Email:                                | award      | s@umn.edu                                                | @umn.edu                                         |            |                            |  |  |  |  |  |
| We                                                                                                                                                    | bsite:                                      | https://   | research.umn.edu/units/spa                               |                                                  |            |                            |  |  |  |  |  |
| Principal Inves                                                                                                                                       | stigator Name                               | : Fang l   | _i                                                       |                                                  |            |                            |  |  |  |  |  |
| Ema                                                                                                                                                   | ail: lifang@u                               | mn.edu     |                                                          | Telephone Number:                                | 612-625    | 5-6149                     |  |  |  |  |  |
| Administrative                                                                                                                                        | Contact Nam                                 | e: Brett C | Carlson                                                  |                                                  |            |                            |  |  |  |  |  |
| Ema                                                                                                                                                   | ail: carls234                               | @umn.ed    | u                                                        | Telephone Number:                                | 612-626    | 5-7441                     |  |  |  |  |  |
| Financial Cont                                                                                                                                        | tact Name:                                  | Nicole     | Pilman                                                   |                                                  |            |                            |  |  |  |  |  |
| Ema                                                                                                                                                   | ail: npilman                                | @umn.edເ   | L                                                        | Telephone Number:                                | 612-624    | -3848                      |  |  |  |  |  |
| Invo                                                                                                                                                  | oice Email:                                 |            |                                                          |                                                  |            |                            |  |  |  |  |  |
| Authorized Off                                                                                                                                        | ficial Name:                                | Brett C    | Carlson, A. Coon, K. McKos                               | skey, P. Webb, A. Rolli                          | nger, A. S | kog                        |  |  |  |  |  |
| Ema                                                                                                                                                   | ail: awards@                                | 0umn.edu   |                                                          | Telephone Number:                                | 612-624    | -5599                      |  |  |  |  |  |
| Legal Address                                                                                                                                         | s:                                          |            |                                                          |                                                  |            |                            |  |  |  |  |  |
| University of Minnesota<br>Office of Sponsored Projects Administration<br>450 McNamara Alumni Center<br>200 Oak Street SE, Minneapolis, MN 55455-2070 |                                             |            |                                                          |                                                  |            |                            |  |  |  |  |  |
| Administrativ                                                                                                                                         | e Address:                                  |            |                                                          |                                                  |            |                            |  |  |  |  |  |
| Office of                                                                                                                                             | ity of Minnes<br>f Sponsored<br>Namara Alun | Projects   | Administration<br>er                                     |                                                  |            |                            |  |  |  |  |  |

Payment Address:

Regents of the University of Minnesota NW 5957 P.O. Box 1450 Minneapolis, Minnesota 55485-5957

200 Oak Street SE, Minneapolis, MN 55455-2070

# Re: 1R01AI157975-01 - Year 1 Subaward

| From:        | Lesley Schmidt Sindberg <schm1421@umn.edu></schm1421@umn.edu>                                                                                                                                                                                                              |
|--------------|----------------------------------------------------------------------------------------------------------------------------------------------------------------------------------------------------------------------------------------------------------------------------|
| То:          | Ng, Crystal <cng@nybc.org></cng@nybc.org>                                                                                                                                                                                                                                  |
| Cc:          | lifang@umn.edu, Han, Jeffrey <khan@nybc.org>, Du, Lanying<br/><ldu@nybc.org>, Mathis, Kenneth <kmathis@nybc.org>, Ross, Deborah<br/><dross2@nybc.org>, Anne Mockovak <a-mock@umn.edu></a-mock@umn.edu></dross2@nybc.org></kmathis@nybc.org></ldu@nybc.org></khan@nybc.org> |
| Sent:        | July 14, 2020 1:21:43 PM CDT                                                                                                                                                                                                                                               |
| Received:    | July 14, 2020 1:21:59 PM CDT                                                                                                                                                                                                                                               |
| Attachments: | R01-nanobody-budget-justification 7-14-20.doc, Fang NYBC Prime NIH<br>Budget_7-14-20.xlsx                                                                                                                                                                                  |

Hi Crystal,

See attached for the updated budget materials. Since the start date was moved forward our F&A rate needed to be updated. That is the only change.

Thanks, Lesley

On Tue, Jul 14, 2020 at 8:54 AM Ng, Crystal <<u>CNg@nybc.org</u>> wrote:

Good morning Lesley,

Thank you for the Attachment 3B, we will send you the NOA once we get the agreement put together

Best,

From: Lesley Schmidt Sindberg <<u>schm1421@umn.edu</u>> Sent: Monday, July 13, 2020 5:44 PM To: Ng, Crystal <<u>CNg@nybc.org</u>> Cc: <u>lifang@umn.edu</u>; Han, Jeffrey <<u>KHan@nybc.org</u>>; Du, Lanying <<u>LDu@nybc.org</u>>; Mathis, Kenneth <<u>KMathis@nybc.org</u>>; Ross, Deborah <<u>DRoss2@nybc.org</u>>; Anne Mockovak <<u>a-mock@umn.edu</u>> Subject: Re: 1R01AI157975-01 - Year 1 Subaward

Hi Crystal,

Here is the attachment 3B. We will work on the budget and be in touch. Can you please send the NOA?

Thanks,

Lesley

Lesley Schmidt Sindberg, MPH Administrative Director | <u>Department of Veterinary & Biomedical Sciences</u> College of Veterinary Medicine | University of Minnesota schm1421@umn.edu |

Preparing a research proposal? Please submit an Intent to Submit form.

On Mon, Jul 13, 2020 at 4:04 PM Ng, Crystal <<u>CNg@nybc.org</u>> wrote:

Good evening all,

University of Minnesota's budget for Year 1 of Grant #: 1R01AI157975, titled, "Novel nanobodies to prevent and treat SARS-CoV-2 and other pathogenic human coronaviruses" is **\$308,000 Total Cost**.

Please send back the following documents by **Friday**, **July 17<sup>th</sup>**, I've attached the original budget and budget justification for your reference:

- Budget
- Budget Justification
- Attachment 3B

Please also see the attached Statement of Work and confirm whether there are any further changes

Thank you, please let me know if you have any further questions

Best,

Crystal Ng

Financial Grants Analyst | New York Blood Center

Phone: 212.570.3150

Website: www.nybloodcenter.org

LIFESAVING INNOVATION SINCE 1964



#### Donate Blood | Volunteer | Support NYBC

This email transmission and any documents, files or previous email messages attached to it may contain information that is confidential or legally privileged. If you are not the intended recipient or a person responsible for delivering this transmission to the intended recipient, you are hereby notified that you must not read this transmission and that any disclosure, copying, printing, distribution or use of this transmission is strictly prohibited. If you have received this transmission in error, please immediately notify the sender by telephone or return email and delete the original transmission and its attachments without reading or saving in any manner.

### 1. R01-nanobody-budget-justification 7-14-20.doc

| Туре: | application/vnd.ms-word |
|-------|-------------------------|
| Size: | 28 KB (29,184 bytes)    |

### 2. Fang NYBC Prime NIH Budget\_7-14-20.xlsx

| Туре: | application/vnd.openxmlformats-officedocument.spreadsheetml.sheet |
|-------|-------------------------------------------------------------------|
| Size: | 104 KB (107,191 bytes)                                            |

### **University of Minnesota Budget Justification**

### **Personnel Justification**

Fang Li, PhD, Co-Principal Investigator (1.2 calendar months), 10% effort, will be responsible for laboratory management and supervision of the projects, including experimental design, execution, data analysis, and write-up.

Aaron LeBeau, PhD, Co-Investigator (0.24 calendar months), 2% effort, will facilitate laboratory management and supervision of the projects, including experimental design, execution, data analysis, and write-up.

One Postdoctoral Scientist (To be named) (9.00 calendar months), 75% effort, will be responsible for conducting experiments on (1) construction and preparation of coronavirus spike proteins (from SARS-CoV-2, SARS-CoV, and MERS-CoV), (2) screening of camelid phage nanobody libraries targeting coronavirus spike proteins, (3) optimization of selected nanobodies using phage display to increase nanobody/antigen binding affinity, (4) characterization and purification of the selected nanobodies, and (5) determination of the structures of coronavirus spike proteins complexed with nanobodies.

Research assistant (To be named) (6.00 calendar months), 50% effort, will facilitate experiments on (1) construction and preparation of coronavirus spike proteins (from SARS-CoV-2, SARS-CoV, and MERS-CoV), (2) screening of camelid phage nanobody libraries targeting coronavirus spike proteins, (3) optimization of selected nanobodies using phage display to increase nanobody/antigen binding affinity, (4) characterization and purification of the selected nanobodies, and (5) determination of the structures of coronavirus spike proteins complexed with nanobodies.

### **Research Supplies Justification**

Research supplies will include reagents for molecular biology, cell culture, protein purification, protein biochemistry, protein crystallization, and electron microscopy. More specifically, research supplies will include cloning enzymes, restriction enzymes, plasmid purification kits, DNA retraction kits, insect cells, insect cell culture media, mammalian cells, mammalian cell culture media, protein purification columns, crystallization kits and plates, crystal freezing tools, electron microscopic grids and tools, Biacore chips, AlphaScreen beads and plates, and pseudovirus assay reagents.

Year 1 = \$91,536 Year 2 = \$91,536 Year 3 = \$91,536 Year 4 = \$51,536 Year 5 = \$51,536

### Publication

On average two publications will be expected per year. \$2,000/year

### **Equipment maintenance**

Purchase of service contracts for equipments such as AKTA purification system, centrifuges, ultracentrifuges, and insect cell shaker/incubators. \$1000/year

### **Indirect Costs**

The University of Minnesota has a negotiated rate of 54% MTDC through 7/2021 and 55% MTDC effective thereafter. Indirect costs requested equal \$504,000.

# FOR NIH DETAILED BUDGET Does not include 2% increase

| Start: 9/01/2020<br>End: 8/31/2025                                               |        |              | Li 120<br>LeBeau 80<br>200<br>YEAR 1<br>020 – 06/30/2 |                               |        | 07/09/2 | Li 120<br>LeBeau 80<br>200<br>YEAR 2<br>021 – 06/30/2 |                               |        | 07/09/2 | Li 120<br>LeBeau 80<br>200<br>YEAR 3<br>022 - 06/30/2 |                               |        | 07/09/20 | Li 120<br>LeBeau 40<br>160<br>YEAR 4<br>023 - 06/30/2 | ]                            |        | 07/09/2 | Li 120<br>LeBeau 40<br>160<br>YEAR 5<br>024 - 06/30/2 |                              | TOTAL           |
|----------------------------------------------------------------------------------|--------|--------------|-------------------------------------------------------|-------------------------------|--------|---------|-------------------------------------------------------|-------------------------------|--------|---------|-------------------------------------------------------|-------------------------------|--------|----------|-------------------------------------------------------|------------------------------|--------|---------|-------------------------------------------------------|------------------------------|-----------------|
| A. KEY/SR PERSON                                                                 | Effort | Cal Mo       | Base Sal                                              | Amount                        | Effort | Cal Mo  | Base Sal                                              | Amount                        | Effort | Cal Mo  | Base Sal                                              | Amount                        | Effort | Cal Mo   | Base Sal                                              | Amount                       | Effort | Cal Mo  | Base Sal                                              | Amount                       |                 |
| Dr. Fang Li, Co-Pl Academic                                                      | 7%     | 0.63         | \$138,690                                             | \$9,708                       | 7%     | 0.63    | \$138,690                                             | \$9,708                       | 7%     | 0.63    | \$138,690                                             | \$9,708                       | 7%     | 0.63     | \$138,690                                             | \$9,708                      | 7%     | 0.63    | \$138,690                                             | \$9,708                      | \$48,540        |
| Dr. Fang Li, Co-Pl Summer                                                        | 20%    | 0.60         | \$46,230                                              | \$9,246                       | 20%    | 0.60    | \$46,230                                              | \$9,246                       | 20%    | 0.60    | \$46,230                                              | \$9,246                       | 20%    | 0.60     | \$46,230                                              | \$9,246                      | 20%    | 0.60    | \$46,230                                              | \$9,246                      | \$46,230        |
| Dr. Aaron LeBeau, Co-I                                                           | 2%     | 0.24<br>0.00 | \$117,513                                             | \$2,350<br>\$0                | 2%     | 0.24    | \$117,513                                             | \$2,350<br>\$0                | 2%     | 0.24    | \$117,513                                             | \$2,350<br>\$0                | 2%     | 0.24     | \$117,513                                             | \$2,350<br>\$0               | 2%     | 0.24    | \$117,513                                             | \$2,350<br>\$0               | \$11,750<br>\$0 |
| Total Salary                                                                     |        | 0.00         |                                                       | \$0<br>\$21,304               |        | 0.00    |                                                       | \$0<br>\$21,304               |        | 0.00    |                                                       | \$0<br>\$21,304               |        | 0.00     |                                                       | \$0<br>\$21,304              |        | 0.00    |                                                       | \$0<br>\$21,304              | \$106,520       |
| FRINGE                                                                           |        |              | Rate                                                  |                               |        |         | Rate                                                  |                               |        |         | Rate                                                  |                               |        |          | Rate                                                  |                              |        |         | Rate                                                  |                              |                 |
| Dr. Fang Li, Co-PI Academic                                                      |        |              | 36.00%                                                | \$3,495                       |        |         | 36.00%                                                | \$3,495                       |        |         | 36.00%                                                | \$3,495                       |        |          | 36.00%                                                | \$3,495                      |        |         | 36.00%                                                | \$3,495                      | \$17,475        |
| Dr. Fang Li, Co-Pl Summer                                                        |        |              | 36.00%                                                | \$3,329                       |        |         | 36.00%                                                | \$3,329                       |        |         | 36.00%                                                | \$3,329                       |        |          | 36.00%                                                | \$3,329                      |        |         | 36.00%                                                | \$3,329                      | \$16,645        |
| Dr. Aaron LeBeau, Co-I                                                           |        |              | 36.00%                                                | \$846                         |        |         | 36.00%                                                | \$846                         |        |         | 36.00%                                                | \$846                         |        |          | 36.00%                                                | \$846                        |        |         | 36.00%                                                | \$846                        | \$4,230         |
| Total Fringe                                                                     |        |              |                                                       | \$7,670                       |        |         |                                                       | \$7,670                       |        |         |                                                       | \$7,670                       |        |          |                                                       | \$7,670                      |        |         |                                                       | \$7,670                      | \$0<br>\$38,350 |
|                                                                                  |        |              |                                                       |                               |        |         |                                                       |                               |        |         |                                                       |                               |        |          |                                                       |                              |        |         |                                                       |                              |                 |
| TOTAL KEY/SR PERSONNEL                                                           |        |              |                                                       | \$28,974                      |        |         |                                                       | \$28,974                      |        |         |                                                       | \$28,974                      |        |          |                                                       | \$28,974                     |        |         |                                                       | \$28,974                     | \$144,870       |
| B. OTHER PERSONNEL                                                               |        | Cal Mo       | Base Sal                                              | Amount                        |        | Cal Mo  | Base Sal                                              | Amount                        |        | Cal Mo  | Base Sal                                              | Amount                        | Effort |          | Base Sal                                              | Amount                       |        | Cal Mo  | Base Sal                                              | Amount                       |                 |
| TBN, Post Doc                                                                    | 75%    | 9.00         | \$50,000                                              | \$37,500                      | 75%    | 9.00    | \$50,000                                              | \$37,500                      | 75%    | 9.00    | \$50,000                                              | \$37,500                      | 75%    | 9.00     | \$50,000                                              | \$37,500                     | 75%    | 9.00    | \$50,000                                              | \$37,500                     | \$187,500       |
| TBN, Technician - Researcher 2                                                   | 50%    | 6.00         | \$43,054                                              | \$21,527                      | 50%    | 6.00    | \$43,054                                              | \$21,527                      | 50%    | 6.00    | \$43,054                                              | \$21,527                      | 50%    | 6.00     | \$43,054                                              | \$21,527                     | 50%    | 6.00    | \$43,054                                              | \$21,527                     | \$107,635       |
| Total Salary                                                                     |        |              |                                                       | \$59,027                      |        |         |                                                       | \$59,027                      |        |         |                                                       | \$59,027                      |        |          |                                                       | \$59,027                     |        |         |                                                       | \$59,027                     | \$295,135       |
| FRINGE                                                                           |        |              | Rate                                                  |                               |        |         | Rate                                                  |                               |        |         | Rate                                                  |                               |        |          | Rate                                                  |                              |        |         | Rate                                                  |                              |                 |
| TBN, Post Doc                                                                    |        |              | 24.30%                                                | \$9,113                       |        |         | 24.30%                                                | \$9,113                       |        |         | 24.30%                                                | \$9,113                       |        |          | 24.30%                                                | \$9,113                      |        |         | 24.30%                                                | \$9,113                      | \$45,565        |
| TBN, Technician - Researcher 2                                                   |        |              | 29.50%                                                | \$6,350                       |        |         | 29.50%                                                | \$6,350                       |        |         | 29.50%                                                | \$6,350                       |        |          | 29.50%                                                | \$6,350                      |        |         | 29.50%                                                | \$6,350                      | \$31,750        |
| Total Fringe                                                                     |        |              |                                                       | \$15,463                      |        |         |                                                       | \$15,463                      |        |         |                                                       | \$15,463                      |        |          |                                                       | \$15,463                     |        |         |                                                       | \$15,463                     | \$77,315        |
| TOTAL OTHER PERSONNEL                                                            |        |              |                                                       | \$74,490                      |        |         |                                                       | \$74,490                      |        |         |                                                       | \$74,490                      |        |          |                                                       | \$74,490                     |        |         |                                                       | \$74,490                     | \$372,450       |
| C. EQUIPMENT (Exceeding \$5,000)                                                 |        |              |                                                       |                               |        |         |                                                       |                               |        |         |                                                       |                               |        |          |                                                       |                              |        |         |                                                       |                              |                 |
| Equipment Item #1                                                                |        |              |                                                       | \$0                           |        |         |                                                       | \$0                           |        |         |                                                       | \$0                           |        |          |                                                       | \$0                          |        |         |                                                       | \$0                          | \$0             |
| Equipment Item #2                                                                |        |              |                                                       | \$0                           |        |         |                                                       | \$0                           |        |         |                                                       | \$0                           |        |          |                                                       | \$0                          |        |         |                                                       | \$0                          | \$0             |
| Total Equipment                                                                  |        |              |                                                       | \$0                           |        |         |                                                       | \$0                           |        |         |                                                       | \$0                           |        |          |                                                       | \$0                          |        |         |                                                       | \$0                          | \$0             |
| D. TRAVEL<br>Domestic Travel Costs                                               |        |              |                                                       | \$2,000                       |        |         |                                                       | \$2,000                       |        |         |                                                       | \$2,000                       |        |          |                                                       | \$2,000                      |        |         |                                                       | \$2,000                      | \$10,000        |
| International Travel Costs                                                       |        |              |                                                       | \$2,000                       |        |         |                                                       | \$2,000                       |        |         |                                                       | \$2,000<br>\$0                |        |          |                                                       | \$2,000                      |        |         |                                                       | \$2,000                      | \$10,000        |
| Total Travel                                                                     |        |              |                                                       | \$2,000                       |        |         |                                                       | \$2,000                       |        |         |                                                       | \$2,000                       |        |          |                                                       | \$2,000                      |        |         |                                                       | \$2,000                      | \$10,000        |
| E. PARTICIPANTS/TRAINEE SUPPORT COSTS                                            |        |              |                                                       |                               |        |         |                                                       |                               |        |         |                                                       |                               |        |          |                                                       |                              |        |         |                                                       |                              |                 |
| 1. Tuition/Fees/Health Insurance                                                 |        |              |                                                       | \$0                           |        |         |                                                       | \$0                           |        |         |                                                       | \$0                           |        |          |                                                       | \$0                          |        |         |                                                       | \$0                          | \$0             |
| 2. Stipends                                                                      |        |              |                                                       | \$0                           |        |         |                                                       | \$0                           |        |         |                                                       | \$0                           |        |          |                                                       | \$0                          |        |         |                                                       | \$0                          | \$0             |
| 3. Travel                                                                        |        |              |                                                       | \$0                           |        |         |                                                       | \$0                           |        |         |                                                       | \$0                           |        |          |                                                       | \$0                          |        |         |                                                       | \$0                          | \$0             |
| 4. Subsistence<br>5. Other: (List here)                                          |        |              |                                                       | \$0<br>\$0                    |        |         |                                                       | \$0<br>\$0                    |        |         |                                                       | \$0<br>\$0                    |        |          |                                                       | \$0<br>\$0                   |        |         |                                                       | \$0<br>\$0                   | \$0<br>\$0      |
| # of Participants/Trainees                                                       | 0      | 1            |                                                       | \$0<br>\$0                    |        |         |                                                       | \$0<br>\$0                    |        |         |                                                       | \$0<br>\$0                    |        |          |                                                       | \$0<br>\$0                   |        |         |                                                       | \$0<br>\$0                   | \$0<br>\$0      |
| Total Participants/Trainee Costs                                                 |        | J            |                                                       | \$0                           |        |         |                                                       | \$0                           |        |         |                                                       | \$0                           |        |          |                                                       | \$0<br>\$0                   |        |         |                                                       | \$0<br>\$0                   | \$0<br>\$0      |
| F. OTHER DIRECT COSTS                                                            |        |              |                                                       |                               |        |         |                                                       |                               |        |         |                                                       |                               |        |          |                                                       |                              |        |         |                                                       |                              |                 |
| 1. Materials and Supplies                                                        |        |              |                                                       | \$91,536                      |        |         |                                                       | \$91,536                      |        |         |                                                       | \$91,536                      |        |          |                                                       | \$51,536                     |        |         |                                                       | \$51,536                     | \$377,680       |
| 2. Publication Costs                                                             |        |              |                                                       | \$2,000                       |        |         |                                                       | \$2,000                       |        |         |                                                       | \$2,000                       |        |          |                                                       | \$2,000                      |        |         |                                                       | \$2,000                      | \$10,000        |
| 3. Consultant Services                                                           |        |              |                                                       | \$0                           |        |         |                                                       | \$0                           |        |         |                                                       | \$0                           |        |          |                                                       | \$0                          |        |         |                                                       | \$0                          | \$0             |
| 4. ADP/Computer Services                                                         |        |              |                                                       | \$0<br>¢0                     |        |         |                                                       | \$0                           |        |         |                                                       | \$0                           |        |          |                                                       | \$0                          |        |         |                                                       | \$0<br>¢0                    | \$0             |
| 5. Subawards/Consortium/Contractual<br>6. Equipment or Facility Rental/User Fees |        |              |                                                       | \$0<br>\$0                    |        |         |                                                       | \$0<br>\$0                    |        |         |                                                       | \$0<br>\$0                    |        |          |                                                       | \$0<br>\$0                   |        |         |                                                       | \$0<br>\$0                   | \$0<br>\$0      |
| 7. Alterations and Renovations                                                   |        |              |                                                       | \$0<br>\$0                    |        |         |                                                       | \$0<br>\$0                    |        |         |                                                       | \$0<br>\$0                    |        |          |                                                       | \$U<br>\$0                   |        |         |                                                       | \$0<br>\$0                   | \$0<br>\$0      |
| 8. Equipment Maintenance                                                         |        |              |                                                       | \$1,000                       |        |         |                                                       | \$1,000                       |        |         |                                                       | \$1,000                       |        |          |                                                       | \$1,000                      |        |         |                                                       | \$1,000                      | \$5,000         |
| 9. (List)                                                                        |        |              |                                                       | \$0                           |        |         |                                                       | \$0                           |        |         |                                                       | \$0                           |        |          |                                                       | \$0                          |        |         |                                                       | \$0                          | \$0             |
| Total Other Direct Costs                                                         |        |              |                                                       | \$94,536                      |        |         |                                                       | \$94,536                      |        |         |                                                       | \$94,536                      |        |          |                                                       | \$54,536                     |        |         |                                                       | \$54,536                     | \$392,680       |
| TOTAL DIRECT COSTS                                                               |        |              |                                                       | \$200,000                     |        |         |                                                       | \$200,000                     |        |         |                                                       | \$200,000                     |        |          |                                                       | \$160,000                    |        |         |                                                       | \$160,000                    | \$920,000       |
| INDIRECT COSTS BASE*<br>INDIRECT COSTS (TDC)                                     |        |              | 54%                                                   | \$200,000<br><b>\$108,000</b> |        |         | 55%                                                   | \$200,000<br><b>\$110,000</b> |        |         | 55%                                                   | \$200,000<br><b>\$110,000</b> |        |          | 55%                                                   | \$160,000<br><b>\$88,000</b> |        |         | 55%                                                   | \$160,000<br><b>\$88,000</b> | \$504,000       |
| INDIRECT COST CHANGES!                                                           |        |              |                                                       |                               |        |         |                                                       |                               |        |         | 2370                                                  |                               |        |          |                                                       |                              |        |         |                                                       |                              |                 |
| TOTAL                                                                            |        |              |                                                       | \$308,000                     |        |         |                                                       | \$310,000                     |        |         |                                                       | \$310,000                     |        |          |                                                       | \$248,000                    |        |         |                                                       | \$248,000                    | \$1,424,000     |

|                      | Year | 1         |          |                      | Year 2 | 2 |          |          |                      | Year 3 |
|----------------------|------|-----------|----------|----------------------|--------|---|----------|----------|----------------------|--------|
| Item                 | QTY  | Cost      | Total    | Item                 | QTY    | ( | Cost     | Total    | ltem                 | QTY    |
| Lab Supplies for     |      |           |          | Lab Supplies for     |        |   |          |          | Lab Supplies for     |        |
| Aaron LeBeau         | 1    | \$75,206  | \$75,206 | Aaron LeBeau         | 1      | - | \$75,206 | \$75,206 | Aaron LeBeau         | 1      |
| Supplies for Fang Li | 1    | \$ 16,330 | \$16,330 | Supplies for Fang Li | 1      | - | \$16,33  | \$16,330 | Supplies for Fang Li | 1      |
|                      |      |           | \$0      |                      |        |   |          | \$0      |                      |        |
|                      |      |           | \$0      |                      |        |   |          | \$0      |                      |        |
|                      |      |           | \$0      |                      |        |   |          | \$0      |                      |        |
|                      |      |           | \$0      |                      |        |   |          | \$0      |                      |        |
|                      |      |           | \$0      |                      |        |   |          | \$0      |                      |        |
|                      |      |           | \$0      |                      |        |   |          | \$0      |                      |        |
|                      |      | Total     | \$91,536 |                      |        | 1 | Total    | \$91,536 |                      |        |

|          |          | Year 4               |     |          |          |                      | Year 5 |           |            |  |  |  |
|----------|----------|----------------------|-----|----------|----------|----------------------|--------|-----------|------------|--|--|--|
| Cost     | Total    | Item                 | QTY | Cost     | Total    | Item                 | QTY    | Cost      | Total      |  |  |  |
|          |          | Lab Supplies for     |     |          |          | Lab Supplies for     |        |           |            |  |  |  |
| \$75,206 | \$75,206 | Aaron LeBeau         | 1   | \$35,206 | \$35,206 | Aaron LeBeau         | 1      | \$35,206  | 5 \$35,206 |  |  |  |
| \$16,33  | \$16,330 | Supplies for Fang Li | 1   | \$16,33  | \$16,330 | Supplies for Fang Li | 1      | \$ 16,330 | \$16,330   |  |  |  |
|          | \$0      |                      |     |          | \$0      |                      |        |           | \$0        |  |  |  |
|          | \$0      |                      |     |          | \$0      |                      |        |           | \$0        |  |  |  |
|          | \$0      |                      |     |          | \$0      |                      |        |           | \$0        |  |  |  |
|          | \$0      |                      |     |          | \$0      |                      |        |           | \$0        |  |  |  |
|          | \$0      |                      |     |          | \$0      |                      |        |           | \$0        |  |  |  |
|          | \$0      |                      |     |          | \$0      |                      |        |           | \$0        |  |  |  |
| Total    | \$91,536 |                      |     | Total    | \$51,536 |                      |        | Total     | \$51,536   |  |  |  |

# **RE: UNC/ NY Blood Center/UMN Collaboration Vaccine Collaboration**

| From:     | Tang, Kathy <ktang@nybc.org></ktang@nybc.org>                                                                                                                                                                                                                                                                                                                                            |
|-----------|------------------------------------------------------------------------------------------------------------------------------------------------------------------------------------------------------------------------------------------------------------------------------------------------------------------------------------------------------------------------------------------|
| То:       | du>, Bartholomew, Kyle <kbartho@email.unc.edu></kbartho@email.unc.edu>                                                                                                                                                                                                                                                                                                                   |
| Cc:       | Kenneth Karanja <kara0108@umn.edu>, UNC Office of Tech Dev MTA<br/><mta@unc.edu>, Baric, Ralph S <rbaric@email.unc.edu>, Fang Li<br/><lifang@umn.edu>, Du, Lanying <ldu@nybc.org>, Glasky Bergman, Ph.D.,<br/>Michelle <michelle.glaskybergman@klgates.com></michelle.glaskybergman@klgates.com></ldu@nybc.org></lifang@umn.edu></rbaric@email.unc.edu></mta@unc.edu></kara0108@umn.edu> |
| Sent:     | July 20, 2020 6:35:57 PM CDT                                                                                                                                                                                                                                                                                                                                                             |
| Received: | July 20, 2020 6:36:01 PM CDT                                                                                                                                                                                                                                                                                                                                                             |
| Lanying,  |                                                                                                                                                                                                                                                                                                                                                                                          |

You are going to have to talk to the lawyer at NYBC about the MTA. I have no idea about this and what is needed.

### Kathy

### From:

Sent: Monday, July 6, 2020 4:05 PM

To: Bartholomew, Kyle <kbartho@email.unc.edu>

Cc: Kenneth Karanja <kara0108@umn.edu>; UNC Office of Tech Dev MTA <mta@unc.edu>; Baric, Ralph S <rbaric@email.unc.edu>; Fang Li <lifang@umn.edu>; Du, Lanying <LDu@nybc.org>; Tang, Kathy <KTang@nybc.org>; Glasky Bergman, Ph.D., Michelle <michelle.glaskybergman@klgates.com> Subject: Re: UNC/ NY Blood Center/UMN Collaboration Vaccine Collaboration

Hi Kyle,

Thanks for the update. The immunized mice are at New York Blood Center now. I think the appropriate MTA can be arranged between UNC and NYBC. Kathy at NYBC copied here will facilitate the process.

Best,

On Mon, Jul 6, 2020 at 10:57 AM Bartholomew, Kyle <<u>kbartho@email.unc.edu</u>> wrote:

### Hi

I spoke with my investigators earlier today, and they are willing to participate in this project, and they will cover the cost of the challenge studies.

Given this, we should be able to get this project moving with a simple MTA. If the mice are coming from NY Blood Center, please have let them know to send UNC an MTA to review.

Best, Kyle

Kyle R. Bartholomew, Ph.D. Commercialization Manager

THE UNIVERSITY OF NORTH CAROLINA AT CHAPEL HILL INNOVATION, ENTREPRENEURSHIP AND ECONOMIC DEVELOPMENT – INNOVATE CAROLINA Office of Technology Commercialization Campus Box 4105 109 Church Street | Chapel Hill, NC 27516 T: 919.962.5921 | F: 919.962.0646 Email: kyle.bartholomew@unc.edu Follow and Connect: Twitter | Facebook | Instagram | LinkedIn | YouTube | Podcast Web: otc.unc.edu | innovate.unc.edu



# LIFESAVING INNOVATION SINCE 1964

# Donate Blood | Volunteer | Support NYBC

This email transmission and any documents, files or previous email messages attached to it may contain information that is confidential or legally privileged. If you are not the intended recipient or a person responsible for delivering this transmission to the intended recipient, you are hereby notified that you must not read this transmission and that any disclosure, copying, printing, distribution or use of this transmission is strictly prohibited. If you have received this transmission in error, please immediately notify the sender by telephone or return email and delete the original transmission and its attachments without reading or saving in any manner.

# RE: 1R01AI157975-01 - Year 1 Subaward

| From:        | Ng, Crystal <cng@nybc.org></cng@nybc.org>                                                                                                                                                             |
|--------------|-------------------------------------------------------------------------------------------------------------------------------------------------------------------------------------------------------|
| То:          | Lesley Schmidt Sindberg <schm1421@umn.edu>, carls234@umn.edu,<br/>npilman@umn.edu, Anne Mockovak <a-mock@umn.edu>, lifang@umn.edu</a-mock@umn.edu></schm1421@umn.edu>                                 |
| Cc:          | Han, Jeffrey <khan@nybc.org>, Du, Lanying <ldu@nybc.org>, Mathis,<br/>Kenneth <kmathis@nybc.org>, Ross, Deborah <dross2@nybc.org></dross2@nybc.org></kmathis@nybc.org></ldu@nybc.org></khan@nybc.org> |
| Sent:        | August 5, 2020 2:22:20 PM CDT                                                                                                                                                                         |
| Received:    | August 5, 2020 2:22:35 PM CDT                                                                                                                                                                         |
| Attachments: | Du_Minnesota_R01A1I57975_PO_NYB1017234.pdf,<br>Du_Minnesota_R01AI157975_Agreement FE.pdf                                                                                                              |

Good afternoon all,

Please see attached fully executed agreement and Purchase Order.

To expedite your payment process, please reference PO# NYB1017234 on the invoice.

Also note that we've changed our email address for all subaward invoices to: OSPSubcontracts@nybc.org

Thank you

Best, Crystal Ng Financial Grants Analyst | New York Blood Center, Inc. Phone: 212.570.3150 Website: <u>www.nybloodcenter.org</u>

From: Lesley Schmidt Sindberg <schm1421@umn.edu>
Sent: Tuesday, July 14, 2020 2:22 PM
To: Ng, Crystal <CNg@nybc.org>
Cc: lifang@umn.edu; Han, Jeffrey <KHan@nybc.org>; Du, Lanying <LDu@nybc.org>; Mathis, Kenneth
<KMathis@nybc.org>; Ross, Deborah <DRoss2@nybc.org>; Anne Mockovak <a-mock@umn.edu>
Subject: Re: 1R01Al157975-01 - Year 1 Subaward

Hi Crystal,

See attached for the updated budget materials. Since the start date was moved forward our F&A rate needed to be updated. That is the only change.

Thanks, Lesley

On Tue, Jul 14, 2020 at 8:54 AM Ng, Crystal <<u>CNg@nybc.org</u>> wrote:

Good morning Lesley,

Thank you for the Attachment 3B, we will send you the NOA once we get the agreement put together

Best,

To: Ng, Crystal <<u>CNg@nybc.org</u>> Cc: <u>lifang@umn.edu</u>; Han, Jeffrey <<u>KHan@nybc.org</u>>; Du, Lanying <<u>LDu@nybc.org</u>>; Mathis, Kenneth <<u>KMathis@nybc.org</u>>; Ross, Deborah <<u>DRoss2@nybc.org</u>>; Anne Mockovak <<u>a-mock@umn.edu</u>> Subject: Re: 1R01AI157975-01 - Year 1 Subaward

Hi Crystal,

Here is the attachment 3B. We will work on the budget and be in touch. Can you please send the NOA?

Thanks,

Lesley

Lesley Schmidt Sindberg, MPH Administrative Director | <u>Department of Veterinary & Biomedical Sciences</u> College of Veterinary Medicine | University of Minnesota <u>schm1421@umn.edu</u> |

Preparing a research proposal? Please submit an Intent to Submit form.

On Mon, Jul 13, 2020 at 4:04 PM Ng, Crystal <<u>CNg@nybc.org</u>> wrote:

Good evening all,

University of Minnesota's budget for Year 1 of Grant #: 1R01Al157975, titled, "Novel nanobodies to prevent and treat SARS-CoV-2 and other pathogenic human coronaviruses" is **\$308,000 Total Cost.** 

Please send back the following documents by **Friday**, **July 17**<sup>th</sup>, I've attached the original budget and budget justification for your reference:

- Budget
- Budget Justification
- Attachment 3B

Please also see the attached Statement of Work and confirm whether there are any further changes

Thank you, please let me know if you have any further questions

Best, Crystal Ng Financial Grants Analyst | New York Blood Center Phone: 212.570.3150 Website: www.nybloodcenter.org

# LIFESAVING INNOVATION SINCE 1964

### Donate Blood | Volunteer | Support NYBC

This email transmission and any documents, files or previous email messages attached to it may contain information that is confidential or legally privileged. If you are not the intended recipient or a person responsible for delivering this transmission to the intended recipient, you are hereby notified that you must not read this transmission and that any disclosure, copying, printing, distribution or use of this transmission is strictly prohibited. If you have received this transmission in error, please immediately notify the sender by telephone or return email and delete the original transmission and its attachments without reading or saving in any manner.

### 1. Du\_Minnesota\_R01A1I57975\_PO\_NYB1017234.pdf

| Туре: | application/pdf      |
|-------|----------------------|
| Size: | 63 KB (64,679 bytes) |

# 2. Du\_Minnesota\_R01AI157975\_Agreement FE.pdf

| Туре: | application/pdf        |
|-------|------------------------|
| Size: | 3 MB (3,781,715 bytes) |

| NYB1017234     | Order             |
|----------------|-------------------|
| 22-JUL-2020    | Order Date        |
| 0              | Change Order      |
| 22-JUL-2020    | Change Order Date |
|                |                   |
| 0              | Revision          |
| 308,000.00 USD | Ordered           |
| 308,000.00 USD |                   |

| Sold To | New York Blood Center<br>310 East 67 Street<br>New York,<br>NY 10065 | Supplier | REGENTS OF THE UNIVERSITY OF<br>MINNESOTA<br>NW 5957<br>PO BOX 1450<br>MINNEAPOLIS,<br>MN 554855957 |
|---------|----------------------------------------------------------------------|----------|-----------------------------------------------------------------------------------------------------|
| Bill To | New York Blood Center<br>EMAIL: <u>apinvoices@nybc.org</u>           | Ship To  | NEW YORK BLOOD CENTER, INC.<br>310 EAST 67TH STREET<br>NEW YORK,<br>NY 10065<br>United States       |
|         | Notes USD = US Dollar                                                |          |                                                                                                     |

| Customer Account Number                                                                                                                                                                            | Supplier Number 12275                                                             | Payment Terms<br>Net 30        | Freight Term                                                             | is FOB                                                              | Shipping Method                                                                          |
|----------------------------------------------------------------------------------------------------------------------------------------------------------------------------------------------------|-----------------------------------------------------------------------------------|--------------------------------|--------------------------------------------------------------------------|---------------------------------------------------------------------|------------------------------------------------------------------------------------------|
| confirm To                                                                                                                                                                                         |                                                                                   |                                | De                                                                       | liver To Conta                                                      | act                                                                                      |
| aul Rivera                                                                                                                                                                                         |                                                                                   |                                |                                                                          | borah Ross<br>mail <b>DRoss2</b> @                                  | ิ⊉nybc.org                                                                               |
| Line Item                                                                                                                                                                                          |                                                                                   | Price                          | Quantity                                                                 | UOM                                                                 | Ordered Taxable                                                                          |
| 1 Subcontract. Regents of<br>University of Minnesota,<br>Fang Li and New York E<br>Center, Inc., Dr. Lanying<br>Grant: 1R01AI157975-0<br>Period:07.09.2020 to<br>06.30.2021. NYBC#: VIN<br>NIH689. | Dr.<br>Blood<br>Du.<br>1.                                                         | 308,000.00                     |                                                                          |                                                                     | 308,000.00                                                                               |
|                                                                                                                                                                                                    | entitled "Novel na<br>coronaviruses". [<br>Lanying Du. Perf<br>is \$308,000.00 wh | or. Fang Li of Univers         | nd treat SARS-(<br>ty of Minnesota<br>9/2020 through 6<br>cost. Vouchers | CoV-2 and oth<br>will collaborat<br>5/30/2021. Th<br>are to be subl | ner pathogenic human<br>te with NYBC's Dr.<br>ne total cost authorized<br>mitted monthly |
|                                                                                                                                                                                                    |                                                                                   |                                |                                                                          |                                                                     | CICES Whybe.org.                                                                         |
|                                                                                                                                                                                                    | Pro                                                                               | omised                         |                                                                          |                                                                     | OCES Enybelong.                                                                          |
|                                                                                                                                                                                                    |                                                                                   | omised<br>2/20                 |                                                                          |                                                                     | OICES Whybelong.                                                                         |
|                                                                                                                                                                                                    | 7/2<br>Re                                                                         |                                |                                                                          |                                                                     | OICES Whybelong.                                                                         |
| Requested and Promise                                                                                                                                                                              | 7/2<br>Re<br>7/2                                                                  | 2/20<br><b>quested</b><br>2/20 | the Ship-to Loc                                                          | ation.                                                              | OICES Whybelong.                                                                         |
| Requested and Promise                                                                                                                                                                              | 7/2<br>Re<br>7/2                                                                  | 2/20<br><b>quested</b><br>2/20 |                                                                          | ation.<br><b>e Total</b>                                            | 308,000.00                                                                               |

PLEASE NOTE: The Terms of Sale set forth at the conclusion hereof apply to this Purchase Order. If, for any reason, the face of this Purchase Order has been transmitted or otherwise supplied to you without the Terms of Sale, you are nonetheless charged with notice thereof and such Terms of Sale nonetheless apply to this Purchase Order. Please contact New York Blood Center at the Telephone number indicated to obtain a copy of such Terms of Sale.

15

Authorized Signature

#### TERMS OF SALE

NEW YORK BLOOD CENTER, INC. ("Buyer") hereby offers to purchase the goods, products, work and/or services specified on the face of this Purchase Order (such goods, products, work and/or services, collectively, the "Goods", and this Purchase Order, the "Order") from the person, firm or entity specified on the face of this Order ("Seller") on the specific terms and conditions set forth on the face hereof and the general provisions contained herein below.

1. Purchase Order. Buyer agrees to purchase the Goods only upon the terms and conditions set forth in this Order; acceptance of Buyer's offer to purchase the Goods is hereby expressly limited to the terms of this Order. Without limitation of the foregoing, Buyer hereby objects to any different and/or additional terms that Seller may heretofore have proposed and/or hereafter may propose with respect to this Order (in each case other than additional warranties of Seller) except as Buyer may expressly accept in writing. If this Order is issued pursuant to a master agreement between Seller and Buyer, the provisions of such master agreement shall apply to the Order but only to the extent so specified in such master agreement and such provisions do not contradict and are not inconsistent with this Order.

2. Acceptance Of Purchase Order. This Order is an offer to purchase, not an acceptance of any offer to sell. Such offer (and this Order) shall expire without liability unless Buyer has received written acceptance thereof by Seller within [five] ([5]) business days of the date of this Order (or within such shorter period of time as may be specified on the face of this Order). Acceptance is limited to the terms stated herein.

3. Cancellation. This Order may be cancelled at any time in part or in full prior to the acceptance by Buyer of any of the Goods, at no cost or obligation.

4. Packing And Marking. Seller shall securely and adequately pack the Goods (to the extent applicable, in conformance with Buyer's instructions and the requirements of the carrier). Seller shall separately number all packages or containers, showing the corresponding numbers on the invoices. An itemized packing slip bearing this Order number shall be placed in each package or container.

5. Risk Of Loss, Shipping. Unless otherwise specified on the face of this Order, the Goods shall be delivered to Buyer F.O.B. Buyer's facility at the address (and otherwise in accordance with the delivery instructions) specified on the face of this Order. Seller shall retain title to and risk of loss or damage to all Goods to be delivered hereunder until completion of delivery of the Goods to Buyer at such specified delivery point (at which time such title and risk of loss shall (subject to clause (4) of Section 2-401, and clauses (1) and (2) of Section 2-510, of the New York Uniform Commercial Code – Sales ("New York UCC")) pass to Buyer. Timely delivery of Goods is of the essence of this Order. If any Goods are not delivered by the delivery date specified on the face of this Order (or within a reasonable period of time if no such date is specified), Buyer may (without limiting any of its other rights or remedies) refuse to accept the Goods and cancel this Order. In the event this Order involves deliveries in installments, Seller's failure to deliver one installment at the time and place specified herein shall be deemed a breach with respect to the remaining installments. Acceptance of late deliveries shall not be deemed a waiver of Buyer's right to hold Seller liable for any loss or damage resulting therefrom, nor shall such acceptance act as a modification of Seller's obligation to make future deliveries in accordance with the delivery schedule. Buyer reserves the right to refuse acceptance of deliveries made (i) prior to the delivery date specified on the face of this Order, or (ii) other than during the regular business hours specified on the face of this Order.

6. Inspection And Acceptance Of Delivery. All Goods will be received subject to Buyer's right of inspection and testing, and acceptance or rejection, within a reasonable period of time (in any event, not less than three (3) business days) after delivery. Payment for Goods will not in any event constitute acceptance thereof. Buyer may reject any Goods which do not fully conform to this Order (including without limitation conformance to all warranties of Seller set forth in or otherwise applicable to this Order) or which are otherwise defective and may return such rejected Goods to Seller at Seller's risk and expense and, in addition to other rights, Buyer may charge Seller all expenses of unpacking, examining, repacking and reshipping such Goods. Seller shall not have the right to send any replacements for, or otherwise cure, rejected Goods unless approved in advance by Buyer in writing, but Seller shall promptly do so upon Buyer's request. No delay or failure to inspect or test or failure to discover any defect or non-conformance shall relieve Seller of any of its warranties set forth in or otherwise applicable to this Order calls for delivery in installments, Buyer's rights of rejection set forth under this Order, or otherwise provided under the New York UCC, shall apply in relation to each installment regardless of whether or not the non-conformity substantially impairs the value of such installment and regardless of whether or not the non-conformity substantially impairs the value of such installment and regardless of whether or not the non-conformity substantially impairs the value of such installment and regardless of whether or not the non-conformity substantially impairs the value of such installment and regardless of whether or not the non-conformity can be cured. Nothing in this Order limits Buyer's right under the New York UCC to revoke any acceptance of the Goods or any portion thereof.

7. Prices, Invoicing. Unless (and except only to the extent) otherwise provided on the face of this Order, the pricing for the Goods set forth on the face of this Order is a delivered, all-inclusive price and, without limitation of the foregoing, includes (i) any federal, state or local sales tax or other tax or duty which is imposed upon the sale, performance and/or delivery of the Goods to Buyer and (ii) all charges for packaging, storage, shipping and (to the extent applicable) insurance. A separate invoice shall be issued for each shipment. 8. Payment. Invoices must be emailed to apinvoices@nybc.org referencing the purchase order number. Seller will not invoice Buyer for any goods prior to delivery thereof (or, if later, the delivery date specified on the face of this order). Unless and to the extent otherwise specified on the face of this order, payment will be made in US dollars and payment will be due (subject to the other terms of this order) within 60 days (measured from the Invoice date to the date invoice is due (or Buyer otherwise makes payment). Alternatively, seller may choose to participate in NYBC's American Express Buyer Initiated Payments ("BIP") program for expedited invoice any ment will be approximate the BIP program. Seller should contact NYBC's Account Payable

invoice payment in 30 Days. For information on enrolling in the BIP program. Seller should contact NYBC's Account Payable Department at 212-699-5170

9. Certain Warranties. In addition to, and without limitation of, Seller's standard warranty and/or service guarantee and all express and/or implied warranties pursuant to the New York UCC (all of which cumulatively shall apply), Seller warrants that the Goods will be of good and merchantable quality and free from defect in material or workmanship, will conform strictly to any specifications, drawings and/or samples specified and/or furnished by Buyer and (to the extent including any work and/or services other than the furnishing of goods) will be performed in a professional and workmanlike manner and in accordance with good commercial practice; that to the extent not manufactured pursuant to specified designs furnished by Buyer, the Goods will be free from all defects in design and will properly serve their ordinary, and any specified, purpose; that all materials, components, parts and other items incorporated in the Goods are new and of suitable quality for their ordinary, and any specified, purpose. All of the warranties specified or mentioned above

in this paragraph shall survive delivery, inspection, acceptance and payment and shall inure to the benefit of Buyer and its successors and assigns.

10. Title Warranty. Seller warrants that it will convey to Buyer good and merchantable title to the Goods supplied hereunder, free and clear of all security interests, liens or encumbrances. Seller further warrants that the sale, use, modification and/or re-sale of the Goods furnished hereunder (other than those parts of the Goods supplied or designed by Buyer) will not infringe or contribute to infringement of any intellectual property (including without limitation patent, copyright, trademark or trade secret) or intellectual property rights of any third party.

11. Compliance With Law. Seller shall, in the performance of this Order, comply with, and Seller warrants and certifies that the Goods shall meet or exceed, have been or shall be manufactured and/or performed in accordance with, and otherwise comply with, all applicable federal and state statutes, rules, regulations, standards and orders, including without limitation federal and state wage and hour and employment discrimination laws, laws relating to prices and unfair competition (including without limitation the Robinson Patman Act), the Occupational Safety and Health Act of 1970, as amended ("OSHA"), Federal Child Labor Laws, 29 CFR part 470, the Equal Employment Opportunity Provisions of Executive Order 11246, as amended, Section 503 of the Rehabilitation Act of 1973, as amended, and the Vietnam Era Veterans Readjustment Assistance Act of 1974, as amended, 38 USC 4212 (formerly 2012). All electrical equipment and/or goods must have UL as well as OSHA approval. Seller will provide, when applicable, a list of product ingredients, a Hazardous Materials Data Sheet and/or drawings and specifications of the Goods. Prior to any delivery of the Goods, Seller will advise Buyer in writing (i) of any special hazards associated with handling, storage, and use of the Goods and (ii) if the Goods or any ingredient of the Goods appears on the U.S. Department of Labor's Carcinogen List or Hazardous Data Sheet. This contractor and subcontractor shall abide by the requirements of 41 CFR 60-300.5(a). This regulation prohibits discrimination against qualified protected veterans, and requires affirmative action by covered prime contractors and subcontractors to employ and advance in employment qualified protected veterans. Federal contractors are permitted to combine all of the Equal Opportunity (EO) clauses required by 41 CFR § 60-300.5(a), 41 CFR § 60-741.5(a), and 41 CFR § 60-1.4(a) into a single, consolidated "incorporation by reference" clause (must be in bold letters) as follows: This contractor and subcontractor shall abide by the requirements of 41 CFR §§ 60-1.4(a), 60-300.5(a) and 60-741.5(a). These regulations prohibit discrimination against gualified individuals based on their status as protected veterans or individuals with disabilities, and prohibit discrimination against all individuals based on their race, color, religion, sex, or national origin. Moreover, these regulations require that covered prime contractors and subcontractors take affirmative action to employ and advance in employment individuals without regard to race, color, religion, sex, national origin, protected veteran status or disability.

12. Indemnification. Seller shall indemnify, hold harmless and defend each of Buyer, Buyer's affiliated companies, and Buyer's and Buyer's affiliated companies' respective agents, servants, successors and assigns, against any and all claims, suits, losses, damages, liabilities, costs and expenses (including without limitation reasonable attorney's fees) incurred and/or suffered by any of them attributable (in whole or in part) to, or otherwise arising out of, (i) the purchase, and/or any use and/or consumption (by any such indemnitee and/or any third party), of the Goods (or any portion thereof) and/or the performance of any work and/or services included in the Goods and/or (ii) without limitation of clause (i), (x) any breach or violation by Seller of its representations, warranties or obligations under Paragraph 10 ("Title Warranty") or 11 ("Compliance With Law") hereof and/or (y) any Recall (as defined herein below).

13. Recall of Goods. "Recall" means any recall, market withdrawal, stock recovery, product correction and/or advisory safety communication, and/or any action similar to any of the foregoing, regarding any of the Goods that is announced, initiated, implemented, recommended or required by (directly or indirectly) Seller (or any of Seller's suppliers or subcontractors), any governmental agency or authority (including without limitation any court) or (acting in good faith) Buyer. Buyer will have the right to take such further action as it in good faith determines is necessary or appropriate in respect of any Recall that is announced, initiated, implemented, recommended or required by Seller or any governmental agency or authority (including without limitation any court). In the event a Recall is announced, initiated or implemented by Buyer, Seller shall fully cooperate and take all such steps as are reasonably requested by Buyer to implement the Recall in a timely and complete manner. Any and all action to be taken in connection with a Recall will be in accordance with all applicable federal and state laws and regulations. This paragraph is in addition to, and not in limitation of, Paragraph 12 ("Indemnification") hereof.

14. Insurance. Seller will provide at Buyer's request evidence of its liability insurance applicable to the Goods. Seller's liability insurance shall protect Buyer, to the extent permitted under applicable law, recognizing the indemnification agreement set forth in Paragraph 12 ("Indemnification") hereof.

15. Services on Buyer's Property. For work and/or services performed on Buyer's property pursuant to or in connection with this Order, Seller agrees to comply with Buyer's safety and insurance requirements (a copy of which will be made available on request to Seller).

16. General Provisions. Entire Agreement: This Order, together with all documents attached hereto or expressly incorporated herein, constitutes the final and entire agreement between the parties with respect to the subject matter hereof and may not be amended or supplemented except in a writing signed by the parties hereto, provided that this sentence does not limit or modify the provision set forth at "Remedies" below in this paragraph. Waivers: No party hereto shall be deemed to have waived any provision herein or right hereunder unless that party has executed a writing setting forth the item waived. Severability: To the fullest extent that it effectively may do so, each of Buyer and Seller hereby waives any provision of applicable law that otherwise would render any provision of this Order void, voidable or otherwise unenforceable to any extent. If (after giving effect to the preceding sentence) any provision of this Order shall be found to be unenforceable by a court or other competent body, this Order shall be interpreted as though that provision, to the extent that it is found to be unenforceable, were not contained herein. Relationship: The relationship between the parties shall be that of independent contractors, and nothing contained herein shall make either party the partner, joint venture, employee or agent of the other. Assignment; Delegation. Seller shall not (in whole or in part) assign this Order or delegate its performance hereunder without the prior written consent of Buyer, but this provision shall not restrict Seller in the procurement of component parts or materials. "Delivery" of Services: Unless the context does not permit such construction, all references herein to "delivery" of Goods means, with respect to any work and/or services (other than the furnishing of goods) comprising part of the "Goods", the completion of such work and/or services and certification of such completion to Buyer by Seller (and the words "deliver" and "delivered" shall be analogously construed). Setoffs: All claims for moneys due or to become due from Buyer shall be subject to deduction by Buyer for any setoff or counterclaim arising out of this or any other Buyer agreement with Seller, whether such setoff or counterclaim arose before or after any assignment by Seller. Venue: Any dispute arising out of or in connection with this Order will be finally resolved in (and only in) the Supreme Court of the State of New York, County of New York or County of Westchester, or the U.S. District Court for the Southern District of New York (and appellate courts from any of the foregoing). Each party (i) consents, for itself and its assets, to the jurisdiction

of such courts for the purpose of any proceeding pursuant to the preceding sentence, (ii) agrees that service of all writs, process and summonses in any such proceeding may (without limitation) be effected in the manner specified at "Remedies" below in this paragraph, and (iii) waives any objection or claim which it may now or hereafter have to the laying of venue of any such proceeding or that such proceeding has been brought in an inconvenient forum and agrees not to plead or claim either of the foregoing. Notices: Any notices required by this Order shall be given in a writing sent by hand (including without limitation by courier) or by certified or registered mail to the address set forth on the reverse side hereof and shall be effective on the earlier of the date of receipt or the seventh (7th) day after the mailing thereof. Without limitation, notice of cancellation, rejection or revocation of acceptance may be made telephonically, by facsimile transmission and/or by electronic mail if confirmed with a notice delivered in the manner specified in the preceding sentence. Remedies: Any term of this Order to the contrary notwithstanding, the representations, warranties, rights (including without limitation to all, and do in any way limit any of, the representations, warranties, rights and remedies afforded to Buyer under the law governing this Order (including without limitation the representations, warranties, rights and remedies with respect to this Order afforded to Buyer under the laws of the State of New York UCC). Governing Law: This Order shall be governed by and construed in accordance with the laws of the State of New York exclusive of its choice of law provisions (other than, if applicable, Section 5-1401 of the New York General Obligations Law). The United Nations Convention on Contracts for the International Sale of Goods will not apply to this Order.

| FDP Cost Reimbe                                                                                                                                                                                                                                                                                                                                                                                                                                                                                                                                                                                                                                                                                                                                                                         | ursement Subaward                                                                                                                                                                                                                                                             |  |  |  |  |  |  |
|-----------------------------------------------------------------------------------------------------------------------------------------------------------------------------------------------------------------------------------------------------------------------------------------------------------------------------------------------------------------------------------------------------------------------------------------------------------------------------------------------------------------------------------------------------------------------------------------------------------------------------------------------------------------------------------------------------------------------------------------------------------------------------------------|-------------------------------------------------------------------------------------------------------------------------------------------------------------------------------------------------------------------------------------------------------------------------------|--|--|--|--|--|--|
| Federal Awarding Agency: National Institutes of Health (NIH                                                                                                                                                                                                                                                                                                                                                                                                                                                                                                                                                                                                                                                                                                                             |                                                                                                                                                                                                                                                                               |  |  |  |  |  |  |
| Pass-Through Entity (PTE):                                                                                                                                                                                                                                                                                                                                                                                                                                                                                                                                                                                                                                                                                                                                                              | Subrecipient:                                                                                                                                                                                                                                                                 |  |  |  |  |  |  |
| New York Blood Center, Inc.                                                                                                                                                                                                                                                                                                                                                                                                                                                                                                                                                                                                                                                                                                                                                             | Regents of the University of Minnesota                                                                                                                                                                                                                                        |  |  |  |  |  |  |
| PTE PI: Lanying Du                                                                                                                                                                                                                                                                                                                                                                                                                                                                                                                                                                                                                                                                                                                                                                      | Sub PI: Fang Li                                                                                                                                                                                                                                                               |  |  |  |  |  |  |
| PTE Federal Award No: 1R01AI157975-01                                                                                                                                                                                                                                                                                                                                                                                                                                                                                                                                                                                                                                                                                                                                                   | Subaward No: VIM-NIH689                                                                                                                                                                                                                                                       |  |  |  |  |  |  |
| Project Title: Novel nanobodies to prevent and treat SARS-Co                                                                                                                                                                                                                                                                                                                                                                                                                                                                                                                                                                                                                                                                                                                            | /-2 and other pathogenic human coronaviruses                                                                                                                                                                                                                                  |  |  |  |  |  |  |
| Subaward Period of Performance (Budget Period):         Start:       07/09/2020         End:       06/30/2021                                                                                                                                                                                                                                                                                                                                                                                                                                                                                                                                                                                                                                                                           | Amount Funded This Action (USD): \$ 308,000.00                                                                                                                                                                                                                                |  |  |  |  |  |  |
| Estimated Project Period (if incrementally funded):Start:07/09/2020End:06/30/2025                                                                                                                                                                                                                                                                                                                                                                                                                                                                                                                                                                                                                                                                                                       | Incrementally Estimated Total (USD): \$308,000.00                                                                                                                                                                                                                             |  |  |  |  |  |  |
| Terms and                                                                                                                                                                                                                                                                                                                                                                                                                                                                                                                                                                                                                                                                                                                                                                               | Conditions                                                                                                                                                                                                                                                                    |  |  |  |  |  |  |
|                                                                                                                                                                                                                                                                                                                                                                                                                                                                                                                                                                                                                                                                                                                                                                                         | termined by 2 CFR 200.330), to Subrecipient. The Statement of Work<br>5. In its performance of Subaward work, Subrecipient shall be an                                                                                                                                        |  |  |  |  |  |  |
| <ol> <li>Subrecipient shall submit invoices not more often than monthly and not less frequently than quarterly for allowable costs incurred. Upon the receipt of proper invoices, the PTE agrees to process payments in accordance with this Subaward and 2 CFR 200.305. All invoices shall be submitted using Subrecipient's standard invoice, but at a minimum shall include current and cumulative costs (including cost sharing), breakdown by major cost category, Subaward number, and certification, as required in 2 CFR 200.415(a). Invoices that do not reference PTE Subaward number shall be returned to Subrecipient. Invoices and questions concerning invoice receipt or payments shall be directed to the party's Financial Contact, shown in Attachment 3A.</li> </ol> |                                                                                                                                                                                                                                                                               |  |  |  |  |  |  |
| 3. <u>A final statement of cumulative costs incurred, including co</u><br><u>Financial</u> Contact, as shown in Attachme<br>The final statement of costs shall constitute Subrecipient's                                                                                                                                                                                                                                                                                                                                                                                                                                                                                                                                                                                                | nt 3A, not later than 60 days after the Project Period end date.                                                                                                                                                                                                              |  |  |  |  |  |  |
| <ol> <li>All payments shall be considered provisional and are subje<br/>adjustment is necessary as a result of an adverse audit find</li> </ol>                                                                                                                                                                                                                                                                                                                                                                                                                                                                                                                                                                                                                                         | ct to adjustment within the total estimated cost in the event such<br>ling against the Subrecipient.                                                                                                                                                                          |  |  |  |  |  |  |
| <ol> <li>Matters concerning the technical performance of this Subar<br/>as shown in Attachments 3A and 3B. Technical reports are</li> </ol>                                                                                                                                                                                                                                                                                                                                                                                                                                                                                                                                                                                                                                             | ward shall be directed to the appropriate party's Principal Investigator required as shown in Attachment 4.                                                                                                                                                                   |  |  |  |  |  |  |
| any changes requiring prior approval, shall be directed to the                                                                                                                                                                                                                                                                                                                                                                                                                                                                                                                                                                                                                                                                                                                          | 3A and 3B. Any such change made to this Subaward requires the                                                                                                                                                                                                                 |  |  |  |  |  |  |
| 7. The PTE may issue non-substantive changes to the Period<br>modification shall be considered valid 14 days after receipt<br>Subrecipient's Authorized Official Contact, as show                                                                                                                                                                                                                                                                                                                                                                                                                                                                                                                                                                                                       |                                                                                                                                                                                                                                                                               |  |  |  |  |  |  |
| 8. Each party shall be responsible for its negligent acts or om or directors, to the extent allowed by law.                                                                                                                                                                                                                                                                                                                                                                                                                                                                                                                                                                                                                                                                             | issions and the negligent acts or omissions of its employees, officers,                                                                                                                                                                                                       |  |  |  |  |  |  |
|                                                                                                                                                                                                                                                                                                                                                                                                                                                                                                                                                                                                                                                                                                                                                                                         | e shall be directed to the Authorized Official y Subrecipient for termination costs as allowable under Uniform                                                                                                                                                                |  |  |  |  |  |  |
| that it will perform the Statement of Work in accordance will of the Federal Award, including the appropriate Research                                                                                                                                                                                                                                                                                                                                                                                                                                                                                                                                                                                                                                                                  | which are hereby incorporated by reference, Subrecipient certifies<br>the terms and conditions of this Subaward and the applicable terms<br>Ferms and Conditions ("RTCs") of the Federal Awarding Agency, as<br>they intend this Subaward to comply with all applicable laws, |  |  |  |  |  |  |
| By an Authorized Official of the PTE:                                                                                                                                                                                                                                                                                                                                                                                                                                                                                                                                                                                                                                                                                                                                                   | By an Authorized Official of the Subrecipient:                                                                                                                                                                                                                                |  |  |  |  |  |  |
| Keng Han (Jul 16, 2020 17:33 EDT)         07/13/2020                                                                                                                                                                                                                                                                                                                                                                                                                                                                                                                                                                                                                                                                                                                                    |                                                                                                                                                                                                                                                                               |  |  |  |  |  |  |
| Name: Keng (Jeffrey) Han Date                                                                                                                                                                                                                                                                                                                                                                                                                                                                                                                                                                                                                                                                                                                                                           | Name: Brett Carlson Date                                                                                                                                                                                                                                                      |  |  |  |  |  |  |
| Title: Director, Office of Sponsored Programs                                                                                                                                                                                                                                                                                                                                                                                                                                                                                                                                                                                                                                                                                                                                           | Title:   Sr. Grant & Contract Administrator                                                                                                                                                                                                                                   |  |  |  |  |  |  |

# FOR NIH DETAILED BUDGET Does not include 2% increase

| Start: 9/01/2020<br>End: 8/31/2025                                  | r          |          | Li 120<br>LeBeau 80<br>200 |                        |        |        | Li 120<br>LeBeau 80<br>200 |                        |        |        | Li 120<br>LeBeau 80<br>200 | )                      |            |        | Li 120<br>eBeau 40<br>160 |                        |           |        | Li 120<br>LeBeau 40<br>160 |                        |                         |
|---------------------------------------------------------------------|------------|----------|----------------------------|------------------------|--------|--------|----------------------------|------------------------|--------|--------|----------------------------|------------------------|------------|--------|---------------------------|------------------------|-----------|--------|----------------------------|------------------------|-------------------------|
|                                                                     |            | 07/09/20 | YEAR 1<br>020 - 06/30/2    | 021                    | 0      |        | EAR 2<br>1 - 06/30/2       | 022                    | 07     |        | YEAR 3<br>22 - 06/30/      | 2023                   | 0          |        | YEAR 4<br>23 – 06/30/     | 2024                   | 0         |        | YEAR 5<br>24 - 06/30/      | 2025                   | TOTAL                   |
| A. KEY/SR PERSON                                                    | Effort     | Cal Mo   | Base Sal                   | Amount                 | Effort | Cal Mo | Base Sal                   | Amount                 | Effort | Cal Mo | Base Sal                   | Amount                 | Effort     | Cal Mo | Base Sal                  | Amount                 | Effort    | Cal Mo | Base Sal                   | Amount                 |                         |
| Dr. Fang Li, Co-PI Academic                                         | 7%         | 0.63     | \$138,690                  | \$9,708                | 7%     | 0.63   | \$138,690                  | \$9,708                | 7%     | 0.63   | \$138,690                  | \$9,708                | 7%         | 0.63   | \$138,690                 | \$9,708                | 7%        | 0.63   | \$138,690                  | \$9,708                | \$48,540                |
| Dr. Fang Li, Co-PI Summer                                           | 20%        | 0.60     | \$46,230                   | \$9,246                | 20%    | 0.60   | \$46,230                   | \$9,246                | 20%    | 0.60   | \$46,230                   | \$9,246                | 20%        | 0.60   | \$46,230                  | \$9,246                | 20%       | 0.60   | \$46,230                   | \$9,246                | \$46,230                |
| Dr. Aaron LeBeau, Co-I                                              | 2%         | 0.24     | \$117,513                  | \$2,350                | 2%     | 0.24   | \$117,513                  | \$2,350                | 2%     | 0.24   | \$117,513                  | \$2,350                | 2%         | 0.24   | \$117,513                 | \$2,350                | 2%        | 0.24   | \$117,513                  | \$2,350                | \$11,750                |
| Total Salary                                                        |            | 0.00     |                            | \$0<br><b>\$21,304</b> |        | 0.00   |                            | \$0<br><b>\$21,304</b> |        | 0.00   |                            | \$0<br><b>\$21,304</b> |            | 0.00   |                           | \$0<br><b>\$21,304</b> |           | 0.00   |                            | \$0<br><b>\$21,304</b> | \$0<br><b>\$106,520</b> |
| FRINGE                                                              |            |          | Rate                       |                        |        |        | Rate                       |                        |        |        | Rate                       |                        |            |        | Rate                      |                        |           |        | Rate                       |                        |                         |
| Dr. Fang Li, Co-Pl Academic                                         |            |          | 36.00%                     | \$3,495                |        |        | 36.00%                     | \$3,495                |        |        | 36.00%                     | \$3,495                |            |        | 36.00%                    | \$3,495                |           |        | 36.00%                     | \$3,495                | \$17,475                |
| Dr. Fang Li, Co-Pl Summer                                           |            |          | 36.00%                     | \$3,329                |        |        | 36.00%                     | \$3,329                |        |        | 36.00%                     | \$3,329                |            |        | 36.00%                    | \$3,329                |           |        | 36.00%                     | \$3,329                | \$16,645                |
| Dr. Aaron LeBeau, Co-I                                              |            |          | 36.00%                     | \$846                  |        |        | 36.00%                     | \$846                  |        |        | 36.00%                     | \$846                  |            |        | 36.00%                    | \$846                  |           |        | 36.00%                     | \$846                  | \$4,230                 |
| Total Fringe                                                        |            |          |                            | \$7,670                |        |        |                            | \$7,670                |        |        |                            | \$7,670                |            |        |                           | \$7,670                |           |        |                            | \$7,670                | \$0<br>\$38,350         |
| TOTAL KEY/SR PERSONNEL                                              |            |          |                            | \$28,974               |        |        |                            | \$28,974               |        |        |                            | \$28,974               |            |        |                           | \$28,974               |           |        |                            | \$28,974               | \$144,870               |
| B. OTHER PERSONNEL                                                  |            | Cal Mo   | Base Sal                   | Amount                 | Effort | Cal Mo | Base Sal                   | Amount                 | -      | Cal Mo | Base Sal                   | Amount                 | T f f a st | Cal Mo | Base Sal                  | Amount                 | T ff a st | Cal Mo | Base Sal                   | Amount                 |                         |
| TBN, Post Doc                                                       | 75%        | 9.00     | \$50,000                   | \$37,500               | 25%    | 9.00   | \$50,000                   | \$37,500               | 25%    | 9.00   | \$50,000                   | \$37,500               | 75%        | 9.00   | \$50,000                  | \$37,500               | 25%       | 9.00   | \$50,000                   | \$37,500               | \$187,500               |
| TBN, Technician - Researcher 2                                      | 75%<br>50% | 6.00     | \$43,054                   | \$21,527               | 50%    | 6.00   | \$43,054                   | \$21,527               | 50%    | 6.00   | \$30,000<br>\$43,054       | \$21,527               | 50%        | 6.00   | \$43,054                  | \$21,527               | 50%       | 6.00   | \$43,054                   | \$21,527               | \$107,635               |
| Total Salary                                                        |            | 0.00     | 343,034                    | \$59,027               | 30%    | 0.00   | 343,034                    | \$59,027               | 50%    | 0.00   | 343,0 <u>3</u> 4           | \$59,027               | 50%        | 0.00   | 343,034                   | \$59,027               | 50%       | 0.00   | 343,034                    | \$59,027               | \$295,135               |
|                                                                     |            |          |                            |                        |        |        |                            |                        |        |        |                            |                        |            |        |                           |                        |           |        |                            |                        |                         |
| FRINGE                                                              |            |          | Rate                       |                        |        |        | Rate                       |                        |        |        | Rate                       |                        |            |        | Rate                      |                        |           |        | Rate                       |                        |                         |
| TBN, Post Doc                                                       |            |          | 24.30%                     | \$9,113                |        |        | 24.30%                     | \$9,113                |        |        | 24.30%                     | \$9,113                |            |        | 24.30%                    | \$9,113                |           |        | 24.30%                     | \$9,113                | \$45,565                |
| TBN, Technician - Researcher 2                                      |            |          | 29.50%                     | \$6,350                |        |        | 29.50%                     | \$6,350                |        |        | 29.50%                     | \$6,350                |            |        | 29.50%                    | \$6,350                |           |        | 29.50%                     | \$6,350                | \$31,750                |
| Total Fringe                                                        |            |          |                            | \$15,463               |        |        |                            | \$15,463               |        |        |                            | \$15,463               |            |        |                           | \$15,463               |           |        |                            | \$15,463               | \$77,315                |
| TOTAL OTHER PERSONNEL                                               |            |          |                            | \$74,490               |        |        |                            | \$74,490               |        |        |                            | \$74,490               |            |        |                           | \$74,490               |           |        |                            | \$74,490               | \$372,450               |
| C. EQUIPMENT (Exceeding \$5,000)                                    |            |          |                            |                        |        |        |                            |                        |        |        |                            |                        |            |        |                           |                        |           |        |                            |                        |                         |
| Equipment Item #1                                                   |            |          |                            | \$0                    |        |        |                            | \$0                    |        |        |                            | \$0                    |            |        |                           | \$0                    |           |        |                            | \$0                    | \$0                     |
| Equipment Item #2                                                   |            |          |                            | \$0                    |        |        |                            | \$0                    |        |        |                            | \$0                    |            |        |                           | \$0                    |           |        |                            | \$0                    | \$0                     |
| Total Equipment                                                     |            |          |                            | \$0                    |        |        |                            | \$0                    |        |        |                            | \$0                    |            |        |                           | \$0                    |           |        |                            | \$0                    | \$0                     |
| D. TRAVEL                                                           |            |          |                            |                        |        |        |                            |                        |        |        |                            |                        |            |        |                           |                        |           |        |                            |                        |                         |
| Domestic Travel Costs                                               |            |          |                            | \$2,000                |        |        |                            | \$2,000                |        |        |                            | \$2,000                |            |        |                           | \$2,000                |           |        |                            | \$2,000                | \$10,000                |
| International Travel Costs                                          |            |          |                            | \$0                    |        |        |                            | \$0                    |        |        |                            | \$0                    |            |        |                           | \$0                    |           |        |                            | \$0                    | \$0                     |
| Total Travel                                                        |            |          |                            | \$2,000                |        |        |                            | \$2,000                |        |        |                            | \$2,000                |            |        |                           | \$2,000                |           |        |                            | \$2,000                | \$10,000                |
|                                                                     | _          |          |                            |                        |        |        |                            |                        |        |        |                            |                        |            |        |                           |                        |           |        |                            |                        |                         |
| E. PARTICIPANTS/TRAINEE SUPPOR                                      | RT COST    | 5        |                            | \$0                    |        |        |                            | \$0                    |        |        |                            | \$0                    |            |        |                           | \$0                    |           |        |                            | ćo                     | \$0                     |
| <ol> <li>Tuition/Fees/Health Insurance</li> <li>Stipends</li> </ol> |            |          |                            | \$0<br>\$0             |        |        |                            | \$0<br>\$0             |        |        |                            | \$0<br>\$0             |            |        |                           | \$0<br>\$0             |           |        |                            | \$0<br>\$0             | \$0<br>\$0              |
| 2. Superios<br>3. Travel                                            |            |          |                            | \$0<br>\$0             |        |        |                            | \$0<br>\$0             |        |        |                            | \$0<br>\$0             |            |        |                           | \$0<br>\$0             |           |        |                            | \$0<br>\$0             | \$0<br>\$0              |
| 4. Subsistence                                                      |            |          |                            | \$0<br>\$0             |        |        |                            | \$0<br>\$0             |        |        |                            | \$0<br>\$0             |            |        |                           | \$0<br>\$0             |           |        |                            | \$0<br>\$0             | \$0<br>\$0              |
| 5. Other: (List here)                                               |            |          |                            | \$0<br>\$0             |        |        |                            | \$0<br>\$0             |        |        |                            | \$0<br>\$0             |            |        |                           | \$0<br>\$0             |           |        |                            | \$0<br>\$0             | \$0<br>\$0              |
| # of Participants/Trainees                                          | 0          |          |                            | \$0<br>\$0             |        |        |                            | \$0<br>\$0             |        |        |                            | \$0<br>\$0             |            |        |                           | \$0<br>\$0             |           |        |                            | \$0<br>\$0             | \$0<br>\$0              |
| Total Participants/Trainee Costs                                    |            |          |                            | \$0                    |        |        |                            | \$0                    |        |        |                            | \$0                    |            |        |                           | \$0                    |           |        |                            | \$0                    | \$0                     |
|                                                                     |            |          |                            |                        |        |        |                            |                        |        |        |                            |                        |            |        |                           |                        |           |        |                            |                        |                         |
| F. OTHER DIRECT COSTS                                               |            |          |                            |                        |        |        |                            |                        |        |        |                            |                        |            |        |                           |                        |           |        |                            |                        |                         |
| 1. Materials and Supplies                                           |            |          |                            | \$91,536               |        |        |                            | \$91,536               |        |        |                            | \$91,536               |            |        |                           | \$51,536               |           |        |                            | \$51,536               | \$377,680               |
| 2. Publication Costs                                                |            |          |                            | \$2,000                |        |        |                            | \$2,000                |        |        |                            | \$2,000                |            |        |                           | \$2,000                |           |        |                            | \$2,000                | \$10,000                |
| 3. Consultant Services                                              |            |          |                            | \$0                    |        |        |                            | \$0                    |        |        |                            | \$0                    |            |        |                           | \$0                    |           |        |                            | \$0                    | \$0                     |
| <ol><li>ADP/Computer Services</li></ol>                             |            |          |                            | \$0                    |        |        |                            | \$0                    |        |        |                            | \$0                    |            |        |                           | \$0                    |           |        |                            | \$0                    | \$0                     |
| 5. Subawards/Consortium/Contract                                    |            |          |                            | \$0                    |        |        |                            | \$0                    |        |        |                            | \$0                    |            |        |                           | \$0                    |           |        |                            | \$0                    | \$0                     |
| 6. Equipment or Facility Rental/Use                                 | r Fees     |          |                            | \$0                    |        |        |                            | \$0                    |        |        |                            | \$0                    |            |        |                           | \$0                    |           |        |                            | \$0                    | \$0                     |
| 7. Alterations and Renovations                                      |            |          |                            | \$0                    |        |        |                            | \$0                    |        |        |                            | \$0                    |            |        |                           | \$0                    |           |        |                            | \$0                    | \$0                     |
| 8. Equipment Maintenance                                            |            |          |                            | \$1,000                |        |        |                            | \$1,000                |        |        |                            | \$1,000                |            |        |                           | \$1,000                |           |        |                            | \$1,000                | \$5,000                 |
| 9. (List)<br>Total Other Direct Costs                               |            |          |                            | \$0<br><b>\$94,536</b> |        |        |                            | \$0<br><b>\$94,536</b> |        |        |                            | \$0<br><b>\$94,536</b> |            |        |                           | \$0<br><b>\$54,536</b> |           |        |                            | \$0<br><b>\$54,536</b> | \$0<br><b>\$392,680</b> |
|                                                                     |            |          |                            |                        |        |        |                            |                        |        |        |                            |                        |            |        |                           |                        |           |        |                            |                        |                         |
| TOTAL DIRECT COSTS                                                  |            |          |                            | \$200,000              |        |        |                            | \$200,000              |        |        |                            | \$200,000              |            |        |                           | \$160,000              |           |        |                            | \$160,000              | \$920,000               |
| INDIRECT COSTS BASE*                                                |            |          |                            | \$200,000              |        |        |                            | \$200,000              |        |        |                            | \$200,000              |            |        |                           | \$160,000              |           |        |                            | \$160,000              |                         |
| INDIRECT COSTS (TDC)<br>INDIRECT COST CHANGES                       |            |          | 54%                        | \$108,000              |        |        | 55%                        | \$110,000              |        |        | 55%                        | \$110,000              |            |        | 55%                       | \$88,000               |           |        | 55%                        | \$88,000               | \$504,000               |
| TOTAL                                                               |            |          |                            | \$308,000              |        |        |                            | \$310,000              |        |        |                            | \$310,000              |            |        |                           | \$248,000              |           |        |                            | \$248,000              | \$1,424,000             |
|                                                                     |            |          |                            |                        |        |        |                            |                        |        |        |                            |                        |            |        |                           |                        |           |        |                            |                        |                         |

### University of Minnesota Budget Justification

### **Personnel Justification**

Fang Li, PhD, Co-Principal Investigator (1.2 calendar months), 10% effort, will be responsible for laboratory management and supervision of the projects, including experimental design, execution, data analysis, and write-up.

Aaron LeBeau, PhD, Co-Investigator (0.24 calendar months), 2% effort, will facilitate laboratory management and supervision of the projects, including experimental design, execution, data analysis, and write-up.

One Postdoctoral Scientist (To be named) (9.00 calendar months), 75% effort, will be responsible for conducting experiments on (1) construction and preparation of coronavirus spike proteins (from SARS-CoV-2, SARS-CoV, and MERS-CoV), (2) screening of camelid phage nanobody libraries targeting coronavirus spike proteins, (3) optimization of selected nanobodies using phage display to increase nanobody/antigen binding affinity, (4) characterization and purification of the selected nanobodies, and (5) determination of the structures of coronavirus spike proteins complexed with nanobodies.

Research assistant (To be named) (6.00 calendar months), 50% effort, will facilitate experiments on (1) construction and preparation of coronavirus spike proteins (from SARS-CoV-2, SARS-CoV, and MERS-CoV), (2) screening of camelid phage nanobody libraries targeting coronavirus spike proteins, (3) optimization of selected nanobodies using phage display to increase nanobody/antigen binding affinity, (4) characterization and purification of the selected nanobodies, and (5) determination of the structures of coronavirus spike proteins complexed with nanobodies.

### **Research Supplies Justification**

Research supplies will include reagents for molecular biology, cell culture, protein purification, protein biochemistry, protein crystallization, and electron microscopy. More specifically, research supplies will include cloning enzymes, restriction enzymes, plasmid purification kits, DNA retraction kits, insect cells, insect cell culture media, mammalian cells, mammalian cell culture media, protein purification columns, crystallization kits and plates, crystal freezing tools, electron microscopic grids and tools, Biacore chips, AlphaScreen beads and plates, and pseudovirus assay reagents.

Year 1 = \$91,536 Year 2 = \$91,536 Year 3 = \$91,536 Year 4 = \$51,536 Year 5 = \$51,536

### **Publication**

On average two publications will be expected per year. \$2,000/year

### **Equipment maintenance**

Purchase of service contracts for equipments such as AKTA purification system, centrifuges, ultracentrifuges, and insect cell shaker/incubators. \$1000/year

### **Indirect Costs**

The University of Minnesota has a negotiated rate of 54% MTDC through 7/2021 and 55% MTDC effective thereafter. Indirect costs requested equal \$504,000.

### Statement of work – University of Minnesota

Dr. Fang Li, associate professor at the University of Minnesota, is a structural and molecular biologist. He studies how coronaviruses infect host cells and transmit among host species. His research has been one of the major driving forces in shaping up what we now know about receptor recognition and cell entry of coronaviruses. He has also developed structure-based strategies for viral vaccine designs and antibody developments. His research provides foundational knowledge for the field of coronaviruses.

Dr. Aaron LeBeau, assistant professor at the University of Minnesota, is an expert on developing novel antibody-based molecular imaging agents and targeted therapeutics for metastatic prostate cancer. His laboratory specializes in antibody phage display. This technique allows him to rapidly identify antibody fragments against cancer-associated antigens using his in-house human antibody libraries. He has also developed non-human single-domain antibody libraries from naïve camelids and nurse sharks.

In this R01 application, the University of Minnesota team will work on the following experiments related to the proposed studies:

(1) construction and preparation of coronavirus spike proteins (from SARS-CoV-2, SARS-CoV, and MERS-CoV), (2) screening of camelid phage nanobody libraries targeting coronavirus spike proteins, (3) optimization of selected nanobodies using phage display to increase nanobody/antigen binding affinity, (4) characterization and purification of the selected nanobodies, and (5) determination of the structures of coronavirus spike proteins complexed with nanobodies.

Subaward Number:

# ancos

VIM-NIH689

#### Certification Regarding Lobbying (2 CFR 200.450)

By signing this Subaward, the Subrecipient Authorized Official certifies, to the best of his/her knowledge and belief, that no Federal appropriated funds have been paid or will be paid, by or on behalf of the Subrecipient, to any person for influencing or attempting to influence an officer or employee of any agency, a Member of Congress, an officer or employee of Congress in connection with the awarding of any Federal contract, the making of any Federal grant, the making of any Federal loan, the entering into of any cooperative agreement, and the extension, continuation, renewal, amendment, or modification of any Federal contract, grant, loan, or cooperative agreement in accordance with 2 CFR 200.450.

If any funds other than Federal appropriated funds have been paid or will be paid to any person for influencing or intending to influence an officer or employee of any agency, a Member of Congress, an officer or employee of Congress, or an employee of a Member of Congress in connection with this Federal contract, grant, loan, or cooperative agreement, the Subrecipient shall complete and submit Standard Form -LLL, "Disclosure Form to Report Lobbying," to the PTE.

This certification is a material representation of fact upon which reliance was placed when this transaction was made or entered into. Submission of this certification is a prerequisite for making or entering into this transaction imposed by 31 U.S.C. 1352. Any person who fails to file the required certification shall be subject to a civil penalty of not less than \$10,000 and not more than \$100,000 for each such failure.

### Debarment, Suspension, and Other Responsibility Matters (2 CFR 200.213 and 2 CFR 180)

By signing this Subaward, the Subrecipient Authorized Official certifies, to the best of his/her knowledge and belief that neither the Subrecipient nor its principals are presently debarred, suspended, proposed for debarment, declared ineligible or voluntarily excluded from participation in this transaction by any federal department or agency, in accordance with 2 CFR 200.213 and 2 CFR 180.

#### Audit and Access to Records

Per 2 CFR 200.501- 200.521, Subrecipient certifies that it will provide notice of any adverse findings which impact this Subaward and will provide access to records as required by parts 2 CFR 200.336, 200.337, and 200.201 as applicable. If Subrecipient is not subject to the Single Audit Act, then Subrecipient will provide notice of the completion of any required audits and provide access to such audits upon request.

#### Program for Enhancement of Contractor Employee Protections (41 U.S.C 4712)

Subrecipient is hereby notified that they are required to: inform their employees working on any federal award that they are subject to the whistleblower rights and remedies of the program; inform their employees in writing of employee whistleblower protections under 41 U.S.C §4712 in the predominant native language of the workforce; and include such requirements in any agreement made with a subcontractor or subgrantee.

The Subrecipient shall require that the language of the certifications above in this Attachment 1 be included in the award documents for all subawards at all tiers (including subcontracts, subgrants, and contracts under grants, loans, and cooperative agreements) and that all subrecipients shall certify and disclose accordingly.

#### Use of Name

Neither party shall use the other party's name, trademarks, or other logos in any publicity, advertising, or news release without the prior written approval of an authorized representative of that party. The parties agree that each party may use factual information regarding the existence and purpose of the relationship that is the subject of this Subaward for legitimate business purposes, to satisfy any reporting and funding obligations, or as required by applicable law or regulation without written permission from the other party. In any such statement, the relationship of the parties shall be accurately and appropriately described.

|                                                                                                                                                       | Attachmen<br>Federal Award Terms ar                                                                                                                                                               |                                                                                                          | Subaward<br>VIM-NIH689                                                 |                                                    |
|-------------------------------------------------------------------------------------------------------------------------------------------------------|---------------------------------------------------------------------------------------------------------------------------------------------------------------------------------------------------|----------------------------------------------------------------------------------------------------------|------------------------------------------------------------------------|----------------------------------------------------|
| Required Data Elements                                                                                                                                |                                                                                                                                                                                                   | Awarding A                                                                                               | gency Institute (If A                                                  | pplicable)                                         |
| The data elements required by Uni                                                                                                                     | form                                                                                                                                                                                              | National Institute of A                                                                                  | Allergy and Infectious Dis                                             | seases (NIAID)                                     |
| Guidance are incorporated in the a                                                                                                                    |                                                                                                                                                                                                   | Federal Award Iss                                                                                        | ue Date FAIN                                                           | CFDA No.                                           |
|                                                                                                                                                       |                                                                                                                                                                                                   | 07/09/20                                                                                                 | R01AI157975                                                            | 93.855                                             |
| This Subaward Is:                                                                                                                                     |                                                                                                                                                                                                   |                                                                                                          | CFDA Title                                                             |                                                    |
| Research & Development                                                                                                                                | Subject to FFATA                                                                                                                                                                                  |                                                                                                          | s Diseases Research                                                    |                                                    |
|                                                                                                                                                       |                                                                                                                                                                                                   |                                                                                                          | ey Personnel Per N                                                     | IOA                                                |
|                                                                                                                                                       |                                                                                                                                                                                                   | Fang Li                                                                                                  |                                                                        |                                                    |
| General Terms and Conditions                                                                                                                          |                                                                                                                                                                                                   |                                                                                                          |                                                                        |                                                    |
| By signing this Subaward, Subrecipient ag                                                                                                             | grees to the following:                                                                                                                                                                           |                                                                                                          |                                                                        |                                                    |
| <ol> <li>To abide by the conditions on activit<br/>applicable to this Subaward to the ex<br/>Awarding Agency's website:</li> </ol>                    |                                                                                                                                                                                                   |                                                                                                          |                                                                        |                                                    |
| http://grants.nih.gov/grants/policy/awardco                                                                                                           | onditions.htm                                                                                                                                                                                     |                                                                                                          |                                                                        |                                                    |
| 2. 2 CFR 200                                                                                                                                          |                                                                                                                                                                                                   |                                                                                                          |                                                                        |                                                    |
| <ol> <li>The Federal Awarding Agency's gra<br/>performance or as amended found a</li> </ol>                                                           |                                                                                                                                                                                                   | nda in effect as of the be                                                                               | eginning date of the p                                                 | period of                                          |
| <ol> <li>Research Terms and Conditions, ind</li> </ol>                                                                                                | Nuding any Ecdoral Awarding Agon                                                                                                                                                                  |                                                                                                          | nte found at:                                                          |                                                    |
| http://grants.nih.gov/grants/policy/awardcor                                                                                                          |                                                                                                                                                                                                   |                                                                                                          |                                                                        | ept for the following                              |
| a. <u>No-cost extensions require</u> the w<br>Administrative<br>change.                                                                               | ritten approval of the PTE. Any requ<br>act shown in Attachment 3A, not less                                                                                                                      | s than 30 days prior to t                                                                                | nsion shall be directe<br>the desired effective                        | d to the<br>date of the requested                  |
| <ul><li>c. Any prior approvals are to be soud.</li><li>d. Title to equipment as defined in 2</li></ul>                                                | Requirements are replaced with Terr<br>oght from the PTE and not the Feder<br>CFR 200.33 that is purchased or fa<br>rogram, shall vest in the Subrecipier<br>r a change in Subrecipient PI or cha | ms and Conditions (1) t<br>ral Awarding Agency.<br>abricated with research<br>nt subject to the conditic | hrough (4) of this Su<br>funds or Subrecipien<br>ons specified in 2 CF | baward; and<br>t cost sharing funds,<br>R 200.313. |
| Special Terms and Conditions:                                                                                                                         |                                                                                                                                                                                                   |                                                                                                          |                                                                        |                                                    |
|                                                                                                                                                       | e Federal Awarding Agency's data s<br>ndard terms and conditions as refer<br>Data Management and/or Sharing F<br>Federal Awarding Agency.                                                         | renced in General Term                                                                                   | s and Conditions 1-4                                                   | above.                                             |
| <b>Data Rights:</b><br>Subrecipient grants to PTE the right to<br>extent required to meet PTE's obligati                                              |                                                                                                                                                                                                   |                                                                                                          |                                                                        | f and only to the                                  |
| Copyrights:                                                                                                                                           |                                                                                                                                                                                                   |                                                                                                          |                                                                        |                                                    |
| Subrecipient Grants to PTE<br>reproduce, make derivative works, dis<br>software and its documentation and/o<br>only to the extent required to meet PT | r databases) first developed and de                                                                                                                                                               | rights or copyrighted m<br>livered under this Suba                                                       | aterial (including any<br>ward solely for the pu                       | computer                                           |
| Subrecipient grants to PTE the right to purpose of and only to the extent requ                                                                        | o use any written progress reports a<br>lired to meet PTE's obligations to th                                                                                                                     | nd deliverables created<br>e Federal Government                                                          | under this Subaward<br>under its Federal Aw                            | d solely for the ard.                              |
| Promoting Objectivity in Research<br>Subrecipient must designate herein w                                                                             | (COI):<br>hich entity's Financial Conflicts of In                                                                                                                                                 | iterest policy (COI) will a                                                                              | apply: Subrecipient                                                    |                                                    |
| If applying its own COI policy, by exec<br>the relevant Federal Awarding Agency                                                                       | cution of this Subaward, <u>Subrecipien</u><br>/ as identified herein:                                                                                                                            | it certifies that its policy                                                                             | complies with the re-                                                  | quirements of                                      |

Subrecipient shall report any financial conflict of interest to PTE's Administrative Representative or COI contact, as designated on Attachment 3A. Any financial conflicts of interest identified shall, when applicable, subsequently be reported to Federal Awarding Agency. Such report shall be made before expenditure of funds authorized in this Subaward and within 45 days of any subsequently identified COI.

Work Involving Human or Vertebrate Animals (Select Applicable Options)
No Human or Vertebrate Animals

This section left intentionally blank.

Human Subjects Data (Select One) Not Applicable

This section left intentionally blank

This section left intentionally blank

### **Additional Terms**

# Attachment 3A

Subaward Number:

VIM-NIH689

| <b>Research Subaward Agreement</b> |
|------------------------------------|
| Pass-Through Entity (PTE) Contacts |

| PTE Information     |                                                               |  |  |  |  |  |  |  |  |  |
|---------------------|---------------------------------------------------------------|--|--|--|--|--|--|--|--|--|
| Entity Name:        | New York Blood Center, Inc.                                   |  |  |  |  |  |  |  |  |  |
| Legal Address:      | 310 East 67th Street<br>New York, New York 10065-6275         |  |  |  |  |  |  |  |  |  |
| Website:            | https://nybloodcenter.org/                                    |  |  |  |  |  |  |  |  |  |
| PTE Contacts        |                                                               |  |  |  |  |  |  |  |  |  |
| Central Emai        | ResearchAdmin@nybc.org                                        |  |  |  |  |  |  |  |  |  |
| Principal Investiga | itor Name: Lanying Du                                         |  |  |  |  |  |  |  |  |  |
| Email:              | LDu@nybc.org Telephone Number: (212) 570-3459                 |  |  |  |  |  |  |  |  |  |
| Administrative Co   | ntact Name: Keng (Jeffrey) Han                                |  |  |  |  |  |  |  |  |  |
|                     | KHan@nybc.org Telephone Number: (212) 570-3034                |  |  |  |  |  |  |  |  |  |
| COI Contact emai    | (if different to above):                                      |  |  |  |  |  |  |  |  |  |
| Financial Contact   | Name: Keng (Jeffrey) Han                                      |  |  |  |  |  |  |  |  |  |
| Email:              | KHan@nybc.org Telephone Number: (212) 570-3034                |  |  |  |  |  |  |  |  |  |
| Email invoices?     | Yes No Invoice email (if different): OSPSubcontracts@nybc.org |  |  |  |  |  |  |  |  |  |
| Authorized Officia  | Name: Keng (Jeffrey) Han                                      |  |  |  |  |  |  |  |  |  |
| Email:              | ResearchAdmin@nybc.org   Telephone Number: (212) 570-3034     |  |  |  |  |  |  |  |  |  |
| PI Address:         |                                                               |  |  |  |  |  |  |  |  |  |
|                     | 310 East 67th Street<br>New York, New York 10065-6275         |  |  |  |  |  |  |  |  |  |
| Administrative A    | dress:                                                        |  |  |  |  |  |  |  |  |  |
|                     | 310 East 67th Street                                          |  |  |  |  |  |  |  |  |  |
|                     | New York, New York 10065-6275                                 |  |  |  |  |  |  |  |  |  |

Invoice Address:

310 East 67th Street New York, New York 10065-6275

|                                                                     | Г                                                                                                                                             |                                             | Attachme                  | nt 3B                  |            | Subaward Number: |  |  |  |
|---------------------------------------------------------------------|-----------------------------------------------------------------------------------------------------------------------------------------------|---------------------------------------------|---------------------------|------------------------|------------|------------------|--|--|--|
|                                                                     |                                                                                                                                               | Resea                                       | rch Subaward              |                        |            |                  |  |  |  |
|                                                                     | Subrecipient Contacts                                                                                                                         |                                             |                           |                        |            |                  |  |  |  |
| Subrecipient Information<br>reporting Entity's                      |                                                                                                                                               |                                             | he Liniversity of M       | linnesota              |            |                  |  |  |  |
| _                                                                   |                                                                                                                                               |                                             | -                         |                        |            |                  |  |  |  |
| EIN No.: 4                                                          | 6007513       Institution Type:       Public/State Controlled Inst. of Higher Ed.         Currently registered in SAM.gov:       Yes       No |                                             |                           |                        |            |                  |  |  |  |
| UEI / DUNS: 55                                                      |                                                                                                                                               |                                             |                           |                        |            |                  |  |  |  |
| Parent UEI / DUNS: This section for U.S. Entities: Zip Code Look-up |                                                                                                                                               |                                             |                           |                        |            |                  |  |  |  |
| Place of Performa                                                   | nce Addres                                                                                                                                    | s Congres                                   | sional District: M        | N-04 Zip Code          | e+4: [     | 55108-6009       |  |  |  |
|                                                                     |                                                                                                                                               | h Ave<br>Sci/VetMed Bldg<br>II, MN 55108-60 |                           |                        |            |                  |  |  |  |
| Subrecipient Co                                                     | ntacts                                                                                                                                        |                                             |                           |                        |            |                  |  |  |  |
| Centra                                                              | l Email:                                                                                                                                      | awards@umn.ec                               | du                        |                        |            |                  |  |  |  |
| Website: https://res                                                |                                                                                                                                               |                                             | esearch.umn.edu/units/spa |                        |            |                  |  |  |  |
| Principal Investig                                                  | ator Name:                                                                                                                                    | Fang Li                                     |                           |                        |            |                  |  |  |  |
| Email:                                                              | Email: lifang@umn.edu                                                                                                                         |                                             |                           |                        | 612-62     | 5-6149           |  |  |  |
| Administrative Co                                                   | ntact Name:                                                                                                                                   | Brett Carlson                               |                           |                        |            |                  |  |  |  |
| Email:                                                              | carls234@                                                                                                                                     | umn.edu                                     |                           | Telephone Number:      | 612-62     | 6-7441           |  |  |  |
| Financial Contact                                                   | Name:                                                                                                                                         | Nicole Pilman                               |                           |                        |            |                  |  |  |  |
| Email:                                                              | npilman@                                                                                                                                      | umn.edu                                     |                           | Telephone Number:      | 612-62     | 4-3848           |  |  |  |
| Invoice                                                             | e Email:                                                                                                                                      |                                             |                           |                        |            |                  |  |  |  |
| Authorized Officia                                                  | al Name:                                                                                                                                      | Brett Carlson, A.                           | Coon, K. McKos            | key, P. Webb, A. Rolli | nger, A. S | škog             |  |  |  |
| Email:                                                              | awards@u                                                                                                                                      | mn.edu                                      |                           | Telephone Number:      | 612-62     | 4-5599           |  |  |  |
| Legal Address:                                                      |                                                                                                                                               |                                             |                           |                        |            |                  |  |  |  |
| Office of Sp<br>450 McNar                                           | nara Alumn                                                                                                                                    | rojects Administr                           |                           |                        |            |                  |  |  |  |
| Administrative A                                                    | ddress:                                                                                                                                       |                                             |                           |                        |            |                  |  |  |  |
| Office of Sp                                                        | of Minnesot<br>ponsored P<br>mara Alumn                                                                                                       | rojects Administr                           | ation                     |                        |            |                  |  |  |  |

200 Oak Street SE, Minneapolis, MN 55455-2070

### Payment Address:

Regents of the University of Minnesota NW 5957 P.O. Box 1450 Minneapolis, Minnesota 55485-5957 Attachment 3B-2

**Highest Compensated Officers** 

Subaward Number:

VIM-NIH689

### Subrecipient:

| Institution Name: | Regents of the University of Minnesota |
|-------------------|----------------------------------------|
| PI Name:          | Fang Li                                |

### **Highest Compensated Officers**

The names and total compensation of the five most highly compensated officers of the entity(ies) must be listed if the entity in the preceding fiscal year received 80 percent or more of its annual gross revenues in Federal awards; and \$25,000,000 or more in annual gross revenues from Federal awards; and the public does not have access to this information about the compensation of the senior executives of the entity through periodic reports filed under section 13(a) or 15(d) of the Securities Exchange Act of 1934 (15 U.S.C. §§ 78m(a), 78o(d)) or section 6104 of the Internal Revenue Code of 1986. See FFATA § 2(b)(1) Internal Revenue Code of 1986.

| Officer 1 Name:         |
|-------------------------|
| fficer 1 Compensation:  |
| officer 2 Name:         |
| fficer 2 Compensation:  |
| Officer 3 Name:         |
| officer 3 Compensation: |
| fficer 4 Name:          |
| Officer 4 Compensation: |
| Officer 5 Name:         |
| Officer 5 Compensation: |

### Attachment 4 Reporting and Prior Approval Terms

Subaward Number:

VIM-NIH689

| Subrecipient agrees to submit the following reports (PTE contacts are identified in Attachment 3A):                                                                                                                                                                                                                                                                                                                                                                                                                                                                                                                   |
|-----------------------------------------------------------------------------------------------------------------------------------------------------------------------------------------------------------------------------------------------------------------------------------------------------------------------------------------------------------------------------------------------------------------------------------------------------------------------------------------------------------------------------------------------------------------------------------------------------------------------|
| Technical Reports:                                                                                                                                                                                                                                                                                                                                                                                                                                                                                                                                                                                                    |
| Monthly technical/progress reports will be submitted to the PTE's Administrative Contact within 30 days of of the end of the month.                                                                                                                                                                                                                                                                                                                                                                                                                                                                                   |
| Quarterly technical/progress reports will be submitted within 30 days after the end of each project quarter to the PTE's Administrative Contact.                                                                                                                                                                                                                                                                                                                                                                                                                                                                      |
| Annual technical / progress reports will be submitted within 60 days prior to the end of each budget period to the PTE's Administrative Contact . Such report shall also include a detailed budget for the next Budget Period, updated other support for key personnel, certification of appropriate education in the conduct of human subject research of any new key personnel, and annual IRB or IACUC approval, if applicable.                                                                                                                                                                                    |
| A Final technical/progress report will be submitted to the PTE's Administrative Contact within 60 days of the end of the Project Period or after termination of this award, whichever comes first.                                                                                                                                                                                                                                                                                                                                                                                                                    |
| Technical/progress reports on the project as may be required by PTE's Administrative Contact in order for the PTE to satisfy its reporting obligations to the Federal Awarding Agency.                                                                                                                                                                                                                                                                                                                                                                                                                                |
| Prior Approvals:                                                                                                                                                                                                                                                                                                                                                                                                                                                                                                                                                                                                      |
| Carryover:       Carryover is restricted for this subaward by the:       Pass-Through Entity       Carryover instructions and requirements are as stated by the Federal Awarding Agency guidance or as shown below.         Submit carryover requests to the Administrative Contact       .       Carryover instructions and requirements are as stated by the Federal Awarding Agency guidance or as shown below.                                                                                                                                                                                                    |
| Other Reports:                                                                                                                                                                                                                                                                                                                                                                                                                                                                                                                                                                                                        |
| In accordance with 37 CFR 401.14, Subrecipient agrees to notify both the Federal Awarding Agency via iEdison<br>and PTE's Authorized Official within 60 days after Subrecipient's inventor discloses invention(s) in writing<br>to Subrecipient's personnel responsible for patent matters. The Subrecipient will submit a final invention report<br>using Federal Awarding Agency specific forms to the PTE's Administrative Contact within 60 days of the end<br>of the Project Period to be included as part of the PTE's final invention report to the Federal Awarding Agency.<br>A negative report is required: |
| Property Inventory Report (only when required by Federal Awarding Agency), specific requirements below.                                                                                                                                                                                                                                                                                                                                                                                                                                                                                                               |

### Additional Technical and Reporting Requirements:

Notice of Award



RESEARCH Department of Health and Human Services National Institutes of Health

NATIONAL INSTITUTE OF ALLERGY AND INFECTIOUS DISEASES

Grant Number: 1R01AI157975-01 R01AI157975 FAIN:

#### **Principal Investigator(s):**

Lanying Du (contact), PHD Fang Li, PHD Stanley Perlman, MD

Project Title: Novel nanobodies to prevent and treat SARS-CoV-2 and other pathogenic human coronaviruses

Mr. Han, Keng Director of Research Administration 310 East 67th Street New York. NY 100656275

Award e-mailed to: researchadmin@nybloodcenter.org

Period Of Performance: Budget Period: 07/09/2020 - 06/30/2021 **Project Period:** 07/09/2020 – 06/30/2025

Dear Business Official:

The National Institutes of Health hereby awards a grant in the amount of (see "Award Calculation" in Section I and "Terms and Conditions" in Section III) to NEW YORK BLOOD CENTER in support of the above referenced project. This award is pursuant to the authority of 42 USC 241 42 CFR 52 and is subject to the requirements of this statute and regulation and of other referenced, incorporated or attached terms and conditions.

Acceptance of this award including the "Terms and Conditions" is acknowledged by the grantee when funds are drawn down or otherwise obtained from the grant payment system.

Each publication, press release, or other document about research supported by an NIH award must include an acknowledgment of NIH award support and a disclaimer such as "Research reported in this publication was supported by the National Institute Of Allergy And Infectious Diseases of the National Institutes of Health under Award Number R01AI157975. The content is solely the responsibility of the authors and does not necessarily represent the official views of the National Institutes of Health." Prior to issuing a press release concerning the outcome of this research, please notify the NIH awarding IC in advance to allow for coordination.

Award recipients must promote objectivity in research by establishing standards that provide a reasonable expectation that the design, conduct and reporting of research funded under NIH awards will be free from bias resulting from an Investigator's Financial Conflict of Interest (FCOI), in accordance with the 2011 revised regulation at 42 CFR Part 50 Subpart F. The Institution shall submit all FCOI reports to the NIH through the eRA Commons FCOI Module. The regulation does not apply to Phase I Small Business Innovative Research (SBIR) and Small Business Technology Transfer (STTR) awards. Consult the NIH website

http://grants.nih.gov/grants/policy/coi/ for a link to the regulation and additional important information.

If you have any questions about this award, please contact the individual(s) referenced in Section IV.

Page-1

Sincerely yours,

Ann W. Devine Grants Management Officer NATIONAL INSTITUTE OF ALLERGY AND INFECTIOUS DISEASES

Additional information follows

### SECTION I - AWARD DATA - 1R01AI157975-01

Award Calculation (U.S. Dollars) Salaries and Wages Fringe Benefits Personnel Costs (Subtotal) Materials & Supplies Travel Other Subawards/Consortium/Contractual Costs Publication Costs Equipment or Facility Rental/User Fees

Federal Direct Costs Federal F&A Costs Approved Budget Total Amount of Federal Funds Obligated (Federal Share) TOTAL FEDERAL AWARD AMOUNT

### AMOUNT OF THIS ACTION (FEDERAL SHARE)



|    | SUMMARY TOTALS | FOR ALL YEARS     |
|----|----------------|-------------------|
| YR | THIS AWARD     | CUMULATIVE TOTALS |
| 1  |                |                   |
| 2  |                |                   |
| 3  |                |                   |
| 4  |                |                   |
| 5  |                |                   |

Recommended future year total cost support, subject to the availability of funds and satisfactory progress of the project

#### Fiscal Information:

| CFDA Name:          | Allergy and Infectious Diseases Research |
|---------------------|------------------------------------------|
| <b>CFDA Number:</b> | 93.855                                   |
| EIN:                | 1131949477A1                             |
| Document Number:    | RAI157975ACV                             |
| PMS Account Type:   | P (Subaccount)                           |
| Fiscal Year:        | 2020                                     |

| IC | CAN     | 2020 | 2021 | 2022  | 2023 | 2024   |
|----|---------|------|------|-------|------|--------|
| AI | 8044355 | 36.0 |      | 999 B |      | 10 A A |

Recommended future year total cost support, subject to the availability of funds and satisfactory progress of the project

#### **NIH Administrative Data:**

PCC: M51C B / OC: 41021 / Released: ADEVINE 07/08/2020 Award Processed: 07/09/2020 12:02:19 AM

### SECTION II - PAYMENT/HOTLINE INFORMATION - 1R01AI157975-01

For payment and HHS Office of Inspector General Hotline information, see the NIH Home Page at <a href="http://grants.nih.gov/grants/policy/awardconditions.htm">http://grants.nih.gov/grants/policy/awardconditions.htm</a>

### SECTION III - TERMS AND CONDITIONS - 1R01AI157975-01

This award is based on the application submitted to, and as approved by, NIH on the above-titled project and is subject to the terms and conditions incorporated either directly or by reference in the following:

a. The grant program legislation and program regulation cited in this Notice of Award.

Page-3

- b. Conditions on activities and expenditure of funds in other statutory requirements, such as those included in appropriations acts.
- c. 45 CFR Part 75.
- d. National Policy Requirements and all other requirements described in the NIH Grants Policy Statement, including addenda in effect as of the beginning date of the budget period.
- e. Federal Award Performance Goals: As required by the periodic report in the RPPR or in the final progress report when applicable.
- f. This award notice, INCLUDING THE TERMS AND CONDITIONS CITED BELOW.

(See NIH Home Page at http://grants.nih.gov/grants/policy/awardconditions.htm for certain references cited above.)

**Research and Development (R&D):** All awards issued by the National Institutes of Health (NIH) meet the definition of "Research and Development" at 45 CFR Part§ 75.2. As such, auditees should identify NIH awards as part of the R&D cluster on the Schedule of Expenditures of Federal Awards (SEFA). The auditor should test NIH awards for compliance as instructed in Part V, Clusters of Programs. NIH recognizes that some awards may have another classification for purposes of indirect costs. The auditor is not required to report the disconnect (i.e., the award is classified as R&D for Federal Audit Requirement purposes but non-research for indirect cost rate purposes), unless the auditee is charging indirect costs at a rate other than the rate(s) specified in the award document(s).

An unobligated balance may be carried over into the next budget period without Grants Management Officer prior approval.

This grant is subject to Streamlined Noncompeting Award Procedures (SNAP).

This award is subject to the requirements of 2 CFR Part 25 for institutions to receive a Dun & Bradstreet Universal Numbering System (DUNS) number and maintain an active registration in the System for Award Management (SAM). Should a consortium/subaward be issued under this award, a DUNS requirement must be included. See

<u>http://grants.nih.gov/grants/policy/awardconditions.htm</u> for the full NIH award term implementing this requirement and other additional information.

This award has been assigned the Federal Award Identification Number (FAIN) R01AI157975. Recipients must document the assigned FAIN on each consortium/subaward issued under this award.

Based on the project period start date of this project, this award is likely subject to the Transparency Act subaward and executive compensation reporting requirement of 2 CFR Part 170. There are conditions that may exclude this award; see <a href="http://grants.nih.gov/grants/policy/awardconditions.htm">http://grants.nih.gov/grants/policy/awardconditions.htm</a> for additional award applicability information.

In accordance with P.L. 110-161, compliance with the NIH Public Access Policy is now mandatory. For more information, see NOT-OD-08-033 and the Public Access website: <u>http://publicaccess.nih.gov/</u>.

In accordance with the regulatory requirements provided at 45 CFR 75.113 and Appendix XII to 45 CFR Part 75, recipients that have currently active Federal grants, cooperative agreements, and procurement contracts with cumulative total value greater than \$10,000,000 must report and maintain information in the System for Award Management (SAM) about civil, criminal, and administrative proceedings in connection with the award or performance of a Federal award that reached final disposition within the most recent five-year period. The recipient must also make semiannual disclosures regarding such proceedings. Proceedings information will be made publicly available in the designated integrity and performance system (currently the Federal Awardee Performance and Integrity Information System (FAPIIS)). Full reporting requirements

#### SECTION IV – AI Special Terms and Conditions – 1R01AI157975-01

Clinical Trial Indicator: No

This award does not support any NIH-defined Clinical Trials. See the NIH Grants Policy Statement Section 1.2 for NIH definition of Clinical Trial.

This award provides funds to prevent, prepare for, and respond to coronavirus, domestically or internationally. These funds are restricted for the emergency response to COVID-19 only and may not be rebudgeted or used for any other purpose without **NIAID** prior approval.

A recipient may, at its own risk and without NIH prior approval incur obligations and expenditures to cover costs from January 20, 2020 (the beginning of the HHS declared Public Health Emergency), and up to the beginning date of this award if such costs are necessary to conduct the project, and would be allowable under the grant, if awarded, without NIH prior approval.

If specific expenditures would otherwise require prior approval, the recipient must obtain NIH approval before incurring the cost. NIH prior approval is required for any costs incurred prior to January 20, 2020.

All remaining pre-award cost requirements remain consistent with the NIH Grants Policy Statement (see section 7.9.1).

In accordance with the NIAID Financial Management Plan, NIAID does not provide funds for inflationary increases. Committed future year (s) funding was adjusted accordingly. See: https://www.niaid.nih.gov/grants-contracts/financial-management-plan.

This Notice of Award (NoA) includes funds for activity with:

Awardees who conduct research involving Select Agents (see 42 CFR 73 for the Select Agent list; and 7 CFR 331 and 9 CFR 121 for the relevant animal and plant pathogens at <a href="http://www.selectagents.gov/Regulations.html">http://www.selectagents.gov/Regulations.html</a>) must complete registration with CDC (or APHIS, depending on the agent) before using NIH funds. No funds can be used for research involving Select Agents if the final registration certificate is denied.

Prior to conducting a restricted experiment with a Select Agent or Toxin, awardees must notify the NIAID and must request and receive approval from CDC or APHIS.

#### Select Agents:

Awardee of a project that at any time involves a restricted experiment with a select agent, is responsible for notifying and receiving prior approval from the NIAID. Please be advised that changes in the use of a Select Agent will be considered a change in scope and require NIH awarding office prior approval. The approval is necessary for new select agent experiments as well as changes in on-going experiments that would require change in the biosafety plan and/or biosafety containment level. An approval to conduct a restricted experiment granted to an individual cannot be assumed an approval to other individuals who conduct the same restricted experiment as defined in the Select Agents Regulation 42 CFR Part 73, Section 13.b (http://www.selectagents.gov/Regulations.html).

#### Highly Pathogenic Agent:

NIAID defines a Highly Pathogenic Agent as an infectious Agent or Toxin that may warrant a biocontainment safety level of BSL3 or higher according to the current edition of the CDC/NIH Biosafety in Microbiological and Biomedical Laboratories (BMBL)

(<u>http://www.cdc.gov/OD/ohs/biosfty/bmbl5/bmbl5/bmbl5toc.htm</u>). Research funded under this grant must adhere to the BMBL, including using the BMBL-recommended biocontainment level at a

Page-5

minimum. If your Institutional Biosafety Committee (or equivalent body) or designated institutional biosafety official recommend a higher biocontainment level, the highest recommended containment level must be used. When submitting future Progress Reports indicate at the beginning of the report:

If no research with a Highly Pathogenic Agent or Select Agent has been performed or is planned to be performed under this grant.

If your IBC or equivalent body or official has determined, for example, by conducting a risk assessment, that the work being planned or performed under this grant may be conducted at a biocontainment safety level that is lower than BSL3.

If the work involves Select Agents and/or Highly Pathogenic Agents, also address the following points:

Any changes in the use of the Agent(s) or Toxin(s) including its restricted experiments that have resulted in a change in the required biocontainment level, and any resultant change in location, if applicable, as determined by your IBC or equivalent body or official.

If work with a new or additional Agent(s)/Toxin(s) is proposed in the upcoming project period, provide:

A list of the new and/or additional Agent(s) that will be studied;
 A description of the work that will be done with the Agent(s), and whether or not the work is a restricted experiment;

o The title and location for each biocontainment resource/facility, including the name of the organization that operates the facility, and the biocontainment level at which the work will be conducted, with documentation of approval by your IBC or equivalent body or official. It is important to note if the work is being done in a new location.

\*\*\*

The budget period anniversary start date for future year(s) will be July 1.

#### STAFF CONTACTS

The Grants Management Specialist is responsible for the negotiation, award and administration of this project and for interpretation of Grants Administration policies and provisions. The Program Official is responsible for the scientific, programmatic and technical aspects of this project. These individuals work together in overall project administration. Prior approval requests (signed by an Authorized Organizational Representative) should be submitted in writing to the Grants Management Specialist. Requests may be made via e-mail.

Grants Management Specialist: Tamia Y. Powell Email: powellty@niaid.nih.gov Phone: 240-669-2982

Program Official: Erik J. Stemmy Email: erik.stemmy@nih.gov Phone: 240-627-3380

#### SPREADSHEET SUMMARY GRANT NUMBER: 1R01AI157975-01

#### INSTITUTION: NEW YORK BLOOD CENTER

| Year 1 | Year 2 | Year 3        | Year 4               | Year 5                                  |
|--------|--------|---------------|----------------------|-----------------------------------------|
|        |        |               |                      |                                         |
|        |        | - 27 C        | 2.63                 | 051                                     |
|        |        | 12 C          | 565                  | dan se                                  |
|        |        |               |                      | 2011                                    |
|        |        | - 22          |                      |                                         |
| 65     |        |               |                      | 051                                     |
|        |        |               |                      |                                         |
|        | Year 1 | Year 1 Year 2 | Year 1 Year 2 Year 3 | Year 1     Year 2     Year 3     Year 4 |

Page-6

| Costs                             |     |                  |     |      |        |
|-----------------------------------|-----|------------------|-----|------|--------|
| Publication Costs                 |     |                  |     |      |        |
| Equipment or Facility Rental/User | 104 | 10. <sup>1</sup> | 24  | - 63 | s (11) |
| Fees                              |     |                  |     |      |        |
| TOTAL FEDERAL DC                  |     |                  |     |      |        |
| TOTAL FEDERAL F&A                 |     |                  | 1.1 | 12.4 |        |
| TOTAL COST                        |     |                  |     |      |        |

| Facilities and Administrative Costs | Year 1 | Year 2  | Year 3 | Year 4 | Year 5   |
|-------------------------------------|--------|---------|--------|--------|----------|
| F&A Cost Rate 1                     |        |         |        |        |          |
| F&A Cost Base 1                     | 24     |         |        |        |          |
| F&A Costs 1                         |        | 8. TEAN |        |        | s - 16.6 |

# 1R01AI139092-year 3 subaward

| From:     | Anne Mockovak <a-mock@umn.edu></a-mock@umn.edu>                                                                                                                                                                                                                                                                |
|-----------|----------------------------------------------------------------------------------------------------------------------------------------------------------------------------------------------------------------------------------------------------------------------------------------------------------------|
| То:       | Ng, Crystal <cng@nybc.org></cng@nybc.org>                                                                                                                                                                                                                                                                      |
| Cc:       | Lesley Schmidt Sindberg <schm1421@umn.edu>, carls234@umn.edu,<br/>lifang@umn.edu, Han, Jeffrey <khan@nybc.org>, Du, Lanying<br/><ldu@nybc.org>, Mathis, Kenneth <kmathis@nybc.org>, Ross, Deborah<br/><dross2@nybc.org></dross2@nybc.org></kmathis@nybc.org></ldu@nybc.org></khan@nybc.org></schm1421@umn.edu> |
| Sent:     | August 6, 2020 1:01:02 PM CDT                                                                                                                                                                                                                                                                                  |
| Received: | August 6, 2020 1:01:15 PM CDT                                                                                                                                                                                                                                                                                  |
| Crystal,  |                                                                                                                                                                                                                                                                                                                |

Please let me know ASAP when we can expect the year 3 subaward for 1R01AI139092. It renewed on May 1 so we are now three months into the new year.

#### -Anne

Anne Mockovak Finance Manager Department of Veterinary and Biomedical Sciences "Never let a serious crisis go to waste." - Rahm Emanuel

# RE: 1R01AI139092-year 3 subaward

| From:        | Ng, Crystal <cng@nybc.org></cng@nybc.org>                                                                                                                                                                                                                                                                      |
|--------------|----------------------------------------------------------------------------------------------------------------------------------------------------------------------------------------------------------------------------------------------------------------------------------------------------------------|
| То:          | Anne Mockovak <a-mock@umn.edu></a-mock@umn.edu>                                                                                                                                                                                                                                                                |
| Cc:          | Lesley Schmidt Sindberg <schm1421@umn.edu>, carls234@umn.edu,<br/>lifang@umn.edu, Han, Jeffrey <khan@nybc.org>, Du, Lanying<br/><ldu@nybc.org>, Mathis, Kenneth <kmathis@nybc.org>, Ross, Deborah<br/><dross2@nybc.org></dross2@nybc.org></kmathis@nybc.org></ldu@nybc.org></khan@nybc.org></schm1421@umn.edu> |
| Sent:        | August 6, 2020 1:24:46 PM CDT                                                                                                                                                                                                                                                                                  |
| Received:    | August 6, 2020 1:24:54 PM CDT                                                                                                                                                                                                                                                                                  |
| Attachments: | Attachment 3B.pdf                                                                                                                                                                                                                                                                                              |

### Good afternoon Anne,

University of Minnesota's budget for Year 3 of Grant #: R01Al139092, titled, "Structure-based design of coronavirus subunit vaccines" is **\$192,197 Total Cost (Includes \$7,597 Carryover).** Please send back the following documents by **Friday, August 14<sup>th</sup>**:

- Budget
- Budget Justification
- Scope of Work
- Attachment 3B

Thank you Best, Crystal Ng Financial Grants Analyst | New York Blood Center, Inc. Phone: 212.570.3150 Website: <u>www.nybloodcenter.org</u>

From: Anne Mockovak <a-mock@umn.edu>
Sent: Thursday, August 6, 2020 2:01 PM
To: Ng, Crystal <CNg@nybc.org>
Cc: Lesley Schmidt Sindberg <schm1421@umn.edu>; carls234@umn.edu; lifang@umn.edu; Han, Jeffrey
<KHan@nybc.org>; Du, Lanying <LDu@nybc.org>; Mathis, Kenneth <KMathis@nybc.org>; Ross, Deborah
<DRoss2@nybc.org>
Subject: 1R01Al139092-year 3 subaward

Crystal,

Please let me know ASAP when we can expect the year 3 subaward for 1R01AI139092. It renewed on May 1 so we are now three months into the new year.

#### -Anne

Anne Mockovak Finance Manager Department of Veterinary and Biomedical Sciences "Never let a serious crisis go to waste." - Rahm Emanuel





This email transmission and any documents, files or previous email messages attached to it may contain information that is confidential or legally privileged. If you are not the intended recipient or a person responsible for delivering this transmission to the intended recipient, you are hereby notified that you must not read this transmission and that any disclosure, copying, printing, distribution or use of this transmission is strictly prohibited. If you have received this transmission in error, please immediately notify the sender by telephone or return email and delete the original transmission and its attachments without reading or saving in any manner.

## 1. Attachment 3B.pdf

Type:application/pdfSize:728 KB (745,555 bytes)

|                          |              | Attachm                     | ient 3B  |                              | Subaward Number:           |
|--------------------------|--------------|-----------------------------|----------|------------------------------|----------------------------|
|                          |              | Research Subaward Agreement |          |                              |                            |
| Subrecipient Informatio  | on for FFATA | Subrecipient C              | ontacts  |                              | ]                          |
| reporting Entity's UEI/D |              |                             |          |                              |                            |
| EIN No.:                 |              | Institution Type:           |          |                              |                            |
|                          |              | Currently registered in SA  | $\cup$   | Yes O No<br>pensation: O Yes | NO (if no, complete 3Bpg2) |
| Parent UEI / DUNS:       |              | This section for U.S. En    |          | Zip Code Look-u              | 0                          |
| Place of Performance A   | Address      | Congressional District:     |          | Zip Code+4:                  |                            |
|                          |              |                             |          |                              |                            |
| Subrecipient Contact     | s            |                             |          |                              |                            |
| Central Ema              | il:          |                             |          |                              |                            |
| Website:                 |              |                             |          |                              |                            |
| Principal Investigator N | lame:        |                             |          |                              |                            |
| Email:                   |              |                             | Telepho  | one Number:                  |                            |
| Administrative Contact   | Name:        |                             |          |                              |                            |
| Email:                   |              |                             | Telepho  | one Number:                  |                            |
| Financial Contact Nam    | e:           |                             |          |                              |                            |
| Email:                   |              |                             | Telepho  | one Number:                  |                            |
| Invoice Ema              | iil:         |                             |          |                              |                            |
| Authorized Official Nan  | ne:          |                             |          |                              |                            |
| Email:                   |              |                             | Telephon | ne Number:                   |                            |
| Legal Address:           |              |                             |          |                              |                            |
| Administrative Addres    | <b>5S</b> :  |                             |          |                              |                            |
| Payment Address:         |              |                             |          |                              |                            |
|                          |              |                             |          |                              |                            |

# Re: 1R01AI139092-year 3 subaward

| From:        | Anne Mockovak <a-mock@umn.edu></a-mock@umn.edu>                                                                                                                                                                                                                                                                |
|--------------|----------------------------------------------------------------------------------------------------------------------------------------------------------------------------------------------------------------------------------------------------------------------------------------------------------------|
| То:          | Ng, Crystal <cng@nybc.org></cng@nybc.org>                                                                                                                                                                                                                                                                      |
| Cc:          | Lesley Schmidt Sindberg <schm1421@umn.edu>, carls234@umn.edu,<br/>lifang@umn.edu, Han, Jeffrey <khan@nybc.org>, Du, Lanying<br/><ldu@nybc.org>, Mathis, Kenneth <kmathis@nybc.org>, Ross, Deborah<br/><dross2@nybc.org></dross2@nybc.org></kmathis@nybc.org></ldu@nybc.org></khan@nybc.org></schm1421@umn.edu> |
| Sent:        | August 6, 2020 3:46:21 PM CDT                                                                                                                                                                                                                                                                                  |
| Received:    | August 6, 2020 3:46:42 PM CDT                                                                                                                                                                                                                                                                                  |
| Attachments: | 00067384 Year 3 budget.pdf, SOW - U of MN.pdf, R01-budget-justification-Li-<br>Year 3.pdf, Attachment 3B - completed Fang Li.pdf                                                                                                                                                                               |

## All are attached.

### -Anne

Anne Mockovak Finance Manager Department of Veterinary and Biomedical Sciences "Never let a serious crisis go to waste." - Rahm Emanuel

On Thu, Aug 6, 2020 at 1:24 PM Ng, Crystal <<u>CNg@nybc.org</u>> wrote:

## Good afternoon Anne,

University of Minnesota's budget for Year 3 of Grant #: R01AI139092, titled, "Structure-based design of coronavirus subunit vaccines" is **\$192,197 Total Cost (Includes \$7,597 Carryover).** Please send back the following documents by **Friday, August 14**<sup>th</sup>:

- Budget
- Budget Justification
- Scope of Work
- Attachment 3B

Thank you

Best,

Crystal Ng

Financial Grants Analyst | New York Blood Center, Inc.

Phone: 212.570.3150

Website: www.nybloodcenter.org

From: Anne Mockovak <<u>a-mock@umn.edu</u>> Sent: Thursday, August 6, 2020 2:01 PM To: Ng, Crystal <<u>CNg@nybc.org</u>> Cc: Lesley Schmidt Sindberg <<u>schm1421@umn.edu</u>>; <u>carls234@umn.edu</u>; <u>lifang@umn.edu</u>; Han, Jeffrey <<u>KHan@nybc.org</u>>; Du, Lanying <<u>LDu@nybc.org</u>>; Mathis, Kenneth <<u>KMathis@nybc.org</u>>; Ross, Deborah <<u>DRoss2@nybc.org</u>> Subject: 1R01AI139092-year 3 subaward Crystal,

Please let me know ASAP when we can expect the year 3 subaward for 1R01AI139092. It renewed on May 1 so we are now three months into the new year.

#### -Anne

Anne Mockovak

Finance Manager

Department of Veterinary and Biomedical Sciences

"Never let a serious crisis go to waste." - Rahm Emanuel

# LIFESAVING INNOVATION SINCE 1964

#### Donate Blood | Volunteer | Support NYBC

This email transmission and any documents, files or previous email messages attached to it may contain information that is confidential or legally privileged. If you are not the intended recipient or a person responsible for delivering this transmission to the intended recipient, you are hereby notified that you must not read this transmission and that any disclosure, copying, printing, distribution or use of this transmission is strictly prohibited. If you have received this transmission in error, please immediately notify the sender by telephone or return email and delete the original transmission and its attachments without reading or saving in any manner.

## 1. 00067384 Year 3 budget.pdf

| Туре: | application/pdf      |
|-------|----------------------|
| Size: | 92 KB (94,905 bytes) |

## 2. SOW - U of MN.pdf

| Туре: | application/pdf      |
|-------|----------------------|
| Size: | 83 KB (85,290 bytes) |

## 3. R01-budget-justification-Li-Year 3.pdf

| Туре: | application/pdf      |  |  |
|-------|----------------------|--|--|
| Size: | 37 KB (38,073 bytes) |  |  |

## 4. Attachment 3B - completed Fang Li.pdf

| Туре: | application/pdf        |  |  |
|-------|------------------------|--|--|
| Size: | 627 KB (642,273 bytes) |  |  |

## NYBC (NIH Prime) PI: F. Li Start: 05/01/2020 End: 04/30/2021

|                                 |      |               | YEAR 3         |         |
|---------------------------------|------|---------------|----------------|---------|
| PERSONNEL Efi                   | fort | Cal<br>months | Base<br>Salary | Amount  |
| Fang Li, PI                     | 0%   | 1.20          | \$186,627      | 18,663  |
|                                 | 25%  | 15.00         | \$50,000       | 62,500  |
| (Name) Grad RA 0                | )%   | 0.00          | \$0            | 0       |
|                                 | )%   | 0.00          | \$80,000       | 0       |
| Total Salary                    |      |               |                | 81,163  |
| FRINGE                          |      |               | Rate           |         |
| Faculty Name, PI                |      |               | 36.50%         | 6,812   |
| (Name) Post doc                 |      |               | 25.40%         | 15,875  |
| (Name) Grad RA                  |      |               | 78.30%         | 0       |
| Researcher 6                    |      |               | 36.50%         | 0       |
| Total Fringe                    |      |               |                | 22,687  |
| TOTAL PERSONNEL                 |      |               |                | 103,850 |
| TRAVEL                          |      |               |                |         |
| Destination #1                  |      |               |                | 2,000   |
| Destination #2                  |      |               |                | 0       |
| Total Travel                    |      |               |                | 2,000   |
| MATERIALS & SUPPLIES            |      |               |                |         |
| Material and fees               |      |               |                | 0       |
| Item #2                         |      |               |                | 13,953  |
| Item #3                         |      |               |                | 0       |
| Total Materials & Supplies      |      |               |                | 13,953  |
| OTHER DIRECT COSTS              |      |               |                |         |
| Publications                    |      |               |                | 2,000   |
| Equipment Maintainence          |      |               |                | 3,000   |
| Item #3                         |      |               |                | 0       |
| <b>Total Other Direct Costs</b> |      |               |                | 5,000   |
| TOTAL DIRECT COSTS              |      |               |                | 124,803 |
| IDC BASE                        |      |               |                | 124,803 |
| INDIRECT COSTS (54% MTDC)       |      |               | 54%            | 67,394  |
| TOTAL                           |      |               |                | 192,197 |

### SCOPE OF WORK- University of Minesota

Structure-based design of coronavirus subunit vaccines

Dr. Fang Li's group will be responsible for designing novel RBD-based subunit vaccines against MERS-CoV and SARS-CoV. The innovative strategies that we will use include: (i) identify, characterize, and overcome intrinsic limitations of viral subunit vaccines; (ii) develop and apply a novel concept of "neutralizing antigenicity index" for evaluation of the contribution of RBD epitopes to eliciting neutralizing immune responses; (iii) to use the above concepts to design highly effective RBD vaccines against highly pathogenic coronaviruses.

### **Budget justification**

### **Personnel Justification**

Fang Li, PhD, Principal Investigator (1.2 calendar months), 0.10 FTE, will be responsible for laboratory management and supervision of the projects, including experimental design, execution, data analysis, and write-up.

Two Postdoctoral Scientists (To be named) (15.00 calendar months), 1.25 FTE, will be responsible for the designs, preparations, and biochemical and structural studies of coronavirus RBD vaccines (wild type or mutants).

### **Research Supplies Justification**

Research supplies will include reagents for molecular biology, insect and mammalian cell culture, protein expression and purification, protein-protein binding assays, pseudovirus entry assays, and protein crystallography. More specifically, these reagents will include cloning enzymes, restriction enzymes, plasmid purification kits, DNA retraction kits, DNA transfection reagents, insect cells, insect cell culture media, mammalian cells, mammalian cell culture media, protein purification columns, Biacore chips, crystallization kits and plates, and crystal freezing tools.

### Travel

For the PI and the postdoctoral scientist, on average there will be two trips to National synchrotron laboratories for X-ray data collection, and one trip to a national conference per year.

### Publication

On average three publications will be expected per year.

### Communications

Fax, long distance phone call, and shipping of experimental materials to collaborators.

### Equipment maintenance

Purchase of service contracts for equipments such as AKTA purification system, centrifuges, plate readers, and insect cell shaker/incubators.

### Lab service fees

Use of services from several on-campus labs, such as the electron microscopy lab, robot crystallization lab, mass spectrometry lab, and protein sequencing lab.

|                       |                                         |                         | Attachme                                                 | nt 3B       |                |           | Subaward Number:           |
|-----------------------|-----------------------------------------|-------------------------|----------------------------------------------------------|-------------|----------------|-----------|----------------------------|
|                       | Research Subaward Agreement             |                         |                                                          |             |                |           |                            |
| Subrecipient Contacts |                                         |                         |                                                          |             |                |           |                            |
| Subrecipient In       |                                         |                         |                                                          | <b>A</b> '  |                |           | 1                          |
| reporting Entity      | SUEI/DUNS                               | Name Re                 | gents of the University of M                             | /linnesota  |                |           |                            |
| EIN No.:              | 416007513                               |                         | Institution Type: Public/St                              |             |                | igher E   | d.                         |
| UEI / DUNS:           | 555917996                               |                         | Currently registered in SAN<br>Exempt from reporting exe |             |                | Yes       | NO (if no, complete 3Bpg2) |
| Parent UEI / DI       | UNS:                                    |                         | This section for U.S. Entit                              |             | Zip Code Lo    |           |                            |
| Place of Perfor       | mance Addre                             | ss                      | Congressional District: M                                | N-04        | Zip Code-      | +4:       | 55108-6009                 |
|                       |                                         | nSci/Vet                | Med Bldg.<br>55108-6009                                  |             |                |           |                            |
| Subrecipient          | Contacts                                |                         |                                                          |             |                |           |                            |
| Cen                   | tral Email:                             | awards                  | s@umn.edu                                                |             |                |           |                            |
| Web                   | osite:                                  | https://                | /research.umn.edu/units/sp                               | a           |                |           |                            |
| Principal Inves       | tigator Name                            | : Fang L                | i                                                        |             |                |           |                            |
| Ema                   | il: lifang@u                            | mn.edu                  |                                                          | Telepho     | one Number:    | 612-62    | 25-6149                    |
| Administrative        | Contact Nam                             | e: Brett C              | Carlson                                                  |             |                |           |                            |
| Ema                   | il: carls234                            | @umn.ed                 | u                                                        | Telepho     | one Number:    | 612-62    | 26-7441                    |
| Financial Conta       | act Name:                               | Nicole                  | Pilman                                                   |             |                |           |                            |
| Ema                   | il: npilman@                            | @umn.edu                | I                                                        | Telephor    | ne Number:     | 612-62    | 24-3848                    |
| Invo                  | ice Email:                              |                         |                                                          |             |                |           |                            |
| Authorized Offi       | cial Name:                              | Brett C                 | Carlson, A. Coon, K. McKos                               | skey, P. We | bb, A. Rolling | ger, A. S | Skog                       |
| Ema                   | il: awards@                             | umn.edu                 |                                                          | Telephone   | e Number:      | 612-62    | 24-5599                    |
| Legal Address         | :                                       |                         |                                                          |             |                |           |                            |
| Office of<br>450 McN  | lamara Alum                             | Projects .<br>nni Cente | Administration<br>r<br>blis, MN 55455-2070               |             |                |           |                            |
| Administrative        | Address                                 |                         |                                                          |             |                |           |                            |
| Office of             | y of Minnes<br>Sponsored<br>Iamara Alum | Projects /              | Administration<br>r                                      |             |                |           |                            |

200 Oak Street SE, Minneapolis, MN 55455-2070

## Payment Address:

Regents of the University of Minnesota NW 5957 P.O. Box 1450 Minneapolis, Minnesota 55485-5957

# Re: FW: Grant Number: 2R01Al110700 - 06 PI Name: Baric, Ralph S

| From:                       | Graham, Rachel <rlgraham@ad.unc.edu></rlgraham@ad.unc.edu>                                                                                                   |  |  |
|-----------------------------|--------------------------------------------------------------------------------------------------------------------------------------------------------------|--|--|
| To:                         | Baric, Ralph S <rbaric@email.unc.edu></rbaric@email.unc.edu>                                                                                                 |  |  |
| Cc:                         | lifang@umn.edu, Caldwell, Chandra <ccaldwel@email.unc.edu>, Moore,<br/>Victoria L <victoria_moore@unc.edu></victoria_moore@unc.edu></ccaldwel@email.unc.edu> |  |  |
| Sent:                       | August 22, 2020 1:44:36 PM CDT                                                                                                                               |  |  |
| Received:                   | August 22, 2020 1:44:45 PM CDT                                                                                                                               |  |  |
| Attachments:                | IACUC 20-166.pdf                                                                                                                                             |  |  |
| Here is the IACUC approval. |                                                                                                                                                              |  |  |

Rachel Graham, Ph.D. Assistant Professor Baric Lab | UNC-Chapel Hill (919) 966-4689 On Aug 22, 2020, 2:37 PM -0400, Baric, Ralph S <rbaric@email.unc.edu>, wrote:

Hi Rachel, see below. My recollection is that you already took care of the vertebrate animal sections. Fang, we will need current other support for you key personnel. Thought this wasn't supposed to start until Dec. Ralph

From: Wolcott, Roberta (NIH/NIAID) [E] <wolcottr@niaid.nih.gov> Sent: Friday, August 21, 2020 10:40 PM To: Baric, Ralph S <rbaric@email.unc.edu>; Stemmy, Erik (NIH/NIAID) [E] <erik.stemmy@nih.gov>; Mina, Alexie Christine <amina93@live.unc.edu> Subject: Grant Number: 2R01AI110700 - 06 PI Name: Baric, Ralph S Importance: High

Dear Dr. Baric:

The above referenced application is being considered for funding by the National Institute of Allergy and Infectious Diseases.

Please note that this request is not a guarantee of funding. Official notification of funding is only made by issuance of a Notice of Award (NoA).

The following Just-In-Time information (JIT) identified is requested:

Current Other Support - Provide active and pending support information for ALL individuals designated in an application as key personnel.

There is no form page for providing other support, although a sample format page is available at <u>https://grants.nih.gov/grants/forms/othersupport.htm</u>

\*Please be sure that the total effort for all active grants <u>does not exceed NIH</u> policy limits of 12.0 cm, including the effort for this pending award.



IACUC approval date (*NIH does not require a copy of the IACUC certification/approval*). Pending or out-of-date approvals are not acceptable.

## If IACUC has not met, provide anticipated meeting date.

*Information regarding IACUCs can be found at* <u>http://grants.nih.gov/grants/olaw/faqs.htm</u> \* Please provide the applicable IACUC approval date for this grant application.

## X Other

- 1. Confirm institution's Entity Identification Number (EIN) is 1566001393A1.
- 2. Confirm the latest F&A agreement is dated 11/23/2016 and the F&A rate is 55.5%. If this is not correct, send a copy of your latest F&A rate agreement with your JIT response.
- 3. Please provide a copy of the most current F&A Agreement for the <u>University</u> of <u>Minnesota</u>.

The requested Just In Time (JIT) information must be submitted via eRA Commons (NIH Guide Notice NOT-OD-12-101) by cob, Tuesday, August 25, 2020. If unable to submit the requested information through eRA Commons, please contact your Grants Management Specialist. Timely submission of the above information will enable us to expedite the issuance of an award should the application be identified for funding.

Sincerely,

Roberta

Roberta Dunlap Welcott

Grants Management Specialist DHHS/NIH/NIAID/DEA/GMP 5601 Fishers Lane, Room 4E38, MSC 9824

Rockville, MD 20892-9830 (Fed Ex ZIP 20852) 240-669-2964

: wolcottr@niaid.nih.gov Fax: 301-493-0597

**Reminder**: NIH closeout policy requires final reports to be submitted in a timely manner to avoid unilateral closeout, (see <u>NOT-OD-14-084</u>). Failure to submit accurate final reports could result in enforcement actions such as revisions to NOA funding levels, or delay in future funding. NIH closeout

documentation policy has changed (see <u>NOT-OD-17-022</u>). NIH is no longer accepting Final Progress Reports (FPR). Grantees must now report final project outcomes using the new F-RPPR. For instructions on how to submit the new F-RPPR please see instructions on the <u>NIH RPPR Page</u>.

*Important*: You must use updated grant application forms and instructions (FORMS-E) for due dates on or after January 25, 2018 to be eligible for funding consideration. Learn more.

The information in this e-mail and any of its attachments is confidential and may contain sensitive information. It should not be used by anyone who is not the original intended recipient. If you have received this e-mail in error please inform the sender and delete it from your mailbox or any other storage devices. National Institute for Allergy and Infectious Diseases shall not accept liability for any statements made that are sender's own and not expressly made on behalf of the NIAID by one of its representatives.

 $\Box$  please consider the environment before printing this e-mail.

## 1. IACUC 20-166.pdf

Type:application/pdfSize:125 KB (128,044 bytes)

| Application to | ) Use | Live | Vertebrate | Animals |
|----------------|-------|------|------------|---------|
|----------------|-------|------|------------|---------|

| PI:       | Ralph S Bar             | ric           | Page: 1 of 1 |
|-----------|-------------------------|---------------|--------------|
| Dept:     | Epidemiology Operations |               |              |
| IACUC ID: | 20-166.0                | Web ID: 81634 |              |

| Title:<br>Species:      | Cell entry, cross-species transmission and pathogenesis of SARS-CoV-2<br>Mouse (Transgenic) |                                      | oV-2 IACUC          | Use Only   |
|-------------------------|---------------------------------------------------------------------------------------------|--------------------------------------|---------------------|------------|
| Application Type:       |                                                                                             |                                      | IACUC ID:           | 20-166.0-A |
| Multiple Species        | No                                                                                          | Core                                 | Renewal<br>Date:    | 07/31/2021 |
| Total Animal<br>Number: | 2706 (DCM )                                                                                 | Facility/ No<br>Service<br>Provider: | Expiration<br>Date: | 07/31/2023 |

## IACUC Use Only

✓ Approved 8/17/2020

This application has been reviewed and approved by the University of North Carolina - Chapel Hill Institutional Animal Care and Use Committee.

IACUC Signature

Signature of Authorizing IACUC Personnel

08/17/2020

Date

| Funding Source :Agency Deadline:Funding Period: | Grant Number: |
|-------------------------------------------------|---------------|

# Re: FW: Grant Number: 2R01AI110700 - 06 PI Name: Baric, Ralph S

From . Fang Li <lifang@umn.edu>

 To:
 Baric, Ralph S <rbaric@email.unc.edu>, Lesley Schmidt Sindberg<br/><schm1421@umn.edu>, Anne Mockovak <a-mock@umn.edu>

 Cc:
 Graham, Rachel <rlgraham@ad.unc.edu>, Caldwell, Chandra<br/><ccaldwel@email.unc.edu>, Moore, Victoria L <victoria\_moore@unc.edu>

 Sent:
 August 22, 2020 6:47:07 PM CDT

Hi Ralph,

Thanks for the update and good news. I am copying my grant managers Lesley and Anne who will take care of this.

Best, Fang

On Sat, Aug 22, 2020 at 1:37 PM Baric, Ralph S <<u>rbaric@email.unc.edu</u>> wrote:

Hi Rachel, see below. My recollection is that you already took care of the vertebrate animal sections. Fang, we will need current other support for you key personnel. Thought this wasn't supposed to start until Dec. Ralph

From: Wolcott, Roberta (NIH/NIAID) [E] <<u>wolcottr@niaid.nih.gov</u>> Sent: Friday, August 21, 2020 10:40 PM To: Baric, Ralph S <<u>rbaric@email.unc.edu</u>>; Stemmy, Erik (NIH/NIAID) [E] <<u>erik.stemmy@nih.gov</u>>; Mina, Alexie Christine <<u>amina93@live.unc.edu</u>> Subject: Grant Number: 2R01AI110700 - 06 PI Name: Baric, Ralph S Importance: High

Dear Dr. Baric:

The above referenced application is being considered for funding by the National Institute of Allergy and Infectious Diseases.

Please note that this request is not a guarantee of funding. Official notification of funding is only made by issuance of a Notice of Award (NoA).

The following Just-In-Time information (JIT) identified is requested:

X Current Other Support - Provide active and pending support information for ALL individuals designated in an application as key personnel.

There is no form page for providing other support, although a sample format page is available at https://grants.nih.gov/grants/forms/othersupport.htm

\*Please be sure that the total effort for all active grants <u>does not</u> <u>exceed NIH policy limits of 12.0 cm</u>, including the effort for this pending award.

X IACUC approval date (*NIH does not require a copy of the IACUC certification/approval*). Pending or out-of-date approvals are not acceptable.

## If IACUC has not met, provide anticipated meeting date.

*Information regarding IACUCs can be found at* <u>http://grants.nih.gov/grants/olaw/faqs.htm</u> \* Please provide the applicable IACUC approval date for this grant application.

Other Χ

1. Confirm institution's Entity Identification Number (EIN) is 1566001393A1.

2. Confirm the latest F&A agreement is dated 11/23/2016 and the F&A rate is 55.5%. If this is not correct, send a copy of your latest F&A rate agreement with your JIT response.

3. Please provide a copy of the most current F&A Agreement for the <u>University of Minnesota</u>.

The requested Just In Time (JIT) information must be submitted via eRA Commons (NIH Guide Notice NOT-OD-12-101) by cob, Tuesday, August 25, 2020. If unable to submit the requested information through eRA Commons, please contact your Grants Management Specialist. Timely submission of the above information will enable us to expedite the issuance of an award should the application be identified for funding.

Sincerely,

Roberta

Roberta Dunlap Welectt

Grants Management Specialist DHHS/NIH/NIAID/DEA/GMP 5601 Fishers Lane, Room 4E38, MSC 9824

Rockville, MD 20892-9830 (Fed Ex ZIP 20852) 240-669-2964

⊠: <u>wolcottr@niaid.nih.gov</u> Fax: 301-493-0597

**Reminder**: NIH closeout policy requires final reports to be submitted in a timely manner to avoid unilateral closeout, (see <u>NOT-OD-14-084</u>). Failure to submit accurate final reports could result in enforcement actions such as revisions to NOA funding levels, or delay in future funding. NIH closeout documentation policy has changed (see <u>NOT-OD-17-022</u>). NIH is no longer accepting Final Progress Reports (FPR). Grantees must now report final project outcomes using the new F-RPPR. For instructions on how to submit the new F-RPPR please see instructions on the <u>NIH RPPR Page</u>.

*Important*: You must use updated grant application forms and instructions (FORMS-E) for due dates on or after January 25, 2018 to be eligible for funding consideration. Learn more.

The information in this e-mail and any of its attachments is confidential and may contain sensitive information. It should not be used by anyone who is not the original intended recipient. If you have received this e-mail in error please inform the sender and delete it from your mailbox or any other storage devices. National Institute for Allergy and Infectious Diseases shall not accept liability for any statements made that are sender's own and not expressly made on behalf of the NIAID by one of its representatives.

□ please consider the environment before printing this e-mail.

Fang Li, Ph.D. Professor Department of Veterinary and Biomedical Sciences University of Minnesota 612-625-6149, <u>lifang@umn.edu</u> <u>http://www.msi.umn.edu/~lifang</u>

## pdf

| From:                           | Efthimia Mina Tsagris <tsagris@uoc.gr></tsagris@uoc.gr> |  |  |
|---------------------------------|---------------------------------------------------------|--|--|
| То:                             | LDu@nybc.org, lifang@umn.edu                            |  |  |
| Cc:                             | tsagris@uoc.gr                                          |  |  |
| Sent:                           | August 24, 2020 10:12:45 AM CDT                         |  |  |
| Received:                       | August 24, 2020 10:40:21 AM CDT                         |  |  |
| Dear Dr.                        |                                                         |  |  |
| If possible, please send me the | e pdf mentioned below.                                  |  |  |
| Thank you very much for you     | ır help                                                 |  |  |
| Efthimia (Mina) Tsagris         |                                                         |  |  |

tsagris@uoc.gr

\_\_\_\_\_

--

Molecular Mechanism for Antibody-Dependent Enhancement of Coronavirus Entry Yushun Wan, Jian Shang, Shihui Sun, Wanbo Tai, Jing Chen, Qibin Geng, Lei He, Yuehong DOI: 10.1128/JVI.02015-19 LDu@nybc.org, lifang@umn.edu

Dr.Efthimia Mina Tsagris Assis. Prof. University of Crete Dep. of Biology FloorII Room 215, 211(lab) Voutes University Campus Heraklion Crete Greece tel +30 2810 394367 mob +30 6948466810 fax +30 2810 394404 NEW e-mail: tsagris@uoc.gr www.biology.uoc.gr

# Re: FW: Grant Number: 2R01Al110700 - 06 PI Name: Baric, Ralph S

From: lifang University of Minnesota <lifang@umn.edu>

To: Baric, Ralph S <rbaric@email.unc.edu>

Sent: September 25, 2020 12:04:49 PM CDT

Hi Ralph,

I saw in eRA that the status of our grant is pending. It seems that the funding will come soon.

Best, Fang

On Mon, Sep 21, 2020 at 3:16 PM Baric, Ralph S <<u>rbaric@email.unc.edu</u>> wrote:

Hi Vicki and Chandra, Has anyone heard about the status of this JIT renewal RO1 grant? Vicki, should we have someone send Wolcott, Roberta an email determining the status of this award? Thanks, Ralph

From: Graham, Rachel <<u>rlgraham@ad.unc.edu</u>>
Sent: Saturday, August 22, 2020 2:45 PM
To: Baric, Ralph S <<u>rbaric@email.unc.edu</u>>
Cc: lifang@umn.edu; Caldwell, Chandra <<u>ccaldwel@email.unc.edu</u>>; Moore, Victoria L
<<u>victoria\_moore@unc.edu</u>>
Subject: Re: FW: Grant Number: 2R01AI110700 - 06 PI Name: Baric, Ralph S

Here is the IACUC approval.

**Rachel Graham, Ph.D.** Assistant Professor Baric Lab | UNC-Chapel Hill

(919) 966-4689

On Aug 22, 2020, 2:37 PM -0400, Baric, Ralph S <<u>rbaric@email.unc.edu</u>>, wrote:

Hi Rachel, see below. My recollection is that you already took care of the vertebrate animal sections. Fang, we will need current other support for you key personnel. Thought this wasn't supposed to start until Dec. Ralph

From: Wolcott, Roberta (NIH/NIAID) [E] <<u>wolcottr@niaid.nih.gov</u>> Sent: Friday, August 21, 2020 10:40 PM To: Baric, Ralph S <<u>rbaric@email.unc.edu</u>>; Stemmy, Erik (NIH/NIAID) [E] <<u>erik.stemmy@nih.gov</u>>; Mina, Alexie Christine <<u>amina93@live.unc.edu</u>> Subject: Grant Number: 2R01AI110700 - 06 PI Name: Baric, Ralph S Importance: High The above referenced application is being considered for funding by the National Institute of Allergy and Infectious Diseases.

Please note that this request is not a guarantee of funding. Official notification of funding is only made by issuance of a Notice of Award (NoA).

The following Just-In-Time information (JIT) identified is requested:

X Current Other Support - Provide active and pending support information for ALL individuals designated in an application as key personnel.

There is no form page for providing other support, although a sample format page is available at <a href="https://grants.nih.gov/grants/forms/othersupport.htm">https://grants.nih.gov/grants/forms/othersupport.htm</a>

\*Please be sure that the total effort for all active grants <u>does</u> <u>not exceed NIH policy limits of 12.0 cm</u>, <u>including the effort for this pending</u> <u>award</u>.

X IACUC approval date (*NIH does not require a copy of the IACUC certification/approval*). Pending or out-of-date approvals are not acceptable.

### If IACUC has not met, provide anticipated meeting date.

Information regarding IACUCs can be found at <u>http://grants.nih.gov/grants/olaw/faqs.htm</u> \* Please provide the applicable IACUC approval date for this grant application.

X Other

1. Confirm institution's Entity Identification Number (EIN) is 1566001393A1.

2. Confirm the latest F&A agreement is dated 11/23/2016 and the F&A rate is 55.5%. If this is not correct, send a copy of your latest F&A rate agreement with your JIT response.

3. Please provide a copy of the most current F&A Agreement for the <u>University of Minnesota</u>.

The requested Just In Time (JIT) information must be submitted via eRA Commons (<u>NIH Guide</u> <u>Notice NOT-OD-12-101</u>) by <u>cob, Tuesday, August 25, 2020</u>. If unable to submit the requested information through eRA Commons, please contact your Grants Management Specialist. Timely

submission of the above information will enable us to expedite the issuance of an award should the application be identified for funding.

Sincerely,

Roberta

Roberta Dunlap Welcott

Grants Management Specialist DHHS/NIH/NIAID/DEA/GMP 5601 Fishers Lane, Room 4E38, MSC 9824

Rockville, MD 20892-9830 (Fed Ex ZIP 20852) 240-669-2964

⊠: <u>wolcottr@niaid.nih.gov</u> Fax: 301-493-0597

**Reminder**: NIH closeout policy requires final reports to be submitted in a timely manner to avoid unilateral closeout, (see <u>NOT-OD-14-084</u>). Failure to submit accurate final reports could result in enforcement actions such as revisions to NOA funding levels, or delay in future funding. NIH closeout documentation policy has changed (see <u>NOT-OD-17-022</u>). NIH is no longer accepting Final Progress Reports (FPR). Grantees must now report final project outcomes using the new F-RPPR. For instructions on how to submit the new F-RPPR please see instructions on the <u>NIH RPPR Page</u>.

*Important*: You must use updated grant application forms and instructions (FORMS-E) for due dates on or after January 25, 2018 to be eligible for funding consideration. Learn more.

The information in this e-mail and any of its attachments is confidential and may contain sensitive information. It should not be used by anyone who is not the original intended recipient. If you have received this e-mail in error please inform the sender and delete it from your mailbox or any other storage devices. National Institute for Allergy and Infectious Diseases shall not accept liability for any statements made that are sender's own and not expressly made on behalf of the NIAID by one of its representatives.

 $\Pi$  please consider the environment before printing this e-mail.

Fang Li, Ph.D. Professor Department of Veterinary and Biomedical Sciences University of Minnesota

# RE: Univ of MN Subaward N005402801 Amendment 3, Prime Award: R01Al089728

| From:                     | Farrell, Ronda Lee <farrelrl@email.unc.edu></farrelrl@email.unc.edu>                                                                                                                                                                        |
|---------------------------|---------------------------------------------------------------------------------------------------------------------------------------------------------------------------------------------------------------------------------------------|
| То:                       | Brett Carlson <carls234@umn.edu></carls234@umn.edu>                                                                                                                                                                                         |
| Cc:                       | Anne M Mockovak-1 <a-mock@umn.edu>, Fang Li-5 <lifang@umn.edu>,<br/>Baric, Ralph S <rbaric@email.unc.edu>, Moore, Victoria L<br/><victoria_moore@unc.edu></victoria_moore@unc.edu></rbaric@email.unc.edu></lifang@umn.edu></a-mock@umn.edu> |
| Sent:                     | September 28, 2020 9:27:58 PM CDT                                                                                                                                                                                                           |
| Received:<br>Attachments: | September 28, 2020 9:28:05 PM CDT<br>Partial_Exe_N005402801Am4.pdf                                                                                                                                                                          |

Good Evening,

On behalf of the University of North Carolina at Chapel Hill and Dr. Baric, please see the attached partially executed amendment # 3, subaward #N005402801. Please return a copy of the fully executed to my attention at <u>farrelrl@email.unc.edu</u>.

Kind regards, Ronda

Ronda Farrell

Sponsored Project Specialist Office of Sponsored Research The University of North Carolina at Chapel Hill 104 Airport Drive, CB#1350, Chapel Hill, NC 27599-1350 Phone: 919-962-4396 Fax: 919-962-5011 farrelrl@email.unc.edu

From: Brett Carlson <carls234@umn.edu>
Sent: Thursday, June 27, 2019 11:16 AM
To: OSR Research Admin <resadminosr@unc.edu>; Farrell, Ronda Lee <farrelrl@email.unc.edu>
Cc: Anne M Mockovak-1 <a-mock@umn.edu>; Fang Li-5 <lifang@umn.edu>
Subject: Univ of MN Subaward N005402801 Amendment 3, Prime Award: R01AI089728

University of Minnesota PI:Fang Li UNC PI: Ralph Baric PO#: N005402801

Hello:

Attached is an amendment to subaward N005402801 between the University of Minnesota and University of North Carolina - Chapel Hill. Please have the amendment administratively reviewed and endorsed on behalf of your organization. A half-executed copy of the amendment should be returned to me via e-mail. I will return a fully-signed copy to you once final signature is obtained.

If at any time you have questions, please feel free to contact me at (612)-626-7441 or <u>carls234@umn.edu</u>. Questions regarding programmatic or scientific matters should be directed to the Principal Investigator, as indicated in Attachment 3A of the agreement.

Sincerely,

Brett

Brett Carlson Sr. Grant & Contract Administrator University of Minnesota Office of Sponsored Projects Administration 450 McNamara Alumni Center 200 Oak Street SE Minneapolis, MN 55455 Phone: 612-626-7441 Fax: 612-624-4843

\_\_\_

## 1. Partial\_Exe\_N005402801Am4.pdf

Type:application/pdfSize:439 KB (450,448 bytes)

|                                                                   | FDP Researce                       | ch Su               | ubawar <u>d Ag</u> r | reement                                                           | MN CON #: 58289      |
|-------------------------------------------------------------------|------------------------------------|---------------------|----------------------|-------------------------------------------------------------------|----------------------|
|                                                                   | Amendment                          | (Nu                 | mber 4               | )                                                                 | 11 CON #. 30209      |
| Pass-Through Enti                                                 | ity (PTE)                          |                     |                      | Subrec                                                            | ipient               |
| Regents of the University of Mi                                   | nnesota                            | Entity I            | Name University      | of North Carolina - Cha                                           | apel Hill            |
| awards@umn.edu                                                    |                                    | Email A             | ddress resadmind     | osr@unc.edu                                                       |                      |
| Fang Li                                                           |                                    |                     |                      | h Baric                                                           |                      |
|                                                                   |                                    |                     |                      |                                                                   |                      |
| Project Title: Receptor recognit                                  | tion and cell entry of corona      | aviruse             | S                    |                                                                   |                      |
| PTE Federal Award No:                                             |                                    |                     | Federal Awarding     | Agency:                                                           |                      |
| R01AI089728                                                       |                                    |                     | NIH / NIAID          |                                                                   |                      |
|                                                                   |                                    |                     |                      | Out available                                                     |                      |
| Subaward Period of Perform<br>Start Date: June 1, 2017 End D      |                                    | nt Func<br>0,384.00 | ded This Action:     | Subaward No:<br>N005402801                                        |                      |
| Effective Date of Amendment:                                      | Total Amount of Federal            |                     |                      | Subject to FFATA:                                                 | Automatic Carryover: |
| Jun 1, 2020                                                       | \$ 601,920.00                      |                     |                      |                                                                   | Yes No               |
|                                                                   | Amendment(s) to                    | Origina             | al Terms and Con     |                                                                   | 0 0                  |
| This Amen                                                         | dment revises the above-ref        |                     |                      |                                                                   | DWS:                 |
| Amendment 4 awards \$<br>cumulative award amou                    | •                                  |                     |                      |                                                                   |                      |
|                                                                   | rity: all amounts stated in this a |                     |                      |                                                                   | and offerst          |
| All other terms a<br>By an Authorized Official of PTE             | nd conditions of this Su           | upawa               |                      |                                                                   |                      |
|                                                                   |                                    |                     |                      | Official of Subrecipien<br>JoAnne E. Shanklin<br>Date: 2020.09.24 |                      |
| Brott Carloon                                                     |                                    |                     | Shanklin             | 12:32:49 -04'00'                                                  |                      |
| Name: Brett Carlson<br>Title <sup>.</sup> Sr. Grant & Contract Ad | Date                               |                     |                      | of Terry Magnuson                                                 | Date 09/24/2020      |
| Title: Sr. Grant & Contract Ad                                    |                                    |                     | Title: Vice Cha      | nocionionion research, t                                          | 2110-011             |

FDP Bilateral Mod Sept.2017

|              |                                                         |                 |               |                | RESEARCH             | & RELATE     | ) BUDG                        | ET - Bud           | get Period | 11                       |                                                                                                            | OMB Number: 4040-0001<br>Expiration Date: 12/31/2022 |
|--------------|---------------------------------------------------------|-----------------|---------------|----------------|----------------------|--------------|-------------------------------|--------------------|------------|--------------------------|------------------------------------------------------------------------------------------------------------|------------------------------------------------------|
| OF           | GANIZATIO                                               | NAL DUNS:       | 6081952770    | 0000           | Enter name of Organi | ization:     | Univers                       | ity of Nc          | orth Carol | ina at Chape             | l Hill                                                                                                     |                                                      |
| Bu           | dget Type:                                              | Project         | Subawa        | ard/Consortiur | m                    | Budg         | et Period                     | :1 S               | tart Date: | 06/01/2020               | End Date: 05/31/202                                                                                        | 21                                                   |
| <b>A</b> . : | Senior/Key                                              | Person          |               |                |                      |              |                               |                    |            |                          |                                                                                                            |                                                      |
|              | Prefix                                                  | First           | Middle        | Last           | Suffix               | Base Salar   | / (\$)                        | Month<br>Cal. Acad |            | Requested<br>Salary (\$) | Fringe<br>Benefits (\$)                                                                                    | Funds<br>Requested (\$)                              |
|              |                                                         | Ralph           | S             | Baric          | PhD                  | 197          | 300.00                        | 0.36               |            | 5,91                     | 9.00 1,661.0                                                                                               | 7,580.00                                             |
| <u>B. (</u>  | itional Senior<br>Other Perse<br>Number of<br>Personnel | Key Persons:    | Role          |                | Add Attac            | chment Delee | e Attachme<br>Months<br>Acad. | Sum.               |            | Key Pers                 | requested for all Senior<br>sons in the attached file<br>otal Senior/Key Person<br>Fringe<br>Benefits (\$) | 7,580.00<br>Funds<br>Requested (\$)                  |
|              | 1                                                       | Post Doctoral   | Associates    |                |                      | 3.6          |                               |                    |            | 17,237.00                | 2,930.00                                                                                                   | 20,167.00                                            |
| j            |                                                         | Graduate Stud   | dents         |                |                      |              |                               |                    |            |                          |                                                                                                            |                                                      |
|              |                                                         | Undergraduate   | e Students    |                |                      |              |                               |                    |            |                          |                                                                                                            |                                                      |
|              |                                                         | Secretarial/Cle | erical        |                |                      |              |                               |                    |            |                          |                                                                                                            |                                                      |
|              | 1                                                       | Research Teo    | ch            |                |                      | 3.6          |                               |                    |            | 13,339.00                | 5,208.00                                                                                                   | 18,547.00                                            |
| 1            |                                                         |                 |               |                |                      |              |                               |                    |            |                          | Г                                                                                                          |                                                      |
|              | 2                                                       | Total Number 0  | Other Personn | el             |                      |              |                               |                    |            |                          | Total Other Personnel                                                                                      | 38,714.00                                            |
|              |                                                         |                 |               |                |                      |              |                               | Total S            | Salary, Wa | ages and Fri             | nge Benefits (A+B)                                                                                         | 46,294.00                                            |

## Total Salary, Wages and Fringe Benefits (A+B)

EXHIBIT A-3

| C. Ec | uipment | Descri | ption |
|-------|---------|--------|-------|
|-------|---------|--------|-------|

| List items and dollar amount for each item exceeding \$5,00 | 0                                            |                        |
|-------------------------------------------------------------|----------------------------------------------|------------------------|
| Equipment item                                              |                                              | Funds Requested (\$)   |
|                                                             |                                              |                        |
|                                                             |                                              |                        |
| Additional Equipment:                                       | Add Attachment Delete Attac                  | chment View Attachment |
| Total funds requested f                                     | or all equipment listed in the attached file |                        |
|                                                             | Total Equipment                              |                        |
| D. Travel                                                   |                                              | Funds Requested (\$)   |
| 1. Domestic Travel Costs ( Incl. Canada, Mexico and U.S. Po | ssessions)                                   | 1,500.00               |
| 2. Foreign Travel Costs                                     |                                              |                        |
|                                                             | Total Travel Cost                            | 1,500.00               |
| E. Participant/Trainee Support Costs                        |                                              | Funds Requested (\$)   |
| 1. Tuition/Fees/Health Insurance                            |                                              |                        |
| 2. Stipends                                                 |                                              |                        |
| 3. Travel                                                   |                                              |                        |
| 4. Subsistence                                              |                                              |                        |
| 5. Other                                                    |                                              |                        |
| Number of Participants/Trainees                             | Total Participant/Trainee Support Costs      |                        |

| F.           | Other Direct Costs                     |                |           |                 | Funds Requested (\$) |
|--------------|----------------------------------------|----------------|-----------|-----------------|----------------------|
| 1.           | Materials and Supplies                 |                |           |                 | 24,906.00            |
| 2.           | Publication Costs                      |                |           |                 | 2,500.00             |
| 3.           | Consultant Services                    |                |           |                 |                      |
| 4.           | ADP/Computer Services                  |                |           |                 |                      |
| 5.           | Subawards/Consortium/Contractual Costs |                |           |                 |                      |
| 6.           | Equipment or Facility Rental/User Fees |                |           |                 |                      |
| 7.           | Alterations and Renovations            |                |           |                 |                      |
| 8.           | Maintenance Contracts                  |                |           |                 | 4,000.00             |
| 9.           |                                        |                |           |                 |                      |
| 10.          |                                        |                |           |                 |                      |
|              |                                        |                | Total Oth | er Direct Costs | 31,406.00            |
| G.           | Direct Costs                           |                |           |                 | Funds Requested (\$) |
| _            |                                        | Total Dir      | ect Cos   | sts (A thru F)  | 79,200.00            |
| н. I         | Indirect Costs                         |                |           |                 |                      |
|              | Indirect Cost Type Indirect C          | Cost Rate (%)  | Indirect  | Cost Base (\$)  | Funds Requested (\$) |
|              | MTDC 52.                               | `` ´           |           | 79,200.00       | 41,184.00            |
|              |                                        |                |           |                 |                      |
|              |                                        |                | Total In  | direct Costs    | 41,184.00            |
|              | nizant Federal Agency                  |                |           |                 | ·                    |
|              | Phone Number)                          |                |           |                 |                      |
| I. Т         | otal Direct and Indirect Costs         |                |           |                 | Funds Requested (\$) |
|              | Total Direct and Ind                   | lirect Institu | tional C  | Costs (G + H)   | 120,384.00           |
| J. F         | ee                                     |                |           |                 | Funds Requested (\$) |
|              |                                        |                |           |                 |                      |
| <b>K</b> . ' | Total Costs and Fee                    |                |           |                 | Funds Requested (\$) |
|              |                                        | Total (        | Costs a   | nd Fee (I + J)  | 120,384.00           |
| <u>L.</u>    | Budget Justification                   |                |           |                 |                      |
| (On          | ly attach one file.)                   | Add Attach     | ment      | Delete Attachme | nt View Attachment   |

#### **RESEARCH & RELATED BUDGET - Cumulative Budget**

|                                                    | Tota                                               | ls (\$)    |  |  |  |
|----------------------------------------------------|----------------------------------------------------|------------|--|--|--|
| Section A, Senior/Key Person                       |                                                    | 7,580.00   |  |  |  |
| Section B, Other Personnel                         |                                                    | 38,714.00  |  |  |  |
| Total Number Other Personnel                       | 2                                                  |            |  |  |  |
| Total Salary, Wages and Fringe Benefits (A+B)      |                                                    | 46,294.00  |  |  |  |
| Section C, Equipment                               |                                                    |            |  |  |  |
| Section D, Travel                                  |                                                    | 1,500.00   |  |  |  |
| 1. Domestic                                        | 1,500.00                                           |            |  |  |  |
| 2. Foreign                                         |                                                    |            |  |  |  |
| Section E, Participant/Trainee Support Costs       |                                                    |            |  |  |  |
| 1. Tuition/Fees/Health Insurance                   |                                                    |            |  |  |  |
| 2. Stipends                                        |                                                    |            |  |  |  |
| 3. Travel                                          |                                                    |            |  |  |  |
| 4. Subsistence                                     |                                                    |            |  |  |  |
| 5. Other                                           |                                                    |            |  |  |  |
| 6. Number of Participants/Trainees                 |                                                    |            |  |  |  |
| Section F, Other Direct Costs                      |                                                    | 31,406.00  |  |  |  |
| 1. Materials and Supplies                          | 24,906.00                                          |            |  |  |  |
| 2. Publication Costs                               | 2,500.00                                           |            |  |  |  |
| 3. Consultant Services                             |                                                    |            |  |  |  |
| 4. ADP/Computer Services                           |                                                    |            |  |  |  |
| 5. Subawards/Consortium/Contractual Costs          |                                                    |            |  |  |  |
| 6. Equipment or Facility Rental/User Fees          |                                                    |            |  |  |  |
| 7. Alterations and Renovations                     |                                                    |            |  |  |  |
| 8. Other 1                                         | 4,000.00                                           |            |  |  |  |
| 9. Other 2                                         |                                                    |            |  |  |  |
| <b>10.</b> Other 3                                 |                                                    |            |  |  |  |
| Section G, Direct Costs (A thru F)                 |                                                    | 79,200.00  |  |  |  |
| Section H, Indirect Costs                          |                                                    | 41,184.00  |  |  |  |
| Section I, Total Direct and Indirect Costs (G + H) | Section I, Total Direct and Indirect Costs (G + H) |            |  |  |  |
| Section J, Fee                                     |                                                    | 120,384.00 |  |  |  |
| Section K, Total Costs and Fee (I + J)             |                                                    | 120,384.00 |  |  |  |

Notice of Award





RESEARCH Department of Health and Human Services National Institutes of Health

NATIONAL INSTITUTE OF ALLERGY AND INFECTIOUS DISEASES

Grant Number: 5R01Al089728-10 FAIN: R01Al089728

**Principal Investigator(s):** Fang Li, PHD

Project Title: Receptor recognition and cell entry of coronaviruses

Brett Carlson Grant Administrator 450 McNamara Alumni Center 200 Oak Street SE Minneapolis, MN 554552070

Award e-mailed to: awards@umn.edu

Period Of Performance: Budget Period: 06/01/2020 – 05/31/2021 Project Period: 05/15/2010 – 05/31/2021

Dear Business Official:

The National Institutes of Health hereby awards a grant in the amount of \$455,796 (see "Award Calculation" in Section I and "Terms and Conditions" in Section III) to UNIVERSITY OF MINNESOTA in support of the above referenced project. This award is pursuant to the authority of 42 USC 241 42 CFR 52 and is subject to the requirements of this statute and regulation and of other referenced, incorporated or attached terms and conditions.

Acceptance of this award including the "Terms and Conditions" is acknowledged by the grantee when funds are drawn down or otherwise obtained from the grant payment system.

Each publication, press release, or other document about research supported by an NIH award must include an acknowledgment of NIH award support and a disclaimer such as "Research reported in this publication was supported by the National Institute Of Allergy And Infectious Diseases of the National Institutes of Health under Award Number R01Al089728. The content is solely the responsibility of the authors and does not necessarily represent the official views of the National Institutes of Health." Prior to issuing a press release concerning the outcome of this research, please notify the NIH awarding IC in advance to allow for coordination.

Award recipients must promote objectivity in research by establishing standards that provide a reasonable expectation that the design, conduct and reporting of research funded under NIH awards will be free from bias resulting from an Investigator's Financial Conflict of Interest (FCOI), in accordance with the 2011 revised regulation at 42 CFR Part 50 Subpart F. The Institution shall submit all FCOI reports to the NIH through the eRA Commons FCOI Module. The regulation does not apply to Phase I Small Business Innovative Research (SBIR) and Small Business Technology Transfer (STTR) awards. Consult the NIH website <a href="http://grants.nih.gov/grants/policy/coi/">http://grants.nih.gov/grants/policy/coi/</a> for a link to the regulation and additional important information.

If you have any questions about this award, please contact the individual(s) referenced in Section IV.

Sincerely yours,

Regina E. Kitsoulis Grants Management Officer NATIONAL INSTITUTE OF ALLERGY AND INFECTIOUS DISEASES

Additional information follows

#### SECTION I – AWARD DATA – 5R01Al089728-10

| Award Calculation (U.S. Dollars)<br>Salaries and Wages<br>Fringe Benefits<br>Personnel Costs (Subtotal)<br>Materials & Supplies<br>Travel<br>Other<br>Subawards/Consortium/Contractual Costs<br>Publication Costs | \$116,853<br>\$30,547<br>\$147,400<br>\$60,005<br>\$2,970<br>\$5,247<br>\$120,384<br>\$2,178 |
|-------------------------------------------------------------------------------------------------------------------------------------------------------------------------------------------------------------------|----------------------------------------------------------------------------------------------|
| Federal Direct Costs                                                                                                                                                                                              | \$338,184                                                                                    |
| Federal F&A Costs                                                                                                                                                                                                 | \$117,612                                                                                    |
| Approved Budget                                                                                                                                                                                                   | \$455,796                                                                                    |
| Total Amount of Federal Funds Obligated (Federal Share)                                                                                                                                                           | \$455,796                                                                                    |
| TOTAL FEDERAL AWARD AMOUNT                                                                                                                                                                                        | \$455,796                                                                                    |

### AMOUNT OF THIS ACTION (FEDERAL SHARE)

|    | SUMMARY TOTALS FOR ALL YEARS |                   |  |  |  |  |
|----|------------------------------|-------------------|--|--|--|--|
| YR | THIS AWARD                   | CUMULATIVE TOTALS |  |  |  |  |
| 10 | \$455,796                    | \$455,796         |  |  |  |  |

\$455,796

## Fiscal Information:

| CFDA Name:        | Allergy and Infectious Diseases Research |
|-------------------|------------------------------------------|
| CFDA Number:      | 93.855                                   |
| EIN:              | 1416007513A1                             |
| Document Number:  | RAI089728B                               |
| PMS Account Type: | P (Subaccount)                           |
| Fiscal Year:      | 2020                                     |

| IC | CAN     | 2020      |
|----|---------|-----------|
| AI | 8472364 | \$455,796 |

#### NIH Administrative Data:

PCC: M51C B / OC: 41025 / Released: KITSOULISR 05/27/2020 Award Processed: 05/29/2020 12:14:54 AM

### SECTION II - PAYMENT/HOTLINE INFORMATION - 5R01AI089728-10

For payment and HHS Office of Inspector General Hotline information, see the NIH Home Page at <a href="http://grants.nih.gov/grants/policy/awardconditions.htm">http://grants.nih.gov/grants/policy/awardconditions.htm</a>

#### SECTION III – TERMS AND CONDITIONS – 5R01AI089728-10

This award is based on the application submitted to, and as approved by, NIH on the above-titled project and is subject to the terms and conditions incorporated either directly or by reference in the following:

- a. The grant program legislation and program regulation cited in this Notice of Award.
- b. Conditions on activities and expenditure of funds in other statutory requirements, such as those included in appropriations acts.
- c. 45 CFR Part 75.
- d. National Policy Requirements and all other requirements described in the NIH Grants Policy Statement, including addenda in effect as of the beginning date of the budget period.
- e. Federal Award Performance Goals: As required by the periodic report in the RPPR or in the final progress report when applicable.

f. This award notice, INCLUDING THE TERMS AND CONDITIONS CITED BELOW.

(See NIH Home Page at http://grants.nih.gov/grants/policy/awardconditions.htm for certain references cited above.)

**Research and Development (R&D):** All awards issued by the National Institutes of Health (NIH) meet the definition of "Research and Development" at 45 CFR Part§ 75.2. As such, auditees should identify NIH awards as part of the R&D cluster on the Schedule of Expenditures of Federal Awards (SEFA). The auditor should test NIH awards for compliance as instructed in Part V, Clusters of Programs. NIH recognizes that some awards may have another classification for purposes of indirect costs. The auditor is not required to report the disconnect (i.e., the award is classified as R&D for Federal Audit Requirement purposes but non-research for indirect cost rate purposes), unless the auditee is charging indirect costs at a rate other than the rate(s) specified in the award document(s).

This institution is a signatory to the Federal Demonstration Partnership (FDP) Phase VI Agreement which requires active institutional participation in new or ongoing FDP demonstrations and pilots.

An unobligated balance may be carried over into the next budget period without Grants Management Officer prior approval.

This grant is subject to Streamlined Noncompeting Award Procedures (SNAP).

This award is subject to the requirements of 2 CFR Part 25 for institutions to receive a Dun & Bradstreet Universal Numbering System (DUNS) number and maintain an active registration in the System for Award Management (SAM). Should a consortium/subaward be issued under this award, a DUNS requirement must be included. See

http://grants.nih.gov/grants/policy/awardconditions.htm for the full NIH award term implementing this requirement and other additional information.

This award has been assigned the Federal Award Identification Number (FAIN) R01Al089728. Recipients must document the assigned FAIN on each consortium/subaward issued under this award.

This award is not subject to the Transparency Act subaward and executive compensation reporting requirement of 2 CFR Part 170.

In accordance with P.L. 110-161, compliance with the NIH Public Access Policy is now mandatory. For more information, see NOT-OD-08-033 and the Public Access website: <u>http://publicaccess.nih.gov/</u>.

This award represents the final year of the competitive segment for this grant. See the NIH Grants Policy Statement Section 8.6 Closeout for complete closeout requirements at: <a href="http://grants.nih.gov/grants/policy/policy.htm#gps">http://grants.nih.gov/grants/policy/policy.htm#gps</a>.

A final expenditure Federal Financial Report (FFR) (SF 425) must be submitted through the eRA Commons (Commons) within 120 days of the period of performance end date; see the NIH Grants Policy Statement Section 8.6.1 Financial Reports,

http://grants.nih.gov/grants/policy/policy.htm#gps, for additional information on this submission requirement. The final FFR must indicate the exact balance of unobligated funds and may not reflect any unliquidated obligations. There must be no discrepancies between the final FFR expenditure data and the Payment Management System's (PMS) quarterly cash transaction data. A final quarterly federal cash transaction report is not required for awards in PMS B subaccounts (i.e., awards to foreign entities and to Federal agencies). NIH will close the awards using the last recorded cash drawdown level in PMS for awards that do not require a final FFR on expenditures or quarterly federal cash transaction reporting. It is important to note that for financial closeout, if a grantee fails to submit a required final expenditure FFR, NIH will close the grant using the last recorded cash drawdown level. If the grantee submits a final expenditure FFR but does not reconcile any discrepancies between expenditures reported on the final expenditure FFR and the

Page-4

last cash report to PMS, NIH will close the award at the lower amount. This could be considered a debt or result in disallowed costs.

A Final Invention Statement and Certification form (HHS 568), (not applicable to training, construction, conference or cancer education grants) must be submitted within 120 days of the expiration date. The HHS 568 form may be downloaded at: <u>http://grants.nih.gov/grants/forms.htm</u>. This paragraph does not apply to Training grants, Fellowships, and certain other programs—i.e., activity codes C06, D42, D43, D71, DP7, G07, G08, G11, K12, K16, K30, P09, P40, P41, P51, R13, R25, R28, R30, R90, RL5, RL9, S10, S14, S15, U13, U14, U41, U42, U45, UC6, UC7, UR2, X01, X02.

Unless an application for competitive renewal is submitted, a Final Research Performance Progress Report (Final RPPR) must also be submitted within 120 days of the period of performance end date. If a competitive renewal application is submitted prior to that date, then an Interim RPPR must be submitted by that date as well. Instructions for preparing an Interim or Final RPPR are at: <u>https://grants.nih.gov/grants/rppr/rppr\_instruction\_guide.pdf</u>. Any other specific requirements set forth in the terms and conditions of the award must also be addressed in the Interim or Final RPPR. Note that data reported within Section I of the Interim and Final RPPR forms will be made public and should be written for a lay person audience.

NIH strongly encourages electronic submission of the final invention statement through the Closeout feature in the Commons, but will accept an email or hard copy submission as indicated below.

Email: The final invention statement may be e-mailed as PDF attachments to: <u>NIHCloseoutCenter@mail.nih.gov</u>.

Hard copy: Paper submissions of the final invention statement may be faxed to the NIH Division of Central Grants Processing, Grants Closeout Center, at 301-480-2304, or mailed to:

National Institutes of Health Office of Extramural Research Division of Central Grants Processing Grants Closeout Center 6705 Rockledge Drive Suite 5016, MSC 7986 Bethesda, MD 20892-7986 (for regular or U.S. Postal Service Express mail) Bethesda, MD 20817 (for other courier/express deliveries only)

NOTE: If this is the final year of a competitive segment due to the transfer of the grant to another institution, then a Final RPPR is not required. However, a final expenditure FFR is required and should be submitted electronically as noted above. If not already submitted, the Final Invention Statement is required and should be sent directly to the assigned Grants Management Specialist.

In accordance with the regulatory requirements provided at 45 CFR 75.113 and Appendix XII to 45 CFR Part 75, recipients that have currently active Federal grants, cooperative agreements, and procurement contracts with cumulative total value greater than \$10,000,000 must report and maintain information in the System for Award Management (SAM) about civil, criminal, and administrative proceedings in connection with the award or performance of a Federal award that reached final disposition within the most recent five-year period. The recipient must also make semiannual disclosures regarding such proceedings. Proceedings information will be made publicly available in the designated integrity and performance system (currently the Federal Awardee Performance and Integrity Information System (FAPIIS)). Full reporting requirements and procedures are found in Appendix XII to 45 CFR Part 75. This term does not apply to NIH fellowships.

## Treatment of Program Income:

Additional Costs

### SECTION IV – AI Special Terms and Conditions – 5R01AI089728-10

Clinical Trial Indicator: No This award does not support any NIH-defined Clinical Trials. See the NIH Grants Policy Statement

Page-5

Section 1.2 for NIH definition of Clinical Trial.

If any experiments proposed in this award results in a virus with enhanced growth by more than 1 log compared to wild type strains, you must notify your NIAID Program Officer and Grants Management Specialist immediately. Further research involving the resulting virus (es) may require review by the Department of Health and Human Services in accordance with the Framework for Guiding Funding Decisions about Proposed Research Involving Enhanced Potential Pandemic Pathogens

\*\*\*\*

This Notice of Award (NoA) includes funds for activity with **The University of North Carolina -Chapel Hill.** 

\*\*\*\*\*

#### Select Agents:

Awardee of a project that at any time involves a restricted experiment with a select agent, is responsible for notifying and receiving prior approval from the NIAID. Please be advised that changes in the use of a Select Agent will be considered a change in scope and require NIH awarding office prior approval. The approval is necessary for new select agent experiments as well as changes in on-going experiments that would require change in the biosafety plan and/or biosafety containment level. An approval to conduct a restricted experiment granted to an individual cannot be assumed an approval to other individuals who conduct the same restricted experiment as defined in the Select Agents Regulation 42 CFR Part 73, Section 13.b (http://www.selectagents.gov/Regulations.html).

#### Highly Pathogenic Agent:

NIAID defines a Highly Pathogenic Agent as an infectious Agent or Toxin that may warrant a biocontainment safety level of BSL3 or higher according to the current edition of the CDC/NIH Biosafety in Microbiological and Biomedical Laboratories (BMBL)

(http://www.cdc.gov/OD/ohs/biosfty/bmbl5/bmbl5toc.htm). Research funded under this grant must adhere to the BMBL, including using the BMBL-recommended biocontainment level at a minimum. If your Institutional Biosafety Committee (or equivalent body) or designated institutional biosafety official recommend a higher biocontainment level, the highest recommended containment level must be used.

When submitting future Progress Reports indicate at the beginning of the report:

If no research with a Highly Pathogenic Agent or Select Agent has been performed or is planned to be performed under this grant.

If your IBC or equivalent body or official has determined, for example, by conducting a risk assessment, that the work being planned or performed under this grant may be conducted at a biocontainment safety level that is lower than BSL3.

If the work involves Select Agents and/or Highly Pathogenic Agents, also address the following points:

Any changes in the use of the Agent(s) or Toxin(s) including its restricted experiments that have resulted in a change in the required biocontainment level, and any resultant change in location, if applicable, as determined by your IBC or equivalent body or official.

If work with a new or additional Agent(s)/Toxin(s) is proposed in the upcoming project period, provide:

A list of the new and/or additional Agent(s) that will be studied;
 A description of the work that will be done with the Agent(s), and whether or not the work is a restricted experiment;

o The title and location for each biocontainment resource/facility, including the name of the organization that operates the facility, and the biocontainment level at which the work will be conducted, with

#### **STAFF CONTACTS**

The Grants Management Specialist is responsible for the negotiation, award and administration of this project and for interpretation of Grants Administration policies and provisions. The Program Official is responsible for the scientific, programmatic and technical aspects of this project. These individuals work together in overall project administration. Prior approval requests (signed by an Authorized Organizational Representative) should be submitted in writing to the Grants Management Specialist. Requests may be made via e-mail.

Grants Management Specialist: Caleb Daniel Waller Email: caleb.waller@nih.gov Phone: 301-761-6643 Fax: 301-493-0597

Program Official: Erik J. Stemmy Email: erik.stemmy@nih.gov Phone: 240-627-3380

#### SPREADSHEET SUMMARY GRANT NUMBER: 5R01Al089728-10

#### **INSTITUTION: UNIVERSITY OF MINNESOTA**

| Budget                                 | Year 10   |
|----------------------------------------|-----------|
| Salaries and Wages                     | \$116,853 |
| Fringe Benefits                        | \$30,547  |
| Personnel Costs (Subtotal)             | \$147,400 |
| Materials & Supplies                   | \$60,005  |
| Travel                                 | \$2,970   |
| Other                                  | \$5,247   |
| Subawards/Consortium/Contractual Costs | \$120,384 |
| Publication Costs                      | \$2,178   |
| TOTAL FEDERAL DC                       | \$338,184 |
| TOTAL FEDERAL F&A                      | \$117,612 |
| TOTAL COST                             | \$455,796 |

| Facilities and Administrative Costs | Year 10   |
|-------------------------------------|-----------|
| F&A Cost Rate 1                     | 54%       |
| F&A Cost Base 1                     | \$217,800 |
| F&A Costs 1                         | \$117,612 |